2014 ADOPTED BUDGET FOR SULLIVAN COUNTY

SULLIVAN COUNTY LEGISLATURE

SCOTT B. SAMUELSON - CHAIR

District 1	Scott B. Samuelson
District 2	Kathleen LaBuda
District 3	Kathleen Kitty M. Vetter
District 4	Jonathan Rouis
District 5	Cindy Kurpil Gieger
District 6	Cora Edwards
District 7	Gene Benson
District 8	Ira Steingart
District 9	Alan J. Sorensen

Joshua A. Potosek County Manager

2014 ADOPTED BUDGET FOR SULLIVAN COUNTY

CHAIRS OF STANDING COMMITTEES OF COUNTY LEGISLATURE

SCOTT B. SAMUELSON Chair, Executive Committee

IRA STEINGART Chair, Community and Economic Development Committee

KATHY LABUDA Chair, Capital Planning & Budgeting Committee

KITTY M VETTER Chair, Government Services Committee

CINDY KURPIL GIEGER Chair, Health & Family Services

JONATHAN ROUIS Chair, Management and Budget Committee

CORA EDWARDS Chair, Public Safety and Law Enforcement Committee

KATHY LABUDA Chair, Public Works Committee

ALAN J. SORENSEN Chair, Planning, Environmental Management and Real Property Committee

IRA STEINGART Chair, Personnel Committee

GENE BENSON Chair, Veterans Service Committee

CINDY KURPIL GIEGER Chair, Agriculture and Sustainability Policy Committee

2014 ADOPTED BUDGET FOR SULLIVAN COUNTY SULLIVAN COUNTY ELECTED OFFICIALS

Ira J. Cohen County Treasurer

Daniel L. Briggs County Clerk

James R. Farrell District Attorney

Michael A. Schiff Sheriff

Thomas E. Warren Coroner

Michael J. Speer Coroner

Alan Kesten Coroner

Elton Harris Coroner

2014 Adopted Budget for Sullivan County

Summary of Budget - All Funds

Total Appropriations - Excluding Interfund Items		199,529,964
Less: Estimated Revenues - Excluding Interfund Items	141,469,320	
Appropriated Fund Balance-County Road Fund Appropriated Fund Balance-Refuse and Garbage Appropriated Fund Balance-Debt Reserve Appropriated Fund Balance-Debt Landfill Closure Appropriated Fund Balance-Road Machinery Fund Appropriated Fund Balance-General Fund Tax Software	1,221,000 76,560 199,215 1,122,000 415,942 175,000	
		144,679,037
Real Property Tax Levy For Current Budget		54,850,927
Add: Allowance for Uncollectible Taxes* Deferred Tax Revenue		750,000
Total Tax Levy	_	55,600,927
Medicaid Welfare Mandates Other State Mandates County Levy		21,504,572 6,305,152 17,703,037 10,088,166

^{*}Tax Levy Delineation is required by Local Law #3 of 2011

^{*}Chapter 350, Laws of 1978, effective 10/1/1978, requires counties to provide a reserve for taxes at least equal to the amount deemed to be uncollectible.

2014 Adopted Budget for Sullivan County

Summary of Budget - By Fund

	Total	General Fund	County Road Fund	Road Machinery Fund	Enterprise Fund Adult Care Center	Refuse & Garbage Fund	Debt Service Fund
Appropriations - Excluding Interfund Items	199,529,964	143,050,143	18,170,308	3,947,764	17,080,832	8,283,408	8,997,509
Interfund Appropriations	26,091,078	18,391,308	1,954,317	804,664	0	4,940,789	0
Total Appropriations	225,621,042	161,441,451	20,124,625	4,752,428	17,080,832	13,224,197	8,997,509
Less: Estimated Revenues, other than Real Estate Taxes and excluding Interfund Items	141,469,320	105,241,374	7,298,431	944,264	15,931,065	11,889,123	165,063
Interfund Revenue, etc. Transfer From Capital Projects Fund Appropriated Fund Balance - Road Machinery	26,091,078 0 415,942	0 0 0	11,605,194 0 0	0	0	1,115,507 0 0	8,832,446 0 0
Appropriated Fund Balance - ACC Appropriated Fund Balance - County Road Appropriated Fund Balance - General Fund Tax Software	0 1,221,000 175,000	0 0 175,000	0 1,221,000 0	0	0 0	0 0	0 0
Appropriated Fund Balance - Refuse & Garbage Appropriated Fund Balance - Debt Reserve Appropriated Fund Balance - Landfill Closure	76,560 199,215 1,122,000	0 52,150 1,122,000	0	0 4,058	0	76,560 143,007 0	0 0 0
Total Revenues, etc.	170,770,115	106,590,524	20,124,625	<u> </u>	<u> </u>	13,224,197	8,997,509
Appropriations to be raised by Real Property Tax	54,850,927	54,850,927					
Allowance for Uncollectible Taxes	750,000	750,000					
Total Tax Levy	55,600,927	55,600,927					
Medicaid Welfare Mandates Other State Mandates County Levy	21,504,572 6,305,152 17,703,037 10,088,166						

2014 Tentative Budget for Sullivan County

2014 TAX CAP CALCULATION					
2013 Tax Levy		\$56,530,293.00			
Tax Base Growth Factor*	X	1.0029			
	=	\$56,694,230.85			
Estimated PILOTS in 2013	+	\$986,011.02			
	=	\$57,680,241.87			
Allowable Levy Growth (1.66%)**	Х	1.0166			
	=	\$58,637,733.88			
Estimated PILOTS in 2014	-	\$851,656.00			
Maximum Tax Levy to remain within the cap	=	\$57,786,077.88			
Allowable Increase in Tax Levy within the Tax Cap before chargebacks		\$1,255,784.88			
Chargeback - 2014 Town Portion of Worker's Comp Costs	-	\$2,080,155.90			
Chargebacks - Other (Estimated)	-	\$187,812.00			
2014 Total Tax Levy Cap after chargebacks	=	\$55,518,109.98			
2013 Total Tax Levy after chargebacks	-	\$54,364,524.00			
Allowable Increase in Tax Levy within the Tax Cap after chargebacks		\$1,153,585.98			
2014 Tentative Tax Levy		\$55,600,927.00			
* Provided by NYS Taxation & Finance					
** Provided by NYS Comptroller's Office					

A-1010 COUNTY LEGISLATURE

Mission Statement

Each legislator represents one of nine legislative districts representing approximately 8,400 people. Since most legislators are also employed in the private sector of our community or own small businesses, many have two full-time jobs. However, as a citizen-representative each legislator brings a unique perspective and special expertise from his or her own profession and geographic area.

	2013 Amended	2014 Adopted
Budgetary Appropriations		
Personal Services	\$302,592	\$310,156
Equipment	\$0	\$0
Contract Services	\$24,962	\$59,974
Employee Benefits	\$233,219	\$241,537
Total Budgetary Appropriations	\$560,773	\$611,667
Budgetary Revenues		
Departmental Revenue	\$235	\$0
Total Budgetary Revenues	\$235	\$0
County Share	\$560,538	\$611,667
Positions	11	11

A1010 LEGISLATURE

The Sullivan County Legislature is the governing body for the County. It consists of nine elected legislators, one of which serves as the Chairman and another who serves as the Vice Chairman. The Legislature is responsible for setting County policy, creating local laws and passing resolutions. The full board of legislators meets once every month (every third Thursday); standing committee meetings occur on the first and second Thursday of each month.

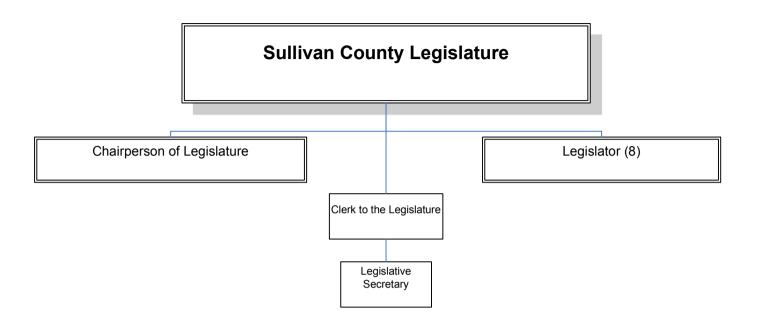
The Sullivan County Legislature receives no outside funding and is 100% County cost. It is required by the Sullivan County Charter.

Program Areas and Services

Actual County Cost of Department 2012: \$522,675

<u>Service Provided:</u> Establishment of County Policy; authorization of resolutions and establishment of local laws; responsible for County redistricting as per state law

Population Served: All Sullivan County residents and visitors



COUNTY LEGISLATURE

COUNTY LEGISLATURE

	AMENDED	REQUESTED	RECOMMENDED	ADOPTED
Personal Services:	2013	2014	2014	2014
CHAIRPERSON OF LEGISLATURE	1	1	1	1
CLERK TO LEGISLATURE	1	1	1	1
LEGISLATIVE SECRETARY	1	1	1	1
LEGISLATOR	8	8	8	8
	11	11	11	11

2014 BUDGET SALARIES BY DEPARTMENT

POSITION	POSITION	2013 BUDGET	2014 BUDGET	2014 BUDGET	2014 BUDGET
NUMBER	DESCRIPTION	AMENDED	REQUESTED	RECOMMENDED	ADOPTED
A-1010	COUNTY LEGISLATURE				
193	CLERK TO LEGISLATURE	\$59,774	\$59,774	\$59,774	\$59,774
1889	CHAIRPERSON OF LEGISLATURE	\$30,606	\$31,600	\$31,600	\$31,600
1890	LEGISLATOR	\$21,606	\$22,600	\$21,606	\$21,606
1891	LEGISLATOR	\$21,606	\$22,600	\$22,600	\$22,600
1892	LEGISLATOR	\$21,606	\$22,600	\$22,600	\$22,600
1893	LEGISLATOR	\$21,606	\$22,600	\$21,606	\$21,606
1894	LEGISLATOR	\$21,606	\$22,600	\$22,600	\$22,600
1895	LEGISLATOR	\$21,606	\$22,600	\$22,600	\$22,600
1896	LEGISLATOR	\$21,606	\$22,600	\$22,600	\$22,600
1897	LEGISLATOR	\$21,606	\$22,600	\$22,600	\$22,600
2870	LEGISLATIVE SECRETARY	\$35,864	\$35,864	\$35,864	\$35,864

County of Sullivan GENERAL FUND OPERATING BUDGET

A	Paradotta	2013 AMENDED BUDGET	2014	2014	2014
Account Number	Description	AMENDED BUDGET	DEPARTMENT REQUEST	RECOMMENDED	ADOPTED
Department : A-1010 Budgetary Appropria	O - COUNTY LEGISLATURE				
Budgetary Appropria	itions				
10.1011	REGULAR PAY	\$299,092	\$308,038	\$306,556	\$306,556
10.1012	OVERTIME PAY	\$0	\$0	\$0	\$0
10.1013	LONGEVITY	\$3,500	\$3,600	\$3,600	\$3,600
Total: Personal Servi	ices	\$302,592	\$311,638	\$310,156	\$310,156
40.4013	CONTRACT OTHER	\$0	\$40,000	\$40,000	\$40,000
41.4102	LODGING	\$111	\$250	\$250	\$250
41.4103	MEALS	\$0	\$0	\$0	\$0
41.4104	MILEAGE/TOLLS	\$5,000	\$0	\$0	\$0
41.4105	REGISTRATION FEES	\$250	\$800	\$800	\$800
41.4109	CO FLEET CHARGEBACK	\$1,076	\$800	\$800	\$800
42.4201	ADVERTISING	\$6,000	\$3,000	\$3,000	\$3,000
42.4203	OFFICE SUPPLIES	\$758	\$800	\$800	\$800
42.4204	POSTAGE	\$390	\$450	\$450	\$450
42.4205	PRINTING	\$8,061	\$13,000	\$13,000	\$13,000
42.4206	PUBLICATIONS	\$404	\$374	\$374	\$374
42.4208	COPIER LEASE	\$2,118	\$0	\$0	\$0
44.4406	WIRELESS COMMUNICATIONS	\$0	\$0	\$0	\$0
45.4501	SPEC DEPT SUPPLY MISC/OTHER	\$674	\$500	\$500	\$500
46.4610	EMPL NOTARY/CERTIFICATION	\$120	\$0	\$0	\$0
Total: Contract Servi	ces	\$24,962	\$59,974	\$59,974	\$59,974
80.8001	FICA AND MEDICARE	\$23,321	\$23,955	\$23,842	\$23,842
80.8002	HLTH INSUR ACTIVE EMPLOYEE	\$150,010	\$156,717	\$155,525	\$151,931
80.8004	HLTH INSUR OPT OUT	\$2,250	\$1,500	\$1,500	\$1,500
80.8005	RETIREMENT	\$42,116	\$43,629	\$47,910	\$47,910
80.8006	WORKERS COMPENSATION	\$14,598	\$15,582	\$15,111	\$15,111
80.8007	DISABILITY	\$924	\$1,243	\$1,243	\$1,243
Total: Employee Ben	efits	\$233,219	\$242,626	\$245,131	\$241,537
	Total Budgetary Appropriations for A-1010	\$560,773	\$614,238	\$615,261	\$611,667
Budgetary Revenues					
R1289.R247	GEN GOV DEPT INCOME - MISC FEE/REIMBURSMNT	\$(235)	\$0	\$0	\$0
Total: Departmental	Revenue	\$(235)	\$0	\$0	\$0
	Total Budgetary Revenues for A-1010	\$(235)	\$0	\$ 0	\$0
	COUNTY SHARE	\$560,538	\$614,238	\$615,261	\$611,667

A-1230 COUNTY MANAGER

Mission Statement

The County Manager is the full-time Chief Executive and Administrative Head of the County of Sullivan, fully accountable and responsible for the cost efficient and effective delivery of county government services. The County Manager supervises all county departments, offices, agencies and administrative units, except as otherwise provided by New York State law or the Charter of the County of Sullivan.

	2013 Amended	2014 Adopted
Budgetary Appropriations		
Personal Services	\$198,384	\$198,534
Equipment	\$0	\$0
Contract Services	\$23,511	\$20,561
Employee Benefits	\$91,575	\$75,924
Total Budgetary Appropriations	\$313,470	\$295,019
Budgetary Revenues		
Departmental Revenue	\$0	\$0
Total Budgetary Revenues	\$0	\$0
County Share	\$313,470	\$295,019
Positions	2	2

A1230 COUNTY MANAGER

The County Manager is the full-time Chief Executive and Administrative Head of the County of Sullivan. They are responsible for the supervision of all county departments, offices, agencies and administrative units, except as otherwise provided by New York State law or the County Charter. The County Manager also serves as the Chief Budget Officer and is responsible for the preparation of the operating and capital budgets for the County.

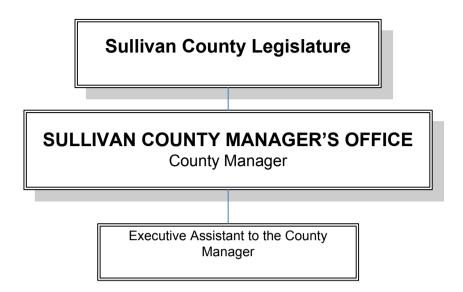
The County Manager's Office receives no outside funding and is 100% County cost. It is a non-mandated office but is required by the Sullivan County Charter.

Program Areas and Services

Actual County Cost of Program/Activity 2012: \$302,642

<u>Service Provided:</u> Supervision of all county departments, offices, agencies and administrative units, except as otherwise provided by New York State law or the County Charter; serves as Chief Budget Officer and is responsible for preparing the Tentative Operating Budget annually in conjunction with the Office of Management and Budget; identifies areas of operations where efficiencies may be achieved and implement proper mechanisms to achieve these efficiencies; attend all monthly meetings of the Sullivan County Legislature and its Standing Committees; execute directives and contracts for the provision of services in line with the policies set forth by the Sullivan County Legislature; Executive Assistant serves as FOIL officer and provides all documentation requested under the Freedom of Information Law.

<u>Population Served:</u> County Legislature, County Manager, all divisions, departments and offices of Sullivan County, and municipalities of Sullivan County



COUNTY MANAGER

COUNTY MANAGER

	AMENDED	REQUESTED	RECOMMENDED	ADOPTED
Personal Services:	2013	2014	2014	2014
COUNTY MANAGER	1	1	1	1
EXEC ASST TO COUNTY MANAGER	1	1	1	1
	2	2		2

2014 BUDGET SALARIES BY DEPARTMENT

POSITION	POSITION	2013 BUDGET	2014 BUDGET	2014 BUDGET	2014 BUDGET
NUMBER	DESCRIPTION	AMENDED	REQUESTED	RECOMMENDED	ADOPTED
A-1230	COUNTY MANAGER				
11	EXEC ASST TO COUNTY MANAGER	\$51,747	\$51,747	\$51,747	\$51,747
274	COUNTY MANAGER	\$144,837	\$144,837	\$144,837	\$144,837

County of Sullivan GENERAL FUND OPERATING BUDGET

Account Number	Description	2013 AMENDED BUDGET	2014 DEPARTMENT REQUEST	2014 RECOMMENDED	2014 ADOPTED
Department : A-1230 Budgetary Appropria) - COUNTY MANAGER ations				
10.1011	REGULAR PAY	\$196,584	\$196,584	\$197,334	\$197,334
10.1013	LONGEVITY	\$1,800	\$1,200	\$1,200	\$1,200
Total: Personal Serv	ices	\$198,384	\$197,784	\$198,534	\$198,534
41.4103	MEALS	\$0	\$0	\$0	\$0
41.4104	MILEAGE/TOLLS	\$20	\$20	\$20	\$20
41.4105	REGISTRATION FEES	\$500	\$500	\$500	\$500
41.4106	REPAIRS/MAINTENANCE	\$0	\$0	\$0	\$0
42.4201	ADVERTISING	\$1,500	\$0	\$0	\$0
42.4203	OFFICE SUPPLIES	\$400	\$400	\$400	\$400
42.4204	POSTAGE	\$400	\$400	\$400	\$400
42.4205	PRINTING	\$4,600	\$3,000	\$3,000	\$3,000
43.4311	WEBINAR AND RELATED EXPENSES	\$0	\$0	\$0	\$0
47.4701	RENTALS	\$4,900	\$4,900	\$4,900	\$4,900
47.4702	EQUIP SERVICE/REPAIRS	\$200	\$0	\$0	\$0
47.4703	DUES	\$1,400	\$1,750	\$1,750	\$1,750
47.4707	MAINTENANCE IN LIEU OF RENT	\$9,591	\$9,591	\$9,591	\$9,591
Total: Contract Servi	ces	\$23,511	\$20,561	\$20,561	\$20,561
80.8001	FICA AND MEDICARE	\$15,177	\$15,130	\$15,191	\$15,191
80.8002	HLTH INSUR ACTIVE EMPLOYEE	\$39,047	\$41,041	\$39,733	\$20,427
80.8005	RETIREMENT	\$27,612	\$27,690	\$30,490	\$30,490
80.8006	WORKERS COMPENSATION	\$9,571	\$9,889	\$9,590	\$9,590
80.8007	DISABILITY	\$168	\$226	\$226	\$226
Total: Employee Ben	efits	\$91,575	\$93,976	\$95,230	\$75,924
	Total Budgetary Appropriations for A-1230	\$313,470	\$312,321	\$314,325	\$295,019
Budgetary Revenues					
R1289.R247	GEN GOV DEPT INCOME - MISC FEE/REIMBURSMNT	\$0	\$0	\$0	\$0
Total: Departmental	Revenue	\$0	\$0	\$0	\$0
	Total Budgetary Revenues for A-1230	\$0	\$0	\$0	\$0
	COUNTY SHARE	\$313,470	\$312,321	\$314,325	\$295,019

A-1420 COUNTY ATTORNEY

Mission Statement

The County Attorney is counsel for the County of Sullivan and for all County officials, boards, divisions, commissioners, department heads, and employees.

	2013 Amended	2014 Adopted
Budgetary Appropriations		
Personal Services	\$415,978	\$474,570
Equipment	\$0	\$0
Contract Services	\$286,695	\$239,498
Employee Benefits	\$173,854	\$214,444
Total Budgetary Appropriations	\$876,527	\$928,512
Budgetary Revenues		
Departmental Revenue	\$36,190	\$34,533
Total Budgetary Revenues	\$36,190	\$34,533
County Share	\$840,337	\$893,979
Positions	7	7

A1420 COUNTY ATTORNEY'S OFFICE

The County Attorney is the County's civil counsel. The County Attorney's office represents the County, all of its entities and, with respect to conduct in their governmental capacities, all of the County's officials, officers and employees. The County Attorney may be compared to the General Counsel of a private corporation or to the Corporation Counsel of a City. With the exception of matters handled by the County's Family Services Attorneys, who report to the Commissioner of Family Services, the County Attorney's Office, either directly, or through of-counsel relationships, is responsible for all of the County's civil legal work.

The County Attorney's Office receives no funding from outside agencies; however, it does receive funding through chargebacks to other County agencies.

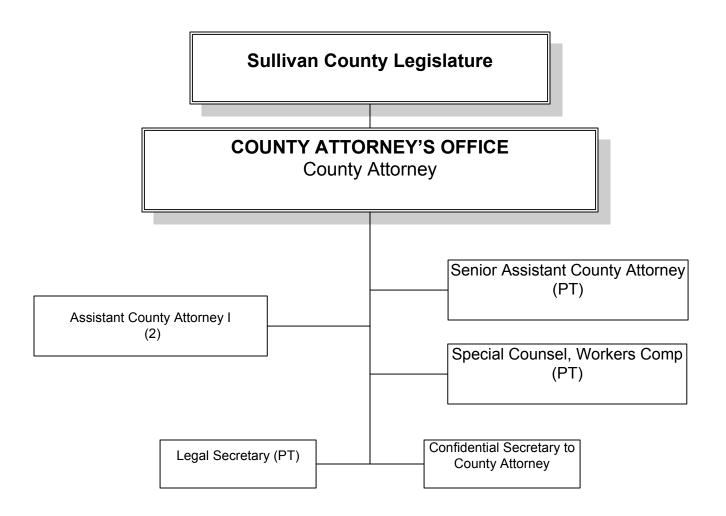
The position of County Attorney is required by the County Charter, which further stipulates that the individual appointed as County Attorney work full time for the County and have no outside employment. The County Attorney has a fixed term coinciding with the term of the Legislature.

Program Areas and Services

Actual County Cost of Program/Activity 2012: \$825,618

<u>Services Provided:</u> Advising and representing the County Legislature and County Manager; general legal services to officials, division, departments and employees; review of contracts; assisting departments with respect to disciplinary matters; assistance with real property issues including tax foreclosures, tax certioraris, bankruptcies, environmental and tax exemption claims; and litigation.

Population Served: County Legislature, County Manager, County Commissioners, Directors and employees



COUNTY ATTORNEY

COUNTY ATTORNEY

Personal Services:	AMENDED	REQUESTED	RECOMMENDED	ADOPTED
reisoliai Selvices.	2013	2014	2014	2014
ASST COUNTY ATTORNEY I	2	2	2	2
CONF SECY COUNTY ATTORNEY	1	1	1	1
COUNTY ATTORNEY	1	1	1	1
LEGAL SECRETARY	1	1	1	1
SENIOR ASST COUNTY ATTORNEY PT	1	1	1	1
SPECIAL COUNSEL-WORKERS COM PT	1	1	1	1
	7	7	7	7

2014 BUDGET SALARIES BY DEPARTMENT

POSITION		2013 BUDGET	2014 BUDGET	2014 BUDGET	2014 BUDGET
<u>NUMBER</u>	DESCRIPTION	AMENDED	REQUESTED	RECOMMENDED	ADOPTED
A-1420	COUNTY ATTORNEY				
43	CONF SECY COUNTY ATTORNEY	\$40,510	\$40,510	\$40,510	\$40,510
1280	COUNTY ATTORNEY	\$140,000	\$140,000	\$140,000	\$140,000
1756	SPECIAL COUNSEL-WORKERS COM PT	\$27,177	\$27,177	\$27,177	\$27,177
1929	ASST COUNTY ATTORNEY I	\$36,799	\$73,597	\$73,597	\$73,597
2166	ASST COUNTY ATTORNEY I	\$82,261	\$82,261	\$82,261	\$82,261
2274	LEGAL SECRETARY	\$16,520	\$32,203	\$24,474	\$24,474
2526	SENIOR ASST COUNTY ATTORNEY PT	\$77,701	\$77,701	\$77,701	\$77,701

County of Sullivan GENERAL FUND OPERATING BUDGET

Account North an	Description	2013 AMENDED BUDGET	2014 DEPARTMENT REQUEST	2014	2014
Account Number	Description COUNTY ATTORNEY	AMENDED BODGET	DEFARIMENT REQUEST	RECOMMENDED	ADOPTED
Department : A-1420 Budgetary Appropria	D - COUNTY ATTORNEY Itions				
10.1011	REGULAR PAY	\$412,678	\$473,449	\$470,970	\$470,970
10.1012	OVERTIME PAY	\$0	\$0	\$0	\$0
10.1013	LONGEVITY	\$3,300	\$3,600	\$3,600	\$3,600
Total: Personal Servi	ices	\$415,978	\$477,049	\$474,570	\$474,570
40.4007	LABOR RELATIONS	\$108,000	\$90,000	\$90,000	\$90,000
40.4008	LEGAL SERVICES	\$122,000	\$100,000	\$100,000	\$100,000
41.4102	LODGING	\$1,154	\$650	\$650	\$650
41.4103	MEALS	\$300	\$500	\$500	\$500
41.4104	MILEAGE/TOLLS	\$950	\$800	\$800	\$800
41.4105	REGISTRATION FEES	\$500	\$500	\$500	\$500
41.4109	CO FLEET CHARGEBACK	\$615	\$500	\$500	\$500
42.4203	OFFICE SUPPLIES	\$1,093	\$900	\$800	\$800
42.4204	POSTAGE	\$700	\$700	\$700	\$700
42.4205	PRINTING	\$2,118	\$2,118	\$2,118	\$2,118
42.4206	PUBLICATIONS	\$1,110	\$1,000	\$1,000	\$1,000
43.4311	WEBINAR AND RELATED EXPENSES	\$50	\$50	\$50	\$50
44.4406	WIRELESS COMMUNICATIONS	\$580	\$580	\$580	\$580
46.4609	SPECIAL SERV/OTHER	\$5,005	\$800	\$800	\$800
46.4610	EMPL NOTARY/CERTIFICATION	\$120	\$100	\$100	\$100
46.4614	LABOR ARBITRATION	\$7,800	\$8,000	\$8,000	\$8,000
47.4703	DUES	\$479	\$479	\$479	\$479
47.4704	STENOGRAPHIC SERVICES	\$6,200	\$4,000	\$4,000	\$4,000
47.4705	COUNSEL/WITNESS EXPENSE	\$500	\$500	\$500	\$500
47.4707	MAINTENANCE IN LIEU OF RENT	\$26,021	\$26,021	\$26,021	\$26,021
47.4727	PROCESS SERVER FEES	\$900	\$900	\$900	\$900
47.4767	NYS/US REGLTRY FEES/FINES/ASSESS	\$500	\$500	\$500	\$500
Total: Contract Servi	ices	\$286,695	\$239,598	\$239,498	\$239,498
80.8001	FICA AND MEDICARE	\$31,823	\$36,495	\$36,305	\$36,305
80.8002	HLTH INSUR ACTIVE EMPLOYEE	\$59,721	\$90,063	\$85,730	\$83,824
80.8004	HLTH INSUR OPT OUT	\$0	\$0	\$0	\$0
80.8005	RETIREMENT	\$60,569	\$66,787	\$70,392	\$70,392
80.8006	WORKERS COMPENSATION	\$21,153	\$23,853	\$23,132	\$23,132
80.8007	DISABILITY	\$588	\$791	\$791	\$791
Total: Employee Ben	efits	\$173,854	\$217,989	\$216,350	\$214,444
	Total Budgetary Appropriations for A-1420	\$876,527	\$934,636	\$930,418	\$928,512
Budgetary Revenues					
R1265.R170	ATTORNEY FEE - DFS CHARGEBACK	\$0	\$(77,700)	\$0	\$0
R1265.R247	ATTORNEY FEE - MISC FEE/REIMBURSMNT	\$0	\$0	\$0	\$0
R1265.R333	ATTORNEY FEE - WORKERS COMP CHRGBACK	\$(36,190)	\$(34,533)	\$(34,533)	\$(34,533
Total: Departmental	Revenue	\$(36,190)	\$(112,233)	\$(34,533)	\$(34,533
	Total Budgetary Revenues for A-1420	\$(36,190)	\$(112,233)	\$(34,533)	\$(34,533
	COUNTY SHARE	\$840,337	\$822,403	\$895,885	\$893,979

THIS PAGE INTENTIONALLY LEFT BLANK

Division of Management and Budget

	2013 Amended	2014 Adopted
Budgetary Appropriations		
Personal Services	\$4,789,514	\$4,855,525
Equipment	\$0	\$0
Contract Services	\$10,743,626	\$10,670,752
Employee Benefits	\$2,532,892	\$2,754,489
Total Budgetary Appropriations	\$18,066,032	\$18,280,766
Budgetary Revenues		
Departmental Revenue	\$4,419,451	\$4,354,362
State Aid	\$9,654	\$8,529
Federal Aid	\$0	\$0
Total Budgetary Revenues	\$4,429,105	\$4,362,891
County Share	\$13,636,927	\$13,917,875

A-1320 AUDIT AND CONTROL

Mission Statement

The mission of the Sullivan County Office of Audit and Control is to audit and process all lawful claims or charges against the County or against funds for which the County is responsible; to promote accountability throughout the County government; and to provide various types of audit functions and services to all of our County's departments.

	2013 Amended	2014 Adopted
Budgetary Appropriations		
Personal Services	\$236,489	\$240,639
Equipment	\$0	\$0
Contract Services	\$95,102	\$104,702
Employee Benefits	\$141,547	\$155,075
Total Budgetary Appropriations	\$473,138	\$500,416
Budgetary Revenues		
Departmental Revenue	\$0	\$0
Total Budgetary Revenues	\$0	\$0
County Share	\$473,138	\$500,416
Positions	5	5

A1320 AUDIT AND CONTROL

The mission of the Office of Audit and Control is to fulfill the duties set forth in the Charter and Administrative Code. One of the major responsibilities is to audit and process all lawful claims or charges against the County or against funds for which the County is responsible. It is also to promote accountability throughout the County government. Audit provides and will continue to provide various types of audit functions and services to all of our County departments as well as to the taxpayers of Sullivan County by keeping watchful eyes on expenditures that flow through our office. Audit serves the public interest by providing the Legislature, County Manager and other county management with reliable information, unbiased analysis and objective recommendations.

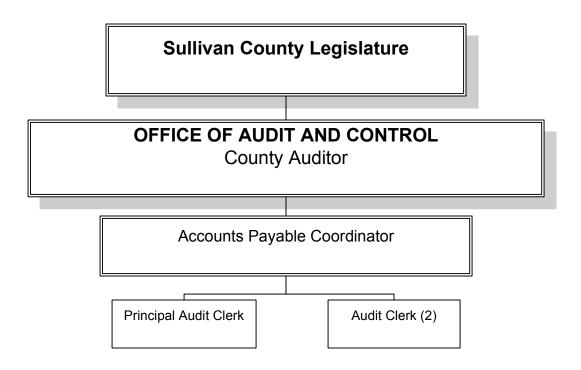
The Office of Audit and Control receives no outside funding and is 100% County cost. It is required by the County Charter.

Program Areas and Services

Actual County Cost of Program/Activity 2012: \$533,306

<u>Service Provided:</u> Audit and payment of claims; maintenance of asset management system and reporting; maintenance of contract database; issuance of IRS form Misc.1099 forms; maintenance of vendor database and IRS form W-9; annual calculation of tax levy in conjunction with the Office of Management ad Budget

Population Served: County taxpayers, departments, vendors, clients and recipients of benefits



AUDIT AND CONTROL

AUDIT AND CONTROL

	AMENDED	REQUESTED	RECOMMENDED	ADOPTED
Personal Services:	2013	2014	2014	2014
ACCOUNTS PAYABLE COORDINATOR	1	1	1	1
AUDIT CLERK	2	2	2	2
COUNTY AUDITOR	1	1	1	1
PRINCIPAL AUDIT CLERK	1	1	1	1
	5	5	5	5

2014 BUDGET SALARIES BY DEPARTMENT

POSITION NUMBER	POSITION DESCRIPTION	2013 BUDGET AMENDED	2014 BUDGET REQUESTED	2014 BUDGET RECOMMENDED	2014 BUDGET ADOPTED
A-1320	AUDIT AND CONTROL				
289	COUNTY AUDITOR	\$87,873	\$87,873	\$87,873	\$87,873
892	AUDIT CLERK	\$29,676	\$29,676	\$29,676	\$29,676
1467	PRINCIPAL AUDIT CLERK	\$34,780	\$34,780	\$34,780	\$34,780
2541	ACCOUNTS PAYABLE COORDINATOR	\$52,052	\$52,052	\$52,052	\$52,052
2878	AUDIT CLERK	\$26,708	\$26,708	\$26,708	\$26,708

County of Sullivan GENERAL FUND OPERATING BUDGET

Account Number	Description	2013 AMENDED BUDGET	2014 DEPARTMENT REQUEST	2014 RECOMMENDED	2014 ADOPTED
Department : A-1320 Budgetary Appropria	0 - AUDIT AND CONTROL ations				
10.1011	REGULAR PAY	\$231,089	\$231,089	\$234,839	\$234,839
10.1012	OVERTIME PAY	\$0	\$0	\$0	\$0
10.1013	LONGEVITY	\$5,400	\$5,800	\$5,800	\$5,800
Total: Personal Serv	ices	\$236,489	\$236,889	\$240,639	\$240,639
40.4002	ACCOUNT/AUDIT/ACTUARIAL SERVICES	\$84,750	\$82,200	\$82,200	\$82,200
41.4102	LODGING	\$0	\$0	\$0	\$0
41.4103	MEALS	\$0	\$0	\$0	\$0
41.4104	MILEAGE/TOLLS	\$300	\$300	\$300	\$300
42.4203	OFFICE SUPPLIES	\$1,100	\$1,282	\$1,100	\$1,100
42.4204	POSTAGE	\$500	\$600	\$500	\$500
42.4205	PRINTING	\$2,118	\$2,118	\$2,118	\$2,118
47.4703	DUES	\$150	\$150	\$150	\$150
47.4707	MAINTENANCE IN LIEU OF RENT	\$18,334	\$18,334	\$18,334	\$18,334
Total: Contract Serv	ices	\$107,252	\$104,984	\$104,702	\$104,702
80.8001	FICA AND MEDICARE	\$18,091	\$18,122	\$18,409	\$18,409
80.8002	HLTH INSUR ACTIVE EMPLOYEE	\$78,712	\$90,427	\$89,722	\$87,796
80.8005	RETIREMENT	\$32,915	\$33,165	\$36,818	\$36,818
80.8006	WORKERS COMPENSATION	\$11,409	\$11,845	\$11,487	\$11,487
80.8007	DISABILITY	\$420	\$565	\$565	\$565
Total: Employee Ben	nefits	\$141,547	\$154,124	\$157,001	\$155,075
	Total Budgetary Appropriations for A-1320	\$485,288	\$495,997	\$502,342	\$500,416
Budgetary Revenues	5				
R1289.R247	GEN GOV DEPT INCOME - MISC FEE/REIMBURSMNT	\$0	\$0	\$0	\$0
Total: Departmental	Revenue	\$0	\$0	\$0	\$0
	Total Budgetary Revenues for A-1320 COUNTY SHARE	\$0 \$485,288	\$0 \$495,997	\$0 \$502,342	\$0 \$500,416

County Treasurer

Mission Statement

The mission of the Sullivan County Treasurer is to collect and enforce delinquent taxes efficiently, effectively and in a fair manner to the public; and to manage the County's finances, help the County's fiscal records and help formulate policy for fiscal matters, spending and debt management.

	2013 Amended	2014 Adopted
Budgetary Appropriations		
Personal Services	\$646,784	\$632,915
Equipment	\$0	\$0
Contract Services	\$694,612	\$507,587
Employee Benefits	\$373,408	\$406,900
Total Budgetary Appropriations	\$1,714,804	\$1,547,402
Budgetary Revenues		
Departmental Revenue	\$938,713	\$898,238
State Aid	\$0	\$0
Total Budgetary Revenues	\$938,713	\$898,238
County Share	\$776,091	\$649,164
Positions	20	19

A-1325-14 TR - ACCOUNTING

_	2013 Amended	2014 Adopted
Budgetary Appropriations		
Personal Services	\$235,181	\$217,496
Equipment	\$0	\$0
Contract Services	\$48,184	\$50,480
Employee Benefits	\$119,699	\$127,579
Total Budgetary Appropriations	\$403,064	\$395,555
Budgetary Revenues Departmental Revenue	\$4.350	\$4,350
Total Budgetary Revenues	\$4,350	\$4,350
County Share	\$398,714	\$391,205
Positions	6	5

A-1325-15 TR - ROOM TAX COLLECTION

	2013 Amended	2014 Adopted
Budgetary Appropriations		
Personal Services	\$59,421	\$60,490
Equipment	\$0	\$0
Contract Services	\$787	\$20,652
Employee Benefits	\$37,157	\$39,245
Total Budgetary Appropriations	\$97,365	\$120,387
County Share	\$97,365	\$120,387
Positions	3	3

A-1330-204 PROPERTY TAX UNIT

	2013 Amended	2014 Adopted
Budgetary Appropriations		
Personal Services	\$308,173	\$309,850
Equipment	\$0	\$0
Contract Services	\$641,441	\$432,955
Employee Benefits	\$184,529	\$203,846
Total Budgetary Appropriations	\$1,134,143	\$946,651
Budgetary Revenues		
Departmental Revenue	\$852,005	\$810,217
State Aid	\$0	\$0
Total Budgetary Revenues	\$852,005	\$810,217
County Share	\$282,138	\$136,434
Positions	8	8

A-1330-205 USER FEE UNIT

	2013 Amended	2014 Adopted
Budgetary Appropriations		
Personal Services	\$44,009	\$45,079
Contract Services	\$4,200	\$3,500
Employee Benefits	\$32,023	\$36,230
Total Budgetary Appropriations	\$80,232	\$84,809
Budgetary Revenues		
Departmental Revenue	\$82,358	\$83,671
Total Budgetary Revenues	\$82,358	\$83,671
County Share	\$(2,126)	\$1,138
Positions	3	3

A1325, A1330 SULLIVAN COUNTY TREASURER'S OFFICE

The County Treasurer is statutorily the Chief Fiscal Officer of the County and the real property delinquent tax collection and enforcement officer. The office is comprised of several departments: accounting, real property tax collection, real property tax administration, room tax enforcement, and solid waste revenue collection.

The Sullivan County Treasurer's Office receives funding through buyer premiums collected from the public auction of properties as well as administrative fees assessed for processing and advertising delinquent properties. The User Fee Unit is funded through the County's Refuse and Garbage Fund and thus is not charged to the General Fund. The Sullivan County Treasurer's Office is required by the County charter.

Program Areas and Services

Accounting

Actual County Cost of Program/Activity 2012: \$389,730

<u>Service Provided:</u> Cash Management; cash receipts; check requests; assist departments with inquiries pertaining to general ledger; entering; proofing; posting; run payroll; assist tax department; create, maintain & disburse court & trust actions; maintain interdepartmental/town/school chargebacks; daily verification of tax department's cash drawers; track RMSCO data.

Population Served: All County departments and taxpayers

Room Tax

Actual County Cost of Program/Activity 2012: \$98,383

<u>Service Provided:</u> Create & maintain all Room Tax facilities; accept & log property brought to office by Coroners; begin process to abandon unclaimed funds to New York State (annually); track civil & inmate funds sent by Sheriff; monthly maintenance of bank records; records retention.

Population Served: All County departments and taxpayers

Property Tax Unit

Actual County Cost of Program/Activity 2012: \$63,401

<u>Service Provided:</u> Create & maintain all Room Tax facilities; accept & log property brought to office by Coroners; begin process to abandon unclaimed funds to New York State (annually); track civil & inmate funds sent by Sheriff; monthly maintenance of bank records; records retention.

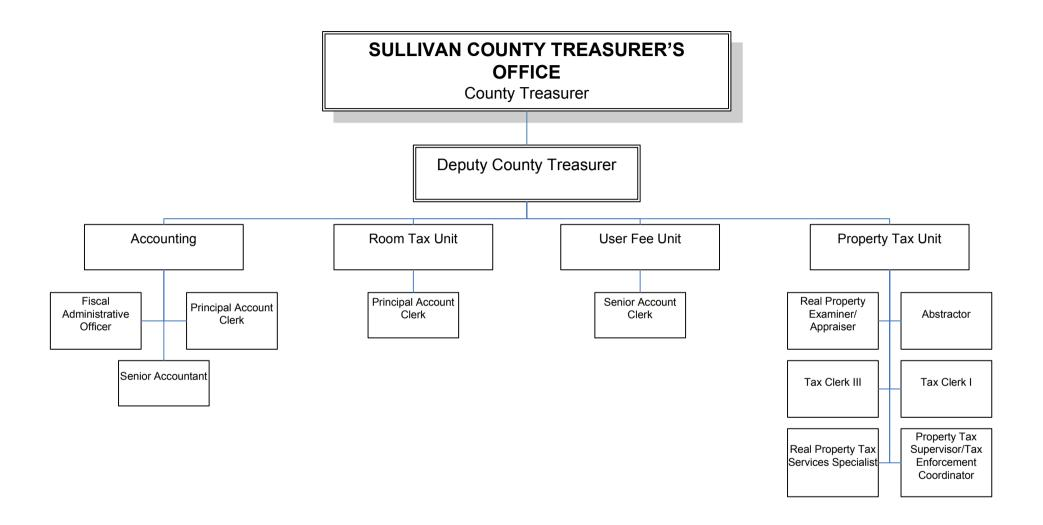
Population Served: All County departments and taxpayers

User Fee Unit

Actual County Cost of Program/Activity 2012: \$1,426

<u>Service Provided:</u> Process reports in various preference formats to file annual reports to DEC, NYS, etc.; prepare & maintain hauler license/user permit renewal applications; print/mail monthly statements to charge customers; prepare monthly recycling/C&D/MSW reports; balance bank statements; enter/record checks received daily; data entry; record & enter receipt of bail funds from various courts; process certificates of residency.

<u>Population Served:</u> All County departments and taxpayers



TR - ACCOUNTING

	AMENDED	REQUESTED	RECOMMENDED	ADOPTED
Personal Services:	2013	2014	2014	2014
COUNTY TREASURER	1	1	1	1
DEPUTY COUNTY TREASURER	1	1	1	1
FISCAL ADMINSTRATIVE OFFICER	1	1	1	1
PRINCIPAL ACCOUNT CLERK	1	1	1	1
SENIOR ACCOUNTANT	1	1	1	1
SENIOR FISCAL ADMIN. OFFICER-PT	1	0	0	0
	6	5	5	5

POSITION NUMBER	POSITION DESCRIPTION	2013 BUDGET AMENDED	2014 BUDGET REQUESTED	2014 BUDGET RECOMMENDED	2014 BUDGET ADOPTED
A-1325-14	TR - ACCOUNTING				
31	COUNTY TREASURER	\$32,411	\$32,411	\$32,411	\$32,411
247	DEPUTY COUNTY TREASURER	\$23,040	\$23,040	\$23,040	\$23,040
452	PRINCIPAL ACCOUNT CLERK	\$34,544	\$34,544	\$34,544	\$34,544
2218	SENIOR FISCAL ADMIN. OFFICER-PT	\$30,000	\$0	\$0	\$0
2835	SENIOR ACCOUNTANT	\$62,491	\$62,491	\$62,491	\$62,491
2917	FISCAL ADMINSTRATIVE OFFICER	\$60,000	\$60,000	\$60,000	\$60.000

TR - ROOM TAX COLLECTION

	AMENDED	REQUESTED	RECOMMENDED	ADOPTED
Personal Services:	2013	2014	2014	2014
COUNTY TREASURER	1	1	1	1
DEPUTY COUNTY TREASURER	1	1	1	1
PRINCIPAL ACCOUNT CLERK	1	1	1	1
	3	3	3	3

POSITION	POSITION	2013 BUDGET	2014 BUDGET	2014 BUDGET	2014 BUDGET
NUMBER	DESCRIPTION	AMENDED	REQUESTED	RECOMMENDED	ADOPTED
A-1325-15	TR - ROOM TAX COLLECTION				
31	COUNTY TREASURER	\$8,103	\$8,103	\$8,103	\$8,103
247	DEPUTY COUNTY TREASURER	\$5,760	\$5,760	\$5,760	\$5,760
2850	PRINCIPAL ACCOUNT CLERK	\$44,188	\$44,188	\$44,188	\$44,188

PROPERTY TAX UNIT

Personal Services:	AMENDED 2013	REQUESTED 2014	RECOMMENDED 2014	ADOPTED 2014
ABSTRACTOR	1	1	1	1
COUNTY TREASURER	1	1	1	1
DEPUTY COUNTY TREASURER	1	1	1	1
PROP TAX SUPV/TAX ENFOR COORD	1	1	1	1
REAL PROPERTY EXAMINER/APPRAIS	1	1	1	1
REAL PROPERTY TAX SVC SPECIALIST	1	1	1	1
TAX CLERK I	1	1	1	1
TAX CLERK III	1	1	1	1
	8	8	8	8

POSITION	POSITION	2013 BUDGET	2014 BUDGET	2014 BUDGET	2014 BUDGET
NUMBER	DESCRIPTION	AMENDED	REQUESTED	RECOMMENDED	ADOPTED
A-1330-204	PROPERTY TAX UNIT				
31	COUNTY TREASURER	\$32,411	\$32,411	\$32,411	\$32,411
247	DEPUTY COUNTY TREASURER	\$23,040	\$23,040	\$23,040	\$23,040
1934	REAL PROPERTY EXAMINER/APPRAIS	\$44,497	\$44,497	\$44,497	\$44,497
2156	ABSTRACTOR	\$38,566	\$38,566	\$38,566	\$38,566
2775	TAX CLERK I	\$28,983	\$28,983	\$28,983	\$32,203
2776	TAX CLERK III	\$38,687	\$38,687	\$38,687	\$38,687
2777	REAL PROPERTY TAX SVC SPECIALIST	\$38,566	\$38,566	\$38,566	\$38,566
2778	PROP TAX SUPV/TAX ENFOR COORD	\$50,431	\$50,431	\$50,431	\$50,431

USER FEE UNIT

	AMENDED	REQUESTED	RECOMMENDED	ADOPTED
Personal Services:	2013	2014	2014	2014
COUNTY TREASURER	1	1	1	1
DEPUTY COUNTY TREASURER	1	1	1	1
SENIOR ACCOUNT CLERK	1	1	1	1
	3	3	3	3

POSITION	POSITION	2013 BUDGET	2014 BUDGET	2014 BUDGET	2014 BUDGET
NUMBER	DESCRIPTION	AMENDED	REQUESTED	RECOMMENDED	ADOPTED
A-1330-205	USER FEE UNIT				
31	COUNTY TREASURER	\$8,102	\$8,102	\$8,102	\$8,102
247	DEPUTY COUNTY TREASURER	\$5,760	\$5,760	\$5,760	\$5,760
2813	SENIOR ACCOUNT CLERK	\$29,676	\$29,676	\$29,676	\$29,676

Account Number	Description	2013 AMENDED BUDGET	2014 DEPARTMENT REQUEST	2014	2014
Account Number	Description	AMENDED BODGET	DEPARTMENT REQUEST	RECOMMENDED	ADOPTED
Department : A-1325 Budgetary Appropria	i-14 - COUNTY TREASURER - TR - ACCOUNTING tions				
10.1011	REGULAR PAY	\$233,361	\$212,485	\$215,036	\$215,336
10.1013	LONGEVITY	\$1,820	\$2,160	\$2,160	\$2,160
Total: Personal Servi	ces	\$235,181	\$214,645	\$217,196	\$217,496
21.2106	ELECTRONIC/COMPUTER EQUIP	\$0	\$0	\$0	\$0
Total: Equipment		\$0	\$0	\$0	\$0
40.4003	AUCTION SERVICES	\$0	\$0	\$0	\$0
41.4102	LODGING	\$0	\$4,760	\$3,060	\$3,060
41.4103	MEALS	\$0	\$1,500	\$1,000	\$1,000
41.4104	MILEAGE/TOLLS	\$140	\$120	\$120	\$120
41.4105	REGISTRATION FEES	\$2,230	\$2,230	\$1,630	\$1,630
41.4109	CO FLEET CHARGEBACK	\$1,700	\$2,700	\$1,000	\$1,000
42.4201	ADVERTISING	\$500	\$500	\$500	\$500
42.4203	OFFICE SUPPLIES	\$919	\$1,000	\$750	\$750
42.4204	POSTAGE	\$4,000	\$4,000	\$3,500	\$3,500
42.4205	PRINTING	\$2,225	\$2,225	\$2,225	\$2,225
42.4206	PUBLICATIONS	\$810	\$800	\$800	\$800
43.4301	SUPPLIES	\$2,000	\$2,500	\$2,500	\$2,500
43.4311	WEBINAR AND RELATED EXPENSES	\$99	\$100	\$100	\$100
45.4541	SM EQUIP TOOLS APPLNCS, SM ELECT	\$175	\$0	\$0	\$0
47.4703	DUES	\$620	\$620	\$620	\$620
47.4707	MAINTENANCE IN LIEU OF RENT	\$32,095	\$32,095	\$32,095	\$32,095
47.4710	DEPT MISC/OTHER	\$671	\$580	\$580	\$580
Total: Contract Servi	ces	\$48,184	\$55,730	\$50,480	\$50,480
80.8001	FICA AND MEDICARE	\$15,910	\$16,466	\$16,661	\$16,684
80.8002	HLTH INSUR ACTIVE EMPLOYEE	\$62,360	\$67,569	\$67,067	\$65,774
80.8004	HLTH INSUR OPT OUT	\$1,350	\$600	\$600	\$600
80.8005	RETIREMENT	\$28,558	\$30,050	\$33,231	\$33,231
80.8006	WORKERS COMPENSATION	\$11,117	\$10,733	\$10,860	\$10,860
80.8007	DISABILITY	\$404	\$430	\$430	\$430
Total: Employee Ben	efits	\$119,699	\$125,848	\$128,849	\$127,579
Budgetary Revenues	Total Budgetary Appropriations for A-1325-14	\$403,064	\$396,223	\$396,525	\$395,555
R1230.R112	TREASURER FEE - BAIL	\$(3,750)	\$(3,750)	#(2.7E0)	\$(3,750
R1230.R112	TREASURER FEE - COURT/TRUST	\$(5,750) \$(500)	\$(3,750) \$(500)	\$(3,750)	
R1230.R156 R1230.R247				\$(500)	\$(500)
	TREASURER FEE - MISC FEE/REIMBURSMNT	\$(100)	\$(100)	\$(100)	\$(100)
Total: Departmental		\$(4,350) \$(4,350)	\$(4,350) \$(4,350)	\$(4,350) \$(4,350)	\$(4,350) \$(4,350)
	Total Budgetary Revenues for A-1325-14 COUNTY SHARE	\$(4,330) \$398,714	\$(4,330) \$391,873	\$(4,350) \$392,175	\$(4,350) \$391,205

Account Number	Description	2013 AMENDED BUDGET	2014 DEPARTMENT REQUEST	2014 RECOMMENDED	2014 ADOPTED
Department : A-1325 Budgetary Appropria	:-15 - COUNTY TREASURER - TR - ROOM TAX COLLECTION tions				
10.1011	REGULAR PAY	\$57,991	\$58,051	\$58,875	\$58,950
10.1013	LONGEVITY	\$1,430	\$1,540	\$1,540	\$1,540
Total: Personal Servi	ces	\$59,421	\$59,591	\$60,415	\$60,490
40.4002	ACCOUNT/AUDIT/ACTUARIAL SERVICES	\$0	\$0	\$20,000	\$20,000
42.4204	POSTAGE	\$440	\$440	\$440	\$440
42.4205	PRINTING	\$212	\$212	\$212	\$212
43.4301	SUPPLIES	\$75	\$0	\$0	\$0
46.4610	EMPL NOTARY/CERTIFICATION	\$60	\$0	\$0	\$0
Total: Contract Service	ces	\$787	\$652	\$20,652	\$20,652
80.8001	FICA AND MEDICARE	\$4,558	\$4,570	\$4,633	\$4,639
80.8002	HLTH INSUR ACTIVE EMPLOYEE	\$21,218	\$22,694	\$22,516	\$22,057
80.8004	HLTH INSUR OPT OUT	\$150	\$150	\$150	\$150
80.8005	RETIREMENT	\$8,271	\$8,343	\$9,243	\$9,243
80.8006	WORKERS COMPENSATION	\$2,867	\$2,980	\$3,020	\$3,020
80.8007	DISABILITY	\$93	\$136	\$136	\$136
Total: Employee Bene	efits	\$37,157	\$38,873	\$39,698	\$39,245
	Total Budgetary Appropriations for A-1325-15 COUNTY SHARE	\$97,365 \$97,365	\$99,116 \$99,116	\$120,765 \$120,765	\$120,387 \$120,387

A	Berndeller	2013 AMENDED BUDGET	2014 DEPARTMENT REQUEST	2014	2014
Account Number	Description	AMENDED BUDGET	DEPARTMENT REQUEST	RECOMMENDED	ADOPTED
Department : A-1330 Budgetary Appropria	D-204 - TAX COLLECTION - PROPERTY TAX UNIT Itions				
10.1011	REGULAR PAY	\$300,503	\$300,742	\$299,320	\$302,840
10.1012	OVERTIME PAY	\$250	\$250	\$250	\$250
10.1013	LONGEVITY	\$7,420	\$8,060	\$6,760	\$6,760
Total: Personal Servi	ices	\$308,173	\$309,052	\$306,330	\$309,850
21.2106	ELECTRONIC/COMPUTER EQUIP	\$0	\$0	\$0	\$0
Total: Equipment		\$0	\$0	\$0	\$0
40.4003	AUCTION SERVICES	\$511,005	\$300,000	\$300,000	\$300,000
41.4106	REPAIRS/MAINTENANCE	\$5,000	\$5,000	\$4,000	\$4,000
42.4201	ADVERTISING	\$34,640	\$35,000	\$35,000	\$35,000
42.4203	OFFICE SUPPLIES	\$1,250	\$1,250	\$750	\$750
42.4204	POSTAGE	\$46,601	\$55,000	\$50,000	\$50,000
42.4205	PRINTING	\$4,000	\$4,000	\$4,000	\$4,000
42.4206	PUBLICATIONS	\$300	\$300	\$300	\$300
43.4301	SUPPLIES	\$3,570	\$3,500	\$3,500	\$3,500
44.4406	WIRELESS COMMUNICATIONS	\$375	\$375	\$375	\$375
46.4610	EMPL NOTARY/CERTIFICATION	\$0	\$120	\$120	\$120
47.4707	MAINTENANCE IN LIEU OF RENT	\$32,095	\$32,095	\$32,095	\$32,095
47.4708	INSURANCE	\$905	\$815	\$815	\$815
47.4721	TAX ACQ PROPERTY MAINTENANCE	\$1,700	\$2,000	\$2,000	\$2,000
Total: Contract Servi	ces	\$641,441	\$439,455	\$432,955	\$432,955
80.8001	FICA AND MEDICARE	\$23,469	\$23,670	\$23,480	\$23,749
80.8002	HLTH INSUR ACTIVE EMPLOYEE	\$102,078	\$111,423	\$119,054	\$116,544
80.8004	HLTH INSUR OPT OUT	\$600	\$600	\$600	\$600
80.8005	RETIREMENT	\$42,858	\$43,233	\$46,868	\$46,868
80.8006	WORKERS COMPENSATION	\$14,952	\$15,441	\$15,316	\$15,316
80.8007	DISABILITY	\$572	\$769	\$769	\$769
Total: Employee Ben	efits	\$184,529	\$195,136	\$206,087	\$203,846
	Total Budgetary Appropriations for A-1330-204	\$1,134,143	\$943,643	\$945,372	\$946,651
Budgetary Revenues					
R1232.R247	TAX COLLECTR FEE - MISC FEE/REIMBURSMNT	\$(15,000)	\$(250)	\$(250)	\$(250)
R1232.R272	TAX COLLECTR FEE - PUBLC AUCTN BUYER PREM	\$(511,005)	\$(300,000)	\$(300,000)	\$(300,000)
R1232.R273	TAX COLLECTR FEE - PUBLC AUCTN SURCHRG	\$(4,500)	\$(4,500)	\$(4,500)	\$(4,500)
R1232.R315	TAX COLLECTR FEE - TAX SEARCH	\$(1,500)	\$(2,000)	\$(2,000)	\$(2,000)
R1232.R403	TAX COLLECTR FEE - PUBLC AUCTN ADVERTSNG FEE	\$(20,000)	\$(25,000)	\$(25,000)	\$(28,467)
R1235.R239	CHRG TAX ADVERTSNG/REDMPTN - MAIN	\$(300,000)	\$(300,000)	\$(475,000)	\$(475,000)
R2410.R115	RENTAL OF PROPERTY - BUILDINGS	\$0	\$0	\$0	\$0
Total: Departmental	Revenue	\$(852,005)	\$(631,750)	\$(806,750)	\$(810,217)
	Total Budgetary Revenues for A-1330-204	\$(852,005)	\$(631,750)	\$(806,750)	\$(810,217)
	COUNTY SHARE	\$282,138	\$311,893	\$138,622	\$136,434

Account Number	Description	2013 AMENDED BUDGET	2014 DEPARTMENT REQUEST	2014 RECOMMENDED	2014 ADOPTED
Department : A-1330 Budgetary Appropria	0-205 - TAX COLLECTION - USER FEE UNIT ations				
10.1011	REGULAR PAY	\$43,479	\$43,539	\$44,364	\$44,439
10.1013	LONGEVITY	\$530	\$640	\$640	\$640
Total: Personal Servi	ices	\$44,009	\$44,179	\$45,004	\$45,079
42.4203	OFFICE SUPPLIES	\$700	\$1,000	\$500	\$500
42.4204	POSTAGE	\$1,000	\$1,000	\$1,000	\$1,000
42.4205	PRINTING	\$1,000	\$1,000	\$1,000	\$1,000
43.4301	SUPPLIES	\$1,000	\$1,000	\$500	\$500
43.4308	MIS CHARGEBACKS	\$500	\$500	\$500	\$500
Total: Contract Servi	ices	\$4,200	\$4,500	\$3,500	\$3,500
80.8001	FICA AND MEDICARE	\$3,379	\$3,392	\$3,454	\$3,460
80.8002	HLTH INSUR ACTIVE EMPLOYEE	\$20,144	\$23,986	\$23,808	\$23,349
80.8004	HLTH INSUR OPT OUT	\$150	\$150	\$150	\$150
80.8005	RETIREMENT	\$6,125	\$6,186	\$6,885	\$6,885
80.8006	WORKERS COMPENSATION	\$2,124	\$2,209	\$2,250	\$2,250
80.8007	DISABILITY	\$101	\$136	\$136	\$136
Total: Employee Ben	efits	\$32,023	\$36,059	\$36,683	\$36,230
	Total Budgetary Appropriations for A-1330-205	\$80,232	\$84,738	\$85,187	\$84,809
Budgetary Revenues	3				
R1289.R134	GEN GOV DEPT INCOME - CHARGBCK - INTERDEPARTMNTL	\$(82,358)	\$(86,341)	\$(83,671)	\$(83,671)
Total: Departmental	Revenue	\$(82,358)	\$(86,341)	\$(83,671)	\$(83,671)
	Total Budgetary Revenues for A-1330-205 COUNTY SHARE	\$(82,358) \$(2,126)	\$(86,341) \$(1,603)	\$(83,671) \$1,516	\$(83,671) \$1,138

A-1340 MANAGEMENT AND BUDGET

Mission Statement

The Office of Management and Budget (OMB) exists to support Sullivan County's fiscal integrity, accountability, and performance by providing budgeting, fiscal, analytical, operational policy, and management support to the County Manager, Board of Legislators, Commissioners, and Departments.

	2013 Amended	2014 Adopted
Budgetary Appropriations		_
Personal Services	\$270,003	\$272,978
Equipment	\$0	\$0
Contract Services	\$25,385	\$24,425
Employee Benefits	\$103,483	\$127,891
Total Budgetary Appropriations	\$398,871	\$425,294
Budgetary Revenues		
Departmental Revenue	\$785	\$0
Total Budgetary Revenues	\$785	\$0
County Share	\$398,086	\$425,294
Positions	4	4

A1340 OFFICE OF MANAGEMENT AND BUDGET

The Sullivan County Office of Management and Budget exists to support Sullivan County's fiscal integrity, accountability, and performance by providing budgeting, fiscal, analytical, operational policy and management support to the County Manager, Board of Legislators, Commissioners and Departments. It is our mission to ensure that the financial investment of all Sullivan County taxpayers is managed in a responsible manner.

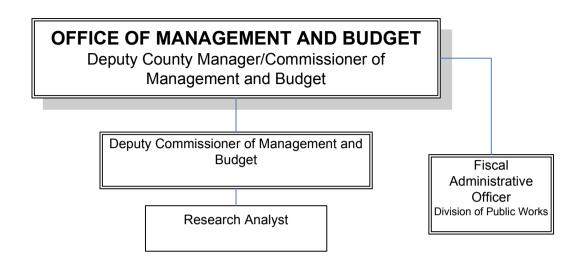
The Office of Management and Budget receives no outside funding and is 100% County cost. It is a non-mandated office.

Program Areas and Services

Actual County Cost of Program 2012: \$377,730

<u>Service Provided:</u> Prepare the County's Tentative Operating Budget annually in conjunction with the Sullivan County Manager, and compile and provide data to the Sullivan County Legislature as requested during their review of the Tentative Budget; complete and file the County's Capital Plan; prepare the annual Tax Levy in conjunction with the Audit department; compile monthly budget modifications and verify sufficient funds exist in the Adopted Operating Budget to cover the modifications; assist with the County's Annual Audit; assist other County departments with various projects, such as the upgrade of the Public Safety communication infrastructure; investigate financial impact of special projects as needed, such as alternative health benefits, merger of departments, financial impacts of capital projects, etc.; Commissioner of Management and Budget also serves as Deputy County Manager.

<u>Population Served:</u> County Legislature, County Manager, all divisions, departments and offices of Sullivan County, and municipalities of Sullivan County



MANAGEMENT AND BUDGET

MANAGEMENT & BUDGET

	AMENDED	REQUESTED	RECOMMENDED	ADOPTED
Personal Services:	2013	2014	2014	2014
DEPUTY COMM MGT&BUDGET	1	1	1	1
DEPUTY CTY MGR/COMM MGMT& BUDGET	1	1	1	1
FISCAL ADMINISTRATIVE OFFICER	1	1	1	1
RESEARCH ANALYST	1	1	1	1
		<u> </u>		

POSITION		2013 BUDGET	2014 BUDGET	2014 BUDGET	2014 BUDGET
NUMBER	DESCRIPTION	AMENDED	REQUESTED	RECOMMENDED	ADOPTED
A-1340	MANAGEMENT & BUDGET				
1976	FISCAL ADMINISTRATIVE OFFICER	\$70,642	\$70,642	\$70,642	\$70,642
2695	RESEARCH ANALYST	\$51,080	\$51,080	\$51,080	\$51,080
2703	DEPUTY CTY MGR/COMM MGMT& BUDGET	\$107,593	\$107,593	\$107,593	\$107,593
2706	DEPUTY COMM MGT&BUDGET	\$38,038	\$38,038	\$38,038	\$38,038

Account Number	Description	2013 AMENDED BUDGET	2014 DEPARTMENT REQUEST	2014 RECOMMENDED	2014 ADOPTED
Department : A-1340 Budgetary Appropria) - MANAGEMENT & BUDGET tions				
10.1011	REGULAR PAY	\$267,353	\$267,353	\$269,978	\$269,978
10.1013	LONGEVITY	\$2,650	\$3,000	\$3,000	\$3,000
Total: Personal Servi	ices	\$270,003	\$270,353	\$272,978	\$272,978
40.4002	ACCOUNT/AUDIT/ACTUARIAL SERVICES	\$2,000	\$2,000	\$2,000	\$2,000
41.4104	MILEAGE/TOLLS	\$750	\$0	\$0	\$0
41.4105	REGISTRATION FEES	\$0	\$0	\$0	\$0
41.4109	CO FLEET CHARGEBACK	\$250	\$250	\$250	\$250
42.4203	OFFICE SUPPLIES	\$250	\$250	\$250	\$250
42.4204	POSTAGE	\$250	\$75	\$75	\$75
42.4205	PRINTING	\$1,426	\$1,426	\$1,426	\$1,426
45.4501	SPEC DEPT SUPPLY MISC/OTHER	\$400	\$400	\$400	\$400
47.4703	DUES	\$800	\$800	\$800	\$800
47.4707	MAINTENANCE IN LIEU OF RENT	\$19,224	\$19,224	\$19,224	\$19,224
47.4710	DEPT MISC/OTHER	\$35	\$0	\$0	\$0
Total: Contract Servi	ces	\$25,385	\$24,425	\$24,425	\$24,425
80.8001	FICA AND MEDICARE	\$20,885	\$20,912	\$21,112	\$21,112
80.8002	HLTH INSUR ACTIVE EMPLOYEE	\$28,656	\$30,884	\$30,653	\$48,451
80.8004	HLTH INSUR OPT OUT	\$3,000	\$3,000	\$3,000	\$3,000
80.8005	RETIREMENT	\$37,580	\$37,849	\$41,766	\$41,766
80.8006	WORKERS COMPENSATION	\$13,026	\$13,518	\$13,110	\$13,110
80.8007	DISABILITY	\$336	\$452	\$452	\$452
Total: Employee Ben	efits	\$103,483	\$106,615	\$110,093	\$127,891
	Total Budgetary Appropriations for A-1340	\$398,871	\$401,393	\$407,496	\$425,294
Budgetary Revenues					
R2210.R134	GEN SERV OTHR GOV - CHARGBK - INTERDEPARTMNTL	\$(785)	\$0	\$0	\$0
Total: Departmental	Revenue	\$(785)	\$0	\$0	\$0
	Total Budgetary Revenues for A-1340	\$(785)	\$0 *404.333	\$0	\$0
	COUNTY SHARE	\$398,086	\$401,393	\$407,496	\$425,294

A-1341 GRANTS ADMINISTRATION

Mission Statement

The mission of the Sullivan County Department of Grants Administration (DGA) is to facilitate access to discretionary external funding for Sullivan County Departments, while improving the administration and management of existing grant resources.

	2013 Amended	2014 Adopted
Budgetary Appropriations		
Personal Services	\$159,871	\$158,721
Equipment	\$0	\$0
Contract Services	\$10,326	\$10,426
Employee Benefits	\$71,993	\$75,746
Total Budgetary Appropriations	\$242,190	\$244,893
Budgetary Revenues		
Departmental Revenue	\$0	\$0
State Aid	\$0	\$0
Total Budgetary Revenues	\$0	\$0
County Share	\$242,190	\$244,893
Positions	3	3

A1341 Department of Grants Administration

The mission of the Department of Grants Administration is to facilitate access to discretionary external funding for Sullivan County Government Departments, while improving the administration and management of existing grant / funding sources.

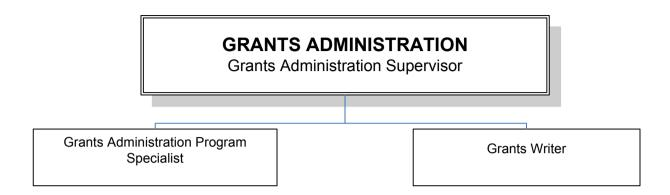
The Department receives its funding from the County's general fund and is 100% County cost. It is a non-mandated office.

Program Areas and Services

Actual County Cost of Program/Activity 2012: \$155,305

Service Provided by Program: Conduct research to identify/pursue funding sources for various priorities as identified by the County Legislature, County Manager, and Department heads; Collaborate with numerous County departments, municipalities and outside agencies, in the identification, procurement of funding, and advisement of administration and post award documentation; support/assist in the management of the fiscal and operational administration of funded programs; track, inventory, and report on all County department funding secured; provide technical and research assistance to all County departments, municipalities and external agencies who request demographic/other statistical information; effectively communicate the fiscal requirements and impacts to the County Manager and Division of Management & Budget relative to funding secured; address pop-in inquiries from the County public on potential sources of funding to meet their individual or business needs.

<u>Population Served by Program:</u> County government departments (primary), local municipalities, local agencies, County residents, and electrical licensing applicants and currently licensed electricians



GRANTS ADMINISTRATION

GRANTS ADMINISTRATION

	AMENDED	REQUESTED	RECOMMENDED	ADOPTED
Personal Services:	2013	2014	2014	2014
GRANTS ADMIN PROGRAM SPECIALIST	1	1	1	1
GRANTS ADMINISTRATION SUPERVISOR	1	1	1	1
GRANTS WRITER	1	1	1	1
	3	3	3	3

POSITION	POSITION	2013 BUDGET	2014 BUDGET	2014 BUDGET	2014 BUDGET
NUMBER	DESCRIPTION	AMENDED	REQUESTED	RECOMMENDED	ADOPTED
A-1341	GRANTS ADMINISTRATION				
2119	GRANTS ADMIN PROGRAM SPECIALIST	\$32,203	\$32,203	\$32,203	\$32,203
2762	GRANTS ADMINISTRATION SUPERVISOR	\$70,642	\$70,642	\$70,642	\$70,642
2887	GRANTS WRITER	\$50,726	\$50,726	\$50,726	\$50,726

Account Number	Description	2013 AMENDED BUDGET	2014 DEPARTMENT REQUEST	2014 RECOMMENDED	2014 ADOPTED
Department : A-134: Budgetary Appropria	1 - GRANTS ADMINISTRATION ations				
10.1011	REGULAR PAY	\$153,571	\$153,571	\$155,821	\$155,821
10.1013	LONGEVITY	\$2,800	\$2,900	\$2,900	\$2,900
10.1015	OTHER PAY	\$3,500	\$3,500	\$0	\$0
Total: Personal Serv	ices	\$159,871	\$159,971	\$158,721	\$158,721
41.4109	CO FLEET CHARGEBACK	\$200	\$200	\$200	\$200
42.4203	OFFICE SUPPLIES	\$500	\$500	\$500	\$500
42.4204	POSTAGE	\$50	\$250	\$150	\$150
42.4205	PRINTING	\$2,000	\$2,000	\$2,000	\$2,000
47.4707	MAINTENANCE IN LIEU OF RENT	\$7,576	\$7,576	\$7,576	\$7,576
Total: Contract Servi	ices	\$10,326	\$10,526	\$10,426	\$10,426
80.8001	FICA AND MEDICARE	\$12,345	\$12,085	\$12,525	\$12,525
80.8002	HLTH INSUR ACTIVE EMPLOYEE	\$27,932	\$29,869	\$29,644	\$28,974
80.8004	HLTH INSUR OPT OUT	\$1,500	\$1,500	\$1,500	\$1,500
80.8005	RETIREMENT	\$22,251	\$21,906	\$24,820	\$24,820
80.8006	WORKERS COMPENSATION	\$7,713	\$7,824	\$7,588	\$7,588
80.8007	DISABILITY	\$252	\$339	\$339	\$339
Total: Employee Ben	efits	\$71,993	\$73,523	\$76,416	\$75,746
	Total Budgetary Appropriations for A-1341	\$242,190	\$244,020	\$245,563	\$244,893
Budgetary Revenues	3				
R1289.R247	GEN GOV DEPT INCOME - MISC FEE/REIMBURSMNT	\$0	\$0	\$0	\$0
Total: Departmental	Revenue	\$0	\$0	\$0	\$0
	Total Budgetary Revenues for A-1341 COUNTY SHARE	\$0 \$242,190	\$0 \$244,020	\$0 \$245,563	\$0 \$244,893

A-1343 PAYROLL

Mission Statement

The Payroll Department is responsible for all payroll functions of the County, including withholding tax, pension contributions, employer taxes, any garnishments, or other court orders associated with payroll regarding a County employee; the time-keeping system; and ensuring coordination and compliance with the County's financial software management system.

	2013 Amended	2014 Adopted
Budgetary Appropriations		
Personal Services	\$170,102	\$173,077
Equipment	\$0	\$0
Contract Services	\$13,658	\$13,558
Employee Benefits	\$63,575	\$68,150
Total Budgetary Appropriations	\$247,335	\$254,785
County Share	\$247,335	\$254,785
Positions	4	4

A1343 PAYROLL

The Sullivan County Office of Payroll processes biweekly payroll for all County employees, provides software support for Countywide timekeeping and financial software systems, and provides reports for various entities.


Payroll receives its funding from the County's general fund and is 100% County cost. It is not a mandated office.

Program Areas and Services

Actual County Cost of Program/Activity 2012: \$248,252

<u>Service Provided:</u> Process biweekly payroll including payment of all biweekly payroll taxes. Reconcile and pay all employee deductions including union dues, retirement contribution, retirement loans, garnishments, credit union deposits, etc. Reconciliation of all federal and state quarterly and annual reports, such as NYS 45 and W-2 reports; reconciliation and filing of monthly NYS Retirement report. Maintain the New World employee database, and answer all correspondence regarding employment verification, unemployment, NYS Retirement inquiries, etc.; Provide software support for the County wide timekeeping system (Smartlinx), New World Human Resources module, and New World financial module; act as liaison between software vendor, MIS and departments to implement conversions; Crystal Report writing for various entities including unions, departments, auditors, FOIL requests, etc.

Population Served by Program: All Sullivan County departments and employees



PAYROLL

PAYROLL

	AMENDED	REQUESTED	RECOMMENDED	ADOPTED
Personal Services:	2013	2014	2014	2014
DEPUTY COMM MGT&BUDGET	1	1	1	1
PAYROLL COORD/SOFTWARE SUPP TECH	1	1	1	1
SENIOR PAYROLL CLERK	2	2	2	2
			4	

POSITION	POSITION	2013 BUDGET	2014 BUDGET	2014 BUDGET	2014 BUDGET
NUMBER	DESCRIPTION	AMENDED	REQUESTED	RECOMMENDED	ADOPTED
A-1343	PAYROLL				
5	SENIOR PAYROLL CLERK	\$32,203	\$32,203	\$32,203	\$32,203
1809	SENIOR PAYROLL CLERK	\$32,203	\$32,203	\$32,203	\$32,203
2706	DEPUTY COMM MGT&BUDGET	\$38,038	\$38,038	\$38,038	\$38,038
2726	PAYROLL COORD/SOFTWARE SUPP TECH	\$65,208	\$65,208	\$65,208	\$65,208

Account Number	Description	2013 AMENDED BUDGET	2014 DEPARTMENT REQUEST	2014 RECOMMENDED	2014 ADOPTED
Department : A-1343 Budgetary Appropria					
10.1011	REGULAR PAY	\$167,652	\$167,652	\$170,277	\$170,277
10.1013	LONGEVITY	\$2,450	\$2,800	\$2,800	\$2,800
Total: Personal Serv	ices	\$170,102	\$170,452	\$173,077	\$173,077
41.4103	MEALS	\$0	\$0	\$0	\$0
41.4104	MILEAGE/TOLLS	\$10	\$10	\$10	\$10
41.4109	CO FLEET CHARGEBACK	\$140	\$140	\$140	\$140
42.4203	OFFICE SUPPLIES	\$745	\$800	\$700	\$700
42.4204	POSTAGE	\$775	\$775	\$775	\$775
42.4205	PRINTING	\$2,300	\$2,300	\$2,300	\$2,300
42.4207	FURNITURE	\$0	\$0	\$0	\$0
47.4707	MAINTENANCE IN LIEU OF RENT	\$9,633	\$9,633	\$9,633	\$9,633
47.4710	DEPT MISC/OTHER	\$55	\$0	\$0	\$0
Total: Contract Servi	ices	\$13,658	\$13,658	\$13,558	\$13,558
80.8001	FICA AND MEDICARE	\$13,071	\$13,212	\$13,413	\$13,413
80.8002	HLTH INSUR ACTIVE EMPLOYEE	\$17,578	\$18,366	\$18,226	\$17,344
80.8004	HLTH INSUR OPT OUT	\$750	\$2,250	\$2,250	\$2,250
80.8005	RETIREMENT	\$23,676	\$23,864	\$26,481	\$26,481
80.8006	WORKERS COMPENSATION	\$8,206	\$8,523	\$8,266	\$8,266
80.8007	DISABILITY	\$294	\$396	\$396	\$396
Total: Employee Ben	nefits	\$63,575	\$66,611	\$69,032	\$68,150
	Total Budgetary Appropriations for A-1343 COUNTY SHARE	\$247,335 \$247,335	\$250,721 \$250,721	\$255,667 \$255,667	\$254,785 \$254,785

A-1344 HEALTH FINANCE

Mission Statement

Health Finance includes the fiscal staff assigned to the departments of Public Health and Community Services. These staff members provide financial support services and report to the Commissioner of Management and Budget.

	2013 Amended	2014 Adopted
Budgetary Appropriations		
Personal Services	\$142,246	\$128,508
Contract Services	\$0	\$0
Employee Benefits	\$72,903	\$75,017
Total Budgetary Appropriations	\$215,149	\$203,525
Budgetary Revenues		
Departmental Revenue	\$200,754	\$201,323
Total Budgetary Revenues	\$200,754	\$201,323
County Share	\$14,395	\$2,202
Positions	14	14

A1344 HEALTH FINANCE

The Sullivan County Health Finance Department exists to support the financial needs of the Adult Care Center, Department of Community Services, and the Department of Public Health.

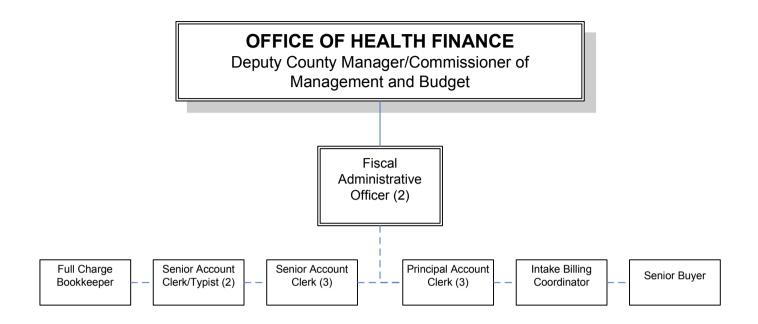
The Health Finance Department receives funding from the State and Federal government for the administration of the health programs of the three departments. It is a non-mandated office.

Program Areas and Services

Actual County Cost of Program/Activity 2012: \$22,831

<u>Service Provided:</u> Responsible for the billing to Federal and State governments and insurance companies for reimbursement of the costs of providing services within the Adult Care Center, Community Services and Public Health departments. The fiscal staff is also charged with monitoring of the operating budget for their respective departments, the participation in the completion of the annual audit, federal single audit, and various cost reports.

<u>Population Served:</u> County Legislature, County Manager, and the Adult Care Center, Department of Community Services, and the Department of Public Health.



HEALTH FINANCE

HEALTH FINANCE

	AMENDED	REQUESTED	RECOMMENDED	ADOPTED
Personal Services:	2013	2014	2014	2014
ACCOUNT CLERK	1	1	1	1
FISCAL ADMINISTRATIVE OFFICER	2	2	2	2
FULL CHARGE BOOKKEEPER	1	1	1	1
INTAKE BILLING COORDINATOR	1	1	1	1
PRINCIPAL ACCOUNT CLERK	3	3	3	3
SENIOR ACCOUNT CLERK	3	3	3	3
SENIOR ACCOUNT CLERK/TYPIST	2	2	2	2
SENIOR BUYER	1	1	1	1
	14	14	14	14

POSITION	POSITION	2013 BUDGET	2014 BUDGET	2014 BUDGET	2014 BUDGET
NUMBER	DESCRIPTION	AMENDED	REQUESTED	RECOMMENDED	ADOPTED
A-1344	HEALTH FINANCE				
22	PRINCIPAL ACCOUNT CLERK	\$34,780	\$34,780	\$34,780	\$34,780
82	PRINCIPAL ACCOUNT CLERK	\$37,519	\$37,519	\$37,519	\$37,519
220	FISCAL ADMINISTRATIVE OFFICER	\$65,208	\$65,208	\$65,208	\$65,208
231	PRINCIPAL ACCOUNT CLERK	\$34,779	\$34,779	\$34,779	\$34,779
386	SENIOR ACCOUNT CLERK	\$29,676	\$29,676	\$29,676	\$29,676
393	SENIOR BUYER	\$45,247	\$45,247	\$45,247	\$45,247
403	SENIOR ACCOUNT CLERK/TYPIST	\$32,203	\$32,203	\$32,203	\$32,203
898	FISCAL ADMINISTRATIVE OFFICER	\$60,000	\$60,000	\$60,000	\$60,000
917	SENIOR ACCOUNT CLERK/TYPIST	\$26,708	\$26,708	\$26,708	\$26,708
976	ACCOUNT CLERK	\$22,457	\$22,457	\$22,457	\$22,457
1193	SENIOR ACCOUNT CLERK	\$29,676	\$29,676	\$29,676	\$29,676
1675	INTAKE BILLING COORDINATOR	\$32,203	\$32,203	\$32,203	\$32,203
1952	SENIOR ACCOUNT CLERK	\$29,676	\$29,676	\$29,676	\$29,676
2675	FULL CHARGE BOOKKEEPER	\$50,431	\$50,431	\$50,431	\$50,431

Account Number	Description	2013 AMENDED BUDGET	2014 DEPARTMENT REQUEST	2014 RECOMMENDED	2014 ADOPTED
Department : A-134					
Budgetary Appropria	ations				
10.1011	REGULAR PAY	\$140,446	\$125,208	\$126,708	\$126,708
10.1013	LONGEVITY	\$1,800	\$1,800	\$1,800	\$1,800
Total: Personal Serv	ices	\$142,246	\$127,008	\$128,508	\$128,508
80.8001	FICA AND MEDICARE	\$10,883	\$9,716	\$9,831	\$9,831
80.8002	HLTH INSUR ACTIVE EMPLOYEE	\$38,046	\$40,241	\$39,933	\$39,140
80.8004	HLTH INSUR OPT OUT	\$0	\$0	\$0	\$0
80.8005	RETIREMENT	\$17,678	\$17,781	\$19,662	\$19,662
80.8006	WORKERS COMPENSATION	\$6,128	\$6,350	\$6,158	\$6,158
80.8007	DISABILITY	\$168	\$226	\$226	\$226
Total: Employee Ben	efits	\$72,903	\$74,314	\$75,810	\$75,017
	Total Budgetary Appropriations for A-1344	\$215,149	\$201,322	\$204,318	\$203,525
Budgetary Revenues	3				
R2210.R134	GEN SERV OTHR GOV - CHARGBK - INTERDEPARTMNTL	\$(200,754)	\$0	\$(201,323)	\$(201,323)
Total: Departmental	Revenue	\$(200,754)	\$0	\$(201,323)	\$(201,323)
	Total Budgetary Revenues for A-1344	\$(200,754)	\$0	\$(201,323)	\$(201,323)
	COUNTY SHARE	\$14,395	\$201,322	\$2,995	\$2,202

Purchasing and Central Services

Mission Statement

The mission of the Sullivan County Department of Purchasing is to establish, coordinate and administer purchasing policies for Sullivan County. The Sullivan County Department of Central Services provides mail services and supplies to the departments and agencies of Sullivan County.

	2013 Amended	2014 Adopted
Budgetary Appropriations		
Personal Services	\$213,123	\$221,245
Equipment	\$0	\$0
Contract Services	\$306,629	\$272,522
Employee Benefits	\$105,823	\$111,467
Total Budgetary Appropriations	\$625,575	\$605,234
Budgetary Revenues		
Departmental Revenue	\$263,437	\$211,681
Total Budgetary Revenues	\$263,437	\$211,681
County Share	\$362,138	\$393,553
Positions	4	4

A-1345 PURCHASING

_	2013 Amended	2014 Adopted
Budgetary Appropriations		
Personal Services	\$213,123	\$221,245
Equipment	\$0	\$0
Contract Services	\$28,003	\$27,929
Employee Benefits	\$105,823	\$111,467
Total Budgetary Appropriations	\$346,949	\$360,641
Budgetary Revenues Departmental Revenue	\$0	\$0
Total Budgetary Revenues	\$0	\$0
County Share	\$346,949	\$360,641
Positions	4	4

A-1610 CENTRAL SERVICE ADMINISTRATION

	2013 Amended	2014 Adopted
Budgetary Appropriations		
Personal Services	\$0	\$0
Equipment	\$0	\$0
Contract Services	\$278,626	\$244,593
Employee Benefits	\$0	\$0
Total Budgetary Appropriations	\$278,626	\$244,593
Budgetary Revenues		
Departmental Revenue	\$263,437	\$211,681
Total Budgetary Revenues	\$263,437	\$211,681
County Share	\$15,189	\$32,912

A1345/A1610 PURCHASING AND CENTRAL SERVICES

The Sullivan County Office of Purchasing provides quality goods and services, at the lowest possible cost, meeting the needs of the Departments and Agencies. The Sullivan County Office of Central Services provides mail/courier services five days per week to the Government Center, Jail/Courthouse Complex and the Human Services Complex in Liberty, NY.

The Office of Purchasing receives no outside funding and is 100% County cost. The Office of Central Services receives no outside funding and is 100% County cost, however, a majority of the cost is charged back to County departments and is included in their budgets. Both are non-mandated offices.

Program Areas and Services

Office of Purchasing

Actual County Cost of Program/Activity 2012: \$342,793

<u>Service Provided:</u> Provide a procurement process that includes research, development, writing, executing and award of various bids, RFP's, quotes and everyday purchase orders for all necessary services, items and materials; processes and files all contracts that follow procurement guidelines.

Population Served: All County Departments and Agencies including the towns, villages and the Community College


Office of Central Services

Actual County Cost of Program/Activity 2012: \$(10,288)

<u>Service Provided:</u> Mail is sorted, delivered and processed daily. Mailroom services are currently outsourced to the Kristt Company, which provides one employee and includes transportation for all pickups and delivery.

Population Served: All County Departments and Agencies

DEPARTMENT OF PURCHASING AND CENTRAL SERVICES Director of Purchasing & Central Services



Purchasing and Central Services

PURCHASING

	AMENDED	REQUESTED	RECOMMENDED	ADOPTED
Personal Services:	2013	2014	2014	2014
ACCOUNT CLERK/DATABASE	1	1	1	1
ASST DIR PURCHASING & CEN SVC	1	1	1	1
DIR PURCHASING & CENTRAL SVS	1	1	1	1
PURCHASING COORD	1	1	1	1

POSITION		2013 BUDGET	2014 BUDGET	2014 BUDGET	2014 BUDGET
<u>NUMBER</u>	DESCRIPTION	AMENDED	REQUESTED	RECOMMENDED	ADOPTED
A-1345	PURCHASING				
310	PURCHASING COORD	\$50,637	\$50,637	\$50,637	\$50,637
377	DIR PURCHASING & CENTRAL SVS	\$76,076	\$76,076	\$76,076	\$76,076
1933	ASST DIR PURCHASING & CEN SVC	\$51,129	\$51,129	\$51,129	\$51,129
2676	ACCOUNT CLERK/DATABASE	\$27,281	\$32,203	\$32,203	\$32,203

Account Number	Description	2013 AMENDED BUDGET	2014 DEPARTMENT REQUEST	2014 RECOMMENDED	2014 ADOPTED
Department : A-1345 Budgetary Appropria					
10.1011	REGULAR PAY	\$205,123	\$210,045	\$213,045	\$213,045
10.1013	LONGEVITY	\$8,000	\$8,200	\$8,200	\$8,200
Total: Personal Serv	ices	\$213,123	\$218,245	\$221,245	\$221,245
42.4201	ADVERTISING	\$2,211	\$2,200	\$2,200	\$2,200
42.4203	OFFICE SUPPLIES	\$2,580	\$1,000	\$1,000	\$1,000
42.4204	POSTAGE	\$750	\$750	\$750	\$750
42.4205	PRINTING	\$2,000	\$2,017	\$2,017	\$2,017
47.4707	MAINTENANCE IN LIEU OF RENT	\$20,462	\$21,962	\$21,962	\$21,962
Total: Contract Servi	ices	\$28,003	\$27,929	\$27,929	\$27,929
80.8001	FICA AND MEDICARE	\$16,362	\$16,753	\$16,983	\$16,983
80.8002	HLTH INSUR ACTIVE EMPLOYEE	\$48,430	\$50,543	\$50,168	\$48,570
80.8004	HLTH INSUR OPT OUT	\$750	\$750	\$750	\$750
80.8005	RETIREMENT	\$29,663	\$34,046	\$33,850	\$33,850
80.8006	WORKERS COMPENSATION	\$10,282	\$11,200	\$10,862	\$10,862
80.8007	DISABILITY	\$336	\$452	\$452	\$452
Total: Employee Ben	efits	\$105,823	\$113,744	\$113,065	\$111,467
	Total Budgetary Appropriations for A-1345	\$346,949	\$359,918	\$362,239	\$360,641
Budgetary Revenues					
R1289.R247	GEN GOV DEPT INCOME - MISC FEE/REIMBURSMNT	\$0	\$0	\$0	\$0
Total: Departmental	Revenue	\$0	\$0	\$0	\$0
	Total Budgetary Revenues for A-1345 COUNTY SHARE	\$0 \$346,949	\$0 \$359,918	\$0 \$362,239	\$0 \$360,641

Account Number	Description	2013 AMENDED BUDGET	2014 DEPARTMENT REQUEST	2014 RECOMMENDED	2014 ADOPTED
Department : A-1610 Budgetary Appropria	0 - CENTRAL SERVICE ADMINISTRATION ations				
40.4013	CONTRACT OTHER	\$43,323	\$44,290	\$44,290	\$44,290
42.4203	OFFICE SUPPLIES	\$6,000	\$500	\$500	\$500
42.4204	POSTAGE	\$204,000	\$175,000	\$175,000	\$175,000
45.4541	SM EQUIP TOOLS APPLNCS, SM ELECT	\$1,000	\$0	\$0	\$0
47.4707	MAINTENANCE IN LIEU OF RENT	\$9,285	\$9,285	\$9,285	\$9,285
47.4728	POSTAGE EQUIPMENT	\$15,518	\$15,518	\$15,518	\$15,518
Total: Contract Serv	ices	\$279,126	\$244,593	\$244,593	\$244,593
80.8005	RETIREMENT	\$0	\$0	\$0	\$0
Total: Employee Ben	efits	\$0	\$0	\$0	\$0
	Total Budgetary Appropriations for A-1610	\$279,126	\$244,593	\$244,593	\$244,593
Budgetary Revenues	3				
R1289.R247	GEN GOV DEPT INCOME - MISC FEE/REIMBURSMNT	\$0	\$0	\$0	\$0
R1289.R267	GEN GOV DEPT INCOME - POSTAGE/UPS	\$(263,437)	\$(211,681)	\$(211,681)	\$(211,681)
R1289.R269	GEN GOV DEPT INCOME - PRINTING/COPIES	\$0	\$0	\$0	\$0
Total: Departmental	Revenue	\$(263,437)	\$(211,681)	\$(211,681)	\$(211,681)
	Total Budgetary Revenues for A-1610 COUNTY SHARE	\$(263,437) \$15,689	\$(211,681) \$32,912	\$(211,681) \$32,912	\$(211,681) \$32,912

County Clerk

Mission Statement

The mission of the Sullivan County Clerk's Office is to provide the public at large, as well as users, with cost effective and efficient delivery of services, and to provide said services in a timely and courteous manner. The County Clerk's Office is comprised of two distinct units, the Main unit and the Department of Motor Vehicles unit.

The County Clerk also oversees the Office of Records Manmagement. The mission of Sullivan County Records Management is to provide the public as well as governmental employees the ability to access records in a timely manner, and to assure that records are maintained, destroyed when required, and confidentiality is assured on an ongoing basis.

	2013 Amended	2014 Adopted
Budgetary Appropriations		
Personal Services	\$1,090,315	\$1,110,118
Equipment	\$0	\$0
Contract Services	\$318,585	\$326,486
Employee Benefits	\$679,632	\$715,484
Total Budgetary Appropriations	\$2,088,532	\$2,152,088
Budgetary Revenues		
Departmental Revenue	\$1,657,058	\$1,706,765
State Aid	\$0	\$0
Total Budgetary Revenues	\$1,657,058	\$1,706,765
County Share	\$431,474	\$445,323
Positions	26	26

A-1410-10 CC MAIN UNIT

	2013 Amended	2014 Adopted
Budgetary Appropriations		
Personal Services	\$628,313	\$648,540
Equipment	\$0	\$0
Contract Services	\$220,832	\$226,628
Employee Benefits	\$374,962	\$403,127
Total Budgetary Appropriations	\$1,224,107	\$1,278,295
Budgetary Revenues		
Departmental Revenue	\$899,458	\$1,005,625
State Aid	\$0	\$0
Total Budgetary Revenues	\$899,458	\$1,005,625
County Share	\$324,649	\$272,670
Positions	14	14

A-1410-11 CC - DMV

<u> </u>	2013 Amended	2014 Adopted
Budgetary Appropriations		
Personal Services	\$390,492	\$398,742
Equipment	\$0	\$0
Contract Services	\$74,280	\$76,385
Employee Benefits	\$246,383	\$256,913
Total Budgetary Appropriations	\$711,155	\$732,040
Budgetary Revenues		
Departmental Revenue	\$757,600	\$701,140
State Aid	\$0	\$0
Total Budgetary Revenues	\$757,600	\$701,140
County Share	\$(46,445)	\$30,900
Positions	10	10

A-1460 RECORDS MANAGEMENT

_	2013 Amended	2014 Adopted
Budgetary Appropriations		
Personal Services	\$71,510	\$62,836
Equipment	\$0	\$0
Contract Services	\$23,473	\$23,473
Employee Benefits	\$58,287	\$55,444
Total Budgetary Appropriations	\$153,270	\$141,753
Budgetary Revenues State Aid	\$0	\$0
Total Budgetary Revenues	\$0	\$0
County Share	\$153,270	\$141,753
Positions	2	2

A1410 COUNTY CLERK'S OFFICE/A1460 RECORDS MANAGEMENT

The County Clerk's Office provides the public at large, as well as users, with cost effective and efficient delivery of services, and provides said services in a timely and courteous manner. It is composed of two distinct units, the Main Unit and the Department of Motor Vehicles. The County Clerk also oversees the Office of Records Management. The County Clerk Main Unit is the Constitutional office for recordings and filings. The Department of Motor Vehicle is the County's local agent for the NYS Department of Motor Vehicles. The Office of Records Management is responsible for storing all records, and coordinating the maintenance and destruction of records according to State Laws.

The County Clerk's Office receives funding from several sources of revenue, including fees for transactions such as filings, recordings, permits, licenses, and registrations. The County Clerk's Office Main Unit is mandated by the New York State Constitution. The Department of Motor Vehicles and the Office of Records Management are not mandated.

Program Areas and Services

Main Unit

Actual County Cost of Program/Activity 2012: \$413,702

<u>Service Provided:</u> Filing and recording of official records and documents including deeds, real property proceedings, civil proceedings, passports, pistol permits, notary, precious gems, F.A.V.O.R., peddlers permits, DBA, maps, naturalization, etc.

<u>Population Served:</u> All Sullivan County residents, visitors and businesses.

Motor Vehicles

Actual County Cost of Program/Activity 2012: (\$45,048)

<u>Service Provided:</u> Responsible for all transactions and services related to the NYS Department of Motor Vehicles, including drivers license transactions, vehicle registration, issuance of license plates, etc.

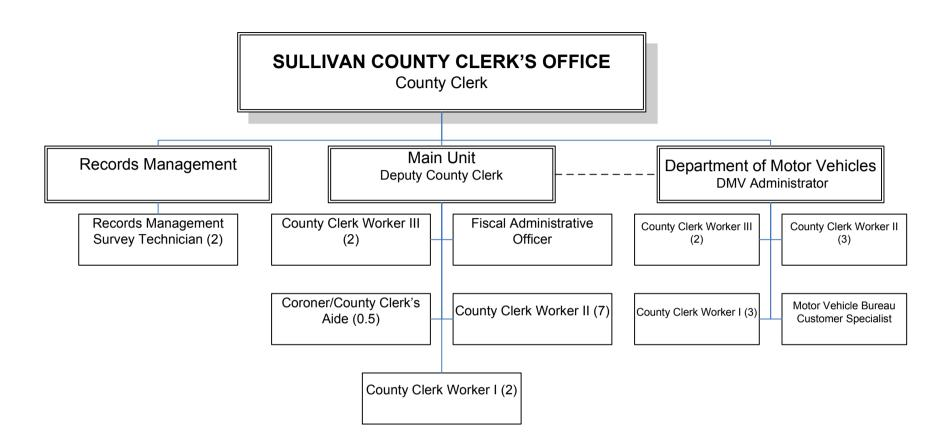
<u>Population Served:</u> All Sullivan County residents and visitors

Records Management

Actual County Cost of Program/Activity 2012: \$148,595

Service Provided: Systematic maintenance, retrieval, and disposing of records in accordance with NYS Archives

<u>Population Served:</u> All Sullivan County departments



County Clerk

CC MAIN UNIT

	AMENDED	REQUESTED	RECOMMENDED	ADOPTED
Personal Services:	2013	2014	2014	2014
CORONER/COUNTY CLERK'S AIDE	1	1	1	1
COUNTY CLERK	1	1	1	1
COUNTY CLERK WORKER I	2	2	2	2
COUNTY CLERK WORKER II	7	7	7	7
COUNTY CLERK WORKER III	2	2	2	2
FISCAL ADMINISTRATIVE OFFICER	0	1	0	1
FULL CHARGE BOOKKEEPER	1	0	1	0
	14	14	14	14

POSITION	POSITION	2013 BUDGET	2014 BUDGET	2014 BUDGET	2014 BUDGET
NUMBER	DESCRIPTION	AMENDED	REQUESTED	RECOMMENDED	ADOPTED
A-1410-10	CC MAIN UNIT				
	FISCAL ADMINISTRATIVE OFFICER	\$0	\$60,000	\$0	\$60,000
181	COUNTY CLERK WORKER I	\$32,203	\$32,203	\$32,203	\$32,203
621	COUNTY CLERK	\$78,000	\$78,000	\$78,000	\$78,000
728	COUNTY CLERK WORKER II	\$40,572	\$40,572	\$40,572	\$40,572
867	CORONER/COUNTY CLERK'S AIDE	\$16,102	\$16,102	\$16,102	\$16,102
2369	COUNTY CLERK WORKER I	\$32,203	\$32,203	\$32,203	\$32,203
2400	FULL CHARGE BOOKKEEPER	\$50,431	\$0	\$50,431	\$0
2581	COUNTY CLERK WORKER III	\$41,168	\$41,168	\$41,168	\$41,168
2662	COUNTY CLERK WORKER III	\$46,050	\$46,050	\$46,050	\$46,050
2766	COUNTY CLERK WORKER II	\$34,780	\$34,780	\$34,780	\$34,780
2769	COUNTY CLERK WORKER II	\$34,780	\$34,780	\$34,780	\$34,780
2770	COUNTY CLERK WORKER II	\$41,327	\$41,327	\$41,327	\$41,327
2771	COUNTY CLERK WORKER II	\$34,780	\$34,780	\$34,780	\$34,780
2772	COUNTY CLERK WORKER II	\$34,780	\$34,780	\$34,780	\$34,780
2773	COUNTY CLERK WORKER II	\$34,780	\$34,780	\$34,780	\$34.780

County Clerk

CC - DMV

	AMENDED	REQUESTED	RECOMMENDED	ADOPTED
Personal Services:	2013	2014	2014	2014
COUNTY CLERK WORKER I	3	3	3	3
COUNTY CLERK WORKER II	3	3	3	3
COUNTY CLERK WORKER III	2	2	2	2
DEPT OF MOTOR VEHICLE ADMIN	1	1	1	1
MOTOR VEHICLE BUREAU CUSTOMER SE	1	1	1	1
	10	10	10	10

POSITION	POSITION	2013 BUDGET	2014 BUDGET	2014 BUDGET	2014 BUDGET
NUMBER	DESCRIPTION	AMENDED	REQUESTED	RECOMMENDED	ADOPTED
A-1410-11	CC - DMV				
6	DEPT OF MOTOR VEHICLE ADMIN	\$51,080	\$51,080	\$51,080	\$51,080
44	COUNTY CLERK WORKER I	\$32,203	\$32,203	\$32,203	\$32,203
385	COUNTY CLERK WORKER II	\$34,780	\$34,780	\$34,780	\$34,780
389	COUNTY CLERK WORKER I	\$32,203	\$32,203	\$32,203	\$32,203
1958	COUNTY CLERK WORKER III	\$43,310	\$43,310	\$43,310	\$43,310
2451	COUNTY CLERK WORKER I	\$32,203	\$32,203	\$32,203	\$32,203
2582	COUNTY CLERK WORKER III	\$46,050	\$46,050	\$46,050	\$46,050
2728	MOTOR VEHICLE BUREAU CUSTOMER SE	\$32,203	\$32,203	\$32,203	\$32,203
2767	COUNTY CLERK WORKER II	\$34,780	\$34,780	\$34,780	\$34,780
2768	COUNTY CLERK WORKER II	\$34,780	\$34,780	\$34,780	\$34,780

County Clerk

RECORDS MANAGEMENT

Personal Services:	AMENDED 2013	REQUESTED 2014	RECOMMENDED 2014	ADOPTED 2014
RECORDS MGMT SURVEY TECHNICIAN	2	2	2	2
	2		2	2

POSITION	POSITION	2013 BUDGET	2014 BUDGET	2014 BUDGET	2014 BUDGET
NUMBER	DESCRIPTION	AMENDED	REQUESTED	RECOMMENDED	ADOPTED
A-1460	RECORDS MANAGEMENT				
1849	RECORDS MGMT SURVEY TECHNICIAN	\$32,203	\$32,203	\$32,203	\$32,203
2574	RECORDS MGMT SURVEY TECHNICIAN	\$28,983	\$28,983	\$28,983	\$28,983

		2013	2014	2014	2014
Account Number	Description	AMENDED BUDGET	DEPARTMENT REQUEST	RECOMMENDED	ADOPTED
Department : A-1410 Budgetary Appropria	0-10 - COUNTY CLERK - CC MAIN UNIT ations				
10.1011	REGULAR PAY	\$606,296	\$615,865	\$616,421	\$625,990
10.1012	OVERTIME PAY	\$317	\$0	\$0	\$(
10.1013	LONGEVITY	\$20,200	\$21,050	\$21,050	\$21,050
10.1015	OTHER PAY	\$1,500	\$1,500	\$1,500	\$1,500
Total: Personal Serv	ices	\$628,313	\$638,415	\$638,971	\$648,54
41.4102	LODGING	\$0	\$800	\$500	\$500
41.4103	MEALS	\$7	\$300	\$100	\$100
41.4104	MILEAGE/TOLLS	\$93	\$100	\$100	\$100
41.4105	REGISTRATION FEES	\$185	\$185	\$185	\$185
41.4108	AUTO TRAVEL OTHER	\$75	\$75	\$75	\$75
41.4109	CO FLEET CHARGEBACK	\$850	\$850	\$750	\$750
42.4202	MICROFILMING	\$3,873	\$4,100	\$4,100	\$4,100
42.4203	OFFICE SUPPLIES	\$11,527	\$13,945	\$13,945	\$13,945
42.4204	POSTAGE	\$4,500	\$4,500	\$4,500	\$4,500
42.4205	PRINTING	\$16,960	\$17,500	\$17,500	\$17,500
42.4206	PUBLICATIONS	\$782	\$782	\$782	\$782
42.4207	FURNITURE	\$1,356	\$150	\$150	\$150
43.4301	SUPPLIES	\$4,722	\$6,664	\$6,664	\$6,664
43.4308	MIS CHARGEBACKS	\$69,709	\$69,709	\$69,709	\$69,709
45.4543	FOOD	\$32	\$150	\$150	\$150
46.4602	EMPL MEAL ALLOWANCE	\$150	\$90	\$90	\$90
47.4702	EQUIP SERVICE/REPAIRS	\$0	\$1,500	\$1,500	\$1,500
47.4703	DUES	\$330	\$330	\$330	\$330
47.4707	MAINTENANCE IN LIEU OF RENT	\$104,278	\$104,278	\$104,278	\$104,278
47.4717	BLDG/PROP/EQUIP REPAIRS&MAINTNCE	\$1,183	\$1,500	\$1,000	\$1,000
47.4732	BLDG/PROP ELECTRONIC MONITORING	\$220	\$220	\$220	\$220
Total: Contract Servi	ices	\$220,832	\$227,728	\$226,628	\$226,628
80.8001	FICA AND MEDICARE	\$48,042	\$48,839	\$48,881	\$49,613
80.8002	HLTH INSUR ACTIVE EMPLOYEE	\$207,958	\$228,251	\$226,515	\$222,163
80.8005	RETIREMENT	\$87,406	\$89,378	\$97,763	\$97,763
80.8006	WORKERS COMPENSATION	\$30,296	\$31,921	\$31,949	\$31,949
80.8007	DISABILITY	\$1,260	\$1,639	\$1,639	\$1,639
Total: Employee Ben	efits	\$374,962	\$400,028	\$406,747	\$403,127
	Total Budgetary Appropriations for A-1410-10	\$1,224,107	\$1,266,171	\$1,272,346	\$1,278,29
Budgetary Revenues	3				
R1255.R247	CLERK FEE - MISC FEE/REIMBURSMNT	\$(852,000)	\$(941,000)	\$(956,750)	\$(956,750
R1255.R264	CLERK FEE - PASSPORT	\$(17,000)	\$(12,800)	\$(12,800)	\$(12,800
R1255.R266	CLERK FEE - PISTOL	\$(28,183)	\$(33,800)	\$(33,800)	\$(33,800
R1255.R418	CLERK FEE - METAL & GEM LIC FEE	\$(2,275)	\$(2,275)	\$(2,275)	\$(2,275
Total: Departmental	Revenue	\$(899,458)	\$(989,875)	\$(1,005,625)	\$(1,005,625
	Total Budgetary Revenues for A-1410-10 COUNTY SHARE	\$(899,458) \$324,649	\$(989,875) \$276,296	\$(1,005,625) \$266,721	\$(1,005,625 \$272,670

A	Bassinklas	2013 AMENDED BUDGET	2014 DEPARTMENT REQUEST	2014	2014
Account Number	Description	AMENDED BUDGET	DEPARTMENT REQUEST	RECOMMENDED	ADOPTED
Department : A-1410 Budgetary Appropria	0-11 - COUNTY CLERK - CC - DMV ations				
10.1011	REGULAR PAY	\$373,592	\$373,592	\$381,092	\$381,092
10.1012	OVERTIME PAY	\$400	\$2,000	\$250	\$250
10.1013	LONGEVITY	\$13,500	\$14,400	\$14,400	\$14,400
10.1015	OTHER PAY	\$3,000	\$3,000	\$3,000	\$3,000
Total: Personal Serv	ices	\$390,492	\$392,992	\$398,742	\$398,742
41.4103	MEALS	\$35	\$50	\$50	\$50
41.4104	MILEAGE/TOLLS	\$25	\$25	\$25	\$25
41.4106	REPAIRS/MAINTENANCE	\$1,100	\$2,500	\$2,000	\$2,000
41.4109	CO FLEET CHARGEBACK	\$200	\$200	\$200	\$200
42.4203	OFFICE SUPPLIES	\$1,900	\$2,975	\$2,175	\$2,175
42.4204	POSTAGE	\$5,000	\$5,250	\$5,250	\$5,250
42.4205	PRINTING	\$637	\$637	\$637	\$637
42.4206	PUBLICATIONS	\$315	\$350	\$350	\$350
42.4207	FURNITURE	\$0	\$395	\$395	\$395
45.4530	HARDWARE/MISC SUPPLY	\$30	\$30	\$30	\$30
45.4541	SM EQUIP TOOLS APPLNCS, SM ELECT	\$300	\$0	\$0	\$0
46.4602	EMPL MEAL ALLOWANCE	\$0	\$100	\$100	\$100
46.4611	EMPL SAFETY/PHYSICAL EXAMS	\$125	\$125	\$125	\$125
47.4702	EQUIP SERVICE/REPAIRS	\$12	\$200	\$200	\$200
47.4707	MAINTENANCE IN LIEU OF RENT	\$63,398	\$63,398	\$63,398	\$63,398
47.4708	INSURANCE	\$903	\$1,150	\$1,150	\$1,150
47.4732	BLDG/PROP ELECTRONIC MONITORING	\$300	\$300	\$300	\$300
Total: Contract Serv	ices	\$74,280	\$77,685	\$76,385	\$76,385
80.8001	FICA AND MEDICARE	\$29,950	\$30,141	\$30,733	\$30,733
80.8002	HLTH INSUR ACTIVE EMPLOYEE	\$139,383	\$145,544	\$144,449	\$141,105
80.8004	HLTH INSUR OPT OUT	\$3,000	\$3,000	\$3,000	\$3,000
80.8005	RETIREMENT	\$54,294	\$54,739	\$61,008	\$61,008
80.8006	WORKERS COMPENSATION	\$18,916	\$19,550	\$19,937	\$19,937
80.8007	DISABILITY	\$840	\$1,130	\$1,130	\$1,130
Total: Employee Ben	nefits	\$246,383	\$254,104	\$260,257	\$256,913
Budgetary Revenues	Total Budgetary Appropriations for A-1410-11 s	\$711,155	\$724,781	\$735,384	\$732,040
R1255.R168	CLERK FEE - DMV FEES	\$(740,000)	\$(660,000)	\$(685,000)	\$(685,000
R1255.R247	CLERK FEE - MISC FEE/REIMBURSMNT	\$(2,100)	\$(000,000)	\$(085,000) \$(1,140)	\$(003,000
R1255.R250	CLERK FEE - MOTOR VEHCL SALES TAX RETENTN	\$(6,500)	\$(6,500)	\$(1,140) \$(6,500)	\$(6,500
R1255.R250	CLERK FEE - DMV VOL PLATE SURRENDER FEES	\$(9,000)	\$(8,500)		\$(8,500 \$(8,500
Total: Departmental		\$(757,600)	\$(676,140)	\$(8,500) \$ (701,140)	\$(701,140
R3001.R421	ST AID REVENUE SHARING - DMV	\$(757,600) \$0	\$(1,500)	\$(701,140) \$(1,500)	\$(7 01,140 \$(1,500
Total: State Aid	2	\$ 0	\$(1,500) \$(1,500)	\$(1,500) \$(1,500)	\$(1,500 \$(1,500
. Jean State Alu	Total Budgetary Revenues for A-1410-11 COUNTY SHARE	\$(757,600) \$(46,445)	\$(1,300) \$(677,640) \$47,141	\$(1,500) \$(702,640) \$32,744	\$(702,640 \$29,400

Account Number	Description	2013 AMENDED BUDGET	2014 DEPARTMENT REQUEST	2014 RECOMMENDED	2014 ADOPTED
	- RECORDS MANAGEMENT				
Budgetary Appropria	tions				
10.1011	REGULAR PAY	\$68,910	\$68,910	\$61,936	\$61,936
10.1012	OVERTIME PAY	\$0	\$0	\$0	\$0
10.1013	LONGEVITY	\$2,600	\$2,800	\$900	\$900
Total: Personal Servi	ces	\$71,510	\$71,710	\$62,836	\$62,836
41.4109	CO FLEET CHARGEBACK	\$1,400	\$1,400	\$1,400	\$1,400
42.4203	OFFICE SUPPLIES	\$500	\$500	\$500	\$500
46.4602	EMPL MEAL ALLOWANCE	\$0	\$0	\$0	\$0
47.4707	MAINTENANCE IN LIEU OF RENT	\$21,573	\$21,573	\$21,573	\$21,573
Total: Contract Servi	ces	\$23,473	\$23,473	\$23,473	\$23,473
80.8001	FICA AND MEDICARE	\$5,471	\$5,486	\$4,807	\$4,807
80.8002	HLTH INSUR ACTIVE EMPLOYEE	\$39,246	\$40,976	\$38,112	\$37,319
80.8005	RETIREMENT	\$9,952	\$10,039	\$9,614	\$9,614
80.8006	WORKERS COMPENSATION	\$3,450	\$3,586	\$3,478	\$3,478
80.8007	DISABILITY	\$168	\$226	\$226	\$226
Total: Employee Bene	efits	\$58,287	\$60,313	\$56,237	\$55,444
	Total Budgetary Appropriations for A-1460	\$153,270	\$155,496	\$142,546	\$141,753
	COUNTY SHARE	\$153,270	\$155,496	\$142,546	\$141,753

Human Resources

Mission Statement

The Department of Human Resources is comprised of two offices, including the Office of Personnel and the Office of Risk Management and Insurance.

The mission of the Sullivan County Office of Personnel is to administer the New York State Civil Service Law and Local Rules and Regulations in all functions of the office in a fair and consistent manner as required by law and by the provisions of Article V, Section 6 of the New York State Constitution, allowing for equal opportunity in recruitment, services offered and employment by treating employees fairly without prejudice in all phases of their employment and by ensuring the opportunity of a diverse representation of the County Workforce population as sought through the County Affirmative Action Plan.

The Department of Risk Management and Insurance is responsible for the comprehensive risk management program that is in place to protect and insure the assets of Sullivan County.

	2013 Amended	2014 Adopted
Budgetary Appropriations		
Personal Services	\$471,430	\$480,054
Contract Services	\$155,072	\$124,792
Employee Benefits	\$236,297	\$246,944
Total Budgetary Appropriations	\$862,799	\$851,790
Budgetary Revenues		
Departmental Revenue	\$173,500	\$173,500
Total Budgetary Revenues	\$173,500	\$173,500
County Share	\$689,299	\$678,290
Positions	10	10

A1430 HUMAN RESOURCES

The Department of Human Resources was created in January 2011 by combining the Departments of Risk Management and Personnel. The mission of the Department of Human Resources is to coordinate all employee related issues, including but not limited to Civil Service Administration, the coordination of employee and retiree benefits, administration of the County's Workers' compensation insurance fund, EEOC related matters, interpretation and negotiation of employee collective bargaining agreement, drafting and enforcing employment policies.

The Department of Human Resources receives funding from Civil Service Exam fees, as well as through chargebacks to other County agencies. It is responsible for several mandated programs including benefits administration as per the County's collective bargaining agreements, maintenance of Worker's Compensation insurance as per WCL §3; WCL §50; Chapter 43, and Article I of the Sullivan County Code, and Civil Service Administration as per Article 5, Section 6 of the New York State Constitution and the Civil Service Law of the State of New York.

Program Areas and Services

Civil Service Administration

Actual County Cost of Program/Activity 2012: \$439,507

<u>Services Provided:</u> Administration of the State and County Civil Service Laws, Rules and Regulations for 41 Jurisdictions within Sullivan County; Drafting Job Descriptions/ Duties; Certifying payroll; Creation/ maintenance of Roster Cards; Ensuring that titles are created and filled in compliance with Civil Service Law; Certification of Lists; assist with issues such as layoffs; assist with canvassing, interviewing and hiring of employees; assists in orientation of all new County employees; Administration of Civil Service Exams; preparing/reporting employee information to NYS Retirement System and for Unemployment vendor; Investigation and resolution of EEOC complaints; Administration, coordination and eligibility determines for Family Medical Leave Applications.

<u>Population Served:</u> County employees, Sullivan County Community College, 15 towns and 6 villages, Sullivan County BOCES, 9 school districts, 5 library districts, Sullivan County Soil and Water, Monticello Fire District, Monticello Housing Authority, and any other potential employees of the aforementioned entities; Administrators and Boards associated with the aforementioned Jurisdictions

Benefits Coordination

Actual County Cost of Program/Activity 2012: \$180,085

<u>Services Provided:</u> Administration/coordination of Health, Dental, Vision, AFLAC and Retiree Benefits; Administration/coordination of all COBRA benefits; administration of dental and vision benefits for SCCC employees; Liaison with benefit providers, brokers and bargaining units; enroll/change/terminate benefits; administer/process monthly billing; administration of Medicare Part B reimbursements; provide customer service to employees, retirees and their dependants; accounting functions regarding the County Health account; reconciliation of all payroll deduction discrepancy reports; assist in determining employee retirement benefits including exit interviews; determination/payment of buyouts

Population Served: County employees, retirees and dependants; all College employees who are provided dental and vision benefits.

Property Casualty Insurance

Actual County Cost of Program/Activity 2012: \$728,896

<u>Services Provided:</u> Maintain schedule of County owned/leased buildings, vehicles and equipment; review coverage and secure quotations for renewal programs for each policy maintained by and for the County of Sullivan; Monitor performance of our insurance brokers and companies; subrogate against others for damage to County property; procures policies in addition to the property casualty insurance

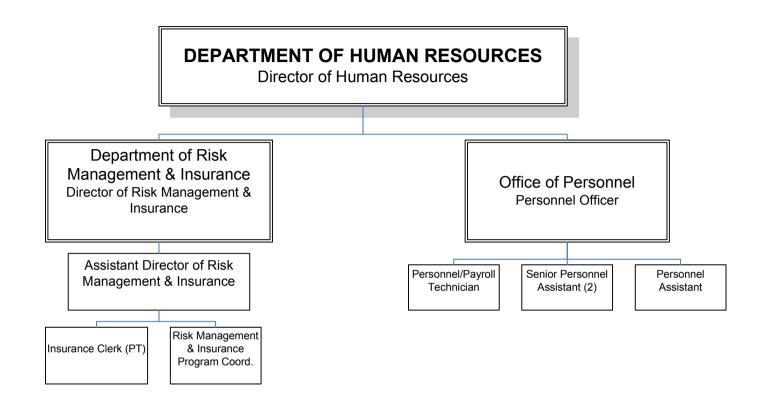
<u>Population Served:</u> County taxpayers, residents, employees and vendors

Workers Compensation

Actual County Cost of Program/Activity 2012: \$2,509,536

<u>Services Provided:</u> Administration of Workers Compensation fund; ongoing monitoring of claims; conversion of WC incident reports to C-2 forms and data entry; quarterly activity checks; processing employer reimbursements; processing Special Funds checks; Processing RMSCO check register; coordination of pre-employment physicals for all entities; preparing WC apportionment

Population Served: County employees, SCCC, all Towns/Villages, various fire departments & ambulance corps.



HUMAN RESOURCES

HUMAN RESOURCES

	AMENDED	REQUESTED	RECOMMENDED	ADOPTED
Personal Services:	2013	2014	2014	2014
ASST DIR RISK MANAGEMENT & INS	1	1	1	1
DIR HUMAN RESOURCES	1	1	1	1
DIR RISK MGMT & INSURANCE SPL	1	1	1	1
INSURANCE CLERK SPL PT	1	1	1	1
PERSONNEL ASSISTANT	1	1	1	1
PERSONNEL OFFICER	1	1	1	1
PERSONNEL/PAYROLL TECHNICIAN	1	1	1	1
RISK MGMT & INS. PROG COORD	1	1	1	1
SENIOR PERSONNEL ASST	2	2	2	2
	10	10	10	10

POSITION	POSITION	2013 BUDGET	2014 BUDGET	2014 BUDGET	2014 BUDGET
NUMBER	DESCRIPTION	AMENDED	REQUESTED	RECOMMENDED	ADOPTED
A-1430	HUMAN RESOURCES				
34	PERSONNEL ASSISTANT	\$29,919	\$29,919	\$29,919	\$29,919
74	SENIOR PERSONNEL ASST	\$38,038	\$38,038	\$38,038	\$38,038
125	PERSONNEL OFFICER	\$78,358	\$78,358	\$78,358	\$78,358
304	DIR RISK MGMT & INSURANCE SPL	\$70,642	\$70,642	\$70,642	\$70,642
339	ASST DIR RISK MANAGEMENT & INS	\$48,906	\$48,906	\$48,906	\$48,906
507	SENIOR PERSONNEL ASST	\$38,038	\$38,038	\$38,038	\$38,038
667	PERSONNEL/PAYROLL TECHNICIAN	\$43,472	\$43,472	\$43,472	\$43,472
1156	RISK MGMT & INS. PROG COORD	\$41,532	\$41,532	\$41,532	\$41,532
1852	INSURANCE CLERK SPL PT	\$22,462	\$22,462	\$22,462	\$22,462
2837	DIR HUMAN RESOURCES	\$44,412	\$44,412	\$44,412	\$44,412

Account Number	Description	2013 AMENDED BUDGET	2014 DEPARTMENT REQUEST	2014 RECOMMENDED	2014 ADOPTED
Department : A-1430	0 - HUMAN RESOURCES				
Budgetary Appropria					
10.1011	REGULAR PAY	\$455,780	\$455,780	\$462,904	\$462,904
10.1012	OVERTIME PAY	\$750	\$750	\$750	\$750
10.1013	LONGEVITY	\$14,900	\$15,600	\$15,600	\$15,600
10.1015	OTHER PAY	\$0	\$800	\$800	\$800
Total: Personal Servi	ices	\$471,430	\$472,930	\$480,054	\$480,054
40.4001	AGENCIES	\$24,972	\$23,000	\$22,348	\$22,348
40.4007	LABOR RELATIONS	\$0	\$5,100	\$5,100	\$5,100
40.4013	CONTRACT OTHER	\$2,430	\$3,000	\$2,000	\$2,000
41.4102	LODGING	\$1,393	\$1,640	\$1,140	\$1,140
41.4104	MILEAGE/TOLLS	\$600	\$600	\$500	\$500
41.4105	REGISTRATION FEES	\$475	\$475	\$475	\$475
41.4109	CO FLEET CHARGEBACK	\$417	\$350	\$150	\$150
42.4201	ADVERTISING	\$27,075	\$5,500	\$5,000	\$5,000
42.4203	OFFICE SUPPLIES	\$1,583	\$1,500	\$1,250	\$1,250
42.4204	POSTAGE	\$4,103	\$3,000	\$3,000	\$3,000
42.4205	PRINTING	\$5,641	\$5,641	\$5,641	\$5,641
42.4206	PUBLICATIONS	\$780	\$780	\$500	\$500
42.4207	FURNITURE	\$0	\$0	\$0	\$0
46.4602	EMPL MEAL ALLOWANCE	\$30	\$30	\$30	\$30
46.4610	EMPL NOTARY/CERTIFICATION	\$0	\$120	\$120	\$120
46.4611	EMPL SAFETY/PHYSICAL EXAMS	\$5,200	\$0	\$0	\$0
46.4612	EMPL TRAINING	\$0	\$500	\$500	\$500
47.4701	RENTALS	\$550	\$600	\$0	\$0
47.4703	DUES	\$100	\$500	\$500	\$500
47.4704	STENOGRAPHIC SERVICES	\$0	\$500	\$200	\$200
47.4707	MAINTENANCE IN LIEU OF RENT	\$34,838	\$34,838	\$34,838	\$34,838
47.4722	CIVIL SERVICE EXAM FEES	\$12,665	\$7,500	\$7,500	\$7,500
47.4767	NYS/US REGLTRY FEES/FINES/ASSESS	\$32,500	\$34,000	\$34,000	\$34,000
Total: Contract Servi		\$155,352	\$129,174	\$124,792	\$124,792
80.8001	FICA AND MEDICARE	\$36,237	\$36,348	\$37,011	\$37,011
80.8002	HLTH INSUR ACTIVE EMPLOYEE	\$108,009	\$112,541	\$111,687	\$108,748
80.8004	HLTH INSUR OPT OUT	\$3,000	\$3,750	\$3,750	\$3,750
80.8005	RETIREMENT	\$65,510	\$65,994	\$73,448	\$73,448
80.8006	WORKERS COMPENSATION	\$22,743	\$23,569	\$22,857	\$22,857
80.8007	DISABILITY	\$798	\$1,130	\$1,130	\$1,130
Total: Employee Ben		\$236,297	\$243,332	\$249,883	\$246,944
	Total Budgetary Appropriations for A-1430	\$863,079	\$845,436	\$854,729	\$851,790
Budgetary Revenues	=				
R1260.R130	PERSONNEL FEE - CHARGBCK - ADVERTSNG	\$(1,500)	\$(1,500)	\$(1,500)	\$(1,500)
R1260.R141	PERSONNEL FEE - CIVIL SERVICE EXAM	\$(10,000)	\$(10,000)	\$(10,000)	\$(10,000)
R1260.R247	PERSONNEL FEE - MISC FEE/REIMBURSMNT	\$0	\$0	\$0	\$0
R1289.R247	GEN GOV DEPT INCOME - MISC FEE/REIMBURSMNT	\$0	\$0	\$0 \$0	\$0
R2210.R104	GEN SERV OTHR GOV - ADMINISTRATION	\$(162,000)	\$(162,000)	\$(162,000)	\$(162,000)
Total: Departmental		\$(173,500)	\$(173,500)	\$(102,000) \$(173,500)	\$(173,500)
Totali Departmental	Total Budgetary Revenues for A-1430	\$(173,500)	\$(173,500)	\$(173,500) \$(173,500)	\$(173,500)
	COUNTY SHARE	\$689,579	\$671,936	\$681,229	\$678,290

A-1450 ELECTIONS

Mission Statement

The mission of the Sullivan County Board of Elections is to afford every eligible person in Sullivan County the opportunity to vote in all elections that they are qualified to vote in and ensure them this experience will be handled in a professional manner.

	2013 Amended	2014 Adopted
Budgetary Appropriations		
Personal Services	\$367,915	\$385,336
Equipment	\$0	\$0
Contract Services	\$91,949	\$99,977
Employee Benefits	\$166,992	\$182,579
Total Budgetary Appropriations	\$626,856	\$667,892
Budgetary Revenues		
Departmental Revenue	\$3,900	\$3,000
State Aid	\$0	\$0
Federal Aid	\$0	\$0
Total Budgetary Revenues	\$3,900	\$3,000
County Share	\$622,956	\$664,892
Positions	6	6

A1450 Board of Elections

The Sullivan County Board of Elections' primary function is to afford every eligible person in Sullivan County the opportunity to vote in all Elections that they are qualified to vote in according to Federal and State constitutional mandates.

The BOE receives its revenues primarily from local tax dollars. Recently, as the County has come into compliance with the Help America Vote Act (HAVA), the office has taken full advantage of Federal and State grants to purchase the necessary equipment for all election districts and provide necessary training to all poll workers. As HAVA is rolled out and the County comes into full compliance, these grants will no longer be available and all costs of State and Federally mandated functions will have to be assumed by the County. The BOE continues to make every effort to save money, solicit grant funds and keep all legislators apprised of the ever rising cost of running elections.

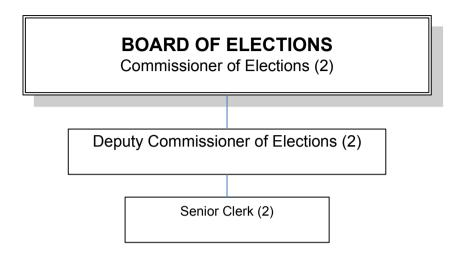
Sullivan County Board of Elections is a mandated office. All functions of the BOE are mandated by the Federal and NY State Constitutions and Election Laws.

Program Areas and Services

Actual County Cost of Program/Activity 2012: \$720,995

<u>Service Provided by Program:</u> Provide residents that qualify with the opportunity to vote in a professional process required by the Federal and State Governments.

Population Served by Program: 45,013 registered voters



ELECTIONS

ELECTIONS

	AMENDED	REQUESTED	RECOMMENDED	ADOPTED
Personal Services:	2013	2014	2014	2014
COMM ELECTIONS	2	2	2	2
DEPUTY COMM ELECTIONS	2	2	2	2
SENIOR CLERK	2	2	2	2

POSITION NUMBER		2013 BUDGET AMENDED	2014 BUDGET REQUESTED	2014 BUDGET RECOMMENDED	2014 BUDGET ADOPTED
A-1450	ELECTIONS				
394	COMM ELECTIONS	\$62,784	\$62,784	\$62,784	\$62,784
509	COMM ELECTIONS	\$62,784	\$62,784	\$62,784	\$62,784
604	SENIOR CLERK	\$31,565	\$31,565	\$31,565	\$31,565
947	DEPUTY COMM ELECTIONS	\$37,919	\$37,919	\$37,919	\$37,919
957	SENIOR CLERK	\$31,565	\$31,565	\$31,565	\$31,565
1329	DEPUTY COMM ELECTIONS	\$37,919	\$37,919	\$37,919	\$37,919

		2013	2014	2014	2014
Account Number	Description	AMENDED BUDGET	DEPARTMENT REQUEST	RECOMMENDED	ADOPTED
Department : A-1450 Budgetary Appropria					
10.1011	REGULAR PAY	\$264,536	\$264,536	\$269,036	\$269,036
10.1012	OVERTIME PAY	\$1,000	\$1,000	\$1,000	\$1,000
10.1013	LONGEVITY	\$4,700	\$5,300	\$5,300	\$5,300
10.1015	OTHER PAY	\$97,679	\$110,000	\$110,000	\$110,000
Total: Personal Servi	ces	\$367,915	\$380,836	\$385,336	\$385,336
41.4102	LODGING	\$0	\$2,000	\$2,000	\$2,000
41.4104	MILEAGE/TOLLS	\$200	\$200	\$200	\$200
41.4105	REGISTRATION FEES	\$60	\$120	\$120	\$120
41.4109	CO FLEET CHARGEBACK	\$300	\$100	\$100	\$100
42.4201	ADVERTISING	\$2,740	\$1,500	\$1,500	\$1,500
42.4203	OFFICE SUPPLIES	\$1,622	\$1,400	\$1,400	\$1,400
42.4204	POSTAGE	\$13,148	\$18,000	\$18,000	\$18,000
42.4205	PRINTING	\$37,677	\$40,000	\$40,000	\$40,000
42.4206	PUBLICATIONS	\$230	\$230	\$230	\$230
43.4305	TECH SUPPORT	\$250	\$0	\$0	\$0
45.4504	ELECTION	\$4,325	\$5,000	\$5,000	\$5,000
46.4612	EMPL TRAINING	\$0	\$0	\$0	\$0
47.4701	RENTALS	\$750	\$1,000	\$750	\$750
47.4707	MAINTENANCE IN LIEU OF RENT	\$30,177	\$30,177	\$30,177	\$30,177
47.4710	DEPT MISC/OTHER	\$250	\$0	\$0	\$0
47.4717	BLDG/PROP/EQUIP REPAIRS&MAINTNCE	\$220	\$0	\$0	\$0
47.4726	SECURITY EXPENSE	\$0	\$500	\$500	\$500
Total: Contract Servi	ces	\$91,949	\$100,227	\$99,977	\$99,977
80.8001	FICA AND MEDICARE	\$16,157	\$20,635	\$23,817	\$23,817
80.8002	HLTH INSUR ACTIVE EMPLOYEE	\$93,307	\$98,523	\$97,775	\$95,023
80.8005	RETIREMENT	\$37,474	\$37,764	\$49,980	\$49,980
80.8006	WORKERS COMPENSATION	\$19,550	\$13,487	\$13,080	\$13,080
80.8007	DISABILITY	\$504	\$679	\$679	\$679
Total: Employee Ben	efits	\$166,992	\$171,088	\$185,331	\$182,579
	Total Budgetary Appropriations for A-1450	\$626,856	\$652,151	\$670,644	\$667,892
Budgetary Revenues					
R2215.R247	ELECTION SERV CHRG - MISC FEE/REIMBURSMNT	\$(400)	\$(1,000)	\$(1,000)	\$(1,000)
R2655.R185	SALES - ELECTION ENROLLMENT BOOKS	\$(3,500)	\$(1,500)	\$(2,000)	\$(2,000)
Total: Departmental	Revenue	\$(3,900)	\$(2,500)	\$(3,000)	\$(3,000)
	Total Budgetary Revenues for A-1450 COUNTY SHARE	\$(3,900) \$622,956	\$(2,500) \$649,651	\$(3,000) \$667,644	\$(3,000) \$664,892

A-1680 MANAGEMENT INFORMATION SYSTEMS

Mission Statement

The mission of the Management Information Systems Department (MIS) is to be a leader in providing government services through innovative, reliable, and responsive information technology solutions, as well as to affect fundamental rethinking and redesign of business processes and support functions to achieve dramatic improvements in critical modern measures of performance such as cost, quality, service and speed.

	2013 Amended	2014 Adopted
Budgetary Appropriations		
Personal Services	\$744,050	\$738,825
Equipment	\$0	\$0
Contract Services	\$2,113,342	\$2,258,528
Employee Benefits	\$357,705	\$398,444
Total Budgetary Appropriations	\$3,215,097	\$3,395,797
Budgetary Revenues		
Departmental Revenue	\$1,066,041	\$1,043,034
State Aid	\$0	\$0
Total Budgetary Revenues	\$1,066,041	\$1,043,034
County Share	\$2,149,056	\$2,352,763
Positions	13	13

A1680 MANAGEMENT INFORMATION SYSTEMS (MIS)

The Department of Management Information Systems (MIS) is a business process service bureau that provides IT services and information to all County Divisions, several local governmental units (assessors, law enforcement, etc.), 1,032 internal customer (users), vendor and service accounts and 969 computer and server accounts. MIS is responsible for over 370 applications, copy/print/scan services, all fax and VoIP/legacy phones (917 VoIP phones, 84 Legacy lines, and 1,120 assigned numbers), and provides systems support, maintenance, enhancements and new development for all major systems applications.

MIS is under the administration of the Division of Management and Budget and the County Manager and is comprised of four organizational disciplines, including Administration – Internal Services, Application Services, Technical Systems and Networking. There are a little over 65 unique job classifications within the MIS Department performed and carried out.

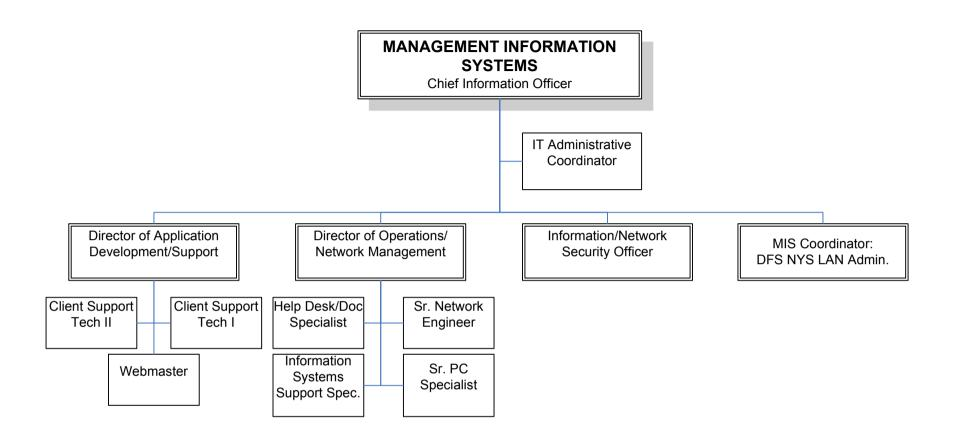
MIS charges back approximately one third of its budget to departments that receive state and federal reimbursement for services in order to maximize revenue to the County. The remaining two thirds is county share. MIS is a non-mandated office, however, the department provides support and solutions to mandated programs and functions that exist in other departments.

Program Areas and Services

Actual County Cost of Program/Activity 2012: \$2,490,863

<u>Service Provided:</u> Computer support, network support, security (protection of the County's electronic infrastructure from attacks both foreign and domestic), software solutions, telephone services, copy & print services, administrative functions, employee training

Population Served: All Sullivan County residents, users of Sullivan County electronic infrastructure



MANAGEMENT INFORMATION SYSTEMS

MANAGEMENT INFORMATION SYSTEMS

Personal Services:	AMENDED 2013	REQUESTED 2014	RECOMMENDED 2014	ADOPTED 2014
CHIEF INFORMATION OFFICER	1	1	1	1
CLIENT SUPPORT TECHNICIAN I	1	1	1	1
	1	1	1	1
CLIENT SUPPORT TECHNICIAN II	1	1	1	1
DIR APPLIC DEVELOP & SUPPORT	1	1	1	1
DIR OPERATIONS AND NETWORK ADM	1	1	1	1
GIS ADMINISTRATOR	0	1	0	0
HELP DESK/DOCUMENTATION SPECIALI	1	1	1	1
INFORMATION SYSTEMS SUPPORT SPEC	1	1	1	1
INFORMATION/NETWORK SECURITY OFF	1	1	1	1
IT ADMINISTRATIVE COORDINATOR	1	1	1	1
MANAGEMENT INFO SYSTEMS COORD	1	1	1	1
PC SPECIALIST	0	1	0	0
SENIOR NETWORK ENGINEER	1	1	1	1
SENIOR PC SPECIALIST	1	1	1	1
WEBMASTER	1	1	1	1
	13	15	13	13

POSITION	POSITION	2013 BUDGET	2014 BUDGET	2014 BUDGET	2014 BUDGET
NUMBER	DESCRIPTION	AMENDED	REQUESTED	RECOMMENDED	ADOPTED
A-1680	MANAGEMENT INFORMATION SYSTEMS				
	PC SPECIALIST	\$0	\$31,238	\$0	\$0
	GIS ADMINISTRATOR	\$0	\$60,000	\$0	\$0
180	DIR OPERATIONS AND NETWORK ADM	\$65,208	\$65,208	\$65,208	\$65,208
1782	IT ADMINISTRATIVE COORDINATOR	\$52,653	\$52,653	\$52,653	\$52,653
2006	MANAGEMENT INFO SYSTEMS COORD	\$55,288	\$42,650	\$42,650	\$42,650
2067	SENIOR PC SPECIALIST	\$52,653	\$52,653	\$52,653	\$52,653
2137	CHIEF INFORMATION OFFICER	\$92,378	\$92,378	\$92,378	\$92,378
2237	INFORMATION/NETWORK SECURITY OFF	\$56,362	\$56,362	\$56,362	\$56,362
2275	CLIENT SUPPORT TECHNICIAN I	\$56,362	\$56,362	\$56,362	\$56,362
2276	HELP DESK/DOCUMENTATION SPECIALI	\$36,755	\$36,755	\$36,755	\$36,755
2550	DIR APPLIC DEVELOP & SUPPORT	\$68,172	\$68,172	\$68,172	\$68,172
2572	SENIOR NETWORK ENGINEER	\$54,730	\$54,730	\$54,730	\$54,730
2573	CLIENT SUPPORT TECHNICIAN II	\$48,696	\$48,710	\$48,710	\$48,710
2832	INFORMATION SYSTEMS SUPPORT SPEC	\$38,566	\$38,566	\$38,566	\$38,566
2882	WEBMASTER	\$50,726	\$50,726	\$50,726	\$50,726

Account Number	Description	2013 AMENDED BUDGET	2014 DEPARTMENT REQUEST	2014 RECOMMENDED	2014 ADOPTED
	0 - MANAGEMENT INFORMATION SYSTEMS	ATTENDED DODGET	DEL ARTHERT REGUEST	RECOMMENDED	ADOFILD
Budgetary Appropria					
10.1011	REGULAR PAY	\$728,550	\$807,163	\$725,675	\$725,675
10.1012	OVERTIME PAY	\$1,250	\$3,000	\$1,250	\$1,250
10.1013	LONGEVITY	\$14,250	\$11,900	\$11,900	\$11,900
Total: Personal Serv		\$744,050	\$822,063	\$738,825	\$738,825
20.2002	ELECTRONIC/COMPUTER	\$0	\$0	\$0	, , , sc
21.2106	ELECTRONIC/COMPUTER EQUIP	\$0	\$0	\$0	\$0
Total: Equipment		\$0	\$0	\$0	\$0
40.4013	CONTRACT OTHER	\$0	\$0	\$175,000	\$175,000
41.4104	MILEAGE/TOLLS	\$200	\$200	\$200	\$200
41.4105	REGISTRATION FEES	\$100	\$100	\$100	\$100
41.4108	AUTO TRAVEL OTHER	\$0	\$0	\$0	\$0
41.4109	CO FLEET CHARGEBACK	\$2,000	\$2,000	\$1,000	\$1,000
42.4201	ADVERTISING	\$0	\$0	\$0	\$0
42.4203	OFFICE SUPPLIES	\$4,012	\$4,000	\$3,000	\$3,000
42.4204	POSTAGE	\$200	\$200	\$200	\$200
42.4208	COPIER LEASE	\$102,000	\$102,000	\$102,000	\$102,000
42.4209	OFFICE OTHER	\$35,500	\$35,500	\$35,500	\$35,500
43.4301	SUPPLIES	\$39,569	\$35,000	\$35,000	\$35,000
43.4302	HARDWARE PURCHASES/LEASES	\$212,227	\$282,727	\$282,727	\$282,727
43.4303	SOFTWARE PURCHSE/LEASE	\$117,500	\$60,000	\$60,000	\$20,000
43.4304	MAINTENANCE/SERVICE FEES	\$1,308,338	\$1,400,970	\$1,400,970	\$1,400,970
43.4310	CONSULTANTS	\$99,365	\$0	\$0	\$0
44.4405	PHONE LAND LINES	\$154,700	\$155,000	\$155,000	\$155,000
44.4406	WIRELESS COMMUNICATIONS	\$2,800	\$3,600	\$3,600	\$3,600
46.4602	EMPL MEAL ALLOWANCE	\$100	\$100	\$100	\$100
46.4612	EMPL TRAINING	\$1,000	\$1,000	\$1,000	\$1,000
47.4702	EQUIP SERVICE/REPAIRS	\$0	\$2,000	\$1,500	\$1,500
47.4703	DUES	\$50	\$50	\$50	\$50
47.4707	MAINTENANCE IN LIEU OF RENT	\$31,581	\$31,581	\$31,581	\$31,581
47.4708	INSURANCE	\$9,600	\$10,000	\$10,000	\$10,000
47.4717	BLDG/PROP/EQUIP REPAIRS&MAINTNCE	\$2,000	\$0	\$0	\$0
Total: Contract Servi		\$2,122,842	\$2,126,028	\$2,298,528	\$2,258,528
80.8001	FICA AND MEDICARE	\$56,825	\$62,831	\$56,692	\$56,692
80.8002	HLTH INSUR ACTIVE EMPLOYEE	\$157,969	\$232,566	\$188,920	\$185,276
80.8004	HLTH INSUR OPT OUT	\$2,250	\$2,250	\$2,250	\$2,250
80.8005	RETIREMENT	\$103,385	\$114,669	\$113,040	\$113,040
80.8006	WORKERS COMPENSATION	\$36,184	\$40,954	\$39,717	\$39,717
80.8007	DISABILITY	\$1,092	\$1,695	\$1,469	\$1,469
Total: Employee Ben		\$357,705	\$454,965	\$402,088	\$398,444
Budgetary Revenues	Total Budgetary Appropriations for A-1680	\$3,224,597	\$3,403,056	\$3,439,441	\$3,395,797
R1289.R247	GEN GOV DEPT INCOME - MISC FEE/REIMBURSMNT	\$(1,066,041)	\$(1,043,034)	\$(1,043,034)	\$(1,043,034
Total: Departmental	•	\$(1,066,041)	\$(1,043,034)	\$(1,043,034) \$(1,043,034)	\$(1,043,034
rotar: Departmentar	Total Budgetary Revenues for A-1680	\$(1,066,041) \$(1,066,041)	\$(1,043,034) \$(1,043,034)	\$(1,043,034) \$(1,043,034)	\$(1,043,034 \$(1,043,034
	COUNTY SHARE	\$2,158,556	\$2,360,022	\$2,396,407	\$2,352,763

A-2490 COMMUNITY COLLEGE TUITION

Mission Statement

Community College Tuition is the appropriation line used to pay tuition chargebacks to other community colleges in New York State attended by Sullivan County residents.

	2013 Amended	2014 Adopted
Budgetary Appropriations		•
Contract Services	\$1,600,000	\$1,500,000
Total Budgetary Appropriations	\$1,600,000	\$1,500,000
County Share	\$1,600,000	\$1,500,000

A2490 COMMUNITY COLLEGE TUITION

Community College Tuition:

This account reflects tuition chargebacks made by the County to other in-state community colleges attended by Sullivan County residents. There are two components of the Chargbacks the County pays to community colleges:.

- Operating Charegbacks: Community colleges charge to and collect from each county within the state an allocable portion of the local sponsor's share of the operating costs of such community college attributable to such nonresident students, computed on a per student basis. The full-time equivalent (FTE) rate that Sullivan County paid Community Colleges for school year 2012-2013 varied from a low of \$1,480 per FTE to a high of \$5,320 and an average of \$2,342, excluding the Fashion Institute of Technology. While the range of rates paid to various community colleges has decreased for the 2013-2014 school year, from a low of \$1,170 to \$5,160, the overall average rate has increased to \$2,615.
- Capital Chargebacks: Monies received from the counties shall be deposited in the community college fund in accordance with subdivision 5-b of section 6304 of the Education law and shall be separately accounted for within said fund, and be used:
 - (1) To meet the sponsor's share of the costs of acquisition of land and the acquisition, construction or rehabilitation of buildings;
 - (2) To reduce indebtedness of the sponsor incurred for capital costs of a community college;
 - (3) To pay the sponsor's costs of financing such indebtedness; and
 - (4) For the sponsor's share of such other purposes as are normally permitted within an approved capital construction budget

Sullivan County pays to each Community College \$300 per full-time student.

New York Education Law sections 6304 and 6305 govern community college chargebacks.

Actual County Cost of Program/Activity 2012: \$1,297,188

Account Number Department : A-2490	Description - COMMUNITY COLLEGE TUITION	2013 AMENDED BUDGET	2014 DEPARTMENT REQUEST	2014 RECOMMENDED	2014 ADOPTED
Budgetary Appropriat	ions				
46.4606	COLLEGE CHRGBK - OTHER COUNTIES	\$1,600,000	\$1,500,000	\$1,500,000	\$1,500,000
Total: Contract Service	es	\$1,600,000	\$1,500,000	\$1,500,000	\$1,500,000
	Total Budgetary Appropriations for A-2490	\$1,600,000	\$1,500,000	\$1,500,000	\$1,500,000
	COUNTY SHARE	\$1,600,000	\$1,500,000	\$1,500,000	\$1,500,000

A-2495 CONTRIBUTION TO COMM COLLEGE

Mission Statement

Contribution to Community College is the appropriation line for County funding provided to Sullivan County Community College. This funding is provided by the County as the College's local sponsor.

	2013 Amended	2014 Adopted
Budgetary Appropriations		•
Contract Services	\$4,000,000	\$4,000,000
Total Budgetary Appropriations	\$4,000,000	\$4,000,000
County Share	\$4,000,000	\$4,000,000

A2495 CONTRIBUTION TO COLLEGE

The Contribution to College budget organization reflects the annual County subsidy paid to the Sullivan County Community College operating budget. Community Colleges were to be funded one-third from the Counties, one-third from tuition, and one-third from State Aid. This formula has changed over the years as the State reduced the amount of aid it sends to the Community College.

In addition to tuition chargebacks, and the contribution to the Sullivan County Community College, the County has annual debt services payments associated with debt issued for college construction projects.

The County contribution to the College is 100% County cost with no outside funding.

As local sponsor, the County is required to provide funding to Sullivan County Community College, as mandated by State Education law section 6304(c).

Actual County Cost of Program/Activity 2012: \$4,000,000

Account Number Department : A-2495 Budgetary Appropriat	Description - CONTRIBUTION TO COMM COLLEGE ions	2013 AMENDED BUDGET	2014 DEPARTMENT REQUEST	2014 RECOMMENDED	2014 ADOPTED
46.4605	SCCC CONTRIBUTION	\$4,000,000	\$4,000,000	\$4,000,000	\$4,000,000
Total: Contract Servic	es	\$4,000,000	\$4,000,000	\$4,000,000	\$4,000,000
	Total Budgetary Appropriations for A-2495	\$4,000,000	\$4,000,000	\$4,000,000	\$4,000,000
	COUNTY SHARE	\$4,000,000	\$4,000,000	\$4,000,000	\$4,000,000

A-6310 COMMUNITY ACTION COMMISSION

Mission Statement

This appropriation line provides funding for the County's contract with the Sullivan County Community Action Commission to Help the Economy (CACHE).

	2013 Amended	2014 Adopted
Budgetary Appropriations		•
Contract Services	\$62,272	\$18,360
Total Budgetary Appropriations	\$62,272	\$18,360
County Share	\$62,272	\$18,360

A6310 COMMUNITY ACTION COMMISSION

Appropriations from the "Community Action Commission" budget organization include funding for the contract to the Sullivan County Community Action Commission to Help the Economy (CACHE).

The contract is funded by the County's general fund and is 100% County cost. This contract does not represent a mandated service.

Program Areas and Services

Actual County Cost of Program/Activity 2012: \$22,950

<u>Service Provided by Program:</u> Address emergency needs of households/individuals and promote self-based concept which focuses on empowerment through accessing resources within the family structure and the community; establish and operate residential and non-residential programs for victims of domestic violence and to operate a day care center.

Population Served by Program: People and families in Sullivan County in need of assistance

Account Number Description Department: A-6310 - COMMUNITY ACTION COMMISSION Budgetary Appropriations		2013 AMENDED BUDGET	2014 DEPARTMENT REQUEST	2014 RECOMMENDED	2014 ADOPTED
40.4001	AGENCIES	\$62,272	\$20,000	\$18,360	\$18,360
Total: Contract Service	es	\$62,272	\$20,000	\$18,360	\$18,360
	Total Budgetary Appropriations for A-6310	\$62,272	\$20,000	\$18,360	\$18,360
	COUNTY SHARE	\$62,272	\$20,000	\$18,360	\$18,360

A-6326 OTHER ECONOMIC OPPORTUNITY PROG

Mission Statement

This appropriation line provides funding for the County's contract with Sullivan County Head Start, Inc.

	2013 Amended	2014 Adopted
Budgetary Appropriations		•
Contract Services	\$31,396	\$31,396
Total Budgetary Appropriations	\$31,396	\$31,396
County Share	\$31,396	\$31,396

A6326 OTHER ECONOMIC OPPORTUNITIES PROGRAM

Appropriations from the "Other Economic Opportunities Program" budget organization include funding for the contract to Sullivan County Head Start, Inc.

The contract is funded by the County's general fund and is 100% County cost. This contract does not represent a mandated service.

Program Areas and Services

Actual County Cost of Program/Activity 2012: \$39,245

<u>Service Provided by Program:</u> Head Start provides daycare services; program is designed to provide a warm, reinforcing learning environment where children can develop individually by learning through play; each child is helped to succeed to create a climate for future development and learning.

Population Served by Program: Children and families of Sullivan County that require daycare services

Account Number Description Department: A-6326 - OTHER ECONOMIC OPPORTUNITY PROG Budgetary Appropriations		2013 AMENDED BUDGET	2014 DEPARTMENT REQUEST	2014 RECOMMENDED	2014 ADOPTED
40.4001	AGENCIES	\$31,396	\$54,000	\$31,396	\$31,396
Total: Contract Service	es	\$31,396	\$54,000	\$31,396	\$31,396
	Total Budgetary Appropriations for A-6326	\$31,396	\$54,000	\$31,396	\$31,396
	COUNTY SHARE	\$31,396	\$54,000	\$31,396	\$31,396

A-6410 PUBLIC INFORMATION

Mission Statement

This appropriation line provides funding for the County's contract with a not-for-profit agency responsible for the promotion of Sullivan County tourism.

	2013 Amended	2014 Adopted
Budgetary Appropriations		
Personal Services	\$0	\$0
Contract Services	\$467,500	\$517,500
Employee Benefits	\$0	\$0
Total Budgetary Appropriations	\$467,500	\$517,500
County Share	\$467,500	\$517,500

A6410 PUBLIC INFORMATION

Appropriations from the "Public Information" budget organization include funding for a contract to a not-for-profit tourism agency, which receives 85% of the room tax receipts collected by the County. Additionally, funding in the amount of \$20,000 is budgeted within the County Treasurer's budget to pay for an audit of room taxes, and \$50,000 is budgeted for a "matching funds" program to assist local businesses with advertising.

New York State Tax Law section 1202-J*2 mandates that, "All revenues resulting from the imposition of the tax authorized by this section shall be paid into the treasury of the County of Sullivan and shall be credited to and deposited in the general fund of the county; thereafter to be allocated and paid to a not-for-profit corporation under contract with the county for the promotion of tourism in the county. Provided, however, that such local law shall provide that the county shall be authorized to retain up to a maximum of fifteen percent of such revenue to defer the necessary expenses of the county in administering such tax."

Program Areas and Services

Actual County Cost of Program/Activity 2012: \$499,342

<u>Service Provided by Program:</u> Promotion and marketing of Sullivan County tourism industry, which is one of the largest industry sectors in the County

Population Served by Program: All Sullivan County residents and visitors

Account Number	Description DUDING THE PROPERTY OF THE PROPERT	2013 AMENDED BUDGET	2014 DEPARTMENT REQUEST	2014 RECOMMENDED	2014 ADOPTED
Budgetary Appropriat	- PUBLIC INFORMATION ions				
40.4011	VISITORS CENTER	\$467,500	\$467,500	\$517,500	\$517,500
Total: Contract Servic	es	\$467,500	\$467,500	\$517,500	\$517,500
	Total Budgetary Appropriations for A-6410	\$467,500	\$467,500	\$517,500	\$517,500
	COUNTY SHARE	\$467,500	\$467,500	\$517,500	\$517,500

A-6510 VETERANS SERVICES

Mission Statement

The mission of the Sullivan County Veterans Service Agency is to provide members of the Armed Forces, Veterans, and their dependents and survivors with professional, sympathetic, and courteous advocacy in matters relating to federal, state, and local benefits; to advise members of the Armed Forces, Veterans, their Dependents and Survivors of benefits available, changes to laws affecting benefits, and assist them with applying for benefits to which they may qualify; and to verify eligibility of veterans and dependents to be buried in Sullivan County Veterans Cemetery and assign plots.

	2013 Amended	2014 Adopted
Budgetary Appropriations		
Personal Services	\$187,968	\$222,691
Equipment	\$0	\$0
Contract Services	\$248,411	\$249,757
Employee Benefits	\$110,549	\$139,438
Total Budgetary Appropriations	\$546,928	\$611,886
Budgetary Revenues		
Departmental Revenue	\$9,450	\$9,450
State Aid	\$8,654	\$8,529
Total Budgetary Revenues	\$18,104	\$17,979
County Share	\$528,824	\$593,907
Positions	4	5

A6510 VETERANS SERVICE AGENCY

The Veterans Service Agency provides assistance to veterans and their surviving dependents.

The Veterans Service Agency receives some funding from the State for training and proficiency needs (\$8,654 in 2011). They also receive reimbursement from Medicaid for indigent burials at the Veterans Cemetery. The Veterans Service Agency is mandated to provide general assistance to local veterans as per New York State Executive Law - Article 17 Part 357.

Program Areas and Services

Sullivan County Veterans Service Agency General Assistance

Actual County Cost of Program/Activity 2012: \$559,042

<u>Service Provided:</u> Explanation of Federal, State and County Veterans Programs; Assistance with submission of benefit claims; Represent claimants to VA; Outreach and education programs; Home and residential facility visits; Coordinate with local Veterans organizations to deliver assistance to Veterans and families in need.

Population Served: 7,900 Veterans in Sullivan County, New York State

Sullivan County Veterans Cemetery Administration

Actual County Cost of Program/Activity 2012: \$58,800

<u>Service Provided:</u> Assignment of burial plots, process requests for grave markers, process burial benefit requests to VA, coordinate ground maintenance with funeral directors and cemetery ground staff, attend to family concerns and requests.


Population Served: Veterans and family 1,402 burials as of 8/2/2013

Sullivan County Veterans Transportation Program

Actual County Cost of Program/Activity 2012: \$135,575

<u>Service Provided:</u> Establish eligibility for transportation, record reservations for transmittal to DPW, assist Veterans with medical appointments at VA medical facilities, liaison between Veterans and DPW for physical transportation. Veteran's Service Agency has a contract with Public Works for transportation.

<u>Population Served:</u> 3,000 veterans transported annually



VETERANS SERVICES

VETERANS SERVICES

	AMENDED	REQUESTED	RECOMMENDED	ADOPTED
Personal Services:	2013	2014	2014	2014
DIR VETERANS SVS	1	1	1	1
EXECUTIVE SECRETARY	1	1	1	1
VETERANS SERVICE OFFICER	2	3	3	3
	4	5	5	5

2014 BUDGET SALARIES BY DEPARTMENT

POSITION NUMBER	POSITION DESCRIPTION	2013 BUDGET AMENDED	2014 BUDGET REQUESTED	2014 BUDGET RECOMMENDED	2014 BUDGET ADOPTED
A-6510	VETERANS SERVICES				
	VETERANS SERVICE OFFICER	\$0	\$40,048	\$40,048	\$40,048
98	EXECUTIVE SECRETARY	\$44,497	\$44,497	\$44,497	\$44,497
179	DIR VETERANS SVS	\$52,250	\$52,250	\$52,250	\$52,250
2725	VETERANS SERVICE OFFICER	\$47,462	\$47,462	\$40,048	\$40,048
2888	VETERANS SERVICE OFFICER	\$40,048	\$40,048	\$40,048	\$40,048

Account Number Description AMENDED BUDGET DEPARTMENT REQUEST Department: A-6510 - VETERANS SERVICES Budgetary Appropriations \$184,257 \$224,305 10.1011 REGULAR PAY \$184,257 \$224,305 10.1013 LONGEVITY \$2,900 \$3,800 10.1015 OTHER PAY \$811 \$400 Total: Personal Services \$187,968 \$228,505 40.4021 TRANSPORTATION \$135,575 \$135,575 41.4102 LODGING \$1,300 \$1,600 41.4103 MEALS \$960 \$960 41.4104 MILEAGE/TOLLS \$1,150 \$1,000 41.4105 REGISTRATION FEES \$525 \$600 41.4108 AUTO TRAVEL OTHER \$0 \$0 41.4108 AUTO TRAVEL OTHER \$0 \$660	\$219,891 \$2,400 \$400 \$222,691 \$135,575 \$1,600 \$960 \$1,000	\$219,891 \$2,400 \$400 \$222,691 \$135,575 \$2,100
10.1011 REGULAR PAY \$184,257 \$224,305 \$10.1013 LONGEVITY \$2,900 \$3,8	\$2,400 \$400 \$222,691 \$135,575 \$1,600 \$960	\$2,400 \$400 \$222,69 1 \$135,575 \$2,100
10.1013 LONGEVITY \$2,900 \$3,800 10.1015 OTHER PAY \$811 \$400 Total: Personal Services 40.4021 TRANSPORTATION \$135,575 \$135,575 41.4102 LODGING \$1,300 \$1,600 41.4103 MEALS \$960 \$960 41.4104 MILEAGE/TOLLS \$1,150 \$1,000 41.4105 REGISTRATION FEES \$525 \$600 41.4108 AUTO TRAVEL OTHER \$0 \$0	\$2,400 \$400 \$222,691 \$135,575 \$1,600 \$960	\$2,400 \$400 \$222,691 \$135,575 \$2,100
10.1015 OTHER PAY \$811 \$400 Total: Personal Services \$187,968 \$228,505 40.4021 TRANSPORTATION \$135,575 \$135,575 41.4102 LODGING \$1,300 \$1,600 41.4103 MEALS \$960 \$960 41.4104 MILEAGE/TOLLS \$1,150 \$1,000 41.4105 REGISTRATION FEES \$525 \$600 41.4108 AUTO TRAVEL OTHER \$0 \$0	\$400 \$222,691 \$135,575 \$1,600 \$960	\$400 \$222,691 \$135,575 \$2,100
Total: Personal Services \$187,968 \$228,505 40.4021 TRANSPORTATION \$135,575 \$135,575 41.4102 LODGING \$1,300 \$1,600 41.4103 MEALS \$960 \$960 41.4104 MILEAGE/TOLLS \$1,150 \$1,000 41.4105 REGISTRATION FEES \$525 \$600 41.4108 AUTO TRAVEL OTHER \$0 \$0	\$400 \$222,691 \$135,575 \$1,600 \$960	\$222,691 \$135,575 \$2,100
40.4021 TRANSPORTATION \$135,575 \$135,575 41.4102 LODGING \$1,300 \$1,600 41.4103 MEALS \$960 \$960 41.4104 MILEAGE/TOLLS \$1,150 \$1,000 41.4105 REGISTRATION FEES \$525 \$600 41.4108 AUTO TRAVEL OTHER \$0 \$0	\$135,575 \$1,600 \$960	\$135,575 \$2,100
41.4102 LODGING \$1,300 \$1,600 41.4103 MEALS \$960 \$960 41.4104 MILEAGE/TOLLS \$1,150 \$1,000 41.4105 REGISTRATION FEES \$525 \$600 41.4108 AUTO TRAVEL OTHER \$0 \$0	\$1,600 \$960	\$2,100
41.4103 MEALS \$960 \$960 41.4104 MILEAGE/TOLLS \$1,150 \$1,000 41.4105 REGISTRATION FEES \$525 \$600 41.4108 AUTO TRAVEL OTHER \$0 \$0	\$960	
41.4104 MILEAGE/TOLLS \$1,150 \$1,000 41.4105 REGISTRATION FEES \$525 \$600 41.4108 AUTO TRAVEL OTHER \$0 \$0	·	\$960
41.4105 REGISTRATION FEES \$525 \$600 41.4108 AUTO TRAVEL OTHER \$0 \$0	\$1,000	4500
41.4108 AUTO TRAVEL OTHER \$0 \$0		\$1,000
·	\$600	\$1,100
41 4100 CO FLEET CHARCEPACK #550	\$0	\$0
41.4109 CO FLEET CHARGEBACK \$500 \$650	\$650	\$650
42.4203 OFFICE SUPPLIES \$1,024 \$1,200	\$900	\$900
42.4204 POSTAGE \$1,200 \$1,200	\$1,150	\$1,150
42.4205 PRINTING \$150 \$150	\$150	\$150
42.4206 PUBLICATIONS \$300 \$450	\$450	\$450
42.4207 FURNITURE \$0 \$0	\$0	\$0
42.4208 COPIER LEASE \$2,118 \$2,118	\$2,118	\$2,118
45.4501 SPEC DEPT SUPPLY MISC/OTHER \$700 \$750	\$750	\$750
46.4610 EMPL NOTARY/CERTIFICATION \$0 \$60	\$60	\$60
47.4703 DUES \$180 \$180	\$180	\$180
47.4707 MAINTENANCE IN LIEU OF RENT \$12,816 \$12,816	\$12,816	\$12,816
47.4717 BLDG/PROP/EQUIP REPAIRS&MAINTNCE \$115 \$0	\$0	\$0
47.4733 INDIRECT COST ALLOCATION \$31,398 \$31,398	\$31,398	\$31,398
47.4778 BURIAL RELATED EXPENSES \$58,400 \$58,400	\$58,400	\$58,400
Total: Contract Services \$248,411 \$249,107	\$248,757	\$249,757
80.8001 FICA AND MEDICARE \$14,479 \$17,450	\$17,036	\$17,036
80.8002 HLTH INSUR ACTIVE EMPLOYEE \$59,226 \$80,516	\$78,334	\$76,706
80.8004 HLTH INSUR OPT OUT \$1,500 \$0	\$0	\$0
80.8005 RETIREMENT \$26,133 \$31,935	\$34,071	\$34,071
80.8006 WORKERS COMPENSATION \$8,875 \$11,405	\$11,060	\$11,060
80.8007 DISABILITY \$336 \$565	\$565	\$565
Total: Employee Benefits \$110,549 \$141,871	\$141,066	\$139,438
Total Budgetary Appropriations for A-6510 \$546,928 \$619,483	\$612,514	\$611,886
Budgetary Revenues		
R1989.R286 ECONOMIC ASSIST - REPAYMENT - BURIAL \$(9,450) \$(9,450)	\$(9,450)	\$(9,450
Total: Departmental Revenue \$(9,450) \$(9,450)	\$(9,450)	\$(9,450
R3410.R167 ST AID VETERANS SERV - DEPARTMENTAL AID \$(8,654) \$(8,529)	\$(8,529)	\$(8,529
Total: State Aid \$(8,654) \$(8,529)	\$(8,529)	\$(8,529
Total Budgetary Revenues for A-6510 \$(18,104) \$(17,979)	\$(17,979)	\$(17,979
COUNTY SHARE \$528,824 \$601,504	\$594,535	\$593,90

A-6989 ECONOMIC AND COMMUNITY DEVELOPMT

Mission Statement

This appropriation line provides funding for the County's contracts with the Sullivan County Partnership for Economic Development, Sullivan Alliance for Sustainable Development, as well as the County costs associated with payment of salary for the Executive Director of the Sullivan County Industrial Development Agency.

	2013 Amended	2014 Adopted
Budgetary Appropriations		
Personal Services	\$66,794	\$67,544
Equipment	\$0	\$0
Contract Services	\$118,500	\$135,000
Employee Benefits	\$38,010	\$39,480
Total Budgetary Appropriations	\$223,304	\$242,024
Budgetary Revenues		
Departmental Revenue	\$105,813	\$107,371
State Aid	\$0	\$0
Federal Aid	\$0	\$0
Total Budgetary Revenues	\$105,813	\$107,371
County Share	\$117,491	\$134,653
Positions	1	1

A6989 ECONOMIC AND COMMUNITY DEVELOPMENT

Appropriations from the Economic and Community Development budget organization include funding for the contracts to the Partnership for Economic Development, Sullivan Alliance for Sustainable Development, and funding for a staff person at the Sullivan County Industrial Development Agency.

These contracts are 100% County Cost and receive no outside funding. The contracts do not represent any mandated services.

Program Areas and Services

Partnership for Economic Development

Actual County Cost of Program/Activity 2012: \$62,000

<u>Service Provided by Program:</u> The Sullivan County Partnership for Economic Development is a private/public partnership established in 1994 to better serve the needs of relocating and/or expanding businesses in Sullivan County. The Partnership is funded primarily by private business with matched funding from the County Legislature and the Industrial Development Agency.

The Partnership, by design, takes the position of our clients when assisting those prospects looking to invest or expand in Sullivan County. Private investors make up nearly 100% of the governing body of the organization and work through a board of directors, executive committee and a dedicated professional staff. It is through the policies and guidance of this board structure that the Partnership carries out its stated mission

Population Served by Program: All Sullivan County residents and visitors

Sullivan Alliance for Sustainable Development

Actual County Cost of Program/Activity 2012: \$60,000

<u>Service Provided by Program:</u> Sullivan Alliance for Sustainable Development (SASD) is a network of individuals, businesses and organizations whose goal is to implement a new economic model for Sullivan County based on projects that are socially and environmentally responsible.

SASD's mission is to foster economic development that is environmentally and economically sustainable as well as socially responsible, generating jobs that provide a living wage within the greater Sullivan County region.

SASD shall accomplish its mission through, but not limited to: providing educational forums and workshops; publishing articles; cooperating with business, governmental and community organizations; conducting and collaborating on studies; serving as a resource for maintaining and disseminating relevant data and information; and planning, promoting and coordinating green building and renewable energy projects.

Population Served by Program: All Sullivan County residents and visitors

Sullivan County Industrial Development Agency staffing

Actual County Cost of Program/Activity 2012: \$0

<u>Service Provided by Program:</u> The Sullivan County IDA utilizes a County Employee for the administrative functions of the IDA. The IDA reimburses the County 100% for the cost of the position.

The County of Sullivan Industrial Development Agency's primary goal is to promote economic welfare, recreation opportunities, prevent unemployment and economic deterioration, ensure the prosperity of Sullivan County's inhabitants, and promote tourism and trade.

Population Served by Program: All Sullivan County residents and visitors

ECONOMIC AND COMMUNITY DEVELOPMT

ECONOMIC AND COMMUNITY DEVELOPMT

	Personal Services:	AMENDED 2013	REQUESTED 2014	RECOMMENDED 2014	ADOPTED 2014
	ECON DEV PROGRAM SUPERVISOR	1	1	1	1
		1	1	1	1
2014 BUDG	GET SALARIES BY DEPARTMENT				
POSITION	POSITION	2013 BUDGET	2014 BUDGET	2014 BUDGET	2014 BUDGET
NUMBER	DESCRIPTION	AMENDED	REQUESTED	RECOMMENDED	ADOPTED
A-6989	ECONOMIC AND COMMUNITY DEVELOPMT				
245	ECON DEV PROGRAM SUPERVISOR	\$64,294	\$64,294	\$64,294	\$64,294

Account Number	Description	2013 AMENDED BUDGET	2014 DEPARTMENT REQUEST	2014 RECOMMENDED	2014 ADOPTED
	9 - ECONOMIC AND COMMUNITY DEVELOPMT		-		
10.1011	REGULAR PAY	\$64,294	\$64,294	\$65,044	\$65,044
10.1013	LONGEVITY	\$2,500	\$2,500	\$2,500	\$2,500
Total: Personal Serv	ices	\$66,794	\$66,794	\$67,544	\$67,544
40.4009	PARTNERSHIP FOR ECON DEV	\$51,000	\$100,000	\$75,000	\$75,000
40.4013	CONTRACT OTHER	\$67,500	\$75,000	\$60,000	\$60,000
40.4046	ECONOMIC DEVELOPMENT CORPORATION	\$0	\$0	\$0	\$0
Total: Contract Servi	ices	\$118,500	\$175,000	\$135,000	\$135,000
80.8001	FICA AND MEDICARE	\$5,110	\$5,110	\$5,167	\$5,167
80.8002	HLTH INSUR ACTIVE EMPLOYEE	\$20,296	\$22,663	\$22,663	\$20,627
80.8005	RETIREMENT	\$9,297	\$9,351	\$10,334	\$10,334
80.8006	WORKERS COMPENSATION	\$3,223	\$3,340	\$3,239	\$3,239
80.8007	DISABILITY	\$84	\$113	\$113	\$113
Total: Employee Ben	efits	\$38,010	\$40,577	\$41,516	\$39,480
	Total Budgetary Appropriations for A-6989	\$223,304	\$282,371	\$244,060	\$242,024
Budgetary Revenues					
R1289.R247	GEN GOV DEPT INCOME - MISC FEE/REIMBURSMNT	\$0	\$0	\$0	\$0
R2320.R280	ECONOMIC ASSIST OTHR GOV - REIMBURSE - IDA	\$(105,813)	\$(107,371)	\$(107,371)	\$(107,371)
Total: Departmental	Revenue	\$(105,813)	\$(107,371)	\$(107,371)	\$(107,371)
R4989.R402	FED AID HOME/COMM ASSIST - ARRA AID	\$0	\$0	\$0	\$0
Total: Federal Aid		\$0	\$0	\$0	\$0
	Total Budgetary Revenues for A-6989	\$(105,813)	\$(107,371)	\$(107,371)	\$(107,371)
	COUNTY SHARE	\$117,491	\$175,000	\$136,689	\$134,653

A-7560 OTHER CULTURAL AFFAIRS

Mission Statement

This appropriation line provides funding for the County's contracts with the Delaware Valley Arts Alliance, the Delaware Highlands Conservancy (Eagle Institute), Sullivan County C.A.T.S., Library Alliance, and Literacy Volunteers.

	2013 Amended	2014 Adopted
Budgetary Appropriations		•
Contract Services	\$42,833	\$42,803
Total Budgetary Appropriations	\$42,833	\$42,803
County Share	\$42,833	\$42,803

A7560 OTHER CULTURAL AFFAIRS

Appropriations from the "Other Cultural Affairs" budget organization include funding for the contracts to the Delaware Valley Arts Alliance, the Delaware Highlands Conservancy (Eagle Institute), Sullivan County C.A.T.S., Library Alliance, and Literacy Volunteers.

These contracts are 100% County Cost and receive no outside funding. The contracts do not represent any mandated services.

Program Areas and Services

Delaware Valley Arts Alliance

Actual County Cost of Program/Activity 2012: \$18,169

<u>Service Provided by Program:</u> Serves as Arts Council for Sullivan County, New York; present programs in the visual, performing, literary, and media arts and service a county-and valley-wide constituency of artists, arts groups and the general public.

Population Served by Program: All Sullivan County residents and visitors

Delaware Highlands Conservancy (Eagle Institute)

Actual County Cost of Program/Activity 2011: \$6,500

<u>Service Provided by Program:</u> To protect the eagle and other birds of prey and to promote habitat conservation through education, research and public involvement; to provide the safest and least intrusive viewing experience through education, data collection and promoting a stewardship ethic.

Population Served by Program: All Sullivan County residents and visitors

Sullivan County C.A.T.S.

Actual County Cost of Program/Activity 2011: \$15,390

<u>Service Provided by Program:</u> Matching funds regional tourism program for the promotion of the Catskills; participating counties include Sullivan, Ulster, Delaware and Green.

Population Served by Program: All Sullivan County residents and visitors

Library Alliance

Actual County Cost of Program/Activity 2011: \$9,812

<u>Service Provided by Program:</u> Support, promote, advance, and advocate for public library services in the eleven Sullivan County Libraries of the Ramapo Catskill Library System (RCLS); exchange ideas and information common to all public libraries; network with other countywide agencies and organizations; seek additional sources of funding for member libraries.

Population Served by Program: All Sullivan County residents and visitors

Literacy Volunteers

Actual County Cost of Program/Activity 2011: \$3,633

<u>Service Provided by Program:</u> Provide a variety of free services to help people achieve personal goals through literacy; foster and enhance family literacy, assist adults functioning at low levels of literacy, and further proficiency in English as a second language; halt the rising tide of illiteracy in Sullivan County.

Population Served by Program: All Sullivan County residents and visitors

Account Number	Description	2013 AMENDED BUDGET	2014 DEPARTMENT REQUEST	2014 RECOMMENDED	2014 ADOPTED
Department : A-7560 Budgetary Appropriat	- OTHER CULTURAL AFFAIRS tions				
40.4004	DELAWARE VALLEY ARTS ALLIANCE	\$14,535	\$14,535	\$14,535	\$14,535
40.4027	EAGLE ACTIVITIES	\$5,200	\$6,500	\$5,200	\$5,200
40.4028	C.A.T.S.	\$12,312	\$12,312	\$12,312	\$12,312
40.4029	LIBRARY ALLIANCE	\$7,850	\$22,000	\$7,850	\$7,850
40.4030	LITERACY VOLUNTEERS	\$2,936	\$2,906	\$2,906	\$2,906
Total: Contract Service	ces	\$42,833	\$58,253	\$42,803	\$42,803
	Total Budgetary Appropriations for A-7560	\$42,833	\$58,253	\$42,803	\$42,803
	COUNTY SHARE	\$42,833	\$58,253	\$42,803	\$42,803

A-8040 HUMAN RIGHTS COMMISSION

Mission Statement

The Human Rights Commission was created in October, 2005 to foster good relationships among communities and groups of people in Sullivan County.

	2013 Amended	2014 Adopted
Budgetary Appropriations		
Personal Services	\$22,424	\$22,874
Equipment	\$0	\$0
Contract Services	\$2,454	\$4,333
Employee Benefits	\$10,975	\$11,874
Total Budgetary Appropriations	\$35,853	\$39,081
Budgetary Revenues		
Departmental Revenue	\$0	\$0
State Aid	\$1,000	\$0
Total Budgetary Revenues	\$1,000	\$0
County Share	\$34,853	\$39,081
Positions	1	1

A8040 HUMAN RIGHTS COMMISSION

The Human Rights Commission was created in October, 2005 to foster good relationships among communities and groups of people in Sullivan County. The Human Rights Commission has nine members, all of whom are appointed by the Sullivan County Legislature. The County maintains one part time employee who is responsible for day to day tasks associated with the Commission, such as receiving calls, e-mails, complaints, etc.

The Human Rights Commission receives no outside funding in and is 100% County share. It is a non-mandated office.

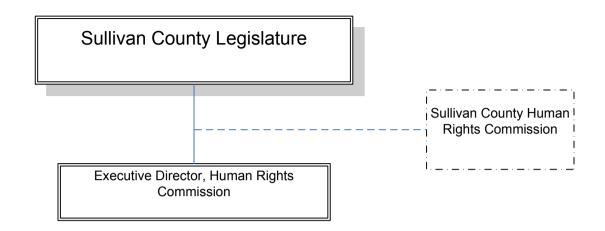
Program Areas and Services

Human Rights Commission

Actual County Cost of Program/Activity 2012: \$34,215

<u>Service Provided:</u> Foster mutual respect and understanding in the general population for the rights of all persons in Sullivan County; encourage equality of treatment for, and discourage discrimination against, a person on the basis of race, color, religion, creed, national origin, gender, age, disability, actual or perceived sexual orientation/preference, marital status, or criminal conviction only to the extent provided by Correction Law 752; inquire into incidents of tension and conflict among or between various racial, religious and nationality groups and to act to relieve this tension; conduct and recommend programs in education to increase good will among inhabitants of the county; receive complaints of alleged discrimination because of race, color, religion, creed, national origin, gender, age, disability, actual or perceived sexual orientation/preference, marital status, or criminal conviction only to extent provided by Correction Law 752 and to attempt to resolve such conflicts through direct intervention or referral.

<u>Population Served:</u> All Sullivan County residents



HUMAN RIGHTS COMMISSION

HUMAN RIGHTS COMMISSION

	Personal Services: EX DIR OF HUMAN RIGHTS COMM PT	AMENDED 2013 1	REQUESTED 2014 1	RECOMMENDED 2014 1	ADOPTED 2014 1
0044 BUDG	057 04/ 4 D/50 DV D5D4 D7M5W7	1	1	1	1
POSITION NUMBER		2013 BUDGET AMENDED	2014 BUDGET REQUESTED	2014 BUDGET RECOMMENDED	2014 BUDGET ADOPTED
A-8040 2486	HUMAN RIGHTS COMMISSION EX DIR OF HUMAN RIGHTS COMM PT	\$22,424	\$23,097	\$23,097	\$23,097

Account Number	Description	2013 AMENDED BUDGET	2014 DEPARTMENT REQUEST	2014 RECOMMENDED	2014 ADOPTED
Department : A-804 Budgetary Appropria	0 - HUMAN RIGHTS COMMISSION ations				
10.1011	REGULAR PAY	\$22,424	\$23,097	\$22,874	\$22,874
Total: Personal Serv	ices	\$22,424	\$23,097	\$22,874	\$22,874
20.2001	FURNITURE	\$0	\$200	\$0	\$0
Total: Equipment		\$0	\$200	\$0	\$0
41.4105	REGISTRATION FEES	\$0	\$300	\$300	\$300
41.4108	AUTO TRAVEL OTHER	\$4	\$0	\$0	\$0
41.4109	CO FLEET CHARGEBACK	\$200	\$150	\$150	\$150
42.4201	ADVERTISING	\$1,400	\$400	\$400	\$400
42.4203	OFFICE SUPPLIES	\$480	\$300	\$300	\$300
42.4204	POSTAGE	\$200	\$200	\$200	\$200
42.4205	PRINTING	\$150	\$150	\$150	\$150
47.4701	RENTALS	\$20	\$400	\$400	\$400
47.4707	MAINTENANCE IN LIEU OF RENT	\$0	\$2,433	\$2,433	\$2,433
Total: Contract Serv	ices	\$2,454	\$4,333	\$4,333	\$4,333
80.8001	FICA AND MEDICARE	\$1,715	\$1,715	\$1,767	\$1,767
80.8002	HLTH INSUR ACTIVE EMPLOYEE	\$4,792	\$5,127	\$5,127	\$4,812
80.8005	RETIREMENT	\$3,255	\$3,255	\$3,534	\$3,534
80.8006	WORKERS COMPENSATION	\$1,129	\$1,729	\$1,677	\$1,677
80.8007	DISABILITY	\$84	\$84	\$84	\$84
Total: Employee Ben	efits	\$10,975	\$11,910	\$12,189	\$11,874
	Total Budgetary Appropriations for A-8040	\$35,853	\$39,540	\$39,396	\$39,081
Budgetary Revenues	•			, ,	
R3089.R167	ST AID GEN GOV - DEPARTMENTAL AID	\$(1,000)	\$0	\$0	\$0
Total: State Aid		\$(1,000)	\$0	\$0	\$0
	Total Budgetary Revenues for A-8040 COUNTY SHARE	\$(1,000) \$34,853	\$0 \$39,540	\$0 \$39,396	\$0 \$39,081

A-8720 FISH AND GAME

Mission Statement

This appropriation line provides funding for the County's contracts with the Federation of Sportsmen's Club of Sullivan County and the Sullivan County Longbeards.

	2013 Amended	2014 Adopted
Budgetary Appropriations		•
Contract Services	\$13,600	\$13,600
Total Budgetary Appropriations	\$13,600	\$13,600
County Share	\$13,600	\$13,600

A8720 FISH AND GAME

Appropriations from the "Fish and Game" budget organization include funding for the contracts to the Federation of Sportsmen's Club of Sullivan County and the Sullivan County Longbeards.

The contracts are both funded by the County's general fund and is 100% County cost. Neither contract represents a mandated service.

Program Areas and Services

Federation of Sportsmen's Club of Sullivan County

Actual County Cost of Program/Activity 2012: \$15,300.00

<u>Service Provided by Program:</u> Promote fish and game in Sullivan County and try to make this county a better place for all to hunt, fish and live; present sportsmen of Sullivan County and to promote good clean sportsmanship and good fellowship; secure a means of better understanding and cooperation between our member clubs, the New York State Conservation Council and the Legislators of Sullivan County; further the goals of conservation education at the adult and youth levels though programs and promotional advertising to enhance the attraction of tourism and to develop a public understanding of the problems and advantages of proper conservation practices; insure the future of conservation through extensive youth education programs.

Population Served by Program: All Sullivan County residents and visitors

Sullivan County Longbeards

Actual County Cost of Program/Activity 2012: \$1,700.00

<u>Service Provided by Program:</u> Provide free environmental education to Sullivan County youth; provide free holiday turkeys to needy families; participate in other charities such as toys for tots

Population Served by Program: All Sullivan County youth, needy families

Account Number Department : A-8720	Description - FISH & GAME	2013 AMENDED BUDGET	2014 DEPARTMENT REQUEST	2014 RECOMMENDED	2014 ADOPTED
Budgetary Appropriat	ions				
40.4013	CONTRACT OTHER	\$13,600	\$16,740	\$13,600	\$13,600
Total: Contract Servic	es	\$13,600	\$16,740	\$13,600	\$13,600
	Total Budgetary Appropriations for A-8720	\$13,600	\$16,740	\$13,600	\$13,600
	COUNTY SHARE	\$13,600	\$16,740	\$13,600	\$13,600

A-8989-99 OTHER HOME AND COMMUNITY SERVICES

Mission Statement

This appropriation line provides funding for the County's contract with Cornell Cooperative Extension.

	2013 Amended	2014 Adopted
Budgetary Appropriations		
Contract Services	\$332,000	\$415,000
Total Budgetary Appropriations	\$332,000	\$415,000
County Share	\$332,000	\$415,000

A8989-99 OTHER HOME & COMMUNITY SERVICES/MISC. EXPENSES

Appropriation code A8989-99 includes funding for the contract to Cornell Cooperative Extension of Sullivan County.

The contract is funded by the County's general fund and is 100% County cost. The contract does not represent a mandated service.

Program Areas and Services

Cornell Cooperative Extension

Actual County Cost of Program/Activity 2012: \$415,000

<u>Service Provided by Program:</u> Act as a gateway to knowledge, life skills and experiences for better living; bring together and partner with government, business and community based group to serve all residents and visitors of Sullivan County; meet the changing needs of the county and its diverse population by employing the latest technology, research based education and highly trained professional staff; offers a variety of programs which cover agriculture and food systems, community and economic vitality, environment and natural resources, nutrition and healthy families, and youth development.

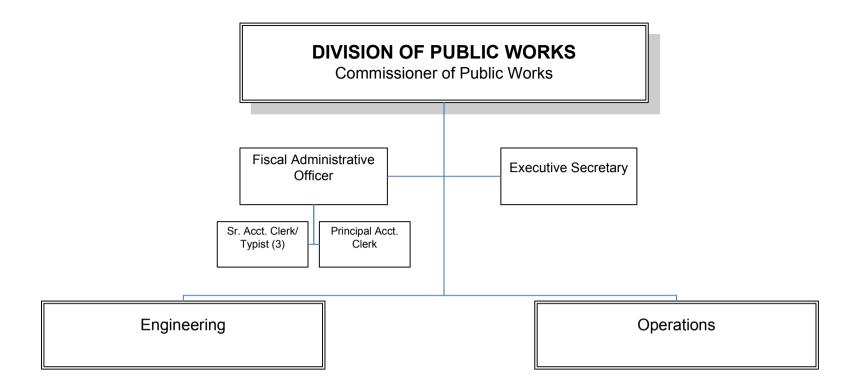
Population Served by Program: All Sullivan County residents and visitors

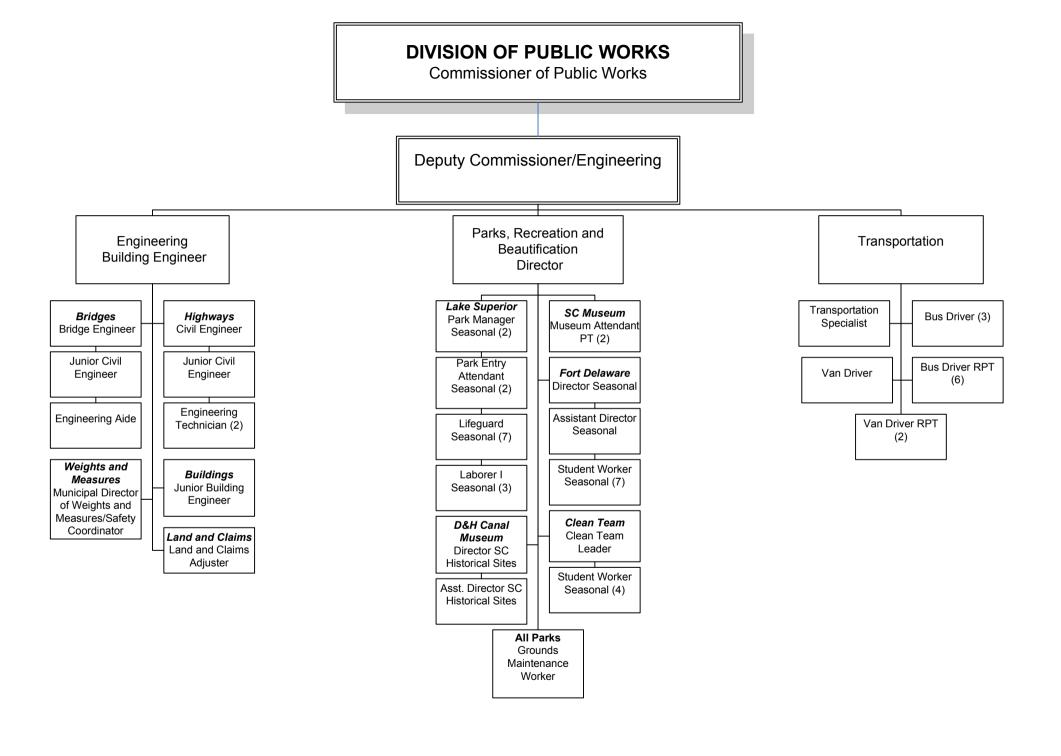
Account Number Department : A-8989-9 Budgetary Appropriation	Description 99 - OTHER HOME & COMMUNITY SERVICES - MISC EXPENSE ons	2013 AMENDED BUDGET	2014 DEPARTMENT REQUEST	2014 RECOMMENDED	2014 ADOPTED
40.4035	COOPERATIVE EXTENSION	\$332,000	\$415,000	\$415,000	\$415,000
Total: Contract Service	s	\$332,000	\$415,000	\$415,000	\$415,000
	Total Budgetary Appropriations for A-8989-99	\$332,000	\$415,000	\$415,000	\$415,000
	COUNTY SHARE	\$332,000	\$415,000	\$415,000	\$415,000

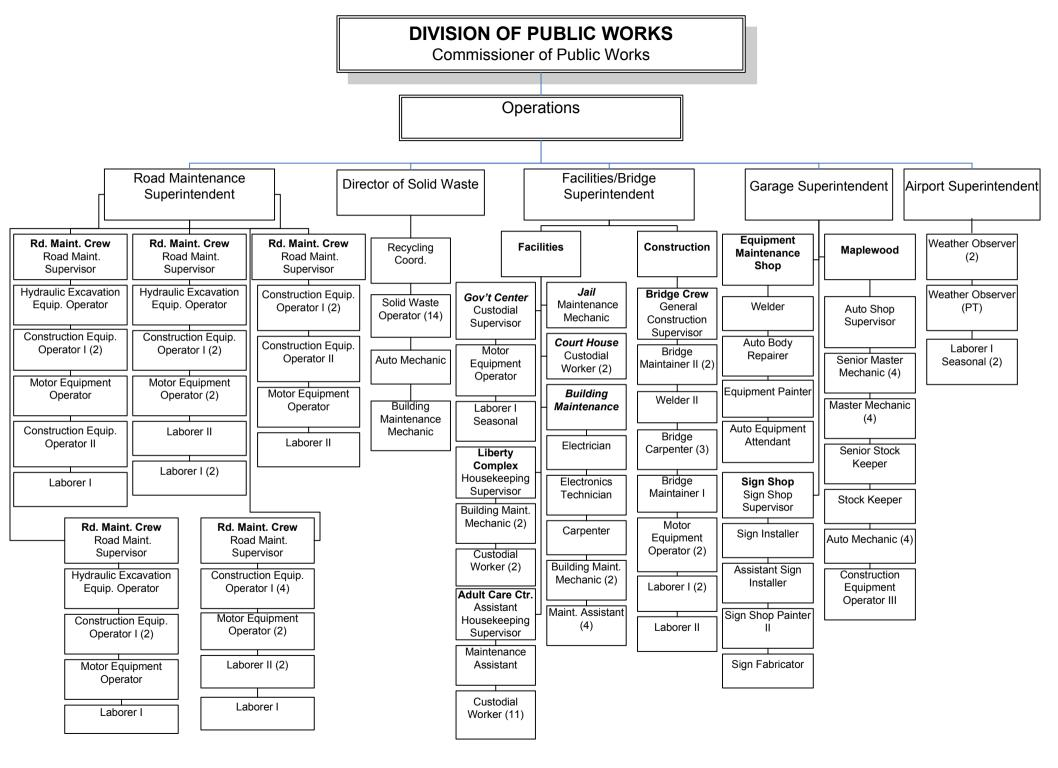
Division Of Public Works

	2013 Amended	2014 Adopted
Budgetary Appropriations		
Personal Services	\$8,739,154	\$9,121,686
Equipment	\$173,320	\$116,000
Contract Services	\$17,348,070	\$20,059,701
Debt Service	\$1,565,000	\$2,262,306
Employee Benefits	\$5,629,483	\$6,171,098
Interfund Transfer Debt Service	\$7,648,761	\$7,699,770
Total Budgetary Appropriations	\$41,103,788	\$45,430,561
Budgetary Revenues		
Departmental Revenue	\$17,165,727	\$17,453,591
State Aid	\$3,551,671	\$3,921,750
Federal Aid	\$780,400	\$3,207,200
Interfund Transfer General Fund	\$15,570,588	\$16,108,865
Total Budgetary Revenues	\$37,068,386	\$40,691,406
County Share	\$4,035,402	\$4,739,155

DPW County Share is \$20,848,020 (\$4,739,155 plus \$16,108,865 Interfund Transfer from General Fund).







A-1490 DPW ADMINISTRATION

Mission Statement

The Sullivan County Division of Public Works constructs, operates and maintains a safe and efficient County infrastructure system to move people and goods throughout the County, to house government services, address solid waste needs through sound environmental practices, and provide recreational opportunities - all to enhance community growth, economic well-being and the quality of life within Sullivan County.

	2013 Amended	2014 Adopted
Budgetary Appropriations		
Personal Services	\$353,603	\$363,575
Equipment	\$0	\$0
Contract Services	\$12,660	\$12,775
Employee Benefits	\$179,020	\$187,294
Total Budgetary Appropriations	\$545,283	\$563,644
Budgetary Revenues		
Departmental Revenue	\$0	\$0
State Aid	\$0	\$0
Federal Aid	\$0	\$0
Total Budgetary Revenues	\$0	\$0
County Share	\$545,283	\$563,644
Positions	6	6

A1490 PUBLIC WORKS ADMINISTRATION

Public Works Administration provides administrative support to all other departments within the division. The budget for this organization includes the salary of the Division Commissioner.

Public Works Administration receives no outside funding and is a non-mandated office.

Program Areas and Services

Actual County Cost of Program/Activity 2012: \$526,471

<u>Service Provided by Program:</u> Front counter activities; answering main phone lines; Processing of 140 full year and 29 seasonal employees' payroll; backcharge billing to towns/villages for services such as road striping, SCCC for snow removal and internal departments for Maintenance in Lieu of Rent, etc.; labor and equipment tracking for reimbursement from Federal and State sources; 428 forms, paperwork for medical leaves and insurance changes; Capital project tracking; voucher preparation; revenue entries; Federal and State drawdowns for the Airport and Court System reimbursements; entry of all operations requisitions and processing of all operations vouchers; pricing open bid and State contract purchases; preparing deposits; processing inter-department billing for fuel and repairs.

Population Served by Program: Internal DPW operation

DPW ADMINISTRATION

DPW ADMINISTRATION

	AMENDED	REQUESTED	RECOMMENDED	ADOPTED
Personal Services:	2013	2014	2014	2014
COMM PUBLIC WORKS	1	1	1	1
EXECUTIVE SECRETARY	1	1	1	1
PRINCIPAL ACCOUNT CLERK (LIU)	1	1	1	1
SENIOR ACCOUNT CL/TYP (LIU)	3	3	3	3
	6	6	6	6

POSITION	POSITION	2013 BUDGET	2014 BUDGET	2014 BUDGET	2014 BUDGET
NUMBER	DESCRIPTION	AMENDED	REQUESTED	RECOMMENDED	ADOPTED
A-1490	DPW ADMINISTRATION				
1388	EXECUTIVE SECRETARY	\$51,747	\$51,747	\$51,747	\$51,747
1426	SENIOR ACCOUNT CL/TYP (LIU)	\$45,500	\$45,500	\$45,500	\$45,500
1461	COMM PUBLIC WORKS	\$103,246	\$103,246	\$103,246	\$103,246
1539	PRINCIPAL ACCOUNT CLERK (LIU)	\$48,772	\$48,772	\$48,772	\$48,772
1562	SENIOR ACCOUNT CL/TYP (LIU)	\$45,500	\$45,500	\$45,500	\$45,500
1970	SENIOR ACCOUNT CL/TYP (LIU)	\$45,500	\$45,500	\$45,500	\$45,500

Account Number	Description	2013 AMENDED BUDGET	2014 DEPARTMENT REQUEST	2014 RECOMMENDED	2014 ADOPTED
Department : A-1490 Budgetary Appropria) - DPW ADMINISTRATION tions				
10.1011	REGULAR PAY	\$380,933	\$340,265	\$344,015	\$344,015
10.1012	OVERTIME PAY	\$250	\$0	\$0	\$0
10.1013	LONGEVITY	\$19,715	\$19,560	\$19,560	\$19,560
Total: Personal Servi	ices	\$400,898	\$359,825	\$363,575	\$363,575
41.4102	LODGING	\$480	\$400	\$400	\$400
41.4103	MEALS	\$0	\$200	\$100	\$100
41.4104	MILEAGE/TOLLS	\$0	\$25	\$25	\$25
41.4105	REGISTRATION FEES	\$350	\$500	\$300	\$300
42.4203	OFFICE SUPPLIES	\$2,012	\$2,200	\$2,200	\$2,200
42.4204	POSTAGE	\$2,695	\$3,600	\$3,600	\$3,600
42.4205	PRINTING	\$4,793	\$4,550	\$4,550	\$4,550
42.4206	PUBLICATIONS	\$200	\$0	\$0	\$0
44.4405	PHONE LAND LINES	\$0	\$400	\$400	\$400
44.4406	WIRELESS COMMUNICATIONS	\$405	\$0	\$0	\$0
46.4603	EMPL UNIFORM ALLOWANCE	\$800	\$800	\$800	\$800
47.4702	EQUIP SERVICE/REPAIRS	\$0	\$0	\$0	\$0
47.4703	DUES	\$400	\$400	\$400	\$400
47.4710	DEPT MISC/OTHER	\$425	\$0	\$0	\$0
47.4717	BLDG/PROP/EQUIP REPAIRS&MAINTNCE	\$100	\$0	\$0	\$0
Total: Contract Servi	ces	\$12,660	\$13,075	\$12,775	\$12,775
80.8001	FICA AND MEDICARE	\$30,017	\$27,703	\$27,989	\$27,989
80.8002	HLTH INSUR ACTIVE EMPLOYEE	\$77,596	\$86,239	\$85,591	\$83,322
80.8004	HLTH INSUR OPT OUT	\$2,250	\$1,500	\$1,500	\$1,500
80.8005	RETIREMENT	\$49,327	\$50,488	\$55,626	\$55,626
80.8006	WORKERS COMPENSATION	\$17,059	\$18,032	\$18,179	\$18,179
80.8007	DISABILITY	\$504	\$678	\$678	\$678
Total: Employee Ben	efits	\$176,753	\$184,640	\$189,563	\$187,294
	Total Budgetary Appropriations for A-1490 COUNTY SHARE	\$590,311 \$590,311	\$557,540 \$557,540	\$565,913 \$565,913	\$563,644 \$563,644

Mission Statement

The mission of the Division of Public Works Buildings Unit is to provide proper maintainance to County owned facilities.

	2013 Amended	2014 Adopted
Budgetary Appropriations		
Personal Services	\$1,625,436	\$1,627,957
Equipment	\$7,900	\$35,000
Contract Services	\$2,001,704	\$1,951,775
Employee Benefits	\$879,512	\$984,453
Interfund Transfer Debt Service	\$0	\$0
Total Budgetary Appropriations	\$4,514,552	\$4,599,185
Budgetary Revenues		
Departmental Revenue	\$3,719,752	\$3,722,108
State Aid	\$212,641	\$220,000
Federal Aid	\$0	\$0
Total Budgetary Revenues	\$3,932,393	\$3,942,108
County Share	\$582,159	\$657,077
Positions	37	37

A-1620-19 DPW - STORM STATIONS

	2013 Amended	2014 Adopted
Budgetary Appropriations		
Equipment	\$0	\$0
Contract Services	\$20,195	\$18,475
Total Budgetary Appropriations	\$20,195	\$18,475
County Share	\$20,195	\$18,475

A-1620-197 DPW - BUS GARAGE

	2013 Amended	2014 Adopted
Budgetary Appropriations Equipment	\$0	\$0
Contract Services	\$14,200	\$11,700
Total Budgetary Appropriations	\$14,200	\$11,700
County Share	\$14,200	\$11,700

A-1620-20 DPW- RADIO TOWERS

	2013 Amended	2014 Adopted
Budgetary Appropriations		
Contract Services	\$16,450	\$18,865
Total Budgetary Appropriations	\$16,450	\$18,865
County Share	\$16,450	\$18,865

A-1620-21 DPW - GOVT CENTER

<u>-</u>	2013 Amended	2014 Adopted
Budgetary Appropriations		
Personal Services	\$151,919	\$121,939
Equipment	\$0	\$0
Contract Services	\$497,301	\$483,790
Employee Benefits	\$63,025	\$56,737
Total Budgetary Appropriations	\$712,245	\$662,466
Budgetary Revenues Departmental Revenue	\$0	\$0
Total Budgetary Revenues	\$0	\$0
County Share	\$712,245	\$662,466
Positions	3	3

A-1620-22 DPW - LIBERTY CAMPUS

	2013 Amended	2014 Adopted
Budgetary Appropriations		
Personal Services	\$245,973	\$254,118
Equipment	\$0	\$0
Contract Services	\$299,932	\$304,115
Employee Benefits	\$124,447	\$161,075
Total Budgetary Appropriations	\$670,352	\$719,308
Budgetary Revenues Departmental Revenue	\$0	\$0
Total Budgetary Revenues	\$0	\$0
County Share	\$670,352	\$719,308
Positions	6	6

A-1620-23 DPW - MISC LOCATIONS

	2013 Amended	2014 Adopted
Budgetary Appropriations		
Personal Services	\$555,870	\$567,650
Equipment	\$0	\$0
Contract Services	\$152,112	\$122,300
Employee Benefits	\$309,006	\$332,470
Total Budgetary Appropriations	\$1,016,988	\$1,022,420
Budgetary Revenues		
Departmental Revenue	\$3,719,752	\$3,722,108
State Aid	\$0	\$0
Federal Aid	\$0	\$0
Total Budgetary Revenues	\$3,719,752	\$3,722,108
County Share	\$(2,702,764)	\$(2,699,688)
Positions	12	12

A-1620-24 DPW - ADULT CARE CENTER

	2013 Amended	2014 Adopted
Budgetary Appropriations		
Personal Services	\$535,890	\$547,161
Equipment	\$2,400	\$35,000
Contract Services	\$509,269	\$511,175
Employee Benefits	\$286,205	\$333,576
Total Budgetary Appropriations	\$1,333,764	\$1,426,912
County Share	\$1,333,764	\$1,426,912
Positions	13	13

A-1620-25 DPW - COURT HOUSE

<u> </u>	2013 Amended	2014 Adopted
Budgetary Appropriations		
Personal Services	\$81,908	\$83,278
Equipment	\$0	\$0
Contract Services	\$102,729	\$97,360
Employee Benefits	\$62,325	\$64,786
Total Budgetary Appropriations	\$246,962	\$245,424
Budgetary Revenues State Aid	\$212.641	\$220.000
Total Budgetary Revenues	\$212,641	\$220,000
County Share	\$34,321	\$25,424
Positions	2	2

A-1620-26 DPW - COMMUNITY SERVICES

	2013 Amended	2014 Adopted
Budgetary Appropriations		
Personal Services	\$0	\$0
Equipment	\$0	\$0
Contract Services	\$94,968	\$96,135
Employee Benefits	\$0	\$0
Total Budgetary Appropriations	\$94,968	\$96,135
County Share	\$94,968	\$96,135

A-1620-27 DPW - SHERIFF - JAIL

	2013 Amended	2014 Adopted
Budgetary Appropriations		
Personal Services	\$53,876	\$53,811
Equipment	\$5,500	\$0
Contract Services	\$275,153	\$274,685
Employee Benefits	\$34,504	\$35,809
Interfund Transfer Debt Ser	\$0	\$0
Total Budgetary Appropriations	\$369,033	\$364,305
County Share	\$369,033	\$364,305
Positions	1	1

A-1620-28 DPW - SHERIFF - PATROL

	2013 Amended	2014 Adopted
Budgetary Appropriations		
Personal Services	\$0	\$0
Equipment	\$0	\$0
Contract Services	\$19,395	\$13,175
Interfund Transfer Debt Ser	\$0	\$0
Total Budgetary Appropriations	\$19,395	\$13,175
County Share	\$19,395	\$13,175

A1620 PUBLIC WORKS - BUILDINGS

The Public Works Buildings Department is responsible for the maintenance and repair of all County owned facilities, including Storm Stations, Radio Towers, the Monticello Government Complex, the Liberty Health and Human Services Complex, Adult Care Center, Courthouse, Jail, Patrol Building, and Bus Garage.

The Building Department receives some outside funding through grants as they become available and are awarded, such as the HEAL Grant for the Adult Care Center. It is a non-mandated department.

Program Areas and Services

Actual County Cost of Program/Activity 2012: \$653,014

<u>Service Provided by Program:</u> Maintain and repair all one hundred-plus County buildings. Work ranges from custodial work to repair and maintenance of plumbing, electrical, heating and cooling systems. Employees also plow and shovel snow, cut the grass and remove the trash.

Population Served by Program: All County residents and visitors

DPW - GOVT CENTER

	AMENDED	REQUESTED	RECOMMENDED	ADOPTED
Personal Services:	2013	2014	2014	2014
CUSTODIAL SUPERVISOR	1	1	1	1
LABORER I SEAS	1	1	1	1
MOTOR EQUIPMENT OPERATOR	1	1	1	1
	3	3	3	3

POSITION	POSITION	2013 BUDGET	2014 BUDGET	2014 BUDGET	2014 BUDGET
NUMBER	DESCRIPTION	AMENDED	REQUESTED	RECOMMENDED	ADOPTED
A-1620-21	DPW - GOVT CENTER				
1422	CUSTODIAL SUPERVISOR	\$61,853	\$61,853	\$61,853	\$61,853
1484	MOTOR EQUIPMENT OPERATOR	\$47,206	\$47,206	\$47,206	\$47,206
1858	LABORER I SEAS	\$3,300	\$3,400	\$3,400	\$3,400

DPW - LIBERTY CAMPUS

	AMENDED	REQUESTED	RECOMMENDED	ADOPTED
Personal Services:	2013	2014	2014	2014
BUILDING MAINTENANCE MECHANIC	2	2	2	2
CUSTODIAL WORKER	2	2	2	2
HOUSEKEEPING SUPERVISOR	1	1	1	1
LABORER I SEAS	1	1	1	1
	6	6	6	6

POSITION	POSITION	2013 BUDGET	2014 BUDGET	2014 BUDGET	2014 BUDGET
NUMBER	DESCRIPTION	AMENDED	REQUESTED	RECOMMENDED	ADOPTED
A-1620-22	DPW - LIBERTY CAMPUS				
1447	BUILDING MAINTENANCE MECHANIC	\$49,731	\$49,731	\$49,731	\$49,731
1494	CUSTODIAL WORKER	\$36,384	\$36,384	\$36,384	\$36,384
1508	HOUSEKEEPING SUPERVISOR	\$61,853	\$61,853	\$61,853	\$61,853
1511	CUSTODIAL WORKER	\$36,384	\$36,384	\$36,384	\$36,384
1541	BUILDING MAINTENANCE MECHANIC	\$49,731	\$49,731	\$49,731	\$49,731
1864	LABORER I SEAS	\$4,960	\$3,000	\$3,000	\$3,000

DPW - MISC LOCATIONS

Personal Services:	AMENDED 2013	REQUESTED 2014	RECOMMENDED 2014	ADOPTED 2014
BUILDING MAINTENANCE MECHANIC	2	2	2	2
CARPENTER	1	1	1	1
ELECTRICIAN	1	1	1	1
ELECTRONIC TECHNICIAN	1	1	1	1
FACILITIES BRIDGE SUPERINTENDE	1	1	1	1
LABORER I SEAS	1	1	1	1
MAINTENANCE ASST	4	4	4	4
STUDENT WORKER SEAS	1	1	1	1
	12	12	12	12

POSITION	POSITION	2013 BUDGET	2014 BUDGET	2014 BUDGET	2014 BUDGET
NUMBER	DESCRIPTION	AMENDED	REQUESTED	RECOMMENDED	ADOPTED
A-1620-23	DPW - MISC LOCATIONS				
1365	MAINTENANCE ASST	\$47,206	\$47,206	\$47,206	\$47,206
1425	ELECTRICIAN	\$53,891	\$53,891	\$53,891	\$53,891
1443	FACILITIES BRIDGE SUPERINTENDE	\$76,076	\$76,076	\$76,076	\$76,076
1471	BUILDING MAINTENANCE MECHANIC	\$49,731	\$49,731	\$49,731	\$49,731
1483	MAINTENANCE ASST	\$47,206	\$47,206	\$47,206	\$47,206
1514	ELECTRONIC TECHNICIAN	\$53,891	\$53,891	\$53,891	\$53,891
1531	MAINTENANCE ASST	\$47,206	\$47,206	\$47,206	\$47,206
1561	MAINTENANCE ASST	\$47,206	\$47,206	\$47,206	\$47,206
1576	CARPENTER	\$49,731	\$49,731	\$49,731	\$49,731
1941	LABORER I SEAS	\$7,700	\$2,900	\$2,900	\$2,900
2000	STUDENT WORKER SEAS	\$2,900	\$2,900	\$2,900	\$2,900
2211	BUILDING MAINTENANCE MECHANIC	\$49,731	\$49,731	\$49,731	\$49.731

DPW - ADULT CARE CENTER

	AMENDED	REQUESTED	RECOMMENDED	ADOPTED
Personal Services:	2013	2014	2014	2014
ASST HOUSEKEEPING SUPERVISOR	1	1	1	1
CUSTODIAL WORKER	11	11	11	11
MAINTENANCE ASST	1	1	1	1
	13	13	13	13

POSITION	POSITION	2013 BUDGET	2014 BUDGET	2014 BUDGET	2014 BUDGET
NUMBER	DESCRIPTION	AMENDED	REQUESTED	RECOMMENDED	ADOPTED
A-1620-24	DPW - ADULT CARE CENTER				
1416	CUSTODIAL WORKER	\$36,384	\$36,384	\$36,384	\$36,384
1504	CUSTODIAL WORKER	\$36,384	\$36,384	\$36,384	\$36,384
1507	CUSTODIAL WORKER	\$36,384	\$36,384	\$36,384	\$36,384
1522	CUSTODIAL WORKER	\$36,384	\$36,384	\$36,384	\$36,384
1534	CUSTODIAL WORKER	\$36,384	\$36,384	\$36,384	\$36,384
1567	ASST HOUSEKEEPING SUPERVISOR	\$55,236	\$55,236	\$55,236	\$55,236
1570	CUSTODIAL WORKER	\$36,384	\$36,384	\$36,384	\$36,384
1574	CUSTODIAL WORKER	\$36,384	\$36,384	\$36,384	\$36,384
1578	CUSTODIAL WORKER	\$36,384	\$36,384	\$36,384	\$36,384
1586	MAINTENANCE ASST	\$47,206	\$47,206	\$47,206	\$47,206
1695	CUSTODIAL WORKER	\$36,384	\$36,384	\$36,384	\$36,384
2790	CUSTODIAL WORKER	\$36,384	\$36,384	\$36,384	\$36,384
2823	CUSTODIAL WORKER	\$36,384	\$36,384	\$36,384	\$36,384

DPW - COURT HOUSE

Personal Servi	ices:	AMENDED 2013	REQUESTED 2014	RECOMMENDED 2014	ADOPTED 2014
CUSTODIA	AL WORKER	2	2	2	2
		2	2	2	2
2014 BUDGET SALARI	ES BY DEPARTMENT				
POSITION	POSITION	2013 BUDGET	2014 BUDGET	2014 BUDGET	2014 BUDGET

POSITION	POSITION	2013 BUDGET	2014 BUDGET	2014 BUDGET	2014 BUDGET
NUMBER	DESCRIPTION	AMENDED	REQUESTED	RECOMMENDED	ADOPTED
A-1620-25	DPW - COURT HOUSE				
1505	CUSTODIAL WORKER	\$36,384	\$36,384	\$36,384	\$36,384
2145	CUSTODIAL WORKER	\$36,384	\$36,384	\$36,384	\$36,384

DPW - SHERIFF - JAIL

	Personal Services: BUILDING MAINTENANCE MECHANIC	AMENDED 2013 1	REQUESTED 2014 1	RECOMMENDED 2014 1	ADOPTED 2014 1
		1	1	1	1
2014 BUDG	GET SALARIES BY DEPARTMENT				
POSITION NUMBER		2013 BUDGET AMENDED	2014 BUDGET REQUESTED	2014 BUDGET RECOMMENDED	2014 BUDGET ADOPTED
A-1620-27 1968	DPW - SHERIFF - JAIL BUILDING MAINTENANCE MECHANIC	\$49,731	\$49,731	\$49,731	\$49,731

Account Number	Description	2013 AMENDED BUDGET	2014 DEPARTMENT REQUEST	2014 RECOMMENDED	2014 ADOPTED
Department : A-1620 Budgetary Appropria	-19 - BUILDINGS - DPW - STORM STATIONS tions				
21.2102	BUILDINGS AND BUILDING IMPRVMTS	\$0	\$15,000	\$0	\$0
Total: Equipment		\$0	\$15,000	\$0	\$0
44.4401	ELECTRIC	\$7,750	\$7,750	\$7,750	\$7,750
44.4402	FUEL OIL	\$10,000	\$7,800	\$7,800	\$7,800
44.4407	UTILITY OTHER	\$1,175	\$1,000	\$1,000	\$1,000
45.4501	SPEC DEPT SUPPLY MISC/OTHER	\$400	\$450	\$450	\$450
45.4505	BLDG/PROP MAINTENANCE	\$46	\$75	\$75	\$75
45.4524	LUMBER	\$0	\$0	\$0	\$0
45.4526	PAINT	\$0	\$100	\$100	\$100
45.4527	MISC STONE	\$75	\$0	\$0	\$0
45.4530	HARDWARE/MISC SUPPLY	\$0	\$0	\$0	\$0
45.4540	PARTS/FLUIDS/FILTERS	\$174	\$300	\$300	\$300
45.4541	SM EQUIP TOOLS APPLNCS, SM ELECT	\$150	\$200	\$200	\$200
45.4548	ELECTRICAL/PLUMBING	\$0	\$0	\$0	\$0
47.4717	BLDG/PROP/EQUIP REPAIRS&MAINTNCE	\$575	\$1,000	\$750	\$750
47.4720	LABORATORY/XRAY EXPENSE	\$0	\$50	\$50	\$50
Total: Contract Service	ces	\$20,345	\$18,725	\$18,475	\$18,475
	Total Budgetary Appropriations for A-1620-19 COUNTY SHARE	\$20,345 \$20,345	\$33,725 \$33,725	\$18,475 \$18,475	\$18,475 \$18,475

Account Number	Description	2013 AMENDED BUDGET	2014 DEPARTMENT REQUEST	2014 RECOMMENDED	2014 ADOPTED
Department : A-1620 Budgetary Appropria)-197 - BUILDINGS - DPW - BUS GARAGE tions				
44.4401	ELECTRIC	\$3,000	\$3,000	\$3,000	\$3,000
44.4404	PROPANE	\$10,860	\$7,000	\$7,000	\$7,000
45.4505	BLDG/PROP MAINTENANCE	\$150	\$150	\$50	\$50
45.4530	HARDWARE/MISC SUPPLY	\$0	\$0	\$0	\$0
45.4548	ELECTRICAL/PLUMBING	\$0	\$0	\$0	\$0
47.4717	BLDG/PROP/EQUIP REPAIRS&MAINTNCE	\$853	\$1,000	\$1,000	\$1,000
47.4720	LABORATORY/XRAY EXPENSE	\$300	\$300	\$300	\$300
47.4730	JANITORIAL EXPENSE	\$85	\$0	\$0	\$0
47.4732	BLDG/PROP ELECTRONIC MONITORING	\$312	\$350	\$350	\$350
47.4779	BLDG/PROP MAINTNCE SERVICES	\$0	\$0	\$0	\$0
Total: Contract Servi	ces Total Budgetary Appropriations for A-1620-197 COUNTY SHARE	\$15,560 \$15,560 \$15,560	\$11,800 \$11,800 \$11,800	\$11,700 \$11,700 \$11,700	\$11,700 \$11,700 \$11,700

Account Number	Description	2013 AMENDED BUDGET	2014 DEPARTMENT REQUEST	2014 RECOMMENDED	2014 ADOPTED
Department : A-1620-2 Budgetary Appropriation	0 - BUILDINGS - DPW- RADIO TOWERS ons				
44.4401	ELECTRIC	\$7,435	\$7,500	\$7,250	\$7,250
44.4404	PROPANE	\$115	\$100	\$100	\$100
45.4530	HARDWARE/MISC SUPPLY	\$0	\$0	\$0	\$0
45.4548	ELECTRICAL/PLUMBING	\$0	\$0	\$0	\$0
47.4701	RENTALS	\$7,350	\$11,015	\$11,015	\$11,015
47.4717	BLDG/PROP/EQUIP REPAIRS&MAINTNCE	\$1,550	\$0	\$0	\$0
47.4779	BLDG/PROP MAINTNCE SERVICES	\$0	\$500	\$500	\$500
Total: Contract Service	s Total Budgetary Appropriations for A-1620-20 COUNTY SHARE	\$16,450 \$16,450 \$16,450	\$19,115 \$19,115 \$19,115	\$18,865 \$18,865 \$18,865	\$18,865 \$18,865 \$18,865

Account Number	Description	2013 AMENDED BUDGET	2014 DEPARTMENT REQUEST	2014 RECOMMENDED	2014 ADOPTED
	0-21 - BUILDINGS - DPW - GOVT CENTER			RECOMMENDED	
Budgetary Appropria					
10.1011	REGULAR PAY	\$144,224	\$112,459	\$113,959	\$113,959
10.1012	OVERTIME PAY	\$4,200	\$1,000	\$1,000	\$1,000
10.1013	LONGEVITY	\$3,695	\$6,980	\$6,980	\$6,980
Total: Personal Servi	ices	\$152,119	\$120,439	\$121,939	\$121,939
21.2101	LAND/LAND IMPROVEMENTS	\$0	\$0	\$0	\$0
21.2102	BUILDINGS AND BUILDING IMPRVMTS	\$0	\$0	\$0	\$0
Total: Equipment		\$0	\$0	\$0	\$0
40.4015	PROPERTY MAINTENANCE	\$92,335	\$92,990	\$92,990	\$92,990
42.4203	OFFICE SUPPLIES	\$39	\$50	\$50	\$50
44.4401	ELECTRIC	\$210,000	\$200,000	\$200,000	\$200,000
44.4402	FUEL OIL	\$121,775	\$125,000	\$120,000	\$120,000
44.4407	UTILITY OTHER	\$26,250	\$27,500	\$27,500	\$27,500
45.4505	BLDG/PROP MAINTENANCE	\$16,907	\$18,000	\$16,000	\$16,000
45.4524	LUMBER	\$0	\$0	\$0	\$0
45.4526	PAINT	\$500	\$500	\$500	\$500
45.4527	MISC STONE	\$300	\$250	\$250	\$250
45.4530	HARDWARE/MISC SUPPLY	\$265	\$0	\$0	\$0
45.4532	SEED/MULCH ETC	\$500	\$500	\$500	\$500
45.4535	SALT BAG/BULK	\$0	\$0	\$0	\$0
45.4540	PARTS/FLUIDS/FILTERS	\$0	\$0	\$0	\$0
45.4541	SM EQUIP TOOLS APPLNCS, SM ELECT	\$500	\$500	\$500	\$500
45.4546	BULK ROAD AND BAG SALT	\$3,000	\$2,250	\$2,250	\$2,250
45.4548	ELECTRICAL/PLUMBING	\$0	\$0	\$0	\$0
45.4549	SAFETY	\$500	\$500	\$500	\$500
46.4603	EMPL UNIFORM ALLOWANCE	\$600	\$600	\$600	\$600
46.4611	EMPL SAFETY/PHYSICAL EXAMS	\$300	\$300	\$300	\$300
47.4701	RENTALS	\$200	\$250	\$250	\$250
47.4702	EQUIP SERVICE/REPAIRS	\$0	\$0	\$0	\$0
47.4710	DEPT MISC/OTHER	\$750	\$500	\$500	\$500
47.4717	BLDG/PROP/EQUIP REPAIRS&MAINTNCE	\$33,510	\$18,000	\$18,000	\$18,000
47.4730	JANITORIAL EXPENSE	\$2,080	\$2,100	\$2,100	\$2,100
47.4732	BLDG/PROP ELECTRONIC MONITORING	\$840	\$600	\$600	\$600
47.4766	CLEAN UP/BEAUTIFICATION	\$400	\$400	\$400	\$400
47.4779	BLDG/PROP MAINTNCE SERVICES	\$0	\$0	\$0	\$0
Total: Contract Servi	ces	\$511,551	\$490,790	\$483,790	\$483,790
80.8001	FICA AND MEDICARE	\$11,720	\$9,282	\$9,489	\$9,489
80.8002	HLTH INSUR ACTIVE EMPLOYEE	\$28,127	\$21,520	\$21,358	\$20,941
80.8004	HLTH INSUR OPT OUT	\$1,500	\$1,500	\$1,500	\$1,500
80.8005	RETIREMENT	\$21,113	\$16,777	\$18,657	\$18,657
80.8006	WORKERS COMPENSATION	\$7,338	\$5,992	\$5,811	\$5,811
80.8007	DISABILITY	\$252	\$0	\$0	\$0
80.8009	EMPL BENFTS OTHER	\$0	\$339	\$339	\$339
Total: Employee Ben		\$70,050	\$55,410	\$57, 1 54	\$56,737
	Total Budgetary Appropriations for A-1620-21	\$733,720	\$666,639	\$662,883	\$662,466
	COUNTY SHARE	\$733,720	\$666,639	\$662,883	\$662,466

Account Number	Description	2013 AMENDED BUDGET	2014 DEPARTMENT REQUEST	2014 RECOMMENDED	2014 ADOPTED
	-22 - BUILDINGS - DPW - LIBERTY CAMPUS			KECOTITENDED	
Budgetary Appropriat	tions				
10.1011	REGULAR PAY	\$234,083	\$237,083	\$240,833	\$240,833
10.1012	OVERTIME PAY	\$2,500	\$0	\$0	\$0
10.1013	LONGEVITY	\$11,890	\$13,285	\$13,285	\$13,285
Total: Personal Servi	ces	\$248,473	\$250,368	\$254,118	\$254,118
21.2101	LAND/LAND IMPROVEMENTS	\$0	\$0	\$0	\$0
21.2102	BUILDINGS AND BUILDING IMPRVMTS	\$0	\$25,000	\$0	\$0
Total: Equipment		\$0	\$25,000	\$0	\$0
40.4015	PROPERTY MAINTENANCE	\$33,200	\$36,200	\$35,200	\$35,200
42.4203	OFFICE SUPPLIES	\$281	\$75	\$75	\$75
43.4301	SUPPLIES	\$40	\$40	\$40	\$40
44.4401	ELECTRIC	\$150,000	\$145,000	\$145,000	\$145,000
44.4402	FUEL OIL	\$68,000	\$53,000	\$53,000	\$53,000
44.4404	PROPANE	\$3,630	\$2,400	\$2,400	\$2,400
44.4406	WIRELESS COMMUNICATIONS	\$450	\$450	\$450	\$450
45.4501	SPEC DEPT SUPPLY MISC/OTHER	\$25	\$50	\$50	\$50
45.4505	BLDG/PROP MAINTENANCE	\$42,000	\$45,000	\$42,000	\$42,000
45.4520	TRUE/LEVELING PATCH	\$0	\$1,000	\$1,000	\$1,000
45.4524	LUMBER	\$0	\$0	\$0	\$0
45.4526	PAINT	\$500	\$750	\$750	\$750
45.4527	MISC STONE	\$100	\$100	\$100	\$100
45.4530	HARDWARE/MISC SUPPLY	\$0	\$0	\$0	\$0
45.4532	SEED/MULCH ETC	\$500	\$500	\$500	\$500
45.4540	PARTS/FLUIDS/FILTERS	\$750	\$750	\$750	\$750
45.4541	SM EQUIP TOOLS APPLNCS, SM ELECT	\$1,700	\$1,000	\$1,000	\$1,000
45.4542	WELDING	\$50	\$50	\$50	\$50
45.4548	ELECTRICAL/PLUMBING	\$0	\$0	\$0	\$0
45.4549	SAFETY	\$300	\$200	\$200	\$200
46.4602	EMPL MEAL ALLOWANCE	\$0	\$0	\$0	\$0
46.4603	EMPL UNIFORM ALLOWANCE	\$1,800	\$1,600	\$1,600	\$1,600
46.4611	EMPL SAFETY/PHYSICAL EXAMS	\$250	\$0	\$0	\$0
47.4702	EQUIP SERVICE/REPAIRS	\$0	\$0	\$0	\$0
47.4710	DEPT MISC/OTHER	\$500	\$0	\$0	\$0
47.4717	BLDG/PROP/EQUIP REPAIRS&MAINTNCE	\$17,810	\$21,000	\$19,000	\$19,000
47.4720	LABORATORY/XRAY EXPENSE	\$750	\$0	\$0	\$0
47.4730	JANITORIAL EXPENSE	\$550	\$550	\$550	\$550
47.4732	BLDG/PROP ELECTRONIC MONITORING	\$276	\$300	\$300	\$300
47.4766	CLEAN UP/BEAUTIFICATION	\$100	\$100	\$100	\$100
47.4767	NYS/US REGLTRY FEES/FINES/ASSESS	\$300	\$0	\$0	\$0
47.4779	BLDG/PROP MAINTNCE SERVICES	\$0	\$0	\$0	\$0
Total: Contract Service		\$323,862	\$310,115	\$304,115	\$304,115
80.8001	FICA AND MEDICARE	\$18,894	\$19,230	\$19,562	\$19,562
80.8002	HLTH INSUR ACTIVE EMPLOYEE	\$89,992	\$90,398	\$91,693	\$89,767
80.8005	RETIREMENT	\$34,374	\$35,192	\$38,880	\$38,880
80.8006	WORKERS COMPENSATION	\$11,867	\$12,568	\$12,188	\$12,188
80.8007	DISABILITY	\$420	\$678	\$678	\$678
Total: Employee Bene	efits	\$155,547	\$158,066	\$163,001	\$161,075
	Total Budgetary Appropriations for A-1620-22	\$727,882	\$743,549	\$721,234	\$719,308
Budgetary Revenues				• •	
R1289.R247	GEN GOV DEPT INCOME - MISC FEE/REIMBURSMNT	\$0	\$0	\$0	\$0
	Revenue	\$0	\$0	\$0	\$0

Account Number	Description	2013 AMENDED BUDGET	2014 DEPARTMENT REQUEST	2014 RECOMMENDED	2014 ADOPTED
Department : A-1620-2	2 - BUILDINGS - DPW - LIBERTY CAMPUS				
	Total Budgetary Revenues for A-1620-22	\$0	\$0	\$0	\$0
	COUNTY SHARE	\$727,882	\$743,549	\$721,234	\$719,308

ccount Number	Description	2013 AMENDED BUDGET	2014 DEPARTMENT REQUEST	2014 RECOMMENDED	2014 ADOPTED
	-23 - BUILDINGS - DPW - MISC LOCATIONS tions				
0.1011	REGULAR PAY	\$521,875	\$527,675	\$535,175	\$535,175
0.1012	OVERTIME PAY	\$9,500	\$5,000	\$5,000	\$5,000
0.1013	LONGEVITY	\$31,195	\$27,475	\$27,475	\$27,475
0.1014	SHIFT DIFFERENTIAL PAY	\$0	\$0	\$0	\$0
otal: Personal Servic		\$562,5 70	\$560, 1 50	\$567,650	\$567,650
1.2101	LAND/LAND IMPROVEMENTS	\$0	\$25,000	\$0	\$0
1.2102	BUILDINGS AND BUILDING IMPRVMTS	\$0	\$0	\$0	\$0
otal: Equipment		\$0	\$25,000	\$0	\$0
2.4203	OFFICE SUPPLIES	\$759	\$425	\$425	\$425
2.4206	PUBLICATIONS	\$200	\$200	\$200	\$200
3.4301	SUPPLIES	\$75	\$75	\$75	\$75
4.4401	ELECTRIC	\$39,500	\$38,000	\$38,000	\$38,000
4.4404	PROPANE	\$61,575	\$47,500	\$47,500	\$47,500
4.4406	WIRELESS COMMUNICATIONS	\$420	\$425	\$425	\$425
4.4407	UTILITY OTHER	\$2,235	\$1,600	\$1,600	\$1,600
5.4501	SPEC DEPT SUPPLY MISC/OTHER	\$500	\$500	\$500	\$500
5.4505	BLDG/PROP MAINTENANCE	\$7,075	\$3,500	\$3,500	\$3,500
5.4520	TRUE/LEVELING PATCH	\$0	\$0	\$0	\$0
5.4524	LUMBER	\$0	\$0	\$0	\$0
5.4526	PAINT	\$1,225	\$0	\$0	\$0
5.4529	CONCRETE	\$0	\$0	\$0	\$0
5.4530	HARDWARE/MISC SUPPLY	\$0	\$0	\$0 \$0	\$0
5.4532	SEED/MULCH ETC	\$100	\$600	\$600	\$600
5.4540	PARTS/FLUIDS/FILTERS	\$1,500	\$500	\$500 \$500	\$500 \$500
5.4541	SM EQUIP TOOLS APPLNCS, SM ELECT	\$4,750	\$2,000	\$2,000	\$2,000
5.4542	WELDING	\$600	\$250	\$2,000 \$250	\$250
5.4548	ELECTRICAL/PLUMBING	\$65	\$0	\$230 \$0	\$0
5.4549	SAFETY	\$2,100	\$5,000		\$3,000
6.4602	EMPL MEAL ALLOWANCE	\$200	\$100	\$3,000 \$100	\$100
6.4603	EMPL UNIFORM ALLOWANCE	\$4,900	\$3,100		\$3,100
6.4604	REAL ESTATE TAXES	\$50	\$50	\$3,100	\$5,100
6.4611	EMPL SAFETY/PHYSICAL EXAMS	\$800	\$750 \$750	\$50 ¢750	\$750 \$750
7.4702		\$0		\$750	
7.4702	EQUIP SERVICE/REPAIRS DUES	\$100	\$1,000 \$100	\$1,000	\$1,000 \$100
				\$100	\$100 \$500
7.4710	DEPT MISC/OTHER EQUIP CALIBRATION	\$600	\$600	\$500	
7.4712	-	\$400	\$400	\$400	\$400
7.4717	BLDG/PROP/EQUIP REPAIRS&MAINTNCE	\$35,725	\$17,500	\$13,500	\$13,500
7.4720	LABORATORY/XRAY EXPENSE	\$1,300	\$1,000	\$1,000	\$1,000
7.4730	JANITORIAL EXPENSE	\$1,508	\$1,525	\$1,525	\$1,525
7.4732	BLDG/PROP ELECTRONIC MONITORING	\$1,200	\$1,200	\$1,200	\$1,200
7.4766	CLEAN UP/BEAUTIFICATION	\$500	\$500	\$500	\$500
7.4779	BLDG/PROP MAINTNCE SERVICES	\$0	\$0	\$0	\$0
otal: Contract Servic 0.8001	res FICA AND MEDICARE	\$169,962 \$39,394	\$128,400 \$42,739	\$122,300 \$43,777	\$122,300 \$43,777
0.8002	HLTH INSUR ACTIVE EMPLOYEE	\$160,534	\$175,494		\$170,604
0.8002	HLTH INSUR ACTIVE EMPLOTEE HLTH INSUR OPT OUT		\$1,500	\$174,157 #1 500	
		\$1,500 ¢76,933		\$1,500	\$1,500 #86,850
0.8005	RETIREMENT WORKERS COMPENSATION	\$76,922 #26,816	\$78,004	\$86,850	\$86,850
					\$28,383
					\$1,356 \$332,470
0.8006 0.8007 otal: Employee Bene	WORKERS COMPENSATION DISABILITY		\$26,816 \$840 \$306,006	\$26,816 \$27,859 \$840 \$1,356	\$26,816 \$27,859 \$28,383 \$840 \$1,356 \$1,356

Account Number	Description	2013 AMENDED BUDGET	2014 DEPARTMENT REQUEST	2014 RECOMMENDED	2014 ADOPTED
Department : A-1620-	23 - BUILDINGS - DPW - MISC LOCATIONS Total Budgetary Appropriations for A-1620-23	\$1,038,538	\$1,040,502	\$1,025,973	\$1,022,420
Budgetary Revenues					
R1289.R247	GEN GOV DEPT INCOME - MISC FEE/REIMBURSMNT	\$(338)	\$(338)	\$(338)	\$(338)
R1710.R247	PUBLIC WORKS CHARGE - MISC FEE/REIMBURSMNT	\$(3,711,614)	\$(3,713,970)	\$(3,713,970)	\$(3,713,970)
R2410.R115	RENTAL OF PROPERTY - BUILDINGS	\$(7,800)	\$(7,800)	\$(7,800)	\$(7,800)
Total: Departmental R	evenue	\$(3,719,752)	\$(3,722,108)	\$(3,722,108)	\$(3,722,108)
	Total Budgetary Revenues for A-1620-23 COUNTY SHARE	\$(3,719,752) \$(2,681,214)	\$(3,722,108) \$(2,681,606)	\$(3,722,108) \$(2,696,135)	\$(3,722,108) \$(2,699,688)

Account Number	Description	2013 AMENDED BUDGET	2014 DEPARTMENT REQUEST	2014 RECOMMENDED	2014 ADOPTED
	0-24 - BUILDINGS - DPW - ADULT CARE CENTER	ANEROED DODGET	DEL ARTHERT REGUEST	RECOMMENDED	ADOFIED
Budgetary Appropria					
10.1011	REGULAR PAY	\$501,622	\$502,666	\$512,416	\$512,416
10.1012	OVERTIME PAY	\$17,828	\$7,500	\$7,500	\$7,500
10.1013	LONGEVITY	\$24,940	\$27,245	\$27,245	\$27,245
Total: Personal Serv	ices	\$544,390	\$537,411	\$547,161	\$547,161
21.2102	BUILDINGS AND BUILDING IMPRVMTS	\$2,400	\$35,000	\$35,000	\$35,000
Total: Equipment		\$2,400	\$35,000	\$35,000	\$35,000
40.4015	PROPERTY MAINTENANCE	\$3,840	\$4,200	\$4,200	\$4,200
42.4203	OFFICE SUPPLIES	\$100	\$100	\$100	\$100
44.4401	ELECTRIC	\$225,960	\$230,000	\$225,000	\$225,000
44.4404	PROPANE	\$50,000	\$50,400	\$45,400	\$45,400
44.4407	UTILITY OTHER	\$300	\$300	\$300	\$300
45.4501	SPEC DEPT SUPPLY MISC/OTHER	\$100	\$100	\$100	\$100
45.4505	BLDG/PROP MAINTENANCE	\$16,950	\$15,000	\$15,000	\$15,000
45.4524	LUMBER	\$0	\$0	\$0	\$0
45.4526	PAINT	\$1,650	\$750	\$750	\$750
45.4530	HARDWARE/MISC SUPPLY	\$0	\$0	\$0	\$0
45.4540	PARTS/FLUIDS/FILTERS	\$6,488	\$7,500	\$7,500	\$7,500
45.4541	SM EQUIP TOOLS APPLNCS, SM ELECT	\$3,950	\$750	\$750	\$750
45.4548	ELECTRICAL/PLUMBING	\$550	\$0	\$0	\$0
45.4549	SAFETY	\$2,550	\$1,200	\$1,200	\$1,200
46.4602	EMPL MEAL ALLOWANCE	\$0	\$0	\$0	\$0
46.4603	EMPL UNIFORM ALLOWANCE	\$6,900	\$6,325	\$6,325	\$6,325
46.4604	REAL ESTATE TAXES	\$148,900	\$150,000	\$150,000	\$150,000
46.4611	EMPL SAFETY/PHYSICAL EXAMS	\$250	\$250	\$250	\$250
47.4702	EQUIP SERVICE/REPAIRS	\$0	\$1,000	\$1,000	\$1,000
47.4717	BLDG/PROP/EQUIP REPAIRS&MAINTNCE	\$67,601	\$65,000	\$40,000	\$40,000
47.4730	JANITORIAL EXPENSE	\$2,280	\$2,200	\$2,200	\$2,200
47.4732	BLDG/PROP ELECTRONIC MONITORING	\$9,950	\$11,100	\$11,100	\$11,100
47.4779	BLDG/PROP MAINTNCE SERVICES	\$0	\$0	\$0	\$0
Total: Contract Servi	ices	\$548,319	\$546,175	\$511,175	\$511,175
80.8001	FICA AND MEDICARE	\$44,109	\$40,852	\$42,456	\$42,456
80.8002	HLTH INSUR ACTIVE EMPLOYEE	\$160,221	\$180,480	\$180,690	\$177,077
80.8004	HLTH INSUR OPT OUT	\$1,500	\$1,500	\$1,500	\$1,500
80.8005	RETIREMENT	\$73,650	\$74,552	\$83,716	\$83,716
80.8006	WORKERS COMPENSATION	\$25,933	\$26,626	\$27,358	\$27,358
80.8007	DISABILITY	\$1,092	\$1,469	\$1,469	\$1,469
Total: Employee Ben	nefits	\$306,505	\$325,479	\$337,189	\$333,576
	Total Budgetary Appropriations for A-1620-24	\$1,401,614	\$1,444,065	\$1,430,525	\$1,426,912
	COUNTY SHARE	\$1,401,614	\$1,444,065	\$1,430,525	\$1,426,912

A account November	Description	2013 AMENDED BUDGET	2014 DEPARTMENT REQUEST	2014	2014
Account Number	Description	AMENDED BUDGET	DEPARTMENT REQUEST	RECOMMENDED	ADOPTED
Department : A-1620 Budgetary Appropria	D-25 - BUILDINGS - DPW - COURT HOUSE Itions				
10.1011	REGULAR PAY	\$72,768	\$72,768	\$74,268	\$74,268
10.1012	OVERTIME PAY	\$1,650	\$500	\$500	\$500
10.1013	LONGEVITY	\$4,640	\$8,510	\$8,510	\$8,510
Total: Personal Services		\$79,058	\$81,778	\$83,278	\$83,278
40.4015	PROPERTY MAINTENANCE	\$4,930	\$5,460	\$4,460	\$4,460
42.4203	OFFICE SUPPLIES	\$5	\$0	\$0	\$0
44.4401	ELECTRIC	\$48,000	\$48,000	\$48,000	\$48,000
44.4402	FUEL OIL	\$25,360	\$21,000	\$21,000	\$21,000
44.4407	UTILITY OTHER	\$4,100	\$4,100	\$4,100	\$4,100
45.4505	BLDG/PROP MAINTENANCE	\$4,750	\$4,800	\$4,800	\$4,800
45.4524	LUMBER	\$0	\$0	\$0	\$0
45.4526	PAINT	\$245	\$250	\$250	\$250
45.4530	HARDWARE/MISC SUPPLY	\$0	\$0	\$0	\$0
45.4535	SALT BAG/BULK	\$0	\$0	\$0	\$0
45.4540	PARTS/FLUIDS/FILTERS	\$650	\$500	\$500	\$500
45.4541	SM EQUIP TOOLS APPLNCS, SM ELECT	\$50	\$250	\$250	\$250
45.4546	BULK ROAD AND BAG SALT	\$800	\$800	\$800	\$800
45.4548	ELECTRICAL/PLUMBING	\$0	\$0	\$0	\$0
45.4549	SAFETY	\$1,150	\$1,000	\$750	\$750
46.4603	EMPL UNIFORM ALLOWANCE	\$400	\$400	\$400	\$400
47.4702	EQUIP SERVICE/REPAIRS	\$0	\$0	\$0	\$0
47.4710	DEPT MISC/OTHER	\$300	\$300	\$150	\$150
47.4717	BLDG/PROP/EQUIP REPAIRS&MAINTNCE	\$13,199	\$15,500	\$10,500	\$10,500
47.4730	JANITORIAL EXPENSE	\$1,040	\$1,100	\$1,100	\$1,100
47.4732	BLDG/PROP ELECTRONIC MONITORING	\$300	\$300	\$300	\$300
47.4767	NYS/US REGLTRY FEES/FINES/ASSESS	\$500	\$0	\$0	\$0
47.4779	BLDG/PROP MAINTNCE SERVICES	\$0	\$0	\$0	\$0
Total: Contract Services		\$105,779	\$103,760	\$97,360	\$97,360
80.8001	FICA AND MEDICARE	\$6,297	\$6,248	\$6,401	\$6,401
80.8002	HLTH INSUR ACTIVE EMPLOYEE	\$40,591	\$42,412	\$42,089	\$41,254
80.8005	RETIREMENT	\$11,317	\$11,435	\$12,742	\$12,742
80.8006	WORKERS COMPENSATION	\$3,952	\$4,084	\$4,163	\$4,163
80.8007	DISABILITY	\$168	\$226	\$226	\$226
Total: Employee Ben	efits	\$62,325	\$64,405	\$65,621	\$64,786
	Total Budgetary Appropriations for A-1620-25	\$247,162	\$249,943	\$246,259	\$245,424
Budgetary Revenues					
R3021.R260	ST AID COURT FACILITY - OPERATION/MAINTENANCE	\$(212,641)	\$(220,000)	\$(220,000)	\$(220,000
Total: State Aid		\$(212,641)	\$(220,000)	\$(220,000)	\$(220,000
	Total Budgetary Revenues for A-1620-25	\$(212,641)	\$(220,000)	\$(220,000)	\$(220,000
	COUNTY SHARE	\$34,521	\$29,943	\$26,259	\$25,424

Account Number	Description	2013 AMENDED BUDGET	2014 DEPARTMENT REQUEST	2014 RECOMMENDED	2014 ADOPTED
Department : A-1620 Budgetary Appropriat	-26 - BUILDINGS - DPW - COMMUNITY SERVICES tions				
40.4015	PROPERTY MAINTENANCE	\$54,340	\$54,525	\$54,525	\$54,525
42.4203	OFFICE SUPPLIES	\$25	\$0	\$0	\$0
44.4402	FUEL OIL	\$43,460	\$36,800	\$32,800	\$32,800
44.4404	PROPANE	\$1,000	\$500	\$500	\$500
45.4505	BLDG/PROP MAINTENANCE	\$500	\$500	\$500	\$500
45.4524	LUMBER	\$0	\$0	\$0	\$0
45.4526	PAINT	\$375	\$400	\$400	\$400
45.4530	HARDWARE/MISC SUPPLY	\$0	\$0	\$0	\$0
45.4541	SM EQUIP TOOLS APPLNCS, SM ELECT	\$175	\$100	\$100	\$100
45.4548	ELECTRICAL/PLUMBING	\$(432)	\$0	\$0	\$0
45.4549	SAFETY	\$250	\$250	\$250	\$250
47.4702	EQUIP SERVICE/REPAIRS	\$0	\$0	\$0	\$0
47.4717	BLDG/PROP/EQUIP REPAIRS&MAINTNCE	\$6,075	\$6,300	\$5,300	\$5,300
47.4730	JANITORIAL EXPENSE	\$1,450	\$1,460	\$1,460	\$1,460
47.4732	BLDG/PROP ELECTRONIC MONITORING	\$300	\$300	\$300	\$300
47.4779	BLDG/PROP MAINTNCE SERVICES	\$0	\$0	\$0	\$0
otal: Contract Services		\$107,518	\$101,135	\$96,135	\$96,135
	Total Budgetary Appropriations for A-1620-26 COUNTY SHARE	\$107,518 \$107,518	\$101,135 \$101,135	\$96,135 \$96,135	\$96,135 \$96,135

Account Number	Description	2013 AMENDED BUDGET	2014 DEPARTMENT REQUEST	2014 RECOMMENDED	2014 ADOPTED
	D-27 - BUILDINGS - DPW - SHERIFF - JAIL	AMENDED BODGET	DEPARTMENT REQUEST	RECOMMENDED	ADOPTED
Budgetary Appropria					
10.1011	REGULAR PAY	\$49,731	\$49,731	\$50,481	\$50,481
10.1012	OVERTIME PAY	\$4,300	\$0	\$0	\$0
10.1013	LONGEVITY	\$3,145	\$3,330	\$3,330	\$3,330
Total: Personal Serv	ices	\$57,176	\$53,061	\$53,811	\$53,811
21.2103	MACHINERY/EQUIPMENT	\$5,500	\$0	\$0	\$0
Total: Equipment		\$5,500	\$0	\$0	\$0
40.4015	PROPERTY MAINTENANCE	\$2,090	\$2,200	\$2,200	\$2,200
44.4401	ELECTRIC	\$84,885	\$90,000	\$85,000	\$85,000
44.4402	FUEL OIL	\$90,360	\$72,000	\$72,000	\$72,000
44.4407	UTILITY OTHER	\$87,775	\$85,000	\$85,000	\$85,000
45.4505	BLDG/PROP MAINTENANCE	\$1,549	\$1,200	\$1,200	\$1,200
45.4524	LUMBER	\$0	\$0	\$0	\$0
45.4526	PAINT	\$250	\$250	\$250	\$250
45.4529	CONCRETE	\$0	\$0	\$0	\$0
45.4530	HARDWARE/MISC SUPPLY	\$0	\$0	\$0	\$0
45.4535	SALT BAG/BULK	\$0	\$0	\$0	\$0
45.4540	PARTS/FLUIDS/FILTERS	\$750	\$100	\$100	\$100
45.4541	SM EQUIP TOOLS APPLNCS, SM ELECT	\$1,750	\$250	\$250	\$250
45.4546	BULK ROAD AND BAG SALT	\$1,250	\$1,000	\$1,000	\$1,000
45.4548	ELECTRICAL/PLUMBING	\$334	\$0	\$0	\$0
45.4549	SAFETY	\$530	\$550	\$550	\$550
46.4602	EMPL MEAL ALLOWANCE	\$0	\$0	\$0	\$0
46.4603	EMPL UNIFORM ALLOWANCE	\$435	\$385	\$385	\$385
46.4611	EMPL SAFETY/PHYSICAL EXAMS	\$225	\$200	\$200	\$200
47.4710	DEPT MISC/OTHER	\$25	\$50	\$50	\$50
47.4717	BLDG/PROP/EQUIP REPAIRS&MAINTNCE	\$42,795	\$35,000	\$0	\$25,000
47.4730	JANITORIAL EXPENSE	\$1,000	\$1,000	\$1,000	\$1,000
47.4732	BLDG/PROP ELECTRONIC MONITORING	\$750	\$500	\$500	\$500
47.4766	CLEAN UP/BEAUTIFICATION	\$80	\$0	\$0	\$0
47.4779	BLDG/PROP MAINTNCE SERVICES	\$0	\$0	\$0	\$0
Total: Contract Servi	ces	\$316,833	\$289,685	\$249,685	\$274,685
80.8001	FICA AND MEDICARE	\$4,387	\$4,074	\$4,146	\$4,146
80.8002	HLTH INSUR ACTIVE EMPLOYEE	\$20,296	\$21,206	\$21,044	\$20,627
80.8005	RETIREMENT	\$7,387	\$7,457	\$8,233	\$8,233
80.8006	WORKERS COMPENSATION	\$2,600	\$2,663	\$2,690	\$2,690
80.8007	DISABILITY	\$84	\$113	\$113	\$113
Total: Employee Ben	efits	\$34,754	\$35,513	\$36,226	\$35,809
	Total Budgetary Appropriations for A-1620-27	\$414,263	\$378,259	\$339,722	\$364,305
	COUNTY SHARE	\$414,263	\$378,259	\$339,722	\$364,305

Account Number	Description	2013 AMENDED BUDGET	2014 DEPARTMENT REQUEST	2014 RECOMMENDED	2014 ADOPTED
Department : A-1620 Budgetary Appropria	-28 - BUILDINGS - DPW - SHERIFF - PATROL tions				
21.2102	BUILDINGS AND BUILDING IMPRVMTS	\$0	\$20,000	\$0	\$0
Total: Equipment		\$0	\$20,000	\$0	\$0
44.4402	FUEL OIL	\$11,000	\$11,500	\$11,500	\$11,500
44.4404	PROPANE	\$500	\$500	\$500	\$500
44.4407	UTILITY OTHER	\$350	\$500	\$500	\$500
45.4501	SPEC DEPT SUPPLY MISC/OTHER	\$1,680	\$0	\$0	\$0
45.4505	BLDG/PROP MAINTENANCE	\$50	\$50	\$50	\$50
45.4524	LUMBER	\$0	\$0	\$0	\$0
45.4526	PAINT	\$50	\$0	\$0	\$0
45.4530	HARDWARE/MISC SUPPLY	\$0	\$0	\$0	\$0
45.4548	ELECTRICAL/PLUMBING	\$0	\$0	\$0	\$0
47.4701	RENTALS	\$50	\$0	\$0	\$0
47.4710	DEPT MISC/OTHER	\$125	\$125	\$125	\$125
47.4717	BLDG/PROP/EQUIP REPAIRS&MAINTNCE	\$5,140	\$15,000	\$0	\$0
47.4730	JANITORIAL EXPENSE	\$500	\$500	\$500	\$500
47.4779	BLDG/PROP MAINTNCE SERVICES	\$0	\$0	\$0	\$0
Total: Contract Service	ces	\$19,445	\$28,175	\$13,175	\$13,175
	Total Budgetary Appropriations for A-1620-28	\$19,445	\$48,175	\$13,175	\$13,175
	COUNTY SHARE	\$19,445	\$48,175	\$13,175	\$13,175

A-5610 SC INTERNATIONAL AIRPORT

Mission Statement

The mission of the Sullivan County Airport is to provide safe and convenient general and commercial aviation access to the county.

	2013 Amended	2014 Adopted
Budgetary Appropriations		
Personal Services	\$183,442	\$194,524
Equipment	\$0	\$0
Contract Services	\$100,507	\$108,455
Employee Benefits	\$107,767	\$115,816
Interfund Transfer Debt Service	\$0	\$0
Total Budgetary Appropriations	\$391,716	\$418,795
Budgetary Revenues		
Departmental Revenue	\$81,700	\$67,300
Total Budgetary Revenues	\$81,700	\$67,300
County Share	\$310,016	\$351,495
Positions	6	6

A5610 PUBLIC WORKS - SULLIVAN COUNTY INTERNATIONAL AIRPORT

The Sullivan County International Airport Unit operates and maintains the Airport in conformance with the FAA Advisory Circulars, CFR Part 139 currently detailed in the Airport Certification Manual, the Airport Policy Manual, the Airport Security Plan, the FAA NYADO Sponsor's Guide and the FAA and NYSDOT Grant Assurances. They meet all requirements from the NYSDEC, National Weather Service (NWS), and Homeland Security, and provide weather observation data utilized by National Weather Service Binghamton office.

The Sullivan County International Airport receives outside funding for specific projects in the form of grants and programs from the Federal Government and the State. Funding formulas vary by program. It is a non-mandated department, however, as per resolution number 248-97, the County signed a Master Agreement with the FAA to operate the facility as an airport.

Program Areas and Services

Actual County Cost of Program/Activity 2012: \$479,652

<u>Service Provided by Program:</u> Provide Airport facility and services to local and transient, corporate and private aircraft as well as offering businesses and the public an access to Sullivan County through aviation.

<u>Population Served by Program:</u> Nationwide – businesses and general aviation traveling public utilize the airport for business and pleasure

SC INTERNATIONAL AIRPORT

SC INTERNATIONAL AIRPORT

	AMENDED	REQUESTED	RECOMMENDED	ADOPTED
Personal Services:	2013	2014	2014	2014
AIRPORT SUPERINTENDENT	1	1	1	1
LABORER I SEAS	2	2	2	2
WEATHER OBSERVER	2	2	2	2
WEATHER OBSERVER PT	1	1	1	1
	6	6	6	6

2014 BUDGET SALARIES BY DEPARTMENT

POSITION	POSITION	2013 BUDGET	2014 BUDGET	2014 BUDGET	2014 BUDGET
NUMBER	DESCRIPTION	AMENDED	REQUESTED	RECOMMENDED	ADOPTED
A-5610	SC INTERNATIONAL AIRPORT				
1349	WEATHER OBSERVER	\$52,138	\$52,138	\$52,138	\$52,138
1419	WEATHER OBSERVER	\$52,138	\$52,138	\$52,138	\$52,138
1540	WEATHER OBSERVER PT	\$10,000	\$8,740	\$8,740	\$8,740
1866	LABORER I SEAS	\$6,600	\$4,800	\$4,800	\$4,800
1947	LABORER I SEAS	\$2,900	\$3,000	\$3,000	\$3,000
2672	AIRPORT SUPERINTENDENT	\$62,848	\$62,848	\$62,848	\$62,848

Account Number	Description	2013 AMENDED BUDGET	2014 DEPARTMENT REQUEST	2014 RECOMMENDED	2014 ADOPTED
Department : A-5610 Budgetary Appropriat	- SC INTERNATIONAL AIRPORT				
10.1011	REGULAR PAY	\$175,302	\$183,664	\$185,914	\$185,914
10.1012	OVERTIME PAY	\$1,300	\$1,300	\$1,300	\$1,300
10.1013	LONGEVITY	\$5,740	\$6,210	\$6,210	\$6,210
10.1014	SHIFT DIFFERENTIAL PAY	\$1,100	\$1,100	\$1,100	\$1,100
Total: Personal Service		\$183,442	\$192,274	\$194,524	\$194,524
41.4102	LODGING	\$185	\$350	\$350	\$350
41.4103	MEALS	\$125	\$200	\$200	\$200
41.4104	MILEAGE/TOLLS	\$40	\$20	\$20	\$20
41.4105	REGISTRATION FEES	\$746	\$1,500	\$1,500	\$1,500
41.4106	REPAIRS/MAINTENANCE	\$0	\$15,000	\$15,000	\$15,000
41.4109	CO FLEET CHARGEBACK	\$477	\$0	\$0	\$0
42.4203	OFFICE SUPPLIES	\$149	\$100	\$100	\$100
42.4204	POSTAGE	\$5	\$30	\$30	\$30
43.4301	SUPPLIES	\$175	\$0	\$0	\$0
44.4401	ELECTRIC	\$30,000	\$32,000	\$31,000	\$31,000
44.4402	FUEL OIL	\$22,730	\$20,400	\$18,400	\$18,400
44.4404	PROPANE	\$3,000	\$3,000	\$3,000	\$3,000
44.4406	WIRELESS COMMUNICATIONS	\$400	\$400	\$400	\$400
44.4407	UTILITY OTHER	\$0	\$300	\$300	\$300
45.4501	SPEC DEPT SUPPLY MISC/OTHER	\$650	\$0	\$0	\$0
45.4502	GASOLINE	\$3,630	\$4,650	\$3,650	\$3,650
45.4505	BLDG/PROP MAINTENANCE	\$2,000	\$2,000	\$2,000	\$2,000
45.4526	PAINT	\$50	\$0	\$0	\$0
45.4530	HARDWARE/MISC SUPPLY	\$0	\$0	\$0	\$0
45.4535	SALT BAG/BULK	\$0	\$0	\$0	\$0
45.4537	DIESEL FUEL	\$4,925	\$1,500	\$1,500	\$1,500
45.4540	PARTS/FLUIDS/FILTERS	\$100	\$500	\$500	\$500
45.4541	SM EQUIP TOOLS APPLNCS, SM ELECT	\$1,450	\$225	\$225	\$225
45.4546	BULK ROAD AND BAG SALT	\$160	\$180	\$180	\$180
45.4548	ELECTRICAL/PLUMBING	\$0	\$0	\$0	\$0
45.4549	SAFETY	\$1,555	\$3,600		\$1,100
46.4603	EMPL UNIFORM ALLOWANCE	\$400	\$400	\$1,100 \$400	\$400
46.4604	REAL ESTATE TAXES	\$789	\$1,000		\$1,000
46.4611	EMPL SAFETY/PHYSICAL EXAMS	\$600	\$600	\$1,000	\$600
46.4612	EMPL TRAINING	\$300	\$300	\$600	\$300
47.4702	EQUIP SERVICE/REPAIRS	\$0	\$1,000	\$300	\$1,000
47.4702 47.4703	DUES	\$250	\$300	\$1,000	\$300
47.4703 47.4708	INSURANCE	\$230 \$14,658	\$12,000	\$300	\$12,000
47.4708 47.4710	DEPT MISC/OTHER			\$12,000	\$12,000 \$50
	EQUIP CALIBRATION	\$100	\$100	\$50	
47.4712		\$500	\$500	\$500	\$500
47.4717	BLDG/PROP/EQUIP REPAIRS&MAINTNCE	\$12,668	\$13,100	\$11,100	\$11,100
47.4720	LABORATORY/XRAY EXPENSE	\$800	\$850	\$850	\$850
47.4730 47.4767	JANITORIAL EXPENSE	\$720	\$800	\$800	\$800
47.4767 47.4770	NYS/US REGLTRY FEES/FINES/ASSESS BLDG/PROP MAINTNCE SERVICES	\$100	\$100	\$100	\$100
47.4779	•	\$0	\$0 ************************************	\$0	\$0
Total: Contract Servic 80.8001	res FICA AND MEDICARE	\$104,437 \$13,965	\$117,005 \$14,640	\$108,455	\$108,455
		\$13,965 #60,387	\$14,640	\$14,912	\$14,912
80.8002	HLTH INSUR ACTIVE EMPLOYEE	\$60,287	\$63,019	\$62,533	\$61,281
80.8005	RETIREMENT	\$24,183	\$26,792	\$29,665	\$29,665

Account Number	Description	2013 AMENDED BUDGET	2014 DEPARTMENT REQUEST	2014 RECOMMENDED	2014 ADOPTED
Department : A-5610 Budgetary Appropria) - SC INTERNATIONAL AIRPORT tions				
80.8007	DISABILITY	\$336	\$678	\$678	\$678
Total: Employee Ben	efits	\$107,767	\$114,698	\$117,068	\$115,816
90.9005	TRANSFERS CAPITAL PROJECT	\$0	\$164,000	\$0	\$0
Total: Interfund Tran	nsfer Debt Service	\$0	\$164,000	\$0	\$0
	Total Budgetary Appropriations for A-5610	\$395,646	\$587,977	\$420,047	\$418,795
Budgetary Revenues					
R1770.R150	AIRPORT FEE/RENTAL - CONCESSIONS	\$(15,400)	\$(2,000)	\$(2,000)	\$(2,000)
R1770.R247	AIRPORT FEE/RENTAL - MISC FEE/REIMBURSMNT	\$(66,300)	\$(65,300)	\$(65,300)	\$(65,300)
Total: Departmental	Revenue	\$(81,700)	\$(67,300)	\$(67,300)	\$(67,300)
	Total Budgetary Revenues for A-5610	\$(81,700)	\$(67,300)	\$(67,300)	\$(67,300)
	COUNTY SHARE	\$313,946	\$520,677	\$352,747	\$351,495

A-5680 TRANSPORTATION

Mission Statement

The Department of Transportation provides transport services to Sullivan County residents in need of such services. Contracts with County and other local agencies are in place for the County's direct provision of services to targeted groups of residents, while contracts with local companies such as Shortline/Coach USA are utilized to provide public transportation via fixed routes.

	2013 Amended	2014 Adopted
Budgetary Appropriations		
Personal Services	\$362,096	\$409,822
Equipment	\$145,000	\$0
Contract Services	\$306,895	\$305,682
Employee Benefits	\$156,834	\$166,670
Total Budgetary Appropriations	\$970,825	\$882,174
Budgetary Revenues		
Departmental Revenue	\$294,775	\$293,575
State Aid	\$56,750	\$36,500
Federal Aid	\$0	\$0
Total Budgetary Revenues	\$351,525	\$330,075
County Share	\$619,300	\$552,099
Positions	13	13

A5680 PUBLIC WORKS - TRANSPORTATION

The Public Works Transportation Department provides daily transportation for Veterans to Castle Point and Albany VA hospitals. It also provides in-county medical transportation to seniors through an agreement with the Office for the Aging, and assists with the nutrition program including delivery of homebound meals. A shopping bus service with 2 bus routes daily throughout the County and 2 shopping bus routes are open to the general public.

Transportation receives funding through the State Transportation Operating Assistance (STOA) program administered by NYSDOT. It is a non-mandated department.

Program Areas and Services

Actual County Cost of Program/Activity 2012: \$410,192

Service Provided by Program: Provides transportation to Office for the Aging, Veterans and general public.

.

<u>Population Served by Program:</u> All veterans in Sullivan County, Senior Citizens involved with the Office of the Aging programs and any members of the general public which may utilize the 2 open shopping bus routes

TRANSPORTATION

TRANSPORTATION

	AMENDED	REQUESTED	RECOMMENDED	ADOPTED
Personal Services:	2013	2014	2014	2014
BUS DRIVER	3	3	3	3
BUS DRIVER RPT	6	6	6	6
TRANSPORTATION SPECIALIST	1	1	1	1
VAN DRIVER	1	1	1	1
VAN DRIVER RPT	2	2	2	2
	13	13	13	13

2014 BUDGET SALARIES BY DEPARTMENT

POSITION	POSITION	2013 BUDGET	2014 BUDGET	2014 BUDGET	2014 BUDGET
NUMBER	DESCRIPTION	AMENDED	REQUESTED	RECOMMENDED	ADOPTED
A-5680	TRANSPORTATION				
88	VAN DRIVER	\$34,313	\$34,313	\$34,313	\$34,313
93	TRANSPORTATION SPECIALIST	\$38,857	\$38,857	\$38,857	\$38,857
391	BUS DRIVER	\$34,349	\$34,349	\$34,349	\$34,349
497	BUS DRIVER	\$32,203	\$32,203	\$32,203	\$32,203
1109	VAN DRIVER RPT	\$25,339	\$25,437	\$25,437	\$25,437
1236	BUS DRIVER RPT	\$23,510	\$27,603	\$27,603	\$27,603
1818	BUS DRIVER RPT	\$29,518	\$29,632	\$29,632	\$29,632
2534	BUS DRIVER RPT	\$27,497	\$27,603	\$27,603	\$27,603
2854	BUS DRIVER RPT	\$24,748	\$27,603	\$27,603	\$27,603
2855	BUS DRIVER RPT	\$23,510	\$27,603	\$27,603	\$27,603
2856	BUS DRIVER RPT	\$23,510	\$27,603	\$27,603	\$27,603
2857	VAN DRIVER RPT	\$24,748	\$22,893	\$22,893	\$22,893
2886	BUS DRIVER	\$35,026	\$35,026	\$35,026	\$35,026

A	Providellan	2013 AMENDED BUDGET	2014 DEPARTMENT REQUEST	2014	2014
Account Number	Description	AMENDED BODGET	DEPARTMENT REQUEST	RECOMMENDED	ADOPTED
Department : A-5680 Budgetary Appropria) - TRANSPORTATION tions				
10.1011	REGULAR PAY	\$327,056	\$390,722	\$400,472	\$400,472
10.1012	OVERTIME PAY	\$1,295	\$750	\$750	\$750
10.1013	LONGEVITY	\$12,000	\$8,600	\$8,600	\$8,600
Total: Personal Servi	ices	\$340,351	\$400,072	\$409,822	\$409,822
21.2105	AUTOMOTIVE EQUIP	\$145,000	\$80,000	\$0	\$0
Total: Equipment		\$145,000	\$80,000	\$0	\$0
40.4021	TRANSPORTATION	\$63,000	\$63,000	\$63,000	\$63,000
41.4103	MEALS	\$2,000	\$2,000	\$2,000	\$2,000
41.4104	MILEAGE/TOLLS	\$2,260	\$1,500	\$1,500	\$1,500
41.4105	REGISTRATION FEES	\$40	\$40	\$40	\$40
41.4106	REPAIRS/MAINTENANCE	\$120,000	\$115,000	\$115,000	\$115,000
41.4109	CO FLEET CHARGEBACK	\$15,000	\$15,000	\$15,000	\$15,000
42.4201	ADVERTISING	\$200	\$200	\$200	\$200
42.4203	OFFICE SUPPLIES	\$50	\$150	\$150	\$150
42.4204	POSTAGE	\$25	\$25	\$25	\$25
42.4205	PRINTING	\$2,118	\$2,200	\$2,200	\$2,200
44.4406	WIRELESS COMMUNICATIONS	\$6,000	\$6,100	\$6,100	\$6,100
46.4602	EMPL MEAL ALLOWANCE	\$15	\$0	\$0	\$0
46.4603	EMPL UNIFORM ALLOWANCE	\$5,215	\$5,350	\$5,350	\$5,350
46.4611	EMPL SAFETY/PHYSICAL EXAMS	\$1,200	\$1,200	\$1,200	\$1,200
47.4707	MAINTENANCE IN LIEU OF RENT	\$13,000	\$11,800	\$11,800	\$11,800
47.4708	INSURANCE	\$16,255	\$16,000	\$16,000	\$16,000
47.4733	INDIRECT COST ALLOCATION	\$66,117	\$66,117	\$66,117	\$66,117
Total: Contract Servi	ces	\$312,495	\$305,682	\$305,682	\$305,682
80.8001	FICA AND MEDICARE	\$30,413	\$30,958	\$31,761	\$31,761
80.8002	HLTH INSUR ACTIVE EMPLOYEE	\$59,829	\$52,850	\$52,452	\$51,319
80.8005	RETIREMENT	\$44,239	\$56,654	\$62,498	\$62,498
80.8006	WORKERS COMPENSATION	\$21,345	\$20,234	\$19,623	\$19,623
80.8007	DISABILITY	\$1,008	\$1,469	\$1,469	\$1,469
Total: Employee Ben	efits	\$156,834	\$162,165	\$167,803	\$166,670
Budsetswi Beresines	Total Budgetary Appropriations for A-5680	\$954,680	\$947,919	\$883,307	\$882,174
Budgetary Revenues					
R1789.R119	MOBILITY MANAGMNT - BUS/MEDICAL	\$(79,200)	\$(78,000)	\$(78,000)	\$(78,000
R1789.R254	MOBILITY MANAGMNT - NUTRITION	\$(80,000)	\$(80,000)	\$(80,000)	\$(80,000
R1789.R324	MOBILITY MANAGMNT - VETERANS	\$(135,575)	\$(135,575)	\$(135,575)	\$(135,575
Total: Departmental	Revenue	\$(294,775)	\$(293,575)	\$(293,575)	\$(293,575
R3594.R259	ST AID BUS/MASS TRANSPRT - OPERATING ASSIST	\$(56,750)	\$(36,500)	\$(36,500)	\$(36,500
Total: State Aid		\$(56,750)	\$(36,500)	\$(36,500)	\$(36,500
	Total Budgetary Revenues for A-5680	\$(351,525)	\$(330,075)	\$(330,075)	\$(330,075
	COUNTY SHARE	\$603,155	\$617,844	\$553,232	\$552,099

A-6610 CONSUMER AFFAIRS - WEIGHT AND MEAS

Mission Statement

This appropriation line funds the Deaprtment of Weights and Measures, which is responsible for monitoring trades in which goods are sold by weight and volume.

	2013 Amended	2014 Adopted
Budgetary Appropriations		
Personal Services	\$50,600	\$50,750
Contract Services	\$6,102	\$4,555
Employee Benefits	\$23,413	\$22,523
Total Budgetary Appropriations	\$80,115	\$77,828
Budgetary Revenues		
Departmental Revenue	\$3,600	\$1,600
State Aid	\$6,000	\$6,000
Total Budgetary Revenues	\$9,600	\$7,600
County Share	\$70,515	\$70,228
Positions	1	1

A6610 PUBLIC WORKS - WEIGHTS AND MEASURES

Public Works Weights and Measures is responsible for monitoring trades in which goods are sold by weight and volume. They provide inspections to gas pumps, scales and other equipment utilized in measuring the quantities and qualities of goods to be sold.

Public Works Department of Weights and Measures receives no outside funding. The department is mandated by the NYS Department of Agriculture and Markets.

Program Areas and Services

Actual County Cost of Program/Activity 2012: \$76,877

Service Provided by Program: Monitoring of quality and quantity of goods sold by weight and volume

Population Served by Program: Consumers of goods sold in Sullivan County by weight and volume

CONSUMER AFFAIRS - WEIGHT AND MEAS

CONSUMER AFFAIRS - WEIGHT & MEAS

Personal Serv	rices:	AMENDED 2013	REQUESTED 2014	RECOMMENDED 2014	ADOPTED 2014
MUNIC D	IR WEIGHTS & MEASURES	1	1	1	1
		1	1	1	1
2014 BUDGET SALAR	IES BY DEPARTMENT				
POSITION	POSITION	2013 BUDGET	2014 BUDGET	2014 BUDGET	2014 BUDGET
NUMBER	DESCRIPTION	AMENDED	REQUESTED	RECOMMENDED	ADOPTED
A-6610 CONSUM	IER AFFAIRS - WEIGHT & MEAS				

\$50,000

\$50,000

\$50,000

\$50,000

291

MUNIC DIR WEIGHTS & MEASURES

A	Paraututta a	2013 AMENDED BUDGET	2014 DEPARTMENT REQUEST	2014	2014
Account Number	Description	AMENDED BUDGET	DEPARTMENT REQUEST	RECOMMENDED	ADOPTED
Department : A-6610 Budgetary Appropria	- CONSUMER AFFAIRS - WEIGHT & MEAS				
budgetary Appropria	tions				
10.1011	REGULAR PAY	\$50,000	\$50,000	\$50,750	\$50,750
10.1012	OVERTIME PAY	\$0	\$700	\$0	\$0
10.1013	LONGEVITY	\$600	\$0	\$0	\$0
Total: Personal Servi	ces	\$50,600	\$50,700	\$50,750	\$50,750
41.4101	GASOLINE EXPENSE	\$10	\$100	\$100	\$100
41.4102	LODGING	\$485	\$500	\$500	\$500
41.4103	MEALS	\$25	\$0	\$0	\$0
41.4104	MILEAGE/TOLLS	\$15	\$0	\$0	\$0
41.4105	REGISTRATION FEES	\$35	\$75	\$75	\$75
41.4106	REPAIRS/MAINTENANCE	\$3,000	\$2,000	\$2,000	\$2,000
42.4203	OFFICE SUPPLIES	\$52	\$100	\$100	\$100
42.4204	POSTAGE	\$25	\$25	\$25	\$25
42.4205	PRINTING	\$275	\$100	\$100	\$100
45.4501	SPEC DEPT SUPPLY MISC/OTHER	\$700	\$250	\$250	\$250
46.4611	EMPL SAFETY/PHYSICAL EXAMS	\$75	\$0	\$0	\$0
47.4703	DUES	\$25	\$30	\$30	\$30
47.4708	INSURANCE	\$905	\$825	\$825	\$825
47.4712	EQUIP CALIBRATION	\$550	\$550	\$550	\$550
Total: Contract Servi	ces	\$6,177	\$4,555	\$4,555	\$4,555
80.8001	FICA AND MEDICARE	\$3,871	\$3,879	\$3,882	\$3,882
80.8002	HLTH INSUR ACTIVE EMPLOYEE	\$8,582	\$8,955	\$8,889	\$8,305
80.8005	RETIREMENT	\$8,434	\$7,098	\$7,765	\$7,765
80.8006	WORKERS COMPENSATION	\$2,442	\$2,535	\$2,458	\$2,458
80.8007	DISABILITY	\$84	\$113	\$113	\$113
Total: Employee Ben	efits	\$23,413	\$22,580	\$23,107	\$22,523
	Total Budgetary Appropriations for A-6610	\$80,190	\$77,835	\$78,412	\$77,828
Budgetary Revenues					
R1962.R282	WEIGHTS/MEASURES FEE - REIMBURSE - PAYROLL	\$(3,600)	\$(1,600)	\$(1,600)	\$(1,600)
Total: Departmental	Revenue	\$(3,600)	\$(1,600)	\$(1,600)	\$(1,600)
R3789.R326	ST AID ECONOMIC ASSIST - WEIGHTS/MEASURES	\$(6,000)	\$(6,000)	\$(6,000)	\$(6,000)
Total: State Aid		\$(6,000)	\$(6,000)	\$(6,000)	\$(6,000)
	Total Budgetary Revenues for A-6610	\$(9,600)	\$(7,600)	\$(7,600)	\$(7,600)
	COUNTY SHARE	\$70,590	\$70,235	\$70,812	\$70,228

A-7110-201 DPW Parks and Recreation A7450 A7520 County Museums

Mission Statement

The mission of Parks, Recreation and Beautification is to preserve and enhance the quality of life in Sullivan County by providing citizens and visitors with open space and leisure activities for a variety of ages. The Parks, Recreation and Beautification Department accomplishes this mission through the management and operation of Lake Superior State Park, Fort Delaware Museum of Colonial History, Minisink Battleground Park, Stone Arch Bridge Historical Park, Livingston Manor Covered Bridge Park, Delaware and Hudson Canal Linear Park and the Sullivan County Museum, Art and Cultural Center. Additionally, the Department oversees all beautification programs sponsored by the County and actively participates in the Sullivan First Program.

	2013 Amended	2014 Adopted
Budgetary Appropriations		
Personal Services	\$289,397	\$273,355
Equipment	\$420	\$0
Contract Services	\$125,747	\$102,895
Employee Benefits	\$116,526	\$108,075
Total Budgetary Appropriations	\$532,090	\$484,325
Budgetary Revenues		
Departmental Revenue	\$94,173	\$103,640
Total Budgetary Revenues	\$94,173	\$103,640
County Share	\$437,917	\$380,685
Positions	33	33

A-7110-39 P/R - ADMIN

_	2013 Amended	2014 Adopted
Budgetary Appropriations		
Personal Services	\$161,535	\$137,605
Equipment	\$0	\$0
Contract Services	\$3,957	\$3,930
Employee Benefits	\$83,536	\$68,883
Total Budgetary Appropriations	\$249,028	\$210,418
Budgetary Revenues Departmental Revenue	\$0	\$0
Total Budgetary Revenues	\$0	\$0
County Share	\$249,028	\$210,418
Positions	6	6

A-7110-82 P/R LAKE SUPERIOR PARK

	2013 Amended	2014 Adopted
Budgetary Appropriations		
Personal Services	\$54,070	\$59,000
Equipment	\$0	\$0
Contract Services	\$30,471	\$21,675
Employee Benefits	\$11,072	\$16,902
Total Budgetary Appropriations	\$95,613	\$97,577
Budgetary Revenues Departmental Revenue	\$57,279	\$70.700
Total Budgetary Revenues	\$57,279	\$70,700
Total Budgotaly Notoliads	Ψ01,210	\$70,700
County Share	\$38,334	\$26,877
Positions	14	14

A-7110-83 P/R D&H CANAL LINEAR PARK

	2013 Amended	2014 Adopted
Budgetary Appropriations		
Personal Services	\$0	\$0
Contract Services	\$4,650	\$4,650
Employee Benefits	\$0	\$0
Total Budgetary Appropriations	\$4,650	\$4,650
County Share	\$4,650	\$4,650

A-7110-84 P/R STONE ARCH BRIDGE

	2013 Amended	2014 Adopted
Budgetary Appropriations		
Contract Services	\$7,350	\$6,800
Total Budgetary Appropriations	\$7,350	\$6,800
Budgetary Revenues		
Departmental Revenue	\$0 	\$0
Total Budgetary Revenues	\$0	\$0
County Share	\$7,350	\$6,800

A-7110-85 P/R MINISINK BATTLE GROUND

	2013 Amended	2014 Adopted
Budgetary Appropriations Contract Services	\$9,460	\$2,350
Total Budgetary Appropriations	\$9,460	\$2,350
Budgetary Revenues	00.045	0400
Departmental Revenue	\$6,245	\$160
Total Budgetary Revenues	\$6,245	\$160
County Share	\$3,215	\$2,190

A-7110-86 P/R LIVINGSTON MANOR COVERED BR

	2013 Amended	2014 Adopted
Budgetary Appropriations Contract Services	\$3,535	\$1,945
Total Budgetary Appropriations	\$3,535	\$1,945
	Ψο,σου	Ψ1,343
Budgetary Revenues		
Departmental Revenue	\$120	\$280
Total Budgetary Revenues	\$120	\$280
County Share	\$3,415	\$1,665

A-7450-202 SC MUSEUM

	2013 Amended	2014 Adopted
Budgetary Appropriations		
Personal Services	\$19,864	\$19,900
Equipment	\$0	\$0
Contract Services	\$25,645	\$25,600
Employee Benefits	\$5,411	\$5,759
Total Budgetary Appropriations	\$50,920	\$51,259
Budgetary Revenues Departmental Revenue	\$190	\$0
•	·	
Total Budgetary Revenues	\$190	\$0
County Share	\$50,730	\$51,259
Positions	2	2

A-7450-203 D & H CANAL MUSEUM

	2013 Amended	2014 Adopted
Budgetary Appropriations		
Personal Services	\$9,400	\$12,300
Equipment	\$0	\$0
Contract Services	\$14,035	\$8,890
Employee Benefits	\$2,669	\$3,645
Total Budgetary Appropriations	\$26,104	\$24,835
Budgetary Revenues Departmental Revenue	\$4,769	\$5.000
·		
Total Budgetary Revenues	\$4,769	\$5,000
County Share	\$21,335	\$19,835
Positions	2	2

A-7520 HISTORIC PROP FORT DELAWARE

	2013 Amended	2014 Adopted
Budgetary Appropriations		
Personal Services	\$44,528	\$44,550
Equipment	\$420	\$0
Contract Services	\$26,644	\$27,055
Employee Benefits	\$13,838	\$12,886
Total Budgetary Appropriations	\$85,430	\$84,491
Budgetary Revenues Departmental Revenue	\$25,570	\$27,500
Total Budgetary Revenues	\$25,570	\$27,500
County Share	\$59,860	\$56,991
Positions	9	9

A7110 PUBLIC WORKS – PARKS, RECREATION & BEUTIFICATION

The Public Works Department OF Parks, Recreation and Beautification provides outdoor leisure areas, swimming (guarded beach), hiking, picnic grounds, boating, fishing, hunting, roadside trash removal, and seasonal assistance to DPW grounds and building crews.

The Department of Parks, Recreation and Beautification receives little outside funding. Some revenue is generated from admissions, pavilion rentals, and boat rentals at Lake Superior State Park. It is a non-mandated department, however, the County is currently under a 25 year lease agreement with the Palisades Interstate Parks Commission for the operation of Lake Superior State Park.

Program Areas and Services

Actual County Cost of Program/Activity 2012: \$238,587

<u>Service Provided by Program:</u> Various parks including 1 state park operated under contract by the County (Lake Superior) and 4 historical parks, including Stone Arch Bridge, Livingston Manor Covered Bridge, Minisink Battlegrounds, and the D & H Canal Linear Park. Beautification programs include Adopt an Exit, Litter Pluck and Clean Team.

.

Population Served by Program: All County residents and visitors

A7450, 7520 PUBLIC WORKS – MUSEUMS

Sullivan County Public Works operates three museums: the Sullivan County Museum in Fallsburg, the D&H Canal Museum at Lock 50 in Mamakating, and the Fort Delaware Museum of Colonial History in Tusten. The Sullivan County Museum provides space for the Sullivan County Historical Society and other community organizations. It features exhibits of Sullivan County history. The D&H Canal Museum at Lock 50 is a seasonally staffed museum and interpretive center. Fort Delaware Museum of Colonial History is a seasonally operated living history museum that provides visitors with real life demonstrations of colonial life.

Sullivan County Museums receive little outside revenue. Admissions, sales at the Fort Delaware Gift Shop, and donations provide some outside funding. The museums are not a mandated service.

Program Areas and Services

Actual County Cost of Program/Activity 2012: \$67,171

<u>Service Provided by Program:</u> Provide building operation and maintenance to house Historical Society, community organizations and exhibits; site interpretation of lock, dry dock & canal; Living History Museum, Gift Shop, Picnic Pavilion and School Field Trips

Population Served by Program: All County residents and visitors

P/R - ADMIN

Personal Services:	AMENDED 2013	REQUESTED 2014	RECOMMENDED 2014	ADOPTED 2014
DIR PARKS, REC & BEAUTI PROGS	1	1	1	1
GROUNDS MAINTENANCE WORKER II	1	1	1	1
LABORER I SEAS	1	1	1	1
STUDENT WORKER SEAS	3	3	3	3
	6	6	6	6

2014 BUDGET SALARIES BY DEPARTMENT

POSITION		2013 BUDGET	2014 BUDGET	2014 BUDGET	2014 BUDGET
<u>NUMBER</u>	DESCRIPTION	AMENDED	REQUESTED	RECOMMENDED	ADOPTED
A-7110-39	P/R - ADMIN				
1430	GROUNDS MAINTENANCE WORKER II	\$49,731	\$49,731	\$49,731	\$49,731
1557	DIR PARKS, REC & BEAUTI PROGS	\$64,774	\$64,774	\$64,774	\$64,774
1862	LABORER I SEAS	\$7,920	\$5,280	\$5,280	\$5,280
1996	STUDENT WORKER SEAS	\$3,100	\$3,200	\$3,200	\$3,200
1997	STUDENT WORKER SEAS	\$3,000	\$3,100	\$3,100	\$3,100
1999	STUDENT WORKER SEAS	\$3,100	\$3,200	\$3,200	\$3,200

P/R - LAKE SUPERIOR PARK

	AMENDED	REQUESTED	RECOMMENDED	ADOPTED
Personal Services:	2013	2014	2014	2014
LABORER I SEAS	3	3	3	3
LIFEGUARD SEAS	7	7	7	7
PARK ENTRY ATTENDANT	2	2	2	2
PARK MANAGER SEAS	2	2	2	2
	14	14	14	14

2014 BUDGET SALARIES BY DEPARTMENT

POSITION	POSITION	2013 BUDGET	2014 BUDGET	2014 BUDGET	2014 BUDGET
NUMBER	DESCRIPTION	AMENDED	REQUESTED	RECOMMENDED	ADOPTED
A-7110-82	P/R - LAKE SUPERIOR PARK				
1548	PARK MANAGER SEAS	\$7,680	\$7,425	\$7,425	\$7,425
1598	LIFEGUARD SEAS	\$4,320	\$3,600	\$3,600	\$3,600
1599	LIFEGUARD SEAS	\$4,560	\$4,000	\$4,000	\$4,000
1600	LIFEGUARD SEAS	\$4,800	\$4,200	\$4,200	\$4,200
1601	LIFEGUARD SEAS	\$5,040	\$4,400	\$4,400	\$4,400
1602	LIFEGUARD SEAS	\$5,280	\$3,600	\$3,600	\$3,600
1603	PARK ENTRY ATTENDANT	\$3,600	\$3,100	\$3,100	\$3,100
1626	PARK ENTRY ATTENDANT	\$3,720	\$3,200	\$3,200	\$3,200
1860	LABORER I SEAS	\$3,840	\$3,000	\$3,000	\$3,000
1940	LABORER I SEAS	\$4,080	\$3,500	\$3,500	\$3,500
1998	LIFEGUARD SEAS	\$5,040	\$4,400	\$4,400	\$4,400
2102	LABORER I SEAS	\$4,680	\$3,000	\$3,000	\$3,000
2565	PARK MANAGER SEAS	\$8,400	\$6,975	\$6,975	\$6,975
2566	LIFEGUARD SEAS	\$5,280	\$4,600	\$4,600	\$4,600

SC MUSEUM

AMENDED

\$9,724

\$10,140

MUSEUM ATTENDANT PT

MUSEUM ATTENDANT PT

1819 1903

Personal Servi	ces:	2013	2014		2014	
MUSEUM	ATTENDANT PT	2	2	2	2	
				2	2	
		2	2	_	-	
114 BUDGET SALARI	ES BY DEPARTMENT POSITION	2013 BUDGET	2014 BUDGET	2014 BUDGET	2014 BUDGET	

REQUESTED

\$9,900

\$10,000

RECOMMENDED

\$9,900

\$10,000

ADOPTED

\$9,900

\$10,000

D & H CANAL MUSEUM

Personal Services:	AMENDED 2013	REQUESTED 2014	RECOMMENDED 2014	ADOPTED 2014
ASST DIR COUNTY HISTORICAL SITES	1	1	1	1
DIRECTOR COUNTY HISTORICAL SITES	1	1	1	1
	2	2		2

2014 BUDGET SALARIES BY DEPARTMENT

POSITION NUMBER	POSITION DESCRIPTION	2013 BUDGET AMENDED	2014 BUDGET REQUESTED	2014 BUDGET RECOMMENDED	2014 BUDGET ADOPTED
A-7450-203	D & H CANAL MUSEUM				
2811	DIRECTOR COUNTY HISTORICAL SITES	\$3,630	\$6,450	\$6,450	\$6,450
2812	ASST DIR COUNTY HISTORICAL SITES	\$6,270	\$5,850	\$5,850	\$5,850

HISTORIC PROP FORT DELAWARE

	AMENDED	REQUESTED	RECOMMENDED	ADOPTED
Personal Services:	2013	2014	2014	2014
ASST DIR FORT DELAWARE	1	1	1	1
DIR FORT DELAWARE PT	1	1	1	1
STUDENT WORKER SEAS	7	7	7	7
	9	9	9	9

2014 BUDGET SALARIES BY DEPARTMENT

POSITION	POSITION	2013 BUDGET	2014 BUDGET	2014 BUDGET	2014 BUDGET
NUMBER	DESCRIPTION	AMENDED	REQUESTED	RECOMMENDED	ADOPTED
A-7520	HISTORIC PROP FORT DELAWARE				
1478	ASST DIR FORT DELAWARE	\$5,610	\$7,000	\$7,000	\$7,000
1566	STUDENT WORKER SEAS	\$4,774	\$4,000	\$4,000	\$4,000
1589	DIR FORT DELAWARE PT	\$15,600	\$13,250	\$13,250	\$13,250
2072	STUDENT WORKER SEAS	\$4,466	\$3,750	\$3,750	\$3,750
2073	STUDENT WORKER SEAS	\$4,774	\$4,000	\$4,000	\$4,000
2087	STUDENT WORKER SEAS	\$4,620	\$2,900	\$2,900	\$2,900
2089	STUDENT WORKER SEAS	\$4,774	\$2,900	\$2,900	\$2,900
2090	STUDENT WORKER SEAS	\$4,466	\$3,000	\$3,000	\$3,000
2091	STUDENT WORKER SEAS	\$4,774	\$3,750	\$3,750	\$3,750

Account Number	Description	2013 AMENDED BUDGET	2014 DEPARTMENT REQUEST	2014 RECOMMENDED	2014 ADOPTED
Department : A-7110 Budgetary Appropria	D-39 - PARKS & RECREATION - P/R - ADMIN ations				
10.1011	REGULAR PAY	\$154,985	\$129,285	\$130,785	\$130,785
10.1012	OVERTIME PAY	\$0	\$0	\$0	\$0
10.1013	LONGEVITY	\$6,550	\$6,820	\$6,820	\$6,820
Total: Personal Servi	ices	\$161,535	\$136,105	\$137,605	\$137,605
41.4104	MILEAGE/TOLLS	\$250	\$150	\$150	\$150
41.4105	REGISTRATION FEES	\$50	\$100	\$100	\$100
42.4201	ADVERTISING	\$375	\$275	\$275	\$275
42.4203	OFFICE SUPPLIES	\$87	\$75	\$75	\$75
42.4204	POSTAGE	\$5	\$5	\$5	\$5
42.4206	PUBLICATIONS	\$65	\$100	\$100	\$100
46.4603	EMPL UNIFORM ALLOWANCE	\$200	\$200	\$200	\$200
46.4608	EMPL TUITION REFUNDS	\$1,000	\$1,000	\$1,000	\$1,000
46.4611	EMPL SAFETY/PHYSICAL EXAMS	\$25	\$25	\$25	\$25
47.4703	DUES	\$335	\$500	\$500	\$500
47.4766	CLEAN UP/BEAUTIFICATION	\$1,565	\$1,500	\$1,500	\$1,500
Total: Contract Servi	ices	\$3,957	\$3,930	\$3,930	\$3,930
80.8001	FICA AND MEDICARE	\$12,373	\$10,428	\$10,542	\$10,542
80.8002	HLTH INSUR ACTIVE EMPLOYEE	\$40,649	\$30,951	\$30,715	\$30,000
80.8005	RETIREMENT	\$22,511	\$19,083	\$21,054	\$21,054
80.8006	WORKERS COMPENSATION	\$7,793	\$6,815	\$6,609	\$6,609
80.8007	DISABILITY	\$210	\$678	\$678	\$678
Total: Employee Ben	efits	\$83,536	\$67,955	\$69,598	\$68,883
	Total Budgetary Appropriations for A-7110-39 COUNTY SHARE	\$249,028 \$249,028	\$207,990 \$207,990	\$211,133 \$211,133	\$210,418 \$210,418

Account Number	Description	2013 AMENDED BUDGET	2014 DEPARTMENT REQUEST	2014 RECOMMENDED	2014 ADOPTED
)-82 - PARKS & RECREATION - P/R LAKE SUPERIOR PARK				
Budgetary Appropria					
10.1011	REGULAR PAY	\$54,070	\$59,000	\$59,000	\$59,000
10.1012	OVERTIME PAY	\$0	\$0	\$0	\$0
Total: Personal Servi	ces	\$54,070	\$59,000	\$59,000	\$59,000
21.2101	LAND/LAND IMPROVEMENTS	\$0	\$35,000	\$0	\$0
Total: Equipment		\$0	\$35,000	\$0	\$0
40.4015	PROPERTY MAINTENANCE	\$8,275	\$11,950	\$10,000	\$10,000
41.4103	MEALS	\$0	\$400	\$400	\$400
41.4104	MILEAGE/TOLLS	\$260	\$0	\$0	\$0
41.4105	REGISTRATION FEES	\$0	\$0	\$0	\$0
42.4201	ADVERTISING	\$50	\$400	\$400	\$400
42.4203	OFFICE SUPPLIES	\$140	\$100	\$100	\$100
42.4205	PRINTING	\$380	\$425	\$425	\$425
44.4401	ELECTRIC	\$1,750	\$1,600	\$1,600	\$1,600
14.4404	PROPANE	\$0	\$500	\$500	\$500
45.4501	SPEC DEPT SUPPLY MISC/OTHER	\$50	\$50	\$50	\$50
45.4503	RECREATION	\$850	\$750	\$750	\$750
45.4505	BLDG/PROP MAINTENANCE	\$1,275	\$1,300	\$1,000	\$1,000
45.4507	MEDICAL/CLINICAL	\$75	\$75	\$75	\$75
15.4524	LUMBER	\$0	\$0	\$0	\$0
45.4526	PAINT	\$1,000	\$250	\$250	\$250
45.4527	MISC STONE	\$0	\$500	\$500	\$500
45.4530	HARDWARE/MISC SUPPLY	\$0	\$0	\$0	\$0
45.4532	SEED/MULCH ETC	\$250	\$500	\$500	\$500
45.4541	SM EQUIP TOOLS APPLNCS, SM ELECT	\$5,275	\$0	\$0	\$0
45.4548	ELECTRICAL/PLUMBING	\$540	\$0	\$0	\$0
45.4549	SAFETY	\$625	\$250	\$250	\$250
46.4601	SALES TAX EXPENSE	\$0	\$0	\$0	\$0
47.4702	EQUIP SERVICE/REPAIRS	\$0	\$0	\$0	\$0
47.4710	DEPT MISC/OTHER	\$75	\$75	\$75	\$75
47.4717	BLDG/PROP/EQUIP REPAIRS&MAINTNCE	\$7,950	\$6,000	\$4,000	\$4,000
47.4720	LABORATORY/XRAY EXPENSE	\$375	\$400	\$400	\$400
47.4729	SPECIAL PROJECTS	\$900	\$0	\$0	\$0
47.4732	BLDG/PROP ELECTRONIC MONITORING	\$276	\$300	\$300	\$300
47.4766	CLEAN UP/BEAUTIFICATION	\$100	\$100	\$100	\$100
47.4779	BLDG/PROP MAINTNCE SERVICES	\$0	\$0	\$0	\$0
Total: Contract Servi	•	\$30,471	\$25,925	\$21,67 5	\$21,675
80.8001	FICA AND MEDICARE	\$247	\$4,514	\$4,514	\$4,514
30.8005	RETIREMENT	\$7,037	\$8,260	\$9,027	\$9,027
80.8006	WORKERS COMPENSATION	\$3,393	\$2,950	\$2,861	\$2,861
80.8007	DISABILITY	\$395	\$500	\$500	\$500
Total: Employee Bene		\$11,072	\$16,224	\$16.902	\$16,902
	Total Budgetary Appropriations for A-7110-82	\$95,613	\$136,149	\$97,577	\$97,577
Budgetary Revenues				T/	
R2001.R107	PARK/REC CHARGE - ADMISSIONS	\$(51,513)	\$(62,500)	\$(62,500)	\$(62,500
R2001.R247	PARK/REC CHARGE - MISC FEE/REIMBURSMNT	\$(4,446)	\$(7,000)	\$(7,000)	\$(7,000
R2001.R392	PARK/REC CHARGE - PARK PAVILLION RENTAL	\$(1,320)	\$(1,200)	\$(1,200)	\$(1,200
Total: Departmental		\$(57,279)	\$(70,700)	\$(70,700)	\$(70,700
	Total Budgetary Revenues for A-7110-82	\$(57,279)	\$(70,700)	\$(70,700)	\$(70,700
	COUNTY SHARE	\$38,334	\$65,449	\$26,877	\$26,877

Account Number	Description	2013 AMENDED BUDGET	2014 DEPARTMENT REQUEST	2014 RECOMMENDED	2014 ADOPTED
Department : A-7110 Budgetary Appropria	0-83 - PARKS & RECREATION - P/R D&H CANAL LINEAR PARK ations				
45.4505	BLDG/PROP MAINTENANCE	\$100	\$100	\$100	\$100
45.4524	LUMBER	\$0	\$0	\$0	\$0
45.4527	MISC STONE	\$500	\$500	\$500	\$500
45.4530	HARDWARE/MISC SUPPLY	\$0	\$0	\$0	\$0
45.4532	SEED/MULCH ETC	\$400	\$400	\$400	\$400
47.4710	DEPT MISC/OTHER	\$25	\$0	\$0	\$0
47.4717	BLDG/PROP/EQUIP REPAIRS&MAINTNCE	\$3,575	\$3,600	\$3,600	\$3,600
47.4720	LABORATORY/XRAY EXPENSE	\$0	\$0	\$0	\$0
47.4766	CLEAN UP/BEAUTIFICATION	\$50	\$50	\$50	\$50
47.4779	BLDG/PROP MAINTNCE SERVICES	\$0	\$0	\$0	\$0
Total: Contract Servi	ices	\$4,650	\$4,650	\$4,650	\$4,650
	Total Budgetary Appropriations for A-7110-83	\$4,650	\$4,650	\$4,650	\$4,650
	COUNTY SHARE	\$4,650	\$4,650	\$4,650	\$4,650

Account Number	Description	2013 AMENDED BUDGET	2014 DEPARTMENT REQUEST	2014 RECOMMENDED	2014 ADOPTED
	-84 - PARKS & RECREATION - P/R STONE ARCH BRIDGE			RECOMMENDED	ADOFTED
40.4015	PROPERTY MAINTENANCE	\$4,175	\$4,810	\$4,200	\$4,200
42.4201	ADVERTISING	\$0	\$0	\$0	\$0
44.4401	ELECTRIC	\$250	\$250	\$250	\$250
45.4505	BLDG/PROP MAINTENANCE	\$595	\$450	\$450	\$450
45.4524	LUMBER	\$0	\$0	\$0	\$0
45.4526	PAINT	\$100	\$100	\$100	\$100
45.4530	HARDWARE/MISC SUPPLY	\$0	\$0	\$0	\$0
45.4532	SEED/MULCH ETC	\$405	\$900	\$900	\$900
45.4548	ELECTRICAL/PLUMBING	\$0	\$0	\$0	\$0
47.4710	DEPT MISC/OTHER	\$100	\$100	\$100	\$100
47.4717	BLDG/PROP/EQUIP REPAIRS&MAINTNCE	\$450	\$450	\$450	\$450
47.4720	LABORATORY/XRAY EXPENSE	\$350	\$300	\$300	\$300
47.4729	SPECIAL PROJECTS	\$900	\$0	\$0	\$0
47.4766	CLEAN UP/BEAUTIFICATION	\$25	\$50	\$50	\$50
47.4779	BLDG/PROP MAINTNCE SERVICES	\$0	\$0	\$0	\$0
Total: Contract Services		\$7,350	\$7,410	\$6,800	\$6,800
	Total Budgetary Appropriations for A-7110-84 COUNTY SHARE	\$7,350 \$7,350	\$7,410 \$7,410	\$6,800 \$6,800	\$6,800 \$6,800

Account Number	Description	2013 AMENDED BUDGET	2014 DEPARTMENT REQUEST	2014 RECOMMENDED	2014 ADOPTED
Department : A-7110 Budgetary Appropria	0-85 - PARKS & RECREATION - P/R MINISINK BATTLE GROUND tions				
42.4201	ADVERTISING	\$50	\$50	\$50	\$50
42.4205	PRINTING	\$100	\$50	\$50	\$50
42.4206	PUBLICATIONS	\$50	\$50	\$50	\$50
44.4401	ELECTRIC	\$250	\$250	\$250	\$250
45.4505	BLDG/PROP MAINTENANCE	\$200	\$200	\$200	\$200
45.4526	PAINT	\$150	\$150	\$150	\$150
45.4530	HARDWARE/MISC SUPPLY	\$0	\$0	\$0	\$0
45.4532	SEED/MULCH ETC	\$100	\$100	\$100	\$100
45.4548	ELECTRICAL/PLUMBING	\$0	\$0	\$0	\$0
47.4710	DEPT MISC/OTHER	\$80	\$50	\$50	\$50
47.4717	BLDG/PROP/EQUIP REPAIRS&MAINTNCE	\$875	\$1,000	\$1,000	\$1,000
47.4720	LABORATORY/XRAY EXPENSE	\$400	\$350	\$350	\$350
47.4729	SPECIAL PROJECTS	\$7,105	\$0	\$0	\$0
47.4766	CLEAN UP/BEAUTIFICATION	\$100	\$100	\$100	\$100
47.4779	BLDG/PROP MAINTNCE SERVICES	\$0	\$0	\$0	\$0
Total: Contract Servi	ces	\$9,460	\$2,350	\$2,350	\$2,350
Budgetary Revenues	Total Budgetary Appropriations for A-7110-85	\$9,460	\$2,350	\$2,350	\$2,350
R2001.R392	PARK/REC CHARGE - PARK PAVILLION RENTAL	\$(40)	\$(160)	\$(160)	\$(160)
R2770.R338	MISC REVENUE - OTHER	\$(6,205)	\$0	\$0	\$0
Total: Departmental	Revenue	\$(6,245)	\$(160)	\$(160)	\$(160)
	Total Budgetary Revenues for A-7110-85 COUNTY SHARE	\$(6,245) \$3,215	\$(160) \$2,190	\$(160) \$2,190	\$(160) \$2,190

Account Number	Description	2013 AMENDED BUDGET	2014 DEPARTMENT REQUEST	2014 RECOMMENDED	2014 ADOPTED
Department : A-7110 Budgetary Appropria	0-86 - PARKS & RECREATION - P/R LIVINGSTON MANOR COVERED BR				
42.4201	ADVERTISING	\$20	\$0	\$0	\$0
45.4505	BLDG/PROP MAINTENANCE	\$40	\$100	\$100	\$100
45.4526	PAINT	\$20	\$280	\$280	\$280
45.4530	HARDWARE/MISC SUPPLY	\$0	\$0	\$0	\$0
45.4532	SEED/MULCH ETC	\$0	\$125	\$125	\$125
45.4541	SM EQUIP TOOLS APPLNCS, SM ELECT	\$650	\$0	\$0	\$0
47.4717	BLDG/PROP/EQUIP REPAIRS&MAINTNCE	\$1,905	\$1,440	\$1,440	\$1,440
47.4729	SPECIAL PROJECTS	\$900	\$0	\$0	\$0
47.4779	BLDG/PROP MAINTNCE SERVICES	\$0	\$0	\$0	\$0
Total: Contract Servi	ices	\$3,535	\$1,945	\$1,945	\$1,945
Budgetary Revenues	Total Budgetary Appropriations for A-7110-86	\$3,535	\$1,945	\$1,945	\$1,945
R2001.R392	PARK/REC CHARGE - PARK PAVILLION RENTAL	\$(120)	\$(280)	\$(280)	\$(280)
Total: Departmental	Revenue	\$(120)	\$(280)	\$(280)	\$(280)
	Total Budgetary Revenues for A-7110-86	\$(120)	\$(280)	\$(280)	\$(280)
	COUNTY SHARE	\$3,415	\$1,665	\$1,665	\$1,665

Account Number	Description	2013 AMENDED BUDGET	2014 DEPARTMENT REQUEST	2014 RECOMMENDED	2014 ADOPTED
Department : A-7450	-202 - COUNTY MUSEUMS - SC MUSEUM			REGOTIVENDED	
Budgetary Appropria	tions				
10.1011	REGULAR PAY	\$19,864	\$19,900	\$19,900	\$19,900
Total: Personal Servi	ces	\$19,864	\$19,900	\$19,900	\$19,900
21.2102	BUILDINGS AND BUILDING IMPRVMTS	\$0	\$0	\$0	\$0
Total: Equipment		\$0	\$0	\$0	\$0
40.4015	PROPERTY MAINTENANCE	\$2,100	\$2,100	\$2,100	\$2,100
42.4203	OFFICE SUPPLIES	\$75	\$50	\$50	\$50
44.4401	ELECTRIC	\$19,600	\$21,000	\$21,000	\$21,000
44.4405	PHONE LAND LINES	\$0	\$0	\$0	\$0
44.4407	UTILITY OTHER	\$650	\$650	\$650	\$650
45.4505	BLDG/PROP MAINTENANCE	\$189	\$200	\$200	\$200
45.4526	PAINT	\$175	\$50	\$50	\$50
45.4530	HARDWARE/MISC SUPPLY	\$(20)	\$0	\$0	\$0
45.4540	PARTS/FLUIDS/FILTERS	\$15	\$0	\$0	\$0
45.4541	SM EQUIP TOOLS APPLNCS, SM ELECT	\$650	\$0	\$0	\$0
45.4548	ELECTRICAL/PLUMBING	\$0	\$0	\$0	\$0
46.4604	REAL ESTATE TAXES	\$525	\$525	\$525	\$525
47.4710	DEPT MISC/OTHER	\$25	\$25	\$25	\$25
47.4717	BLDG/PROP/EQUIP REPAIRS&MAINTNCE	\$1,435	\$700	\$700	\$700
47.4732	BLDG/PROP ELECTRONIC MONITORING	\$276	\$300	\$300	\$300
47.4779	BLDG/PROP MAINTNCE SERVICES	\$(50)	\$0	\$0	\$0
Total: Contract Servi	ces	\$25,645	\$25,600	\$25,600	\$25,600
80.8001	FICA AND MEDICARE	\$1,519	\$1,523	\$1,523	\$1,523
80.8005	RETIREMENT	\$2,765	\$2,786	\$3,045	\$3,045
80.8006	WORKERS COMPENSATION	\$959	\$995	\$965	\$965
80.8007	DISABILITY	\$168	\$226	\$226	\$226
Total: Employee Bene	efits	\$5,411	\$5,530	\$5,759	\$5,759
	Total Budgetary Appropriations for A-7450-202	\$50,920	\$51,030	\$51,259	\$51,259
Budgetary Revenues					
R2705.R338	GIFT/DONATION - OTHER	\$(190)	\$0	\$0	\$0
Total: Departmental		\$(190)	\$0	\$0	\$0
	Total Budgetary Revenues for A-7450-202	\$(190)	\$0	\$0	\$0
	COUNTY SHARE	\$50,730	\$51,030	\$51,259	\$51,259

		2013	2014	2014	2014
Account Number	Description	AMENDED BUDGET	DEPARTMENT REQUEST	RECOMMENDED	ADOPTED
Department : A-7450 Budgetary Appropria	D-203 - COUNTY MUSEUMS - D & H CANAL MUSEUM Itions				
10.1011	REGULAR PAY	\$9,400	\$12,300	\$12,300	\$12,300
Total: Personal Servi	ices	\$9,400	\$12,300	\$12,300	\$12,300
42.4201	ADVERTISING	\$500	\$250	\$250	\$250
42.4203	OFFICE SUPPLIES	\$250	\$250	\$250	\$250
42.4205	PRINTING	\$0	\$1,000	\$1,000	\$1,000
42.4206	PUBLICATIONS	\$75	\$0	\$0	\$0
44.4401	ELECTRIC	\$800	\$800	\$800	\$800
44.4404	PROPANE	\$900	\$900	\$900	\$900
44.4405	PHONE LAND LINES	\$0	\$0	\$0	\$0
44.4407	UTILITY OTHER	\$125	\$0	\$0	\$0
45.4501	SPEC DEPT SUPPLY MISC/OTHER	\$95	\$100	\$100	\$100
45.4503	RECREATION	\$1,500	\$1,500	\$1,500	\$1,500
45.4505	BLDG/PROP MAINTENANCE	\$100	\$100	\$100	\$100
45.4524	LUMBER	\$0	\$0	\$0	\$0
45.4526	PAINT	\$100	\$50	\$50	\$50
45.4530	HARDWARE/MISC SUPPLY	\$20	\$0	\$0	\$0
45.4548	ELECTRICAL/PLUMBING	\$0	\$0	\$0	\$0
46.4601	SALES TAX EXPENSE	\$25	\$250	\$250	\$250
46.4609	SPECIAL SERV/OTHER	\$0	\$1,000	\$1,000	\$1,000
47.4703	DUES	\$200	\$40	\$40	\$40
47.4717	BLDG/PROP/EQUIP REPAIRS&MAINTNCE	\$2,145	\$2,000	\$1,500	\$1,500
47.4720	LABORATORY/XRAY EXPENSE	\$500	\$400	\$400	\$400
47.4729	SPECIAL PROJECTS	\$5,900	\$5,000	\$0	\$0
47.4732	BLDG/PROP ELECTRONIC MONITORING	\$650	\$650	\$650	\$650
47.4766	CLEAN UP/BEAUTIFICATION	\$100	\$100	\$100	\$100
47.4779	BLDG/PROP MAINTNCE SERVICES	\$50	\$0	\$0	\$0
Total: Contract Servi	·	\$14,035	\$14,390	\$8,890	\$8,890
80.8001	FICA AND MEDICARE	\$757	\$941	\$941	\$941
80.8005	RETIREMENT	\$1,378	\$1,722	\$1,882	\$1,882
80.8006	WORKERS COMPENSATION	\$478	\$615	\$596	\$596
80.8007	DISABILITY	\$56	\$226	\$226	\$226
Total: Employee Ben	efits	\$2,669	\$3,504	\$3,645	\$3,645
	Total Budgetary Appropriations for A-7450-203	\$26,104	\$30,194	\$24,835	\$24,835
Budgetary Revenues				. ,	
R2012.R150	RECREATN CONCESSN - CONCESSIONS	\$(2,269)	\$(2,500)	\$(2,500)	\$(2,500
R2090.R107	MUSEUM ADMISSION - ADMISSIONS	\$(2,500)	\$(2,500)	\$(2,500)	\$(2,500
Total: Departmental	Revenue	\$(4,769)	\$(5,000)	\$(5,000)	\$(5,000
	Total Budgetary Revenues for A-7450-203	\$(4,769)	\$(5,000)	\$(5,000)	\$(5,000
	COUNTY SHARE	\$21,335	\$25,194	\$19,835	\$19,835

Account Number	Description	2013 AMENDED BUDGET	2014 DEPARTMENT REQUEST	2014 RECOMMENDED	2014 ADOPTED
Department : A-7520 Budgetary Appropriat	- HISTORIC PROP FORT DELAWARE tions				
10.1011	REGULAR PAY	\$43,873	\$44,550	\$44,550	\$44,550
10.1012	OVERTIME PAY	\$655	\$0	\$0	\$0
Total: Personal Service	ces	\$44,528	\$44,550	\$44,550	\$44,550
21.2102	BUILDINGS AND BUILDING IMPRVMTS	\$420	\$0	\$0	\$0
Total: Equipment		\$420	\$0	\$0	\$0
40.4015	PROPERTY MAINTENANCE	\$3,060	\$4,680	\$4,680	\$4,680
42.4201	ADVERTISING	\$1,140	\$500	\$500	\$500
42.4203	OFFICE SUPPLIES	\$574	\$150	\$150	\$150
42.4204	POSTAGE	\$100	\$100	\$100	\$100
42.4205	PRINTING	\$285	\$1,000	\$1,000	\$1,000
42.4206	PUBLICATIONS	\$0	\$0	\$0	\$0
42.4207	FURNITURE	\$326	\$0	\$0	\$0
43.4301	SUPPLIES	\$125	\$125	\$125	\$125
44.4401	ELECTRIC	\$750	\$700	\$700	\$700
44.4405	PHONE LAND LINES	\$0	\$0	\$0	\$0
44.4407	UTILITY OTHER	\$1,200	\$1,350		\$1,350
45.4501	SPEC DEPT SUPPLY MISC/OTHER	\$1,200	\$1,330 \$150	\$1,350	\$1,330 \$150
45.4503	RECREATION	\$5,925		\$150	\$6,000
			\$6,000	\$6,000	
45.4505	BLDG/PROP MAINTENANCE	\$200	\$200	\$200	\$200
45.4507	MEDICAL/CLINICAL	\$50	\$50	\$50	\$50
45.4524	LUMBER	\$0	\$0	\$0	\$0
45.4526	PAINT	\$500	\$250	\$250	\$250
45.4527	MISC STONE	\$0	\$100	\$100	\$100
45.4530	HARDWARE/MISC SUPPLY	\$0	\$0	\$0	\$0
45.4532	SEED/MULCH ETC	\$261	\$100	\$100	\$100
45.4540	PARTS/FLUIDS/FILTERS	\$10	\$0	\$0	\$0
45.4541	SM EQUIP TOOLS APPLNCS, SM ELECT	\$625	\$0	\$0	\$0
45.4548	ELECTRICAL/PLUMBING	\$320	\$0	\$0	\$0
45.4549	SAFETY	\$140	\$0	\$0	\$0
46.4601	SALES TAX EXPENSE	\$900	\$900	\$900	\$900
46.4609	SPECIAL SERV/OTHER	\$6,815	\$5,200	\$5,200	\$5,200
47.4702	EQUIP SERVICE/REPAIRS	\$0	\$0	\$0	\$0
47.4703	DUES	\$0	\$250	\$250	\$250
47.4710	DEPT MISC/OTHER	\$90	\$100	\$100	\$100
47.4717	BLDG/PROP/EQUIP REPAIRS&MAINTNCE	\$2,679	\$2,500	\$2,500	\$2,500
47.4729	SPECIAL PROJECTS	\$1,090	\$2,500	\$2,500	\$2,500
47.4766	CLEAN UP/BEAUTIFICATION	\$104	\$150	\$150	\$150
47.4779	BLDG/PROP MAINTNCE SERVICES	\$0	\$0	\$0	\$0
Total: Contract Service	ces	\$27,269	\$27,055	\$27,055	\$27,055
80.8001	FICA AND MEDICARE	\$3,520	\$3,409	\$3,409	\$3,409
80.8005	RETIREMENT	\$6,870	\$6,237	\$6,816	\$6,816
80.8006	WORKERS COMPENSATION	\$2,599	\$2,228	\$2,161	\$2,161
80.8007	DISABILITY	\$224	\$500	\$500	\$500
Total: Employee Bene		\$13,213	\$12,374	\$12,88 6	\$12,886
	Total Budgetary Appropriations for A-7520	\$85,430	\$83,979	\$84,491	\$84,491
Budgetary Revenues		·			·
R2012.R150	RECREATN CONCESSN - CONCESSIONS	\$(12,500)	\$(12,500)	\$(12,500)	\$(12,500
R2090.R107	MUSEUM ADMISSION - ADMISSIONS	\$(13,070)	\$(15,000)	\$(15,000)	\$(15,000
Total: Departmental I		\$(25,570)	\$(27,500)	\$(27,500)	\$(27,500
	Total Budgetary Revenues for A-7520	\$(25,570)	\$(27,500)	\$(27,500)	\$(27,500

			2013	2014	2014	2014
Account Number	Description		AMENDED BUDGET	DEPARTMENT REQUEST	RECOMMENDED	ADOPTED
		COUNTY SHARE	\$59,860	\$56,479	\$56,991	\$56,991

A-8745 DPW FLOOD AND EROSION CONTROL

Mission Statement

This appropriation line funds the contracts between Sullivan County and the Sullivan County Soil and Water Conservation District for stream maintenance, bank stabilization and other field work for flood mitigation.

	2013 Amended	2014 Adopted
Budgetary Appropriations		
Contract Services	\$158,828	\$298,535
Total Budgetary Appropriations	\$158,828	\$298,535
Budgetary Revenues		
State Aid	\$58,030	\$0
Total Budgetary Revenues	\$58,030	\$0
County Share	\$100,798	\$298,535

Account Number	Description	2013 AMENDED BUDGET	2014 DEPARTMENT REQUEST	2014 RECOMMENDED	2014 ADOPTED
Department : A-8745 Budgetary Appropriat	- DPW FLOOD & EROSION CONTROL tions				
40.4040	SOIL/WATER CONSERVATION	\$158,828	\$279,450	\$198,535	\$198,535
47.4786	STREAM MAINTENANCE & FLOOD PREV	\$0	\$200,000	\$100,000	\$100,000
Total: Contract Service	ces	\$158,828	\$479,450	\$298,535	\$298,535
	Total Budgetary Appropriations for A-8745	\$158,828	\$479,450	\$298,535	\$298,535
Budgetary Revenues					
R3089.R167	ST AID GEN GOV - DEPARTMENTAL AID	\$(95,636)	\$0	\$0	\$0
Total: State Aid		\$(95,636)	\$0	\$0	\$0
	Total Budgetary Revenues for A-8745	\$(95,636)	\$0	\$0	\$0
	COUNTY SHARE	\$63,192	\$479,450	\$298,535	\$298,535

A-8810 SULLIVAN CO VETERANS CEMETERY

Mission Statement

This appropriation line provides funding for maintaince performed by the Division of Public Works at the Sullivan County Veterans Cemetery in Liberty, NY.

	2013 Amended	2014 Adopted
Budgetary Appropriations		•
Personal Services	\$0	\$0
Contract Services	\$5,905	\$4,825
Total Budgetary Appropriations	\$5,905	\$4,825
County Share	\$5,905	\$4,825

Account Number	Description	2013 AMENDED BUDGET	2014 DEPARTMENT REQUEST	2014 RECOMMENDED	2014 ADOPTED
Department : A-8810 Budgetary Appropria) - SULLIVAN CO VETERANS CEMETERY tions				
40.4015	PROPERTY MAINTENANCE	\$3,080	\$3,600	\$3,000	\$3,000
45.4526	PAINT	\$100	\$100	\$100	\$100
45.4530	HARDWARE/MISC SUPPLY	\$0	\$0	\$0	\$0
45.4532	SEED/MULCH ETC	\$850	\$700	\$700	\$700
45.4549	SAFETY	\$0	\$0	\$0	\$0
47.4710	DEPT MISC/OTHER	\$350	\$500	\$250	\$250
47.4717	BLDG/PROP/EQUIP REPAIRS&MAINTNCE	\$1,250	\$1,000	\$500	\$500
47.4766	CLEAN UP/BEAUTIFICATION	\$275	\$275	\$275	\$275
47.4779	BLDG/PROP MAINTNCE SERVICES	\$0	\$0	\$0	\$0
Total: Contract Servi	ces	\$5,905	\$6,175	\$4,825	\$4,825
	Total Budgetary Appropriations for A-8810	\$5,905	\$6,175	\$4,825	\$4,825
	COUNTY SHARE	\$5,905	\$6,175	\$4,825	\$4,825

Solid Waste

Mission Statement

The Department of Solid Waste is committed to responsive stewardship of the environment through the operation of the Sullivan County Landfill and five (5) solid waste transfer stations. In addition, the Department of Solid Waste promotes recycling throughout the County through a combination of outreach, education and enforcement of the County's recycling laws. Through these efforts and the operation of the Materials Recovery Facility (MRF), materials that would otherwise be discarded are put to beneficial reuse.

	2013 Amended	2014 Adopted
Budgetary Appropriations		
Personal Services	\$946,469	\$1,003,814
Equipment	\$20,000	\$81,000
Contract Services	\$5,719,600	\$5,443,128
Debt Service	\$1,141,250	\$1,122,000
Employee Benefits	\$564,669	\$633,466
Interfund Transfer Debt Service	\$5,032,891	\$4,940,789
Total Budgetary Appropriations	\$13,424,879	\$13,224,197
Budgetary Revenues		
Departmental Revenue	\$11,434,094	\$11,889,123
State Aid	\$42,000	\$0
Interfund Transfer General Fun	\$1,123,593	\$1,115,507
Total Budgetary Revenues	\$12,599,687	\$13,004,630
County Share	\$825,192	\$219,567
Positions	18	18

CL-8160 SOLID WASTE

<u>-</u>	2013 Amended	2014 Adopted
Budgetary Appropriations		
Personal Services	\$946,469	\$1,003,814
Equipment	\$20,000	\$81,000
Contract Services	\$5,719,600	\$5,443,128
Debt Service	\$0	\$0
Employee Benefits	\$472,747	\$536,674
Interfund Transfer Debt Ser	\$5,032,891	\$4,940,789
Total Budgetary Appropriations	\$12,191,707	\$12,005,405
Budgetary Revenues		
Departmental Revenue	\$11,434,094	\$11,889,123
State Aid	\$42,000	\$0
Interfund Transfer General	\$1,123,593	\$1,115,507
Total Budgetary Revenues	\$12,599,687	\$13,004,630
County Share	\$(407,980)	\$(999,225)
Positions	18	18

CL-8989-98 POST EMPLOYMENT BENEFITS

	2013 Amended	2014 Adopted
Budgetary Appropriations		
Employee Benefits	\$91,922	\$96,792
Total Budgetary Appropriations	\$91,922	\$96,792
County Share	\$91,922	\$96,792

CL-9730 BOND ANTICIPATION NOTES

	2013 Amended	2014 Adopted
Budgetary Appropriations		
Debt Service	\$1,141,250	\$1,122,000
Total Budgetary Appropriations	\$1,141,250	\$1,122,000
Occupator Obcurr	\$4.444.0F0	£4.400.000
County Share	\$1,141,250	\$1,122,000

CL8160 PUBLIC WORKS – REFUSE AND GARBAGE

Sullivan County Public Works is responsible for the operation and maintenance of Sullivan County's six solid waste convenience stations, including Ferndale, Mamakating, Rockland, Interim Western Sullivan, Highland and Monticello Transfer Stations. It is also responsible for the landfill facility and equipment, waste transport, and recycling program which includes the Materials Recovery Facility.

Refuse and Garbage receives funding through the collection of tipping fees, as well as the collection of the solid waste access fee which is collected from each parcel in Sullivan County which has the potential to generate solid waste. It is a non-mandated program.

Program Areas and Services

Actual County Cost of Program/Activity 2012: \$6,672,467

Service Provided by Program: Collection and handling of Municipal Solid Waste & Recyclables

Population Served by Program: All County residents and visitors

Solid Waste

SOLID WASTE

	AMENDED	REQUESTED	RECOMMENDED	ADOPTED
Personal Services:	2013	2014	2014	2014
AUTOMOTIVE MECHANIC	1	1	1	1
BUILDING MAINTENANCE MECHANIC	1	1	1	1
DIRECTOR OF SOLID WASTE	1	1	1	1
RECYCLING COORD	1	1	1	1
SOLID WASTE OPERATOR	14	14	14	14
	18	18	18	18

2014 BUDGET SALARIES BY DEPARTMENT

POSITION NUMBER		2013 BUDGET AMENDED	2014 BUDGET REQUESTED	2014 BUDGET RECOMMENDED	2014 BUDGET ADOPTED
CL-8160	SOLID WASTE	AWENDED	REQUESTED	RECOMMENDED	ADOPTED
1452	BUILDING MAINTENANCE MECHANIC	\$49,731	\$49,731	\$49,731	\$49,731
1575	RECYCLING COORD	\$62,609	\$62,609	\$62,609	\$62,609
2785	SOLID WASTE OPERATOR	\$50,642	\$50,642	\$50,642	\$50,642
2786	SOLID WASTE OPERATOR	\$50,642	\$50,642	\$50,642	\$50,642
2787	SOLID WASTE OPERATOR	\$50,642	\$50,642	\$50,642	\$50,642
2788	SOLID WASTE OPERATOR	\$50,642	\$50,642	\$50,642	\$50,642
2789	SOLID WASTE OPERATOR	\$50,642	\$50,642	\$50,642	\$50,642
2791	SOLID WASTE OPERATOR	\$50,642	\$50,642	\$50,642	\$50,642
2792	SOLID WASTE OPERATOR	\$50,642	\$50,642	\$50,642	\$50,642
2793	SOLID WASTE OPERATOR	\$50,642	\$50,642	\$50,642	\$50,642
2794	SOLID WASTE OPERATOR	\$50,642	\$50,642	\$50,642	\$50,642
2795	SOLID WASTE OPERATOR	\$50,642	\$50,642	\$50,642	\$50,642
2796	SOLID WASTE OPERATOR	\$50,642	\$50,642	\$50,642	\$50,642
2797	SOLID WASTE OPERATOR	\$50,642	\$50,642	\$50,642	\$50,642
2798	SOLID WASTE OPERATOR	\$50,642	\$50,642	\$50,642	\$50,642
2799	SOLID WASTE OPERATOR	\$50,642	\$50,642	\$50,642	\$50,642
2824	AUTOMOTIVE MECHANIC	\$49,731	\$49,731	\$49,731	\$49,731
2913	DIRECTOR OF SOLID WASTE	\$68,000	\$68,000	\$68,000	\$68,000

Account Number	Description	2013 AMENDED BUDGET	2014 DEPARTMENT REQUEST	2014 RECOMMENDED	2014 ADOPTED
Department : CL-8160 Budgetary Appropriat					
10.1011	REGULAR PAY	\$881,509	\$939,059	\$952,559	\$952,559
10.1012	OVERTIME PAY	\$41,000	\$10,000	\$10,000	\$10,000
10.1012	LONGEVITY	\$41,440	\$41,255	\$10,000 \$41,255	\$41,255
Total: Personal Service		\$963,949	\$990,314	\$1,003,814	\$1,003,814
21.2103	MACHINERY/EQUIPMENT	\$20,000	\$101,000	\$81,000	\$81,000
21.2105	AUTOMOTIVE EQUIP	\$0	\$0	\$0	\$0
Total: Equipment	7676767172 2401	\$20,000	\$101,000	\$81,000	\$81,000
40.4006	ENGINEER/ARCHITECT/DESIGN SERV	\$120,000	\$105,000	\$95,000	\$95,000
40.4013	CONTRACT OTHER	\$4,515,800	\$4,365,500	\$4,365,500	\$4,365,500
40.4015	PROPERTY MAINTENANCE	\$43,550	\$50,000	\$50,000	\$50,000
41.4104	MILEAGE/TOLLS	\$600	\$525	\$525	\$525
41.4105	REGISTRATION FEES	\$100	\$100	\$100	\$100
41.4106	REPAIRS/MAINTENANCE	\$255,000	\$200,000	\$200,000	\$200,000
41.4109	CO FLEET CHARGEBACK	\$1,000	\$750	\$200,000 \$750	\$750
42.4201	ADVERTISING	\$2,500	\$5,000	\$5,000	\$5,000
42.4203	OFFICE SUPPLIES	\$506	\$600	\$3,000 \$600	\$600
42.4204	POSTAGE	\$400	\$400		\$400
42.4205	PRINTING	\$4,750	\$5,000	\$400 ¢F.000	\$5,000
43.4301	SUPPLIES			\$5,000	
		\$5,500	\$5,500 \$120,000	\$5,500	\$5,500
44.4401	ELECTRIC	\$121,780		\$115,000	\$115,000
44.4404	PROPANE LAND LINES	\$38,825	\$35,500	\$35,500	\$35,500
44.4405	PHONE LAND LINES	\$7,540	\$7,500	\$7,500	\$7,500
44.4406	WIRELESS COMMUNICATIONS	\$660	\$700	\$700	\$700
44.4407	UTILITY OTHER	\$6,000	\$5,000	\$4,000	\$4,000
45.4501	SPEC DEPT SUPPLY MISC/OTHER	\$10,000	\$7,500	\$7,500	\$7,500
45.4505	BLDG/PROP MAINTENANCE	\$5,000	\$5,000	\$5,000	\$5,000
45.4524	LUMBER	\$0	\$0	\$0	\$0
45.4526	PAINT	\$150	\$250	\$250	\$250
45.4527	MISC STONE	\$5,500	\$3,000	\$3,000	\$3,000
45.4529	CONCRETE	\$0	\$0	\$0	\$0
45.4530	HARDWARE/MISC SUPPLY	\$0	\$0	\$0	\$0
45.4532	SEED/MULCH ETC	\$1,550	\$1,500	\$1,500	\$1,500
45.4540	PARTS/FLUIDS/FILTERS	\$14,500	\$20,000	\$20,000	\$20,000
45.4541	SM EQUIP TOOLS APPLNCS, SM ELECT	\$800	\$800	\$800	\$800
45.4542	WELDING	\$400	\$150	\$150	\$150
45.4547	CHEMICALS	\$32,250	\$25,000	\$20,000	\$20,000
45.4548	ELECTRICAL/PLUMBING	\$707	\$0	\$0	\$0
45.4549	SAFETY	\$2,500	\$2,000	\$2,000	\$2,000
46.4602	EMPL MEAL ALLOWANCE	\$50	\$50	\$50	\$50
46.4603	EMPL UNIFORM ALLOWANCE	\$4,805	\$4,800	\$4,800	\$4,800
46.4607	ANSWERING SERVICE	\$1,482	\$1,482	\$1,482	\$1,482
46.4609	SPECIAL SERV/OTHER	\$100,000	\$100,000	\$100,000	\$100,000
46.4611	EMPL SAFETY/PHYSICAL EXAMS	\$1,400	\$1,500	\$1,500	\$1,500
46.4644	INTERDEPARTMENTAL CHARGEBACK	\$85,178	\$86,341	\$83,671	\$83,671
47.4701	RENTALS	\$17,500	\$15,000	\$15,000	\$15,000
47.4702	EQUIP SERVICE/REPAIRS	\$0	\$0	\$0	\$0
47.4703	DUES	\$150	\$150	\$150	\$150
47.4708	INSURANCE	\$11,740	\$14,000	\$14,000	\$14,000
47.4710	DEPT MISC/OTHER	\$50	\$100	\$100	\$100
47.4712	EQUIP CALIBRATION	\$5,000	\$5,000	\$5,000	\$5,000

		2013	2014	2014	2014
Account Number	Description	AMENDED BUDGET	DEPARTMENT REQUEST	RECOMMENDED	ADOPTED
Department : CL-816 Budgetary Appropria					
17.4717	BLDG/PROP/EQUIP REPAIRS&MAINTNCE	\$239,100	\$150,000	\$125,000	\$125,000
7.4720	LABORATORY/XRAY EXPENSE	\$85,000	\$80,000	\$80,000	\$80,000
7.4730	JANITORIAL EXPENSE	\$600	\$500	\$500	\$500
7.4732	BLDG/PROP ELECTRONIC MONITORING	\$750	\$600	\$600	\$600
7.4767	NYS/US REGLTRY FEES/FINES/ASSESS	\$60,000	\$60,000	\$60,000	\$60,000
7.4779	BLDG/PROP MAINTNCE SERVICES	\$11,447	\$0	\$0	\$0
otal: Contract Servi	ices	\$5,822,120	\$5,491,798	\$5,443,128	\$5,443,128
0.8001	FICA AND MEDICARE	\$72,952	\$75,541	\$77,446	\$77,446
0.8002	HLTH INSUR ACTIVE EMPLOYEE	\$226,233	\$260,057	\$258,117	\$252,161
0.8004	HLTH INSUR OPT OUT	\$3,950	\$3,750	\$3,750	\$3,750
0.8005	RETIREMENT	\$128,725	\$137,720	\$153,583	\$153,583
0.8006	WORKERS COMPENSATION	\$45,659	\$49,186	\$47,700	\$47,700
0.8007	DISABILITY	\$1,428	\$2,034	\$2,034	\$2,034
otal: Employee Ben	efits	\$478,947	\$528,288	\$542,630	\$536,674
0.9006	TRANSFERS DEBT SERVICE	\$5,032,891	\$4,940,789	\$4,940,789	\$4,940,789
otal: Interfund Trai	nsfer Debt Service	\$5,032,891	\$4,940,789	\$4,940,789	\$4,940,789
	Total Budgetary Appropriations for CL-8160	\$12,317,907	\$12,052,189	\$12,011,361	\$12,005,405
udgetary Revenues					
2130.R148	REF/GARBAGE FEE - COMMERCIAL HAULER LICENSE	\$(5,000)	\$(4,500)	\$(4,500)	\$(4,500)
2130.R247	REF/GARBAGE FEE - MISC FEE/REIMBURSMNT	\$(4,715,000)	\$(4,733,194)	\$(4,733,194)	\$(4,983,194)
2130.R410	REF/GARBAGE FEE - FERNDALE TRANSFER STATION	\$(170,000)	\$(188,357)	\$(188,357)	\$(188,357)
2130.R411	REF/GARBAGE FEE - HIGHLAND TRANSFER STATION	\$(145,000)	\$(153,731)	\$(153,731)	\$(153,731)
2130.R412	REF/GARBAGE FEE - MAMAKATING TRANSFER STATION	\$(55,000)	\$(60,635)	\$(60,635)	\$(60,635
2130.R413	REF/GARBAGE FEE - ROCKLAND TRANSFER STATION	\$(145,000)	\$(156,898)	\$(156,898)	\$(156,898
2130.R414	REF/GARBAGE FEE - WESTERN SULL TRANSFER	\$(80,000)	\$(84,737)	\$(84,737)	\$(84,737
401.R223	INTEREST EARNED - INTEREST	\$0	\$0	\$0	\$0
2651.R247	SALE REF/RECYCLING - MISC FEE/REIMBRUSMNT	\$(200,000)	\$(352,784)	\$(352,784)	\$(352,784)
2651.R318	SALE REF/RECYCLING - TIRES	\$0	\$(28,659)	\$(28,659)	\$(28,659)
2710.R338	PREMIUM ON DEBT - OTHER	\$0	\$0	\$0	\$0
2770.R247	MISC REVENUE - MISC FEE/REIMBURSMNT	\$(5,919,094)	\$(5,875,628)	\$(5,875,628)	\$(5,875,628)
otal: Departmental	Revenue	\$(11,434,094)	\$(11,639,123)	\$(11,639,123)	\$(11,889,123
3989.R167	ST AID HOME/COMM ASSIST - DEPARTMENTAL AID	\$(42,000)	\$0	\$0	\$0
otal: State Aid		\$(42,000)	\$0	\$0	\$0
5031.R166	INTERFUND TRANSFR - DEBT SERVICE FUND	\$0	\$0	\$0	\$0
5031.R209	INTERFUND TRANSFR - GENERAL FUND	\$(1,123,593)	\$(1,122,000)	\$(1,122,000)	\$(1,115,507
otal: Interfund Trai	nsfer General Fund	\$(1,123,593)	\$(1,122,000)	\$(1,122,000)	\$(1,115,507)
	Total Budgetary Revenues for CL-8160	\$(12,599,687)	\$(12,761,123)	\$(12,761,123)	\$(13,004,630)
	COUNTY SHARE	\$(281,780)	\$(708,934)	\$(749,762)	\$(999,225)

Account Number Department : CL-8989- Budgetary Appropriation	Description 98 - OTHER HOME & COMMUNITY SERVICES - POST EMPLOYMENT BE ons	2013 AMENDED BUDGET	2014 DEPARTMENT REQUEST	2014 RECOMMENDED	2014 ADOPTED
80.8003	HLTH INSUR RETIREES	\$91,922	\$100,356	\$97,329	\$96,792
80.8008	UNEMPLOYMENT	\$0	\$0	\$0	\$0
Total: Employee Benefi	ts	\$91,922	\$100,356	\$97,329	\$96,792
	Total Budgetary Appropriations for CL-8989-98 COUNTY SHARE	\$91,922 \$91,922	\$100,356 \$100,356	\$97,329 \$97,329	\$96,792 \$96,792

Account Number Department : CL-9730 Budgetary Appropriati	Description - BOND ANTICIPATION NOTES ons	2013 AMENDED BUDGET	2014 DEPARTMENT REQUEST	2014 RECOMMENDED	2014 ADOPTED
60.6001	DEBT SERV PRINCIPAL B.A.N.	\$1,100,000	\$1,100,000	\$1,100,000	\$1,100,000
70.7001	DEBT SERV INTEREST B.A.N.	\$41,250	\$22,000	\$22,000	\$22,000
Total: Debt Service		\$1,141,250	\$1,122,000	\$1,122,000	\$1,122,000
	Total Budgetary Appropriations for CL-9730	\$1,141,250	\$1,122,000	\$1,122,000	\$1,122,000
	COUNTY SHARE	\$1,141,250	\$1,122,000	\$1,122,000	\$1,122,000

DPW County Road

Mission Statement

The Sullivan County Road Fund includes the Depertment of Engineering, Sign Shop, Road and Bridge Maintenance, and Snow Removal. Services funded through the County Road Fund are meant to maintain the County's network of highway infrastructure.

	2013 Amended	2014 Adopted
Budgetary Appropriations		
Personal Services	\$3,731,616	\$4,057,079
Equipment	\$0	\$0
Contract Services	\$5,543,398	\$9,823,521
Debt Service	\$423,750	\$1,140,306
Employee Benefits	\$2,969,600	\$3,149,402
Interfund Transfer Debt Service	\$1,840,195	\$1,954,317
Total Budgetary Appropriations	\$14,508,559	\$20,124,625
Budgetary Revenues		
Departmental Revenue	\$356,167	\$431,981
State Aid	\$2,634,636	\$3,659,250
Federal Aid	\$570,064	\$3,207,200
Interfund Transfer General Fun	\$10,667,658	\$11,605,194
Total Budgetary Revenues	\$14,228,525	\$18,903,625
County Share	\$280,034	\$1,221,000
Positions	68	69

D-3310 TRAFFIC CONTROL

	2013 Amended	2014 Adopted
Budgetary Appropriations		
Personal Services	\$205,602	\$281,437
Equipment	\$0	\$0
Contract Services	\$246,423	\$258,925
Employee Benefits	\$167,321	\$180,173
Total Budgetary Appropriations	\$619,346	\$720,535
County Share	\$619,346	\$720,535
Positions	5	5

D-3989-98 POST EMPLOYMENT BENEFITS

	2013 Amended	2014 Adopted
Budgetary Appropriations		
Employee Benefits	\$93,575	\$95,422
Total Budgetary Appropriations	\$93,575	\$95,422
County Share	\$93,575	\$95,422

D-5020 ENGINEERING

	2013 Amended	2014 Adopted
Budgetary Appropriations		
Personal Services	\$649,658	\$780,957
Equipment	\$0	\$0
Contract Services	\$312,935	\$233,435
Employee Benefits	\$348,139	\$415,676
Total Budgetary Appropriations	\$1,310,732	\$1,430,068
County Share	\$1,310,732	\$1,430,068
Positions	10	11

D-5110-45 DPW - ROAD MAINTENANCE

	2013 Amended	2014 Adopted
Budgetary Appropriations		
Personal Services	\$2,262,433	\$2,770,685
Equipment	\$0	\$0
Contract Services	\$557,235	\$1,091,200
Employee Benefits	\$1,455,043	\$1,714,943
Total Budgetary Appropriations	\$4,274,711	\$5,576,828
County Share	\$4,274,711	\$5,576,828
Positions	53	53

D-5110-46 DPW - BRIDGE MAINTENANCE

	2013 Amended	2014 Adopted
Budgetary Appropriations		
Personal Services	\$0	\$0
Equipment	\$0	\$0
Contract Services	\$108,614	\$3,098,050
Employee Benefits	\$0	\$0
Total Budgetary Appropriations	\$108,614	\$3,098,050
County Share	\$108,614	\$3,098,050

D-5110-47 DPW - CHIPS IMPROVEMENTS

	2013 Amended	2014 Adopted
Budgetary Appropriations		
Personal Services	\$261,053	\$0
Contract Services	\$2,196,773	\$3,210,000
Employee Benefits	\$116,716	\$0
Total Budgetary Appropriations	\$2,574,542	\$3,210,000
County Share	\$2,574,542	\$3,210,000

D-5142 SNOW REMOVAL

	2013 Amended	2014 Adopted	
Budgetary Appropriations			
Personal Services	\$352,870	\$224,000	
Equipment	\$0	\$0	
Contract Services	\$2,121,418	\$1,931,911	
Employee Benefits	\$40,776	\$29,452	
Total Budgetary Appropriations	\$2,515,064	\$2,185,363	
County Share	\$2,515,064	\$2,185,363	

D-5989-98 POST EMPLOYMENT BENEFITS

	2013 Amended	2014 Adopted
Budgetary Appropriations		
Employee Benefits	\$748,030	\$713,736
Total Budgetary Appropriations	\$748,030	\$713,736
County Share	\$748,030	\$713,736

D-9730 BOND ANTICIPATION NOTES

	2013 Amended	2014 Adopted
Budgetary Appropriations		
Debt Service	\$423,750	\$1,140,306
Total Budgetary Appropriations	\$423,750	\$1,140,306
County Share	\$423,750	\$1,140,306

D-9901 INTERFUND TRANSFERS

	2013 Amended	2014 Adopted
Budgetary Appropriations		
Interfund Transfer Debt Ser	\$1,840,195	\$1,954,317
Total Budgetary Appropriations	\$1,840,195	\$1,954,317
County Share	\$1,840,195	\$1,954,317

D-9998 COUNTY ROAD FUND REVENUES

	2013 Amended	2014 Adopted
Budgetary Revenues		
Departmental Revenue	\$356,167	\$431,981
State Aid	\$2,634,636	\$3,659,250
Federal Aid	\$570,064	\$3,207,200
Interfund Transfer General	\$10,667,658	\$11,605,194
Total Budgetary Revenues	\$14,228,525	\$18,903,625
County Share	\$(14,228,525)	\$(18,903,625)

D3310 PUBLIC WORKS – SIGN SHOP/TRAFFIC CONTROL

Sullivan County Public Works operates a Sign Shop in Barryville which fabricates and installs road signs, as well as stripes highways, parking lots, etc. This work is done not only for County signs and highways but the work is contracted out to other municipalities as well. Staff assigned to this operation are also involved in snow removal.

The sign shop receives no outside funding. It is a non-mandated program.

Program Areas and Services

Actual County Cost of Program/Activity 2012: \$608,476

Service Provided by Program: Fabricate and install signs; highway and parking lot striping

Population Served by Program: All County residents and visitors, as well as County municipalities

DPW County Road

TRAFFIC CONTROL

	AMENDED	REQUESTED	RECOMMENDED	ADOPTED
Personal Services:	2013	2014	2014	2014
ASST SIGN INSTALLER	1	1	1	1
SIGN FABRICATOR	1	1	1	1
SIGN INSTALLER	1	1	1	1
SIGN SHOP PAINTER II	1	1	1	1
SIGN SHOP SUPERVISOR	1	1	1	1
		5	5	5

2014 BUDGET SALARIES BY DEPARTMENT

POSITION NUMBER	POSITION DESCRIPTION	2013 BUDGET AMENDED	2014 BUDGET REQUESTED	2014 BUDGET RECOMMENDED	2014 BUDGET ADOPTED
D-3310	TRAFFIC CONTROL				
1366	SIGN SHOP PAINTER II	\$49,731	\$49,731	\$49,731	\$49,731
1417	SIGN INSTALLER	\$49,731	\$49,731	\$49,731	\$49,731
1420	SIGN SHOP SUPERVISOR	\$61,583	\$61,583	\$61,583	\$61,583
1437	SIGN FABRICATOR	\$49,731	\$49,731	\$49,731	\$49,731
1481	ASST SIGN INSTALLER	\$47,206	\$47,206	\$47,206	\$47,206

Account Number	Description	2013 AMENDED BUDGET	2014 DEPARTMENT REQUEST	2014 RECOMMENDED	2014 ADOPTED
) - TRAFFIC CONTROL	7.1.1.1.2.1.2.2.2.2.2.1.		RECOMMENDED	ADOFTED
Budgetary Appropria					
, , , , ,					
10.1011	REGULAR PAY	\$186,637	\$257,982	\$261,732	\$261,732
10.1012	OVERTIME PAY	\$2,500	\$2,500	\$2,500	\$2,500
10.1013	LONGEVITY	\$16,465	\$17,205	\$17,205	\$17,205
Total: Personal Servi	ces	\$205,602	\$277,687	\$281,437	\$281,437
41.4105	REGISTRATION FEES	\$1,620	\$0	\$0	\$0
42.4203	OFFICE SUPPLIES	\$225	\$225	\$225	\$225
42.4206	PUBLICATIONS	\$150	\$150	\$150	\$150
43.4301	SUPPLIES	\$500	\$500	\$500	\$500
44.4401	ELECTRIC	\$10,250	\$10,000	\$10,000	\$10,000
44.4406	WIRELESS COMMUNICATIONS	\$350	\$0	\$0	\$0
45.4501	SPEC DEPT SUPPLY MISC/OTHER	\$800	\$0	\$0	\$0
45.4511	PAINT - TRAFFIC	\$0	\$0	\$0	\$0
45.4512	GLASS BEADS	\$11,590	\$35,000	\$35,000	\$35,000
45.4513	SIGN MATERIAL	\$32,000	\$40,000	\$40,000	\$40,000
45.4515	REFLECTIVE SHEETS	\$0	\$0	\$0	\$0
45.4516	POSTS, NUTS, BOLTS	\$0	\$0	\$0	\$0
45.4517	BARICADES, LIGHTS, CONES	\$49,248	\$15,000	\$15,000	\$15,000
45.4526	PAINT	\$128,600	\$150,000	\$150,000	\$150,000
45.4530	HARDWARE/MISC SUPPLY	\$0	\$0	\$0	\$0
45.4540	PARTS/FLUIDS/FILTERS	\$2,700	\$1,500	\$1,500	\$1,500
45.4541	SM EQUIP TOOLS APPLNCS, SM ELECT	\$1,000	\$500	\$500	\$500
45.4548	ELECTRICAL/PLUMBING	\$0	\$0	\$0	\$0
45.4549	SAFETY	\$3,650	\$4,000	\$4,000	\$4,000
46.4602	EMPL MEAL ALLOWANCE	\$10	\$0	\$0	\$0
46.4603	EMPL UNIFORM ALLOWANCE	\$1,580	\$1,650	\$1,650	\$1,650
46.4611	EMPL SAFETY/PHYSICAL EXAMS	\$500	\$400	\$400	\$400
47.4702	EQUIP SERVICE/REPAIRS	\$0	\$0	\$0	\$0
47.4717	BLDG/PROP/EQUIP REPAIRS&MAINTNCE	\$1,650	\$0	\$0	\$0
Total: Contract Servi	ces	\$246,423	\$258,925	\$258,925	\$258,925
80.8001	FICA AND MEDICARE	\$21,284	\$21,128	\$21,656	\$21,656
80.8002	HLTH INSUR ACTIVE EMPLOYEE	\$94,242	\$102,538	\$103,545	\$101,500
80.8005	RETIREMENT	\$38,375	\$38,666	\$43,060	\$43,060
80.8006	WORKERS COMPENSATION	\$13,084	\$13,809	\$13,392	\$13,392
80.8007	DISABILITY	\$336	\$565	\$565	\$565
Total: Employee Ben	efits	\$167,321	\$176,706	\$182,218	\$180,173
	Total Budgetary Appropriations for D-3310	\$619,346	\$713,318	\$722,580	\$720,535
	COUNTY SHARE	\$619,346	\$713,318	\$722,580	\$720,535

Account Number Department : D-3989- Budgetary Appropriati	Description 98 - OTHER PUBLIC SAFETY - POST EMPLOYMENT BENEFITS ons	2013 AMENDED BUDGET	2014 DEPARTMENT REQUEST	2014 RECOMMENDED	2014 ADOPTED
80.8003	HLTH INSUR RETIREES	\$93,575	\$98,936	\$95,952	\$95,422
Total: Employee Benef	its	\$93,575	\$98,936	\$95,952	\$95,422
	Total Budgetary Appropriations for D-3989-98	\$93,575	\$98,936	\$95,952	\$95,422
	COUNTY SHARE	\$93,575	\$98,936	\$95,952	\$95,422

D5020 PUBLIC WORKS – ENGINEERING

The Sullivan County Public Works Engineering Department is divided into several units to provide a multitude of functions. These units include Bridges, Buildings, Highways, and Lands & Claims/Permits. While the individual units work together, each also requires staff with specialized skills in order to perform its unique functions. The Engineering Department provides support for the DPW Operations staff through engineering assessment and design services for all County infrastructures. This includes the provision for construction oversight and materials testing. The Engineering Department regularly provides project consultant management on federally and state funded projects.

The Engineering Department receives some funding from reimbursements through FEMA, SOME, NYSDOT & FHWA for project administration, design and management. It is a non-mandated program.

Program Areas and Services

Actual County Cost of Program/Activity 2012: \$911,624

Service Provided by Program: Provide Professional Engineering services as required for the entire infrastructure controlled by the County of Sullivan, inclusive of but not limited to the County's 400 miles of highways, 400 bridges and 100 buildings; provides support to other County Departments for a variety of projects on request, such as the assistance provided to Emergency Management / Homeland Security with the County wide radio tower project, and the request to provide design services for a federally funded construction project at the Sullivan County Community College.

Population Served by Program: Travelling public as well as users of any resources transported over the roadway system

DPW County Road

ENGINEERING

	AMENDED	REQUESTED	RECOMMENDED	ADOPTED
Personal Services:	2013	2014	2014	2014
BRIDGE ENGINEER	1	1	1	1
BUILDING ENGINEER	0	0	1	1
CIVIL ENGINEER	1	1	1	1
DEP. COMM PUB WKS-ENG	1	1	1	1
ENGINEERING AIDE	1	1	1	1
ENGINEERING TECHNICIAN	2	2	2	2
JUNIOR BUILDINGS ENGINEER	1	1	1	1
JUNIOR CIVIL ENGINEER	2	2	2	2
LAND & CLAIMS ADJUSTER	1	1	1	1
	10	10	11	11

2014 BUDGET SALARIES BY DEPARTMENT

POSITION	POSITION	2013 BUDGET	2014 BUDGET	2014 BUDGET	2014 BUDGET
NUMBER	DESCRIPTION	AMENDED	REQUESTED	RECOMMENDED	ADOPTED
D-5020	ENGINEERING				
	BUILDING ENGINEER	\$0	\$0	\$80,464	\$80,464
1359	JUNIOR CIVIL ENGINEER	\$62,609	\$62,609	\$62,609	\$62,609
1455	JUNIOR BUILDINGS ENGINEER	\$62,609	\$62,609	\$62,609	\$62,609
1477	JUNIOR CIVIL ENGINEER	\$62,609	\$62,609	\$62,609	\$62,609
1482	ENGINEERING TECHNICIAN	\$57,163	\$57,163	\$57,163	\$57,163
1491	ENGINEERING TECHNICIAN	\$57,163	\$57,163	\$57,163	\$57,163
1509	ENGINEERING AIDE	\$47,206	\$47,206	\$47,206	\$47,206
1513	BRIDGE ENGINEER	\$81,388	\$81,388	\$81,388	\$81,388
1559	DEP. COMM PUB WKS-ENG	\$89,349	\$89,349	\$89,349	\$89,349
1588	LAND & CLAIMS ADJUSTER	\$62,609	\$62,609	\$62,609	\$62,609
2036	CIVIL ENGINEER	\$81,388	\$81,388	\$81,388	\$81,388

Account Number	Description	2013 AMENDED BUDGET	2014 DEPARTMENT REQUEST	2014 RECOMMENDED	2014 ADOPTED
Department : D-5020	•	,	22.7	RECOMMENDED	ADOFTED
Budgetary Appropria					
10.1011	REGULAR PAY	\$618,643	\$664,093	\$751,307	\$751,307
10.1012	OVERTIME PAY	\$3,980	\$3,500	\$3,500	\$3,500
10.1013	LONGEVITY	\$27,035	\$26,150	\$26,150	\$26,150
Total: Personal Servi	ices	\$649,658	\$693,743	\$780,957	\$780,957
21.2106	ELECTRONIC/COMPUTER EQUIP	\$0	\$0	\$0	\$0
Total: Equipment		\$0	\$0	\$0	\$0
40.4006	ENGINEER/ARCHITECT/DESIGN SERV	\$295,000	\$230,000	\$220,000	\$220,000
41.4103	MEALS	\$0	\$25	\$25	\$25
41.4104	MILEAGE/TOLLS	\$25	\$0	\$0	\$0
41.4105	REGISTRATION FEES	\$600	\$600	\$600	\$600
41.4106	REPAIRS/MAINTENANCE	\$8,000	\$5,000	\$5,000	\$5,000
41.4109	CO FLEET CHARGEBACK	\$1,175	\$0	\$0	\$0
42.4201	ADVERTISING	\$50	\$200	\$200	\$200
42.4203	OFFICE SUPPLIES	\$1,210	\$1,500	\$1,500	\$1,500
42.4204	POSTAGE	\$125	\$125	\$125	\$125
42.4205	PRINTING	\$100	\$500	\$500	\$500
42.4206	PUBLICATIONS	\$125	\$125	\$125	\$125
43.4301	SUPPLIES	\$500	\$500	\$500	\$500
45.4530	HARDWARE/MISC SUPPLY	\$0	\$0	\$0	\$0
45.4541	SM EQUIP TOOLS APPLNCS, SM ELECT	\$1,150	\$500	\$500	\$500
46.4603	EMPL UNIFORM ALLOWANCE	\$1,960	\$1,800	\$1,800	\$1,800
46.4609	SPECIAL SERV/OTHER	\$350	\$500	\$500	\$500
46.4610	EMPL NOTARY/CERTIFICATION	\$60	\$60	\$60	\$60
46.4611	EMPL SAFETY/PHYSICAL EXAMS	\$300	\$350	\$350	\$350
46.4612	EMPL TRAINING	\$0	\$0	\$0	\$0
47.4702	EQUIP SERVICE/REPAIRS	\$855	\$750	\$750	\$750
47.4703	DUES	\$100	\$100	\$100	\$100
47.4710	DEPT MISC/OTHER	\$250	\$0	\$0	\$0
47.4712	EQUIP CALIBRATION	\$1,000	\$800	\$800	\$800
Total: Contract Servi	ices	\$312,935	\$243,435	\$233,435	\$233,435
80.8001	FICA AND MEDICARE	\$49,322	\$52,941	\$59,881	\$59,881
80.8002	HLTH INSUR ACTIVE EMPLOYEE	\$167,264	\$183,240	\$205,669	\$201,622
80.8004	HLTH INSUR OPT OUT	\$1,500	\$0	\$0	\$0
80.8005	RETIREMENT	\$95,893	\$96,886	\$119,486	\$119,486
80.8006	WORKERS COMPENSATION	\$33,320	\$34,602	\$33,557	\$33,557
80.8007	DISABILITY	\$840	\$1,130	\$1,130	\$1,130
Total: Employee Ben	efits	\$348,139	\$368,799	\$419,723	\$415,676
	Total Budgetary Appropriations for D-5020 COUNTY SHARE	\$1,310,732 \$1,310,732	\$1,305,977 \$1,305,977	\$1,434,115 \$1,434,115	\$1,430,068 \$1,430,068

D5110 PUBLIC WORKS – ROAD AND BRIDGE MAINTENANCE

The Sullivan County Public Works Road and Bridge Maintenance department builds, maintains and repairs the County's approximately 400 miles of highways, 400 bridges, numerous culverts, a variety of retaining walls, diverse drainage structures and other County infrastructure.

The Road and Bridge Maintenance department receives no outside funding. It is a non-mandated program.

Program Areas and Services

Actual County Cost of Program/Activity 2012: \$3,871,875

<u>Service Provided by Program:</u> Build, maintain and repair County's roads, bridges, culverts, retaining walls, drainage structures and other infrastructure.

Population Served by Program: Travelling public as well as users of any resources transported over the roadway system

DPW County Road

DPW - ROAD MAINTENANCE

Personal Services:	AMENDED 2013	REQUESTED 2014	RECOMMENDED 2014	ADOPTED 2014
BRIDGE CARPENTER	3	3	3	3
BRIDGE MAINTAINER I	1	1	1	1
BRIDGE MAINTAINER II	2	2	2	2
CONSTRUCTION EQUIPMENT OP I	12	12	12	12
CONSTRUCTION EQUIPMENT OP II	2	2	2	2
GENERAL CONSTRUCTION SUPERVISO	1	1	1	1
HYDRAULIC EXCAVATION EQUIP OP	3	3	3	3
LABORER I	8	8	8	8
LABORER II	5	5	5	5
MOTOR EQUIPMENT OPERATOR	9	9	9	9
ROAD MAINTENANCE SUPERINTENDENT	1	1	1	1
ROAD MAINTENANCE SUPERVISOR	5	5	5	5
WELDER II	1	1	1	1
	53	53	53	53

2014 BUDGET SALARIES BY DEPARTMENT

POSITION NUMBER	POSITION DESCRIPTION	2013 BUDGET AMENDED	2014 BUDGET REQUESTED	2014 BUDGET RECOMMENDED	2014 BUDGET ADOPTED
D-5110-45	DPW - ROAD MAINTENANCE	AMENDED	REGUESTES	NESSIMIENDED	ABO! ILD
1351	ROAD MAINTENANCE SUPERVISOR	\$61,853	\$61,853	\$61,853	\$61,853
1352	MOTOR EQUIPMENT OPERATOR	\$47,206	\$47,206	\$47,206	\$47,206
1354	ROAD MAINTENANCE SUPERVISOR	\$61,853	\$61,853	\$61,853	\$61,853
1358	GENERAL CONSTRUCTION SUPERVISO	\$61,853	\$61,853	\$61,853	\$61,853
1362	MOTOR EQUIPMENT OPERATOR	\$47,206	\$47,206	\$47,206	\$47,206
1370	CONSTRUCTION EQUIPMENT OP I	\$48,772	\$48,772	\$48,772	\$48,772
1374	CONSTRUCTION EQUIPMENT OP II	\$49,731	\$49,731	\$49,731	\$49,731
1375	CONSTRUCTION EQUIPMENT OP I	\$48,772	\$48,772	\$48,772	\$48,772
1384	CONSTRUCTION EQUIPMENT OP I	\$48,772	\$48,772	\$48,772	\$48,772
1390	LABORER I	\$36,384	\$36,384	\$36,384	\$36,384
1397	WELDER II	\$52,138	\$52,138	\$52,138	\$52,138
1399	CONSTRUCTION EQUIPMENT OP II	\$49,731	\$49,731	\$49,731	\$49,731
1406	CONSTRUCTION EQUIPMENT OP I	\$48,772	\$48,772	\$48,772	\$48,772
1409	LABORER I	\$36,384	\$36,384	\$36,384	\$36,384
1410	ROAD MAINTENANCE SUPERVISOR	\$61,853	\$61,853	\$61,853	\$61,853
1411	CONSTRUCTION EQUIPMENT OP I	\$48,772	\$48,772	\$48,772	\$48,772
1412	LABORER I	\$36,384	\$36,384	\$36,384	\$36,384
1415	ROAD MAINTENANCE SUPERVISOR	\$61,853	\$61,853	\$61,853	\$61,853
1418	ROAD MAINTENANCE SUPERINTENDENT	\$70,642	\$70,642	\$70,642	\$70,642
1427	CONSTRUCTION EQUIPMENT OP I	\$48,772	\$48,772	\$48,772	\$48,772
1429	CONSTRUCTION EQUIPMENT OP I	\$48,772	\$48,772	\$48,772	\$48,772
1431	BRIDGE MAINTAINER II	\$53,891	\$53,891	\$53,891	\$53,891

2014 BUDGET SALARIES BY DEPARTMENT

POSITION	POSITION	2013 BUDGET	2014 BUDGET	2014 BUDGET	2014 BUDGET
NUMBER	DESCRIPTION	AMENDED	REQUESTED	RECOMMENDED	ADOPTED
D-5110-45	DPW - ROAD MAINTENANCE				
1433	MOTOR EQUIPMENT OPERATOR	\$47,206	\$47,206	\$47,206	\$47,206
1434	CONSTRUCTION EQUIPMENT OP I	\$48,772	\$48,772	\$48,772	\$48,772
1440	HYDRAULIC EXCAVATION EQUIP OP	\$52,138	\$52,138	\$52,138	\$52,138
1442	MOTOR EQUIPMENT OPERATOR	\$47,206	\$47,206	\$47,206	\$47,206
1457	HYDRAULIC EXCAVATION EQUIP OP	\$52,138	\$52,138	\$52,138	\$52,138
1460	LABORER I	\$36,384	\$36,384	\$36,384	\$36,384
1462	CONSTRUCTION EQUIPMENT OP I	\$48,772	\$48,772	\$48,772	\$48,772
1464	ROAD MAINTENANCE SUPERVISOR	\$61,853	\$61,853	\$61,853	\$61,853
1470	CONSTRUCTION EQUIPMENT OP I	\$48,772	\$48,772	\$48,772	\$48,772
1472	MOTOR EQUIPMENT OPERATOR	\$47,206	\$47,206	\$47,206	\$47,206
1473	BRIDGE CARPENTER	\$49,731	\$49,731	\$49,731	\$49,731
1475	CONSTRUCTION EQUIPMENT OP I	\$48,772	\$48,772	\$48,772	\$48,772
1479	BRIDGE CARPENTER	\$49,731	\$49,731	\$49,731	\$49,731
1495	BRIDGE MAINTAINER II	\$53,891	\$53,891	\$53,891	\$53,891
1502	LABORER II	\$45,500	\$45,500	\$45,500	\$45,500
1503	LABORER I	\$36,384	\$36,384	\$36,384	\$36,384
1512	LABORER II	\$45,500	\$45,500	\$45,500	\$45,500
1516	LABORER II	\$45,500	\$45,500	\$45,500	\$45,500
1518	HYDRAULIC EXCAVATION EQUIP OP	\$52,138	\$52,138	\$52,138	\$52,138
1524	BRIDGE CARPENTER	\$49,731	\$49,731	\$49,731	\$49,731
1525	MOTOR EQUIPMENT OPERATOR	\$47,206	\$47,206	\$47,206	\$47,206
1536	LABORER II	\$45,500	\$45,500	\$45,500	\$45,500
1537	MOTOR EQUIPMENT OPERATOR	\$47,206	\$47,206	\$47,206	\$47,206
1538	LABORER I	\$36,384	\$36,384	\$36,384	\$36,384
1544	BRIDGE MAINTAINER I	\$47,206	\$47,206	\$47,206	\$47,206
1549	LABORER I	\$36,384	\$36,384	\$36,384	\$36,384
1564	LABORER I	\$36,384	\$36,384	\$36,384	\$36,384
2458	LABORER II	\$45,500	\$45,500	\$45,500	\$45,500
2846	MOTOR EQUIPMENT OPERATOR	\$47,206	\$47,206	\$47,206	\$47,206
2847	MOTOR EQUIPMENT OPERATOR	\$47,206	\$47,206	\$47,206	\$47,206
2848	CONSTRUCTION EQUIPMENT OP I	\$48,772	\$48,772	\$48,772	\$48,772

Account Number	Description	2013 AMENDED BUDGET	2014 DEPARTMENT REQUEST	2014 RECOMMENDED	2014 ADOPTED
Department : D-5110- Budgetary Appropriati	45 - MAINTENANCE OF ROADS AND BRIDGES - DPW - ROAD MAINTE ons				
10.1011	REGULAR PAY	\$2,099,088	\$2,446,261	\$2,622,395	\$2,622,395
10.1012	OVERTIME PAY	\$10,000	\$25,000	\$0	\$0
10.1013	LONGEVITY	\$152,065	\$148,290	\$148,290	\$148,290
10.1014	SHIFT DIFFERENTIAL PAY	\$1,280	\$0	\$0	\$0
Total: Personal Service	es	\$2,262,433	\$2,619,551	\$2,770,685	\$2,770,685
40.4037	PAVING	\$0	\$859,000	\$687,200	\$687,200
40.4038	CONSTRUCTION	\$52,266	\$0	\$0	\$0
42.4203	OFFICE SUPPLIES	\$312	\$350	\$350	\$350
44.4405	PHONE LAND LINES	\$0	\$0	\$0	\$0
44.4406	WIRELESS COMMUNICATIONS	\$4,360	\$3,600	\$3,600	\$3,600
45.4501	SPEC DEPT SUPPLY MISC/OTHER	\$3,000	\$1,000	\$1,000	\$1,000
45.4505	BLDG/PROP MAINTENANCE	\$3,500	\$4,000	\$4,000	\$4,000
45.4511	PAINT - TRAFFIC	\$0	\$0	\$0	\$0
45.4516	POSTS, NUTS, BOLTS	\$0	\$0	\$0	\$0
45.4518	ROAD SURFACE TREATMENT	\$174,400	\$1,725,000	\$125,000	\$125,000
45.4520	TRUE/LEVELING PATCH	\$0	\$0	\$0	\$0
45.4521	CULVERT PIPE	\$47,152	\$25,000	\$25,000	\$25,000
45.4522	GUIDERAIL	\$6,700	\$15,000	\$15,000	\$15,000
45.4524	LUMBER	\$0	\$0	\$0	\$0
45.4526	PAINT	\$1,000	\$1,000	\$1,000	\$1,000
45.4527	MISC STONE	\$199,000	\$125,000	\$125,000	\$125,000
45.4528	CATCH BASIN	\$2,510	\$5,000	\$5,000	\$5,000
45.4530	HARDWARE/MISC SUPPLY	\$0	\$0	\$0	\$0
45.4531	WATERPROOFING	\$0	\$25,000	\$25,000	\$25,000
45.4532	SEED/MULCH ETC	\$2,500	\$0	\$0	\$0
45.4536	WINTER MIX PATCH	\$0	\$12,000	\$12,000	\$12,000
45.4541	SM EQUIP TOOLS APPLNCS, SM ELECT	\$4,250	\$2,000	\$2,000	\$2,000
45.4548	ELECTRICAL/PLUMBING	\$0	\$0	\$0	\$0
45.4549	SAFETY	\$(5,000)	\$1,500	\$1,500	\$1,500
46.4602	EMPL MEAL ALLOWANCE	\$500	\$500	\$500	\$500
46.4603	EMPL UNIFORM ALLOWANCE	\$12,575	\$12,000	\$12,000	\$12,000
46.4604	REAL ESTATE TAXES	\$0	\$0	\$0	\$0
46.4611	EMPL SAFETY/PHYSICAL EXAMS	\$4,510	\$4,500	\$4,500	\$4,500
46.4612	EMPL TRAINING	\$4,140	\$0		\$1,500
47.4701	RENTALS	\$34,615	\$25,000	\$0 \$25,000	\$25,000
47.4708	INSURANCE	\$550	\$550	\$23,000 \$550	\$550
47.4710	DEPT MISC/OTHER	\$500	\$500		\$500
47.4710 47.4717	BLDG/PROP/EQUIP REPAIRS&MAINTNCE	\$2,225	\$5,000	\$500 ¢E 000	\$5,000
47.4720	LABORATORY/XRAY EXPENSE	\$1,170	\$10,000	\$5,000	\$10,000
47.4766	CLEAN UP/BEAUTIFICATION	\$500	\$500	\$10,000	\$500
47.4700 47.4779	BLDG/PROP MAINTNCE SERVICES	\$300 \$0	\$300 \$0	\$500	\$300 \$0
			\$2,863,000	\$0	
Total: Contract Service 80.8001	FICA AND MEDICARE	\$557,235 \$174,180	\$2,863,000 \$199,710	\$1,091,200 \$213,220	\$1,091,200 \$213,220
80.8002	HLTH INSUR ACTIVE EMPLOYEE	\$781,612	\$904,895	\$213,220 \$927,577	\$906,791
80.8004	HLTH INSUR OPT OUT	\$5,250	\$4,500	\$927,377 \$4,500	\$4,500
80.8005	RETIREMENT	\$3,230	\$378,853		\$458,187
80.8006	WORKERS COMPENSATION	\$132,536	\$130,305	\$458,187 \$126,369	\$126,369
80.8007	DISABILITY	\$132,536 \$4,368	\$130,305 \$5,876	\$126,369	\$126,369 \$5,876
80.8007 Total: Employee Bene f				\$5,876	
rotai: Employee Benet	ICS	\$1,455,043	\$1,624,139	\$1,735,729	\$1,714,943

			2013	2014	2014	2014
Account Number	Description		AMENDED BUDGET	DEPARTMENT REQUEST	RECOMMENDED	ADOPTED
		COUNTY SHARE	\$4,274,711	\$7,106,690	\$5,597,614	\$5,576,828

Account Number	Description	2013 AMENDED BUDGET	2014 DEPARTMENT REQUEST	2014 RECOMMENDED	2014 ADOPTED
Department : D-5110 Budgetary Appropria	0-46 - MAINTENANCE OF ROADS AND BRIDGES - DPW - BRIDGE MAINT ations				
40.4038	CONSTRUCTION	\$87,341	\$2,895,000	\$2,895,000	\$2,895,000
42.4203	OFFICE SUPPLIES	\$56	\$50	\$50	\$50
45.4501	SPEC DEPT SUPPLY MISC/OTHER	\$515	\$3,500	\$3,500	\$3,500
45.4516	POSTS, NUTS, BOLTS	\$0	\$0	\$0	\$0
45.4520	TRUE/LEVELING PATCH	\$0	\$0	\$0	\$0
45.4523	REINFORCING STEEL	\$0	\$0	\$0	\$0
45.4524	LUMBER	\$0	\$0	\$0	\$0
45.4525	BRIDGE MATERIAL & SUPPLIES	\$5,027	\$270,000	\$150,000	\$150,000
45.4526	PAINT	\$175	\$0	\$0	\$0
45.4527	MISC STONE	\$6,500	\$25,000	\$25,000	\$25,000
45.4529	CONCRETE	\$0	\$0	\$0	\$0
45.4530	HARDWARE/MISC SUPPLY	\$0	\$0	\$0	\$0
45.4532	SEED/MULCH ETC	\$0	\$0	\$0	\$0
45.4541	SM EQUIP TOOLS APPLNCS, SM ELECT	\$5,900	\$3,000	\$3,000	\$3,000
45.4542	WELDING	\$725	\$0	\$0	\$0
45.4549	SAFETY	\$1,500	\$1,500	\$1,500	\$1,500
47.4701	RENTALS	\$850	\$15,000	\$15,000	\$15,000
47.4717	BLDG/PROP/EQUIP REPAIRS&MAINTNCE	\$25	\$5,000	\$5,000	\$5,000
47.4779	BLDG/PROP MAINTNCE SERVICES	\$0	\$0	\$0	\$0
Total: Contract Servi	ices	\$108,614	\$3,218,050	\$3,098,050	\$3,098,050
	Total Budgetary Appropriations for D-5110-46 COUNTY SHARE	\$108,614 \$108,614	\$3,218,050 \$3,218,050	\$3,098,050 \$3,098,050	\$3,098,050 \$3,098,050

Account Number	Description	2013 AMENDED BUDGET	2014 DEPARTMENT REQUEST	2014 RECOMMENDED	2014 ADOPTED
	0-47 - MAINTENANCE OF ROADS AND BRIDGES - DPW - CHIPS IMPROV				
10.1011	REGULAR PAY	\$261,053	\$0	\$0	\$0
Total: Personal Servi	ces	\$261,053	\$0	\$0	\$0
40.4006	ENGINEER/ARCHITECT/DESIGN SERV	\$139,600	\$250,000	\$250,000	\$250,000
40.4037	PAVING	\$0	\$0	\$0	\$0
40.4038	CONSTRUCTION	\$1,400,000	\$1,800,000	\$1,800,000	\$1,800,000
41.4109	CO FLEET CHARGEBACK	\$124,283	\$0	\$0	\$0
45.4501	SPEC DEPT SUPPLY MISC/OTHER	\$0	\$0	\$0	\$0
45.4513	SIGN MATERIAL	\$0	\$100,000	\$100,000	\$100,000
45.4518	ROAD SURFACE TREATMENT	\$140,900	\$0	\$0	\$0
45.4519	OIL SURFACE TREATMENT	\$0	\$0	\$0	\$0
45.4520	TRUE/LEVELING PATCH	\$0	\$0	\$0	\$0
45.4521	CULVERT PIPE	\$0	\$0	\$0	\$0
45.4522	GUIDERAIL	\$15,809	\$100,000	\$100,000	\$100,000
45.4523	REINFORCING STEEL	\$0	\$0	\$0	\$0
45.4525	BRIDGE MATERIAL & SUPPLIES	\$303,081	\$610,000	\$610,000	\$610,000
45.4526	PAINT	\$1,000	\$0	\$0	\$0
45.4527	MISC STONE	\$17,000	\$350,000	\$350,000	\$350,000
45.4529	CONCRETE	\$0	\$0	\$0	\$0
45.4530	HARDWARE/MISC SUPPLY	\$0	\$0	\$0	\$0
45.4531	WATERPROOFING	\$0	\$0	\$0	\$0
46.4609	SPECIAL SERV/OTHER	\$0	\$0	\$0	\$0
47.4701	RENTALS	\$53,500	\$0	\$0	\$0
47.4720	LABORATORY/XRAY EXPENSE	\$1,600	\$0	\$0	\$0
Total: Contract Servi	ces	\$2,196,773	\$3,210,000	\$3,210,000	\$3,210,000
80.8001	FICA AND MEDICARE	\$16,860	\$0	\$0	\$0
80.8002	HLTH INSUR ACTIVE EMPLOYEE	\$74,665	\$0	\$0	\$0
80.8005	RETIREMENT	\$18,666	\$0	\$0	\$0
80.8006	WORKERS COMPENSATION	\$6,525	\$0	\$0	\$0
Total: Employee Bene	efits	\$116,716	\$0	\$0	\$0
	Total Budgetary Appropriations for D-5110-47 COUNTY SHARE	\$2,574,542 \$2,574,542	\$3,210,000 \$3,210,000	\$3,210,000 \$3,210,000	\$3,210,000 \$3,210,000

D5142 PUBLIC WORKS – SNOW AND ICE REMOVAL

Public Works Snow and Ice Removal consists of snow and ice control on approximately 400 miles of County highway. Approximately one-half of this mileage is maintained by County forces whereas the remaining half is maintained by towns under contract with the County.

The Snow and Ice Removal department receives no outside funding. It is a non-mandated program.

Program Areas and Services

Actual County Cost of Program/Activity 2012: \$1,791,523

Service Provided by Program: Snow and Ice Control on approximately 400 miles of County highway

Population Served by Program: Travelling public as well as users of any resources transported over the roadway system

Account Number	Description	2013 AMENDED BUDGET	2014 DEPARTMENT REQUEST	2014 RECOMMENDED	2014 ADOPTED
Department : D-5142 Budgetary Appropriat					
10.1011	REGULAR PAY	\$115,040	\$100,000	\$100,000	\$100,000
10.1012	OVERTIME PAY	\$218,225	\$140,000	\$110,000	\$110,000
10.1014	SHIFT DIFFERENTIAL PAY	\$2,185	\$2,000	\$2,000	\$2,000
10.1015	OTHER PAY	\$17,420	\$12,000	\$12,000	\$12,000
Total: Personal Service	ces	\$352,870	\$254,000	\$224,000	\$224,000
21.2103	MACHINERY/EQUIPMENT	\$0	\$0	\$0	\$0
Total: Equipment		\$0	\$0	\$0	\$0
40.4001	AGENCIES	\$1,053,498	\$1,077,911	\$1,077,911	\$1,077,911
45.4533	LIQUID ICE CNTRL MATERIAL	\$3,500	\$4,000	\$4,000	\$4,000
45.4534	SAND ICE CONTROL	\$0	\$40,000	\$40,000	\$40,000
45.4541	SM EQUIP TOOLS APPLNCS, SM ELECT	\$2,500	\$0	\$0	\$0
45.4546	BULK ROAD AND BAG SALT	\$1,050,000	\$800,000	\$800,000	\$800,000
46.4602	EMPL MEAL ALLOWANCE	\$11,920	\$10,000	\$10,000	\$10,000
Total: Contract Service	ces	\$2,121,418	\$1,931,911	\$1,931,911	\$1,931,911
80.8001	FICA AND MEDICARE	\$27,206	\$19,431	\$17,136	\$17,136
80.8006	WORKERS COMPENSATION	\$13,570	\$12,700	\$12,316	\$12,316
Total: Employee Bene	efits	\$40,776	\$32,131	\$29,452	\$29,452
	Total Budgetary Appropriations for D-5142 COUNTY SHARE	\$2,515,064 \$2,515,064	\$2,218,042 \$2,218,042	\$2,185,363 \$2,185,363	\$2,185,363 \$2,185,363

Account Number Department : D-5989-9 Budgetary Appropriation	Description 08 - OTHER TRANSPORTATION - POST EMPLOYMENT BENEFITS ons	2013 AMENDED BUDGET	2014 DEPARTMENT REQUEST	2014 RECOMMENDED	2014 ADOPTED
80.8003	HLTH INSUR RETIREES	\$748,030	\$740,015	\$717,698	\$713,736
80.8008	UNEMPLOYMENT	\$0	\$0	\$0	\$0
Total: Employee Benefi	ts	\$748,030	\$740,015	\$717,698	\$713,736
	Total Budgetary Appropriations for D-5989-98 COUNTY SHARE	\$748,030 \$748,030	\$740,015 \$740,015	\$717,698 \$717,698	\$713,736 \$713,736

Account Number Department : D-9730 - Budgetary Appropriati	Description - BOND ANTICIPATION NOTES ons	2013 AMENDED BUDGET	2014 DEPARTMENT REQUEST	2014 RECOMMENDED	2014 ADOPTED
60.6001	DEBT SERV PRINCIPAL B.A.N.	\$400,000	\$1,100,000	\$1,100,000	\$1,100,000
70.7001	DEBT SERV INTEREST B.A.N.	\$23,750	\$40,306	\$40,306	\$40,306
Total: Debt Service		\$423,750	\$1,140,306	\$1,140,306	\$1,140,306
	Total Budgetary Appropriations for D-9730 COUNTY SHARE	\$423,750 \$423,750	\$1,140,306 \$1,140,306	\$1,140,306 \$1,140,306	\$1,140,306 \$1,140,306

Account Number Department : D-9901 Budgetary Appropriat	Description - INTERFUND TRANSFERS ions	2013 AMENDED BUDGET	2014 DEPARTMENT REQUEST	2014 RECOMMENDED	2014 ADOPTED
90.9006	TRANSFERS DEBT SERVICE	\$1,840,195	\$1,954,317	\$1,954,317	\$1,954,317
Total: Interfund Transfer Debt Service		\$1,840,195	\$1,954,317	\$1,954,317	\$1,954,317
	Total Budgetary Appropriations for D-9901	\$1,840,195	\$1,954,317	\$1,954,317	\$1,954,317
	COUNTY SHARE	\$1,840,195	\$1,954,317	\$1,954,317	\$1,954,317

Account Number	Description	2013 AMENDED BUDGET	2014 DEPARTMENT REQUEST	2014 RECOMMENDED	2014 ADOPTED
	- COUNTY ROAD FUND REVENUES			RECOMPLENDED	ADOLIED
R1289.R290	GEN GOV DEPT INCOME - RETURND CHECK SERV CHARGE	\$0	\$0	\$0	\$0
R2300.R193	TRANSPRT SERV OTHR GOV - ENGINEERING	\$0	\$0	\$0	\$0
R2300.R247	TRANSPRT SERV OTHR GOV - MISC/OTHR	\$0	\$0	\$0	\$0
R2300.R321	TRANSPRT SERV OTHR GOV - TRAFFIC	\$(27,500)	\$(40,000)	\$(40,000)	\$(40,000)
R2302.R146	SNOW REMVL SERV OTHR GOV - COLLEGE	\$(18,330)	\$(30,000)	\$(30,000)	\$(30,000)
R2302.R235	SNOW REMVL SERV OTHR GOV - LOCAL GOVRNMNT	\$(153,157)	\$(200,000)	\$(200,000)	\$(200,000)
R2302.R307	SNOW REMVL SERV OTHR GOV - STATE	\$(149,509)	\$(153,881)	\$(153,881)	\$(153,881)
R2401.R223	INTEREST EARNED - INTEREST	\$0	\$0	\$0	\$0
R2590.R294	PERMITS - ROAD OPENING	\$(5,190)	\$(3,000)	\$(3,000)	\$(3,000)
R2655.R241	SALES - MAPS	\$(131)	\$(100)	\$(100)	\$(100)
R2680.R338	INSURNCE RECOVRY - OTHER	\$(2,000)	\$(5,000)	\$(5,000)	\$(5,000)
R2710.R338	PREMIUM ON DEBT - OTHER	\$0	\$0	\$0	\$0
R2770.R247	MISC REVENUE - MISC FEE/REIMBURSMNT	\$(350)	\$0	\$0	\$0
Total: Departmental F	Revenue	\$(356,167)	\$(431,981)	\$(431,981)	\$(431,981)
R3501.R120	ST AID CONSOLIDTD HGHWY - CAPITAL	\$(2,535,600)	\$(3,210,000)	\$(3,210,000)	\$(3,210,000)
R3589.R174	ST AID OTHR TRANSPRT - DISASTER ENGINEERING	\$0	\$0	\$0	\$0
R3589.R176	ST AID OTHR TRANSPRT - DISASTER ROAD/BRIDGE	\$(60,555)	\$0	\$0	\$0
R3589.R193	ST AID OTHR TRANSPRT - ENGINEERING	\$0	\$0	\$0	\$0
R3589.R242	ST AID OTHR TRANSPRT - MARCHISELLI - ENGINEERING	\$(26,250)	\$(15,000)	\$(15,000)	\$(15,000)
R3589.R243	ST AID OTHR TRANSPRT - MARCHISELLI - ROAD/BRIDGE	\$(12,231)	\$(434,250)	\$(434,250)	\$(434,250)
Total: State Aid		\$(2,634,636)	\$(3,659,250)	\$(3,659,250)	\$(3,659,250)
R4589.R174	FED AID OTHR TRANSPRT - DISASTER ENGINEERING	\$0	\$(100,000)	\$(100,000)	\$(100,000)
R4589.R176	FED AID OTHR TRANSPRT - DISASTER ROAD/BRIDGE	\$(181,664)	\$0	\$0	\$0
R4589.R193	FED AID OTHR TRANSPRT - ENGINEERING	\$(240,000)	\$(104,000)	\$(104,000)	\$(104,000)
R4589.R340	FED AID OTHR TRANSPRT - ROAD/BRIDGE	\$(148,400)	\$(3,003,200)	\$(3,003,200)	\$(3,003,200)
Total: Federal Aid		\$(570,064)	\$(3,207,200)	\$(3,207,200)	\$(3,207,200)
R5031.R120	INTERFUND TRANSFR - CAPITAL FUND	\$0	\$0	\$0	\$0
R5031.R166	INTERFUND TRANSFR - DEBT SERVICE FUND	\$0	\$0	\$0	\$0
R5031.R209	INTERFUND TRANSFR - GENERAL FUND	\$(10,667,658)	\$(14,407,220)	\$(11,636,564)	\$(11,605,194)
Total: Interfund Trans	sfer General Fund Total Budgetary Revenues for D-9998 COUNTY SHARE	\$(10,667,658) \$(14,228,525) \$(14,228,525)	\$(14,407,220) \$(21,705,651) \$(21,705,651)	\$(11,636,564) \$(18,934,995) \$(18,934,995)	\$(11,605,194) \$(18,903,625) \$(18,903,625)

Road Machinery

Mission Statement

The mission of the garages and fleet management area of DPW is to inspect, repair, and maintain the county's equipment and vehicle fleets. This includes over 140 autos, 10 buses, 165 trucks, 55 trailers, 140 pieces of off road construction equipment, as well as numerous plows, mowers and other specialized pieces of equipment and attachments.

	2013 Amended	2014 Adopted
Budgetary Appropriations		
Personal Services	\$1,111,630	\$1,140,810
Equipment	\$0	\$0
Contract Services	\$2,189,242	\$2,003,555
Debt Service	\$0	\$0
Employee Benefits	\$786,517	\$803,399
Interfund Transfer Debt Service	\$775,675	\$804,664
Total Budgetary Appropriations	\$4,863,064	\$4,752,428
Budgetary Revenues		
Departmental Revenue	\$1,181,391	\$944,264
Interfund Transfer General Fun	\$3,759,587	\$3,388,164
Total Budgetary Revenues	\$4,940,978	\$4,332,428
County Share	\$(77,914)	\$420,000
Positions	21	20

DM-5130-48 DPW - MAPLEWOOD FACILITY

	2013 Amended	2014 Adopted
Budgetary Appropriations		
Personal Services	\$1,111,630	\$1,140,810
Equipment	\$0	\$0
Contract Services	\$1,977,089	\$1,815,225
Employee Benefits	\$611,318	\$621,983
Total Budgetary Appropriations	\$3,700,037	\$3,578,018
County Share	\$3,700,037	\$3,578,018
Positions	21	20

DM-5130-49 DPW - BARRYVILLE FACILITY

	2013 Amended	2014 Adopted
Budgetary Appropriations		
Personal Services	\$0	\$0
Equipment	\$0	\$0
Contract Services	\$212,153	\$188,330
Employee Benefits	\$0	\$0
Total Budgetary Appropriations	\$212,153	\$188,330
County Share	\$212,153	\$188,330

DM-5989-98 POST EMPLOYMENT BENEFITS

	2013 Amended	2014 Adopted
Budgetary Appropriations		
Employee Benefits	\$175,199	\$181,416
Total Budgetary Appropriations	\$175,199	\$181,416
County Share	\$175,199	\$181,416

DM-9730 BOND ANTICIPATION NOTES

	2013 Amended	2014 Adopted
Budgetary Appropriations		
Debt Service	\$0	\$0
Total Budgetary Appropriations	\$0	
County Share	\$0	\$0

DM-9901 INTERFUND TRANSFERS

	2013 Amended	2014 Adopted
Budgetary Appropriations Interfund Transfer Debt Ser	\$775,675	\$804,664
Total Budgetary Appropriations	\$775,675	\$804,664
County Share	\$775,675	\$804,664

DM-9997 ROAD MACHINERY REVENUES

	2013 Amended	2014 Adopted
Budgetary Revenues		
Departmental Revenue	\$1,181,391	\$944,264
Interfund Transfer General	\$3,759,587	\$3,388,164
Total Budgetary Revenues	\$4,940,978	\$4,332,428
County Share	\$(4,940,978)	\$(4,332,428)

DM5130 PUBLIC WORKS - ROAD MACHINERY/SHOPS

Public Works Road Machinery/Shops maintain, repair and inspect Public Works vehicles and equipment as well as vehicles for the Sheriff, Public Health Nursing, Transportation, Solid Waste, Weights and Measures, Emergency Services, etc. Recently, the road machinery operations of these shops were consolidated to one location, at the Maplewood facility on Route 17B. The Barryville facility will be maintained for the sign shop.

The Road Machinery/Shops department receives no outside funding. It is a non-mandated program.

Program Areas and Services

Actual County Cost of Program/Activity 2012: \$3,175,127

Service Provided by Program: Vehicle and equipment maintenance, repair & inspection for all County owned vehicles

Population Served by Program: Sullivan County Residents and Visitors, travelling public

Road Machinery

DPW - MAPLEWOOD FACILITY

Personal Services:	AMENDED 2013	REQUESTED 2014	RECOMMENDED 2014	ADOPTED 2014
AUTOMOTIVE BODY REPAIRER	1	1	1	1
AUTOMOTIVE EQUIPMENT ATTENDANT	1	1	1	1
AUTOMOTIVE MECHANIC	4	4	4	3
AUTOMOTIVE SHOP SUPERVISOR	1	1	1	1
CONSTRUCTION EQUIPMENT OP III	1	1	1	1
EQUIPMENT PAINTER	1	1	1	1
GARAGE SUPERINTENDENT	1	1	1	1
MASTER MECHANIC	4	4	4	4
SENIOR MASTER MECHANIC	4	4	4	4
SENIOR STOCKKEEPER	1	1	1	1
STOCKKEEPER	1	1	1	1
WELDER I	1	1	1	1
	21	21	21	20

2014 BUDGET SALARIES BY DEPARTMENT

POSITION NUMBER	POSITION DESCRIPTION	2013 BUDGET AMENDED	2014 BUDGET REQUESTED	2014 BUDGET RECOMMENDED	2014 BUDGET ADOPTED
	DPW - MAPLEWOOD FACILITY	AMENDED	REQUESTED	RECOMMENDED	ADOPTED
1353	MASTER MECHANIC	\$52,138	\$52,138	\$52,138	\$52,138
1355	GARAGE SUPERINTENDENT	\$65,313	\$65,313	\$65,313	\$65,313
1361	AUTOMOTIVE SHOP SUPERVISOR	\$61,853	\$61,853	\$61,853	\$61,853
1371	MASTER MECHANIC	\$52,138	\$52,138	\$52,138	\$52,138
1395	SENIOR MASTER MECHANIC	\$53,891	\$53,891	\$53,891	\$53,891
1403	AUTOMOTIVE BODY REPAIRER	\$52,138	\$52,138	\$52,138	\$52,138
1404	MASTER MECHANIC	\$52,138	\$52,138	\$52,138	\$52,138
1413	WELDER I	\$49,731	\$49,731	\$49,731	\$49,731
1421	MASTER MECHANIC	\$52,138	\$52,138	\$52,138	\$52,138
1438	CONSTRUCTION EQUIPMENT OP III	\$52,138	\$52,138	\$52,138	\$52,138
1439	SENIOR MASTER MECHANIC	\$53,891	\$53,891	\$53,891	\$53,891
1441	SENIOR MASTER MECHANIC	\$53,891	\$53,891	\$53,891	\$53,891
1446	SENIOR MASTER MECHANIC	\$53,891	\$53,891	\$53,891	\$53,891
1451	SENIOR STOCKKEEPER	\$52,138	\$52,138	\$52,138	\$52,138
1493	STOCKKEEPER	\$48,772	\$48,772	\$48,772	\$48,772
1520	AUTOMOTIVE MECHANIC	\$49,731	\$49,731	\$49,731	\$49,731
1526	AUTOMOTIVE EQUIPMENT ATTENDANT	\$48,772	\$48,772	\$48,772	\$48,772
1529	EQUIPMENT PAINTER	\$49,731	\$49,731	\$49,731	\$49,731
1550	AUTOMOTIVE MECHANIC	\$49,731	\$49,731	\$49,731	\$49,731
1577	AUTOMOTIVE MECHANIC	\$49,731	\$49,731	\$49,731	\$49,731
1585	AUTOMOTIVE MECHANIC	\$49,731	\$49,731	\$49,731	\$0

Account Number	Description	2013 AMENDED BUDGET	2014 DEPARTMENT REQUEST	2014 RECOMMENDED	2014 ADOPTED
Department : DM-5130- Budgetary Appropriatio	-48 - ROAD MACHINERY - DPW - MAPLEWOOD FACILITY				
10.1011	REGULAR PAY	\$1,053,895	\$1,103,626	\$1,069,645	\$1,069,645
10.1012	OVERTIME PAY	\$(5,000)	\$5,000	\$5,000	\$5,000
10.1013	LONGEVITY	\$62,735	\$66,165	\$66,165	\$66,165
Total: Personal Services		\$1,111,630	\$1,174,791	\$1,140,810	\$1,140,810
21.2103	MACHINERY/EQUIPMENT	\$0	\$7,500	\$0	\$0
21.2105	AUTOMOTIVE EQUIP	\$0	\$475,000	\$0	\$0
Total: Equipment		\$0	\$482,500	\$0	\$0
41.4101	GASOLINE EXPENSE	\$2,250	\$2,250	\$2,250	\$2,250
41.4104	MILEAGE/TOLLS	\$290	\$0	\$0	\$0
41.4106	REPAIRS/MAINTENANCE	\$16,218	\$15,000	\$15,000	\$15,000
42.4203	OFFICE SUPPLIES	\$347	\$250	\$250	\$250
42.4204	POSTAGE	\$50	\$50	\$50	\$50
42.4205	PRINTING	\$2,118	\$2,125	\$2,125	\$2,125
42.4206	PUBLICATIONS	\$628	\$8,000	\$8,000	\$8,000
43.4301	SUPPLIES	\$100	\$100	\$100	\$100
44.4401	ELECTRIC	\$43,000	\$42,000	\$40,000	\$40,000
44.4402	FUEL OIL	\$23,380	\$22,250	\$22,250	\$22,250
44.4404	PROPANE	\$600	\$500	\$500	\$500
44.4406	WIRELESS COMMUNICATIONS	\$800	\$800	\$800	\$800
45.4501	SPEC DEPT SUPPLY MISC/OTHER	\$5,600	\$5,000	\$5,000	\$5,000
45.4502	GASOLINE	\$443,840	\$455,000	\$455,000	\$455,000
45.4505	BLDG/PROP MAINTENANCE	\$8,150	\$6,000	\$6,000	\$6,000
45.4524	LUMBER	\$0	\$0	\$0	\$0
45.4526	PAINT	\$75	\$50	\$50	\$50
45.4530	HARDWARE/MISC SUPPLY	\$0	\$0	\$0	\$0
45.4537	DIESEL FUEL	\$420,000	\$440,000	\$440,000	\$440,000
45.4538	TIRES	\$158,877	\$130,000	\$130,000	\$130,000
45.4539	BATTERIES	\$0	\$0	\$0	\$0
45.4540	PARTS/FLUIDS/FILTERS	\$642,505	\$525,000	\$525,000	\$525,000
45.4541	SM EQUIP TOOLS APPLNCS, SM ELECT	\$26,164	\$10,000	\$10,000	\$10,000
45.4542	WELDING	\$8,000	\$5,000	\$5,000	\$5,000
45.4548	ELECTRICAL/PLUMBING	\$720	\$0	\$5,000	\$0
45.4549	SAFETY	\$12,925	\$10,000	\$10,000	\$10,000
46.4602	EMPL MEAL ALLOWANCE	\$0	\$0	\$10,000	\$0
46.4603	EMPL UNIFORM ALLOWANCE	\$8,900	\$8,200	\$8,200	\$8,200
46.4609	SPECIAL SERV/OTHER	\$335	\$200	\$200	\$200
46.4611	EMPL SAFETY/PHYSICAL EXAMS	\$2,200	\$2,200	\$2,200	\$2,200
47.4701	RENTALS	\$4,500	\$4,500		\$4,500
47.4702	EQUIP SERVICE/REPAIRS	\$4,300 \$(910)	\$0	\$4,500	\$0
47.4708	INSURANCE	\$117,076	\$101,000	\$0 #101.000	\$101,000
47.4717	BLDG/PROP/EQUIP REPAIRS&MAINTNCE	\$25,626	\$20,000	\$101,000	\$20,000
47.4717 47.4720	LABORATORY/XRAY EXPENSE			\$20,000	
		\$1,625	\$1,000	\$1,000	\$1,000
47.4767 47.4779	NYS/US REGLTRY FEES/FINES/ASSESS	\$1,100	\$750 \$0	\$750	\$750
	BLDG/PROP MAINTNCE SERVICES	\$0 £1 977 089	\$0 \$1,817,225	\$0	\$0 #1 815 225
Total: Contract Services 80.8001	FICA AND MEDICARE	\$1,977,089 \$86,455	\$1,817,225 \$90,139	\$1,815,225	\$1,815,225 \$88,244
80.8001	HLTH INSUR ACTIVE EMPLOYEE	\$80,433 \$299,280	\$324,941	\$88,244	\$295,405
80.8002 80.8004				\$303,596	
	HLTH INSUR OPT OUT	\$4,500	\$4,500 ¢164,331	\$4,500	\$4,500
80.8005	RETIREMENT	\$162,894	\$164,331	\$174,544	\$174,544
80.8006	WORKERS COMPENSATION	\$56,509	\$58,690	\$56,917	\$56,917

Account Number Department : DM-513 Budgetary Appropriati	Description 0-48 - ROAD MACHINERY - DPW - MAPLEWOOD FACILITY ions	2013 AMENDED BUDGET	2014 DEPARTMENT REQUEST	2014 RECOMMENDED	2014 ADOPTED
80.8007	DISABILITY	\$1,680	\$2,373	\$2,373	\$2,373
Total: Employee Bene	fits	\$611,318	\$644,974	\$630,174	\$621,983
	Total Budgetary Appropriations for DM-5130-48	\$3,700,037	\$4,119,490	\$3,586,209	\$3,578,018
	COUNTY SHARE	\$3,700,037	\$4,119,490	\$3,586,209	\$3,578,018

A	Providelian	2013 AMENDED BUDGET	2014	2014	2014
Account Number	Description	AMENDED BUDGET	DEPARTMENT REQUEST	RECOMMENDED	ADOPTED
Department : DM-51 Budgetary Appropria	30-49 - ROAD MACHINERY - DPW - BARRYVILLE FACILITY ations				
21.2102	BUILDINGS AND BUILDING IMPRVMTS	\$0	\$0	\$0	\$0
Total: Equipment		\$0	\$0	\$0	\$0
41.4106	REPAIRS/MAINTENANCE	\$7,701	\$5,000	\$5,000	\$5,000
42.4203	OFFICE SUPPLIES	\$54	\$75	\$75	\$75
42.4205	PRINTING	\$2,150	\$2,125	\$2,125	\$2,125
42.4206	PUBLICATIONS	\$575	\$600	\$600	\$600
43.4301	SUPPLIES	\$50	\$50	\$50	\$50
44.4401	ELECTRIC	\$18,500	\$18,000	\$16,500	\$16,500
44.4402	FUEL OIL	\$27,927	\$31,050	\$31,050	\$31,050
44.4404	PROPANE	\$5,610	\$3,800	\$3,800	\$3,800
45.4501	SPEC DEPT SUPPLY MISC/OTHER	\$170	\$100	\$100	\$100
45.4502	GASOLINE	\$24,400	\$22,500	\$22,500	\$22,500
45.4505	BLDG/PROP MAINTENANCE	\$750	\$500	\$500	\$500
45.4516	POSTS, NUTS, BOLTS	\$0	\$0	\$0	\$0
45.4524	LUMBER	\$0	\$0	\$0	\$0
45.4526	PAINT	\$23,700	\$22,000	\$22,000	\$22,000
45.4530	HARDWARE/MISC SUPPLY	\$0	\$0	\$0	\$0
45.4537	DIESEL FUEL	\$53,650	\$40,000	\$40,000	\$40,000
45.4539	BATTERIES	\$0	\$0	\$0	\$0
45.4540	PARTS/FLUIDS/FILTERS	\$27,134	\$25,000	\$25,000	\$25,000
45.4541	SM EQUIP TOOLS APPLNCS, SM ELECT	\$1,550	\$500	\$500	\$500
45.4542	WELDING	\$1,000	\$500	\$500	\$500
45.4548	ELECTRICAL/PLUMBING	\$55	\$0	\$0	\$0
45.4549	SAFETY	\$3,000	\$3,000	\$3,000	\$3,000
45.4550	PAINT - AUTOMOTIVE	\$0	\$0	\$0	\$0
46.4603	EMPL UNIFORM ALLOWANCE	\$850	\$500	\$500	\$500
47.4702	EQUIP SERVICE/REPAIRS	\$0	\$0	\$0	\$0
47.4717	BLDG/PROP/EQUIP REPAIRS&MAINTNCE	\$10,877	\$12,000	\$12,000	\$12,000
47.4720	LABORATORY/XRAY EXPENSE	\$1,000	\$1,000	\$1,000	\$1,000
47.4730	JANITORIAL EXPENSE	\$530	\$530	\$530	\$530
47.4767	NYS/US REGLTRY FEES/FINES/ASSESS	\$920	\$1,000	\$1,000	\$1,000
47.4779	BLDG/PROP MAINTNCE SERVICES	\$0	\$0	\$0	\$0
Total: Contract Servi	ices	\$212,153	\$189,830	\$188,330	\$188,330
	Total Budgetary Appropriations for DM-5130-49 COUNTY SHARE	\$212,153 \$212,153	\$189,830 \$189,830	\$188,330 \$188,330	\$188,330 \$188,330

Account Number Department : DM-5989 Budgetary Appropriati	Description 0-98 - OTHER TRANSPORTATION - POST EMPLOYMENT BENEFITS	2013 AMENDED BUDGET	2014 DEPARTMENT REQUEST	2014 RECOMMENDED	2014 ADOPTED
80.8003	HLTH INSUR RETIREES	\$175,199	\$188,095	\$182,423	\$181,416
Total: Employee Benef	its Total Budgetary Appropriations for DM-5989-98 COUNTY SHARE	\$175,199 \$175,199 \$175,199	\$188,095 \$188,095 \$188,095	\$182,423 \$182,423 \$182,423	\$181,416 \$181,416 \$181,416

Account Number	Description	2013 AMENDED BUDGET	2014 DEPARTMENT REQUEST	2014 RECOMMENDED	2014 ADOPTED
Department : DM-990 Budgetary Appropriat	1 - INTERFUND TRANSFERS ions				
90.9005	TRANSFERS CAPITAL PROJECT	\$0	\$0	\$0	\$0
90.9006	TRANSFERS DEBT SERVICE	\$775,675	\$804,664	\$804,664	\$804,664
Total: Interfund Trans	sfer Debt Service	\$775,675	\$804,664	\$804,664	\$804,664
	Total Budgetary Appropriations for DM-9901 COUNTY SHARE	\$775,675 \$775,675	\$804,664 \$804,664	\$804,664 \$804,664	\$804,664 \$804,664

Account Number	Description	2013 AMENDED BUDGET	2014 DEPARTMENT REQUEST	2014 RECOMMENDED	2014 ADOPTED
Department : DM-999 Budgetary Revenues	77 - ROAD MACHINERY REVENUES				
R1710.R129	PUBLIC WORKS CHARGE - CENTRAL GARAGE	\$(982,857)	\$(875,000)	\$(875,000)	\$(875,000)
R2401.R223	INTEREST EARNED - INTEREST	\$0	\$0	\$0	\$0
R2414.R261	RENTAL OF EQUIPMENT - OTHER DEPARTMENTS	\$0	\$0	\$0	\$0
R2665.R338	SALE OF EQUIPMNT - OTHER	\$(189,286)	\$0	\$(60,000)	\$(60,000)
R2770.R247	MISC REVENUE - MISC FEE/REIMBURSMNT	\$(1,248)	\$(1,264)	\$(1,264)	\$(1,264)
R2801.R196	INTERFND REVENUE - EQUIPMNT RENTL COUNTY ROAD	\$(8,000)	\$(8,000)	\$(8,000)	\$(8,000)
Total: Departmental I	Revenue	\$(1,181,391)	\$(884,264)	\$(944,264)	\$(944,264)
R5031.R166	INTERFUND TRANSFR - DEBT SERVICE FUND	\$0	\$0	\$0	\$0
R5031.R209	INTERFUND TRANSFR - GENERAL FUND	\$(3,759,587)	\$(4,417,815)	\$(3,397,362)	\$(3,388,164)
Total: Interfund Tran	sfer General Fund	\$(3,759,587)	\$(4,417,815)	\$(3,397,362)	\$(3,388,164)
	Total Budgetary Revenues for DM-9997	\$(4,940,978)	\$(5,302,079)	\$(4,341,626)	\$(4,332,428)
	COUNTY SHARE	\$(4,940,978)	\$(5,302,079)	\$(4,341,626)	\$(4,332,428)

THIS PAGE INTENTIONALLY LEFT BLANK

Division of Public Safety

	2013 Amended	2014 Adopted
Budgetary Appropriations		
Personal Services	\$13,554,536	\$14,275,160
Equipment	\$176,642	\$292,000
Contract Services	\$5,374,165	\$4,849,138
Employee Benefits	\$6,545,008	\$7,303,336
Interfund Transfer Debt Service	\$0	\$0
Total Budgetary Appropriations	\$25,650,351	\$26,719,634
Budgetary Revenues		
Departmental Revenue	\$1,737,920	\$1,688,397
State Aid	\$717,599	\$544,765
Federal Aid	\$187,095	\$207,346
Interfund Transfer General Fun	\$0	\$0
Total Budgetary Revenues	\$2,642,614	\$2,440,508
County Share	\$23,007,737	\$24,279,126

A-1110 MUNICIPAL COURT

Mission Statement

The Municipal Court organization is utilized to meet the requirements of New York State Genral Municipal Law section 99L(C). The law requires the County to pay Town and Village Courts a fee of ten dollars for all services in any case in which the court acts upon a felony complaint. These expenses are recorded through the Municipal Courts budget organization.

	2013 Amended	2014 Adopted
Budgetary Appropriations		·
Contract Services	\$8,000	\$7,000
Total Budgetary Appropriations	\$8,000	\$7,000
County Share	\$8,000	\$7,000

Account Number	Description	2013 AMENDED BUDGET	2014 DEPARTMENT REQUEST	2014 RECOMMENDED	2014 ADOPTED
Department : A-1110 Budgetary Appropria	- MUNICIPAL COURT tions				
47.4752	MISC PROGRAM EXP	\$8,000	\$7,000	\$7,000	\$7,000
Total: Contract Servi	ces	\$8,000	\$7,000	\$7,000	\$7,000
	Total Budgetary Appropriations for A-1110	\$8,000 #8,000	\$7,000 #7,000	\$7,000	\$7,000 \$7,000
	COUNTY SHARE	\$8,000	\$7,000	\$7,000	\$7,00

A-1165 DISTRICT ATTORNEY

Mission Statement

The Sullivan County District Attorney's Office prosecutes all criminal cases that occur within Sullivan County. The Office also handles all criminal appellate cases in both State and Federal Courts. The Office is committed to ensuring that offenders are held accountable and responsible for their criminal conduct. We also are committed to assuring that the victims' voices are heard throughout the course of the criminal process. It is our duty and obligation to protect the innocent, enhance public safety and make our streets and homes safe and secure for the citizens of our county.

	2013 Amended	2014 Adopted
Budgetary Appropriations		
Personal Services	\$910,904	\$933,556
Equipment	\$0	\$0
Contract Services	\$205,487	\$155,176
Employee Benefits	\$432,274	\$467,304
Total Budgetary Appropriations	\$1,548,665	\$1,556,036
Budgetary Revenues		
Departmental Revenue	\$70,264	\$50,100
State Aid	\$118,476	\$113,800
Federal Aid	\$0	\$0
Total Budgetary Revenues	\$188,740	\$163,900
County Share	\$1,359,925	\$1,392,136
Positions	16	14

A1165 DISTRICT ATTORNEY

The Sullivan County District Attorney's Office prosecutes all criminal cases that occur within Sullivan County. The Office also handles all criminal appellate cases in both State and Federal Courts. The Office is committed to ensuring that offenders are held accountable and responsible for their criminal conduct. It is also committed to assuring that the victims' voices are heard throughout the course of the criminal process. It is their duty and obligation to protect the innocent, enhance public safety and make our streets and homes safe and secure for the citizens of the county.

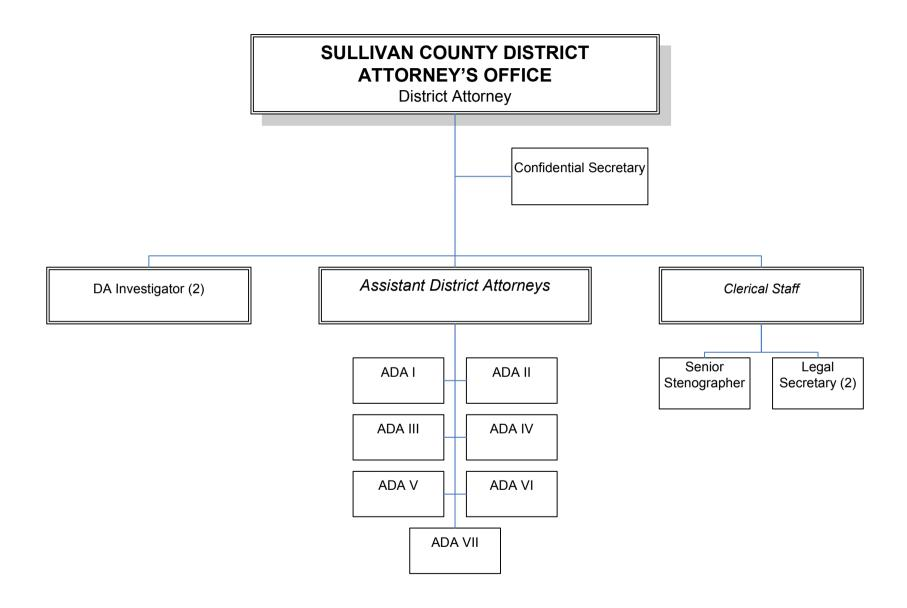
The Sullivan County District Attorney's Office receives State aid in the form of grants for Stop DWI, DA Salary Reimbursement and Aid to Prosecution. It is mandated by County Law 700 & N.Y. Const. art. XIII, §13.

Program Areas and Services

Actual County Cost of Department 2012: \$1,308,287

<u>Service Provided:</u> Prosecution and investigation of all criminal offenses in Sullivan County, N.Y. Crime prevention, through public education and public speaking at schools and community gathering to educate and make residents aware of matters of public importance that impacts their safety.

<u>Population Served:</u> All Sullivan County residents and visitors



DISTRICT ATTORNEY

DISTRICT ATTORNEY

Personal Services:	AMENDED 2013	REQUESTED 2014	RECOMMENDED 2014	ADOPTED 2014
ASST DISTRICT ATTORNEY I	1	1	1	1
ASST DISTRICT ATTORNEY II	1	1	1	1
ASST DISTRICT ATTORNEY III	1	1	1	1
ASST DISTRICT ATTORNEY IV	1	1	1	1
ASST DISTRICT ATTORNEY V	1	1	1	1
ASST DISTRICT ATTORNEY VI	1	1	1	1
ASST DISTRICT ATTORNEY VII	1	1	1	1
CONF SEC DISTRICT ATTORNEY	1	1	1	1
DISTRICT ATTORNEY	1	1	1	1
DISTRICT ATTORNEY'S INVESTIGATOR	2	2	2	2
LAW INTERN	2	0	0	0
LEGAL SECRETARY	2	2	2	2
SENIOR STENOGRAPHER	1	1	1	1
	16	14	14	14

POSITION	POSITION	2013 BUDGET	2014 BUDGET	2014 BUDGET	2014 BUDGET
NUMBER	DESCRIPTION	AMENDED	REQUESTED	RECOMMENDED	ADOPTED
A-1165	DISTRICT ATTORNEY				
20	CONF SEC DISTRICT ATTORNEY	\$42,460	\$42,460	\$42,460	\$42,460
60	SENIOR STENOGRAPHER	\$37,938	\$37,938	\$37,938	\$37,938
137	LEGAL SECRETARY	\$33,622	\$33,622	\$33,622	\$33,622
204	DISTRICT ATTORNEY	\$155,200	\$161,700	\$161,700	\$161,700
237	ASST DISTRICT ATTORNEY II	\$86,825	\$86,825	\$86,825	\$86,825
587	ASST DISTRICT ATTORNEY V	\$60,088	\$60,088	\$60,088	\$60,088
748	ASST DISTRICT ATTORNEY IV	\$68,000	\$68,000	\$68,000	\$68,000
769	LEGAL SECRETARY	\$32,203	\$32,203	\$32,203	\$32,203
770	ASST DISTRICT ATTORNEY VI	\$51,685	\$51,685	\$51,685	\$51,685
818	ASST DISTRICT ATTORNEY III	\$85,100	\$85,100	\$85,100	\$85,100
885	ASST DISTRICT ATTORNEY VII	\$50,385	\$50,385	\$50,385	\$50,385
1689	ASST DISTRICT ATTORNEY I	\$96,050	\$96,050	\$96,050	\$96,050
1901	DISTRICT ATTORNEY'S INVESTIGATOR	\$52,250	\$52,250	\$52,250	\$52,250
2259	DISTRICT ATTORNEY'S INVESTIGATOR	\$50,000	\$50,000	\$50,000	\$50,000
2902	LAW INTERN	\$40,000	\$0	\$0	\$0
2903	LAW INTERN	\$40,000	\$0	\$0	\$0

County of Sullivan GENERAL FUND OPERATING BUDGET

Account Number	Description	2013 AMENDED BUDGET	2014 DEPARTMENT REQUEST	2014 RECOMMENDED	2014 ADOPTED
Department : A-116 Budgetary Appropria	5 - DISTRICT ATTORNEY ations				
10.1011	REGULAR PAY	\$896,504	\$908,306	\$918,056	\$918,056
10.1012	OVERTIME PAY	\$0	\$0	\$0	\$0
10.1012	LONGEVITY	\$14,400	\$15,500	\$15,500	\$15,500
Total: Personal Serv		\$910,904	\$923,806	\$933,556	\$933,556
41.4103	MEALS	\$0	\$0	\$0 \$0	\$0
41.4104	MILEAGE/TOLLS	\$10,000	\$10,000	\$10,000	\$10,000
41.4106	REPAIRS/MAINTENANCE	\$5,000	\$5,000	\$5,000	\$5,000
41.4109	CO FLEET CHARGEBACK	\$0	\$0	\$0	\$0
42.4201	ADVERTISING	\$250	\$250	\$250	\$250
42.4203	OFFICE SUPPLIES	\$5,543	\$5,000	\$5,000	\$5,000
42.4204	POSTAGE	\$3,750	\$3,500	\$3,500	\$3,500
42.4205	PRINTING	\$6,000	\$6,000	\$6,000	\$6,000
42.4206	PUBLICATIONS	\$5,000	\$5,000	\$5,000	\$5,000
43.4301	SUPPLIES	\$750	\$750	\$750	\$750
44.4406	WIRELESS COMMUNICATIONS	\$2,430	\$2,112	\$2,112	\$2,112
44.4408	CABLE/SATELLITE	\$1,000	\$960	\$960	\$960
45.4501	SPEC DEPT SUPPLY MISC/OTHER	\$890	\$890	\$890	\$890
46.4610	EMPL NOTARY/CERTIFICATION	\$182	\$0	\$0	\$0
47.4703	DUES	\$1,200	\$980	\$980	\$980
47.4704	STENOGRAPHIC SERVICES	\$42,100	\$42,100		\$42,100
47.4705	COUNSEL/WITNESS EXPENSE	\$19,000	\$10,000	\$42,100	\$5,000
47.4706	SPECL INVESTIGATIONS	\$693	\$500	\$5,000	\$5,000 \$500
47.4700 47.4707	MAINTENANCE IN LIEU OF RENT	\$64,478	\$64,478	\$500	\$64,478
47.4707 47.4708	INSURANCE IN LIEU OF RENT			\$64,478	\$1,630
47.4708 47.4709	INTERPRETERS FEES	\$1,806 \$275	\$1,630 \$250	\$1,630	\$1,030 \$250
				\$250	
47.4724	DRUG FORFEITURE PROCEEDS NYS	\$33,164	\$0 \$276	\$0	\$0 \$276
47.4732	BLDG/PROP ELECTRONIC MONITORING	\$276	\$276	\$276	•
47.4767	NYS/US REGLTRY FEES/FINES/ASSESS	\$500	\$500	\$500	\$500
47.4784	DRUG FORFEITURE PROCEEDS - FED	\$0 #1.300	\$0	\$0	\$0
47.4785	EXTRADITION	\$1,200	\$1,500	\$0	\$0
Total: Contract Servi 80.8001	FICA AND MEDICARE	\$205,487	\$161,676	\$155,176	\$155,176 \$71,417
80.8002	HLTH INSUR ACTIVE EMPLOYEE	\$69,684	\$70,671	\$71,417	
		\$203,869	\$213,693	\$212,077	\$206,676
80.8004	HLTH INSUR OPT OUT RETIREMENT	\$0 #113.361	\$0 #120,232	\$0	\$0
80.8005		\$113,261	\$129,333	\$142,834	\$142,834
80.8006	WORKERS COMPENSATION	\$44,200	\$46,190	\$44,795	\$44,795
80.8007	DISABILITY	\$1,260	\$1,582	\$1,582	\$1,582
Total: Employee Ben		\$432,274 \$1,548,665	\$461,469	\$472,705	\$467,304
Budgetary Revenues	Total Budgetary Appropriations for A-1165 s	\$1,548,665	\$1,546,951	\$1,561,437	\$1,556,036
R1289.R247	GEN GOV DEPT INCOME - MISC FEE/REIMBURSMNT	\$0	\$0	\$0	\$0
R1289.R309	GEN GOV DEPT INCOME - STOP DWI CHRGBK	\$(50,100)	\$(50,100)	\$(50,100)	\$(50,100)
R2626.R307	FORFEITR CRIME PROCDS - STATE	\$(20,164)	\$0	\$(50,100)	\$0
R2626.R416	FORFEITR CRIME PROCDS - FEDERAL	\$0	\$0	\$0 \$0	\$0
Total: Departmental		\$(70,264)	\$(50,100)	\$∪ \$(50,100)	\$(50,100)
R3030.R239	ST AID DISTRCT ATTRNY SALARY - MAIN	\$(79,676)	\$(69,676)	\$(69,676)	\$(75,000)
R3089.R247	ST AID GEN GOV - MISC FEE/REIMBURSMNT	\$(38,800)	\$(38,800)	\$(38,800)	\$(38,800)
R3089.R420	ST AID GEN GOV - DOC INMATE PROSECUTION	\$0	\$0	\$0	\$0
Total: State Aid		\$(118,476)	\$(108,476)	\$(108,476)	\$(113,800)
R4320.R167	FED AID CRIME CONTRL - DEPARTMENTAL AID	\$0	\$0	\$(103,470)	\$0

County of Sullivan GENERAL FUND OPERATING BUDGET

Account Number Des	cription	2013 AMENDED BUDGET	2014 DEPARTMENT REQUEST	2014 RECOMMENDED	2014 ADOPTED
Department : A-1165 - DISTR Budgetary Revenues	ICT ATTORNEY				
Total: Federal Aid	Total Budgetary Revenues for A-1165 COUNTY SHARE	\$0 \$(188,740) \$1,359,925	\$0 \$(158,576) \$1,388,375	\$0 \$(158,576) \$1,402,861	\$0 \$(163,900) \$1,392,136

A-1170 PUBLIC DEFENSE

Mission Statement

To provide legal representation to indigent citizens in the criminal courts and family courts in the State of New York, as well as on parole violation matters, Drug Court matters, and Veterans Court matters.

	2013 Amended	2014 Adopted
Budgetary Appropriations		
Personal Services	\$0	\$0
Contract Services	\$1,387,657	\$1,382,757
Employee Benefits	\$0	\$0
Total Budgetary Appropriations	\$1,387,657	\$1,382,757
Budgetary Revenues		
Departmental Revenue	\$0	\$0
State Aid	\$161,999	\$81,000
Total Budgetary Revenues	\$161,999	\$81,000
County Share	\$1,225,658	\$1,301,757

A1170 PUBLIC DEFENSE

According to New York State Law, "The governing body of each county and the governing body of the city in which a county is wholly contained shall place in operation throughout the county a plan for providing counsel to persons charged with a crime or who are entitled to counsel pursuant to section two hundred sixty-two or section eleven hundred twenty of the family court act, article six-C of the correction law, section four hundred seven of the surrogate's court procedure act or article ten of the mental hygiene law, who are financially unable to obtain counsel. Each plan shall also provide for investigative, expert and other services necessary for an adequate defense." The County currently provides these services via contract to Sullivan County Legal Aid Panel and Sullivan County Conflict Legal Aid.

The County receives reimbursement for a portion of the services provided via State funding for the provision of indigent legal services from the Indigent Legal Services Fund. Provision of indigent legal services is mandated by NYS County Law section 722.

Program Areas and Services

Actual County Cost of Department 2012: \$1,221,527

Service Provided: Provision of legal defense services for those who cannot afford an attorney

Population Served: Sullivan County indigent residents in need of legal defense services

County of Sullivan GENERAL FUND OPERATING BUDGET

Account Number	Description	2013 AMENDED BUDGET	2014 DEPARTMENT REQUEST	2014 RECOMMENDED	2014 ADOPTED
Department : A-1170 Budgetary Appropria					
40.4008	LEGAL SERVICES	\$1,091,657	\$1,091,657	\$1,091,657	\$1,091,657
47.4704	STENOGRAPHIC SERVICES	\$10,000	\$10,000	\$9,000	\$9,000
47.4705	COUNSEL/WITNESS EXPENSE	\$8,500	\$5,000	\$5,000	\$5,000
47.4709	INTERPRETERS FEES	\$2,500	\$2,500	\$2,100	\$2,100
47.4711	ASSIGNED COUNSEL	\$275,000	\$275,000	\$275,000	\$275,000
Total: Contract Servi	ces	\$1,387,657	\$1,384,157	\$1,382,757	\$1,382,757
	Total Budgetary Appropriations for A-1170	\$1,387,657	\$1,384,157	\$1,382,757	\$1,382,757
Budgetary Revenues					
R3025.R247	ST AID INDGNT LEGAL SERV - MISC FEE/REIMBURSMNT	\$(161,999)	\$(81,000)	\$(81,000)	\$(81,000)
Total: State Aid		\$(161,999)	\$(81,000)	\$(81,000)	\$(81,000)
	Total Budgetary Revenues for A-1170 COUNTY SHARE	\$(161,999) \$1,225,658	\$(81,000) \$1,303,157	\$(81,000) \$1,301,757	\$(81,000) \$1,301,757

A-1185 CORONERS

Mission Statement

As per the Charter of the County of Sullivan, the Coroners shall have all duties and powers now or hereafter conferred or imposed by New York State law. The County has four elected Coroners.

	2013 Amended	2014 Adopted
Budgetary Appropriations		
Personal Services	\$52,901	\$53,826
Equipment	\$0	\$0
Contract Services	\$194,220	\$196,165
Employee Benefits	\$35,403	\$65,258
Total Budgetary Appropriations	\$282,524	\$315,249
Budgetary Revenues		
State Aid	\$5,500	\$3,000
Total Budgetary Revenues	\$5,500	\$3,000
County Share	\$277,024	\$312,249
Positions	5	5

A1185 CORONERS

The Sullivan County Coroner's Office is responsible to make inquiry into unnatural deaths within the County, as well as to make inquiry into deaths natural or unnatural occurring to an inmate of a correctional facility in Sullivan County.

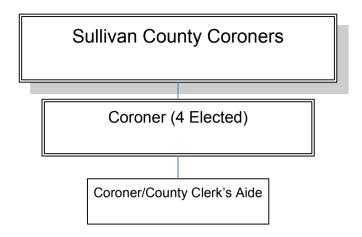
The Sullivan County Coroners receives a small amount of reimbursement from the State for autopsies, but is generally County share. The Sullivan County Coroners is mandated by County Law Article 17a, and all duties are listed in section 671.

Program Areas and Services

Actual County Cost of Program/Activity 2012: \$282,484

Service Provided: Perform inquiries into unnatural deaths (natural as well in correctional facilities) in Sullivan County

Population Served: All Sullivan County residents and visitors



Coroner/County Clerk's Aide split with A1410-10 County Clerk's Office.

CORONERS

CORONERS

Personal Services:	AMENDED 2013	REQUESTED 2014	RECOMMENDED 2014	ADOPTED 2014
CORONER PD	4	4	4	4
CORONER/COUNTY CLERK'S AIDE	1	1	1	1

POSITION	POSITION DESCRIPTION	2013 BUDGET AMENDED	2014 BUDGET REQUESTED	2014 BUDGET RECOMMENDED	2014 BUDGET ADOPTED
A-1185	CORONERS	AMENDED	KERGEGIED	RESONNERDED	ADOI 1ED
372	CORONER PD	\$9,200	\$9,200	\$9,200	\$9,200
757	CORONER PD	\$9,200	\$9,200	\$9,200	\$9,200
867	CORONER/COUNTY CLERK'S AIDE	\$16,101	\$16,101	\$16,101	\$16,101
1279	CORONER PD	\$9,200	\$9,200	\$9,200	\$9,200
1293	CORONER PD	\$9,200	\$9,200	\$9,200	\$9,200

County of Sullivan GENERAL FUND OPERATING BUDGET

Account Number	Description	2013 AMENDED BUDGET	2014 DEPARTMENT REQUEST	2014 RECOMMENDED	2014 ADOPTED
Department : A-1185	•			RECOMMENDED	7.201.122
Budgetary Appropria					
10.1011	REGULAR PAY	\$52,901	\$52,901	\$53,276	\$53,276
10.1013	LONGEVITY	\$0	\$550	\$550	\$550
Total: Personal Servi		\$52,901	\$53,451	\$53,826	\$53,826
41.4102	LODGING	\$0	\$0	\$0	\$0
41.4104	MILEAGE/TOLLS	\$3,600	\$4,000	\$3,500	\$3,500
41.4105	REGISTRATION FEES	\$0	\$1,300	\$800	\$800
42.4203	OFFICE SUPPLIES	\$0	\$25	\$25	\$25
42.4204	POSTAGE	\$175	\$150	\$150	\$150
42.4205	PRINTING	\$0	\$50	\$50	\$50
45.4501	SPEC DEPT SUPPLY MISC/OTHER	\$0	\$2,200	\$2,200	\$2,200
45.4549	SAFETY	\$120	\$0	\$0	\$0
47.4703	DUES	\$440	\$440	\$440	\$440
47.4704	STENOGRAPHIC SERVICES	\$2,500	\$2,500	\$2,500	\$2,500
47.4710	DEPT MISC/OTHER	\$0	\$500	\$500	\$500
47.4713	CORONERS PHYSICIAN	\$4,000	\$3,000	\$3,000	\$3,000
47.4714	REMOVALS	\$12,000	\$14,000	\$14,000	\$14,000
47.4715	AUTOPSIES	\$87,135	\$90,000	\$90,000	\$90,000
47.4718	AUTOPSY ASSISTANT	\$15,250	\$15,000	\$15,000	\$15,000
47.4719	MORGUE FEES	\$24,000	\$24,000	\$24,000	\$24,000
47.4720	LABORATORY/XRAY EXPENSE	\$43,000	\$40,000	\$40,000	\$40,000
Total: Contract Servi	ces	\$192,220	\$197,165	\$196,165	\$196,165
80.8001	FICA AND MEDICARE	\$4,162	\$4,089	\$4,232	\$4,232
80.8002	HLTH INSUR ACTIVE EMPLOYEE	\$19,489	\$49,983	\$49,689	\$48,092
80.8004	HLTH INSUR OPT OUT	\$1,500	\$1,500	\$1,500	\$1,500
80.8005	RETIREMENT	\$7,363	\$2,331	\$8,235	\$8,235
80.8006	WORKERS COMPENSATION	\$2,553	\$2,673	\$2,691	\$2,691
80.8007	DISABILITY	\$336	\$508	\$508	\$508
Total: Employee Bene	efits	\$35,403	\$61,084	\$66,855	\$65,258
	Total Budgetary Appropriations for A-1185	\$280,524	\$311,700	\$316,846	\$315,249
Budgetary Revenues		. ,-		4	. ,
R3035.R278	ST AID CORONERS - REIMBURSE - AUTOPSY	\$(5,500)	\$(3,000)	\$(3,000)	\$(3,000)
Total: State Aid		\$(5,500)	\$(3,000)	\$(3,000)	\$(3,000)
	Total Budgetary Revenues for A-1185 COUNTY SHARE	\$(5,500) \$275,024	\$(3,000) \$308,700	\$(3,000) \$313,846	\$(3,000) \$312,249

A-3010 PUBLIC SAFETY ADMINISTRATION

Mission Statement

The mission of the Sullivan County Office of Emergency Management and Homeland Security (Public Safety Administration) is to act as the lead agency for organization of the response of county resources, to assist all residents and visitors during a natural or manmade disaster and incidents that involve Homeland Security, and to act as the liaison agency for county government, local organizations, the New York State Office of Emergency Management (SEMO) and any federal agency that could assist the county during an emergency incident.

	2013 Amended	2014 Adopted
Budgetary Appropriations		
Personal Services	\$96,708	\$98,204
Equipment	\$33,691	\$0
Contract Services	\$75,350	\$65,444
Employee Benefits	\$29,671	\$31,603
Total Budgetary Appropriations	\$235,420	\$195,251
Budgetary Revenues		
Departmental Revenue	\$30,750	\$30,750
State Aid	\$58,182	\$32,792
Federal Aid	\$13,350	\$0
Total Budgetary Revenues	\$102,282	\$63,542
County Share	\$133,138	\$131,709
Positions	2	2

A3010 PUBLIC SAFETY ADMINISTRATION

Office of Emergency Management/Homeland Security represents the County to work with the state and federal agencies that have responsibilities to respond to emergency incidents that are manmade and natural disasters in scope. The county OEM also is the liaison to the New York State Police, New York State Dept of Transportation, National Park Service, FBI, NYC DEP, NYS DEC, Sullivan County BOCES, Catskill Regional Medical Center and National Weather Service.

New York State provides funding for training instructors, and OEM receives federal grants for homeland security equipment.

The Office of Emergency Management and Homeland Security is a non-mandated office, however, it is responsible to ensure compliance with Federal NIMS training requirements under Homeland Security Presidential Directive 5 NIMS and the NRP.

Program Areas and Services

Actual County Cost of Program/Activity 2012: \$155,717

<u>Service Provided:</u> Provide and run the County Emergency Operations Center (EOC) during storms and disasters, as well as work with county E-911 Center to provide information to citizens by way of the NY ALERT system through announcements and broadcast data; Produce through the Local Emergency Management Committee (LEPC) the County Master Plan (SCEMP) for emergency response and provide training to all municipal and elected officials in federal mandated NIMS and command training. Office also runs the County Emergency Services Training Center which has classrooms, and training tower and associated area for driver training etc. This facility is used for police, fire and EMS training. Office also has a mobile command truck which can be deployed to multiagency incidents and hazardous materials response trailers and equipment for large hazmat calls.

<u>Population Served:</u> All county residents and visitors

OFFICE OF EMERGENCY MANAGEMENT/ HOMELAND SECURITY

Commissioner of Public Safety/Director

Emergency Services Training Center Coordinator

PUBLIC SAFETY ADMINISTRATION

PUBLIC SAFETY ADMINISTRATION

Barrard Ornida	AMENDED	REQUESTED	RECOMMENDED	ADOPTED
Personal Services:	2013	2014	2014	2014
COMMISSIONER PUBLIC SAFETY	1	1	1	1
EMERGENCY SVCS TRN CTR COORD	1	1	1	1
	2		2	2

POSITION	POSITION	2013 BUDGET	2014 BUDGET	2014 BUDGET	2014 BUDGET
NUMBER	DESCRIPTION	AMENDED	REQUESTED	RECOMMENDED	ADOPTED
A-3010	PUBLIC SAFETY ADMINISTRATION				
2155	EMERGENCY SVCS TRN CTR COORD	\$41,532	\$41,532	\$41,532	\$41,532
2446	COMMISSIONER PUBLIC SAFETY	\$53,688	\$53,688	\$53,688	\$53,688

County of Sullivan GENERAL FUND OPERATING BUDGET

Account Number	Description	2013 AMENDED BUDGET	2014 DEPARTMENT REQUEST	2014	2014 ADOPTED
	•	AMENDED BODGET	DEPARTMENT REQUEST	RECOMMENDED	ADOPTED
Department : A-3010 Budgetary Appropria) - PUBLIC SAFETY ADMINISTRATION tions				
10.1011	REGULAR PAY	\$95,220	\$95,220	\$96,540	\$96,540
10.1012	OVERTIME PAY	\$0	\$0	\$0	\$0
10.1013	LONGEVITY	\$1,488	\$1,664	\$1,664	\$1,664
Total: Personal Servi	ces	\$96,708	\$96,884	\$98,204	\$98,204
21.2106	ELECTRONIC/COMPUTER EQUIP	\$33,691	\$0	\$0	\$0
Total: Equipment		\$33,691	\$0	\$0	\$0
40.4045	DREAM PROJECT/PUBLIC SAFETY	\$33,048	\$40,897	\$33,048	\$33,048
41.4103	MEALS	\$0	\$0	\$0	\$0
41.4104	MILEAGE/TOLLS	\$100	\$100	\$100	\$100
41.4106	REPAIRS/MAINTENANCE	\$4,915	\$5,000	\$5,000	\$5,000
42.4201	ADVERTISING	\$25	\$25	\$25	\$25
42.4203	OFFICE SUPPLIES	\$1,300	\$100	\$100	\$100
42.4204	POSTAGE	\$100	\$100	\$100	\$100
42.4205	PRINTING	\$0	\$4,236	\$2,236	\$2,236
44.4405	PHONE LAND LINES	\$2,256	\$0	\$0	\$0
44.4406	WIRELESS COMMUNICATIONS	\$1,650	\$1,550	\$1,550	\$1,550
45.4506	PUBLIC SAFETY	\$3,338	\$5,500	\$5,000	\$5,000
45.4541	SM EQUIP TOOLS APPLNCS, SM ELECT	\$9,348	\$0	\$0	\$0
45.4543	FOOD	\$0	\$0	\$0	\$0
46.4602	EMPL MEAL ALLOWANCE	\$0	\$0	\$0	\$0
47.4702	EQUIP SERVICE/REPAIRS	\$0	\$0	\$0	\$0
47.4703	DUES	\$50	\$50	\$50	\$50
47.4707	MAINTENANCE IN LIEU OF RENT	\$13,925	\$13,925	\$13,925	\$13,925
47.4708	INSURANCE	\$3,612	\$3,260	\$3,260	\$3,260
47.4717	BLDG/PROP/EQUIP REPAIRS&MAINTNCE	\$648	\$1,000	\$500	\$500
47.4732	BLDG/PROP ELECTRONIC MONITORING	\$950	\$550	\$550	\$550
Total: Contract Servi		\$75,265	\$76,293	\$65,44 4	\$65,444
80.8001	FICA AND MEDICARE	\$7,628	\$7,642	\$7,742	\$7,742
80.8002	HLTH INSUR ACTIVE EMPLOYEE	\$749	\$749	\$749	\$749
80.8004	HLTH INSUR OPT OUT	\$3,000	\$3,000	\$3,000	\$3,000
80.8005	RETIREMENT	\$13,460	\$13,564	\$14,976	\$14,976
80.8006	WORKERS COMPENSATION	\$4,666	\$4,845	\$4,910	\$4,910
80.8007	DISABILITY	\$168	\$226	\$226	\$226
Total: Employee Ben		\$29,671	\$30,026	\$31,603	\$31,603
	Total Budgetary Appropriations for A-3010	\$235,335	\$203,203	\$195,251	\$195,251
Budgetary Revenues					
R1289.R309	GEN GOV DEPT INCOME - STOP DWI CHRGBK	\$(30,750)	\$(30,750)	\$(30,750)	\$(30,750)
Total: Departmental		\$(30,750)	\$(30,750)	\$(30,750)	\$(30,750)
R3306.R167	ST AID HOMELAND SECRTY - DEPARTMENTAL AID	\$(33,000)	\$(32,000)	\$(32,792)	\$(32,792)
R3306.R189	ST AID HOMELAND SECRTY - EMERGENCY PLAN (LEPC)	\$(25,182)	\$0	\$0	\$0
Total: State Aid		\$(58,182)	\$(32,000)	\$(32,792)	\$(32,792)
R4389.R188	FED AID PUBLIC SAFETY - EMERGENCY MANAGMNT	\$(13,350)	\$0	\$0	\$0
Total: Federal Aid		\$(13,350)	\$0	\$0	\$0
	Total Budgetary Revenues for A-3010	\$(102,282)	\$(62,750)	\$(63,542)	\$(63,542)
	COUNTY SHARE	\$133,053	\$140,453	\$131,709	\$131,709

A-3020 PUBLIC SAFETY COMMUNICATION E911

Mission Statement

The mission of Sullivan County 9-1-1 is to provide all residents of and visitors to Sullivan County with professional, expedient and efficient 9-1-1 dispatch services for all Fire, EMS, and Police emergency calls, and to answer all non-emergency calls promptly and courteously and either resolve the caller's issue or refer the caller to the appropriate person or agency who can resolve the issue.

	2013 Amended	2014 Adopted
Budgetary Appropriations		
Personal Services	\$926,723	\$927,419
Equipment	\$0	\$0
Contract Services	\$168,171	\$115,591
Employee Benefits	\$441,167	\$500,321
Interfund Transfer Debt Service	\$0	\$0
Total Budgetary Appropriations	\$1,536,061	\$1,543,331
Budgetary Revenues		
Departmental Revenue	\$393,788	\$381,305
State Aid	\$37,000	\$0
Federal Aid	\$3,024	\$0
Interfund Transfer General Fun	\$0	\$0
Total Budgetary Revenues	\$433,812	\$381,305
County Share	\$1,102,249	\$1,162,026
Positions	19	19

A3020 E-911 Communications

Sullivan County E-911 Communications provides residents and visitors to Sullivan County with professional, expedient and efficient emergency dispatch for Fire, Police and Ambulance services. E-911 handles emergency call taking & dispatch of emergency Fire, Law Enforcement, and EMS personnel, as well as dispatch of coroners, utility companies, medevac, local, state & federal resources. The department acts as the afterhours contact for Division of Public Works related calls. It provides resource management for emergency services agencies & personnel, providing on-scene communications support in the event of a mobile command post activation and staffing the Emergency Operation Center as necessary during major events.

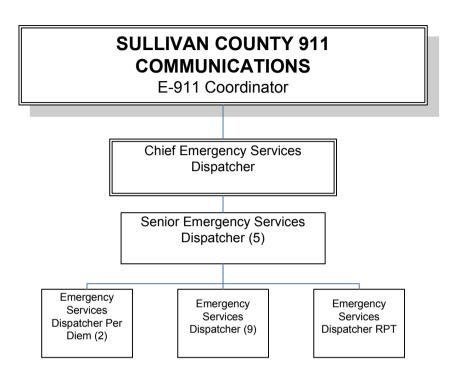
The department receives its revenues primarily from local tax dollars. A modest reimbursement of certain 911 expenses is received from the NYS Department of State as part of the monies collected under the E911 wireless surcharge program. Sullivan County E-911 is a non-mandated service.

Program Areas and Services

Actual County Cost of Program/Activity 2012: \$982,147

<u>Service Provided by Program:</u> E911 call taking & dispatch of emergency personnel, utility companies, local, state & federal resources; after hours contact for DPW related calls; resource management for emergency services agencies & personnel.

Population Served by Program: All Sullivan County residents and visitors



PUBLIC SAFETY COMMUNICATION E911

PUBLIC SAFETY COMMUNICATION E911

	AMENDED	REQUESTED	RECOMMENDED	ADOPTED
Personal Services:	2013	2014	2014	2014
CHIEF EMERGENCY SVS DISPATCHER	1	1	1	1
E-911 COORDINATOR	1	1	1	1
EMERGENCY SVCS DISPATCHER PD	2	2	2	2
EMERGENCY SVS DISPATCHER	9	9	9	9
EMERGENCY SVS DISPATCHER RPT	1	1	1	1
SENIOR EMERGENCY SVS DISPATCHER	5	5	5	5
	19	19	19	19

POSITION	POSITION	2013 BUDGET	2014 BUDGET	2014 BUDGET	2014 BUDGET
NUMBER	DESCRIPTION	AMENDED	REQUESTED	RECOMMENDED	ADOPTED
A-3020	PUBLIC SAFETY COMMUNICATION E911				
107	EMERGENCY SVS DISPATCHER	\$37,380	\$37,380	\$37,380	\$37,380
594	CHIEF EMERGENCY SVS DISPATCHER	\$61,416	\$61,416	\$61,416	\$61,416
605	EMERGENCY SVS DISPATCHER	\$43,513	\$43,513	\$43,513	\$43,513
610	SENIOR EMERGENCY SVS DISPATCHER	\$48,735	\$48,735	\$48,735	\$48,735
651	EMERGENCY SVS DISPATCHER	\$37,380	\$37,380	\$37,380	\$37,380
936	SENIOR EMERGENCY SVS DISPATCHER	\$52,837	\$52,837	\$52,837	\$52,837
989	SENIOR EMERGENCY SVS DISPATCHER	\$55,366	\$55,366	\$55,366	\$55,366
1066	EMERGENCY SVS DISPATCHER	\$43,513	\$43,513	\$43,513	\$43,513
2127	EMERGENCY SVS DISPATCHER	\$43,513	\$43,513	\$43,513	\$43,513
2128	EMERGENCY SVS DISPATCHER	\$37,380	\$37,380	\$37,380	\$37,380
2129	EMERGENCY SVS DISPATCHER	\$43,513	\$43,513	\$43,513	\$43,513
2138	E-911 COORDINATOR	\$65,208	\$65,208	\$65,208	\$65,208
2182	EMERGENCY SVS DISPATCHER RPT	\$27,000	\$25,000	\$25,000	\$25,000
2299	EMERGENCY SVS DISPATCHER	\$37,380	\$37,380	\$37,380	\$37,380
2553	SENIOR EMERGENCY SVS DISPATCHER	\$52,837	\$52,837	\$52,837	\$52,837
2562	EMERGENCY SVS DISPATCHER	\$43,513	\$43,513	\$43,513	\$43,513
2865	EMERGENCY SVCS DISPATCHER PD	\$20,000	\$14,000	\$14,000	\$14,000
2872	SENIOR EMERGENCY SVS DISPATCHER	\$48,735	\$48,735	\$48,735	\$48,735
2885	EMERGENCY SVCS DISPATCHER PD	\$20,000	\$14,000	\$14,000	\$14,000

County of Sullivan GENERAL FUND OPERATING BUDGET

Account Number	Description	2013 AMENDED BUDGET	2014 DEPARTMENT REQUEST	2014 RECOMMENDED	2014 ADOPTED
Department : A-3020 Budgetary Appropriat	- PUBLIC SAFETY COMMUNICATION E911 tions				
10.1011	REGULAR PAY	\$779,223	\$805,219	\$817,969	\$817,969
10.1012	OVERTIME PAY	\$110,000	\$75,000	\$70,000	\$70,000
10.1013	LONGEVITY	\$17,000	\$17,950	\$17,950	\$17,950
10.1014	SHIFT DIFFERENTIAL PAY	\$19,000	\$20,000	\$20,000	\$20,000
10.1015	OTHER PAY	\$1,500	\$1,500	\$1,500	\$1,500
Total: Personal Service		\$926,723	\$919,669	\$927,419	\$927,419
41.4102	LODGING	\$0	\$500	\$250	\$250
41.4104	MILEAGE/TOLLS	\$1,300	\$1,200	\$1,000	\$1,000
41.4105	REGISTRATION FEES	\$0	\$300	\$300	\$300
41.4109	CO FLEET CHARGEBACK	\$0	\$0	\$0	\$0
42.4203	OFFICE SUPPLIES	\$936	\$600	\$600	\$600
42.4204	POSTAGE	\$125	\$200	\$125	\$125
42.4205	PRINTING	\$2,118	\$2,118	\$2,118	\$2,118
42.4207	FURNITURE	\$0	\$2,000	\$2,000	\$2,000
44.4405	PHONE LAND LINES	\$109,700	\$100,000	\$59,000	\$59,000
44.4406	WIRELESS COMMUNICATIONS	\$5,824	\$500	\$59,000 \$500	\$500
45.4501	SPEC DEPT SUPPLY MISC/OTHER	\$947	\$900	\$900	\$900
45.4506	PUBLIC SAFETY	\$750	\$750	\$500 \$500	\$500
46.4602	EMPL MEAL ALLOWANCE	\$150	\$150	\$300 \$150	\$150 \$150
46.4603	EMPL UNIFORM ALLOWANCE	\$9,300	\$9,500		\$9,500
46.4607	ANSWERING SERVICE	\$300	\$9,500 \$0	\$9,500	\$9,500 \$0
46.4612	EMPL TRAINING			\$0	
47.4701	RENTALS	\$3,500	\$3,500	\$3,000	\$3,000
47.4701 47.4702		\$15,400 #2,073	\$18,000	\$18,000	\$18,000
47.4702 47.4703	EQUIP SERVICE/REPAIRS DUES	\$2,973	\$3,500	\$3,500	\$3,500 \$100
		\$100	\$100	\$100	
47.4707	MAINTENANCE IN LIEU OF RENT	\$12,798	\$12,798	\$12,798	\$12,798
47.4709	INTERPRETERS FEES	\$950	\$750	\$750	\$750
47.4710	DEPT MISC/OTHER	\$0	\$500	\$500	\$500
47.4717	BLDG/PROP/EQUIP REPAIRS&MAINTNCE	\$1,000	\$0	\$0	\$0
Total: Contract Servic 80.8001	FICA AND MEDICARE	\$168,171	\$157,866	\$115,591	\$115,591 \$71,789
80.8001	HLTH INSUR ACTIVE EMPLOYEE	\$63,067 \$208,292	\$64,402 \$246,923	\$71,789	\$240,290
				\$245,058	
80.8004	HLTH INSUR OPT OUT RETIREMENT	\$3,000 #118.013	\$1,500 #117,650	\$1,500	\$1,500
80.8005		\$118,913	\$117,650	\$141,895	\$141,895
80.8006	WORKERS COMPENSATION	\$46,299	\$42,100	\$42,700	\$42,700
80.8007	DISABILITY	\$1,596	\$2,147	\$2,147	\$2,147
Total: Employee Bene		\$441,167 \$1,536,061	\$474,722 \$1,552,257	\$505,089	\$500,321 \$1,543,331
Budgetary Revenues	Total Budgetary Appropriations for A-3020	\$1,330,001	\$1,332,237	\$1,548,099	\$1,5 1 5,551
R1140.R407	EMRGNCY PHONE SURCHRG - LAND LINE	\$(105,000)	\$(97,000)	\$(97,000)	\$(97,000
R1140.R408	EMRGNCY PHONE SURCHRG - WIRELESS	\$(145,000)	\$(130,000)	\$(130,000)	\$(130,000
R1140.R409	EMRGNCY PHONE SURCHRG - VOIP	\$(50,000)	\$(63,000)	\$(63,000)	\$(63,000
R1589.R247	PUBLIC SAFETY FEE - MISC FEE/REIMBURSMNT	\$(93,788)	\$(90,517)	\$(91,305)	\$(91,305
Total: Departmental F	Revenue	\$(393,788)	\$(380,517)	\$(381,305)	\$(381,305
R3389.R167	ST AID PUBLIC SAFETY - DEPARTMENTAL AID	\$(37,000)	\$0	\$0	\$0
Total: State Aid		\$(37,000)	\$0	\$0	\$0
R4389.R338	FED AID PUBLIC SAFETY - OTHER	\$(3,024)	\$0	\$0	\$0
Total: Federal Aid		\$(3,024)	\$0	\$0	\$0
	Total Budgetary Revenues for A-3020	\$(433,812)	\$(380,517)	\$(381,305)	\$(381,305
	COUNTY SHARE	\$1,102,249	\$1,171,740	\$1,166,794	\$1,162,026

Sheriffs Office

Mission Statement

It is the mission of the Sullivan County Sheriff's Office to provide professional, high quality and effective law enforcement services in partnership with criminal justice entities, county, local government and the public. We believe that our work has a vital and positive impact on the quality of life in our communities.

	2013 Amended	2014 Adopted
Budgetary Appropriations		
Personal Services	\$10,362,873	\$10,956,579
Equipment	\$142,951	\$287,000
Contract Services	\$2,690,422	\$2,287,083
Employee Benefits	\$4,932,332	\$5,497,500
Total Budgetary Appropriations	\$18,128,578	\$19,028,162
Budgetary Revenues		
Departmental Revenue	\$820,910	\$764,000
State Aid	\$32,500	\$10,650
Federal Aid	\$169,875	\$200,000
Total Budgetary Revenues	\$1,023,285	\$974,650
County Share	\$17,105,293	\$18,053,512
Positions	171	176

A-3110-29 SH - PATROL

	2013 Amended	2014 Adopted
Budgetary Appropriations		
Personal Services	\$2,788,907	\$3,186,121
Equipment	\$132,401	\$287,000
Contract Services	\$689,637	\$617,950
Employee Benefits	\$1,380,263	\$1,551,008
Total Budgetary Appropriations	\$4,991,208	\$5,642,079
Budgetary Revenues		
Departmental Revenue	\$179,900	\$153,000
State Aid	\$5,000	\$10,650
Federal Aid	\$169,875	\$200,000
Total Budgetary Revenues	\$354,775	\$363,650
County Share	\$4,636,433	\$5,278,429
Positions	39	45

A-3110-30 SH - CIVIL

_	2013 Amended	2014 Adopted
Budgetary Appropriations		
Personal Services	\$513,674	\$526,040
Equipment	\$0	\$0
Contract Services	\$68,677	\$69,950
Employee Benefits	\$254,297	\$273,386
Total Budgetary Appropriations	\$836,648	\$869,376
Budgetary Revenues Departmental Revenue	\$217,510	\$190,000
Total Budgetary Revenues	\$217,510	\$190,000
County Share	\$619,138	\$679,376
Positions	10	10

A-3110-31 SH - SECURITY

	2013 Amended	2014 Adopted
Budgetary Appropriations		
Personal Services	\$308,760	\$317,985
Equipment	\$0	\$0
Contract Services	\$9,053	\$10,950
Employee Benefits	\$184,468	\$189,233
Total Budgetary Appropriations	\$502,281	\$518,168
Budgetary Revenues		
Departmental Revenue	\$275,000	\$275,000
State Aid	\$0	\$0
Total Budgetary Revenues	\$275,000	\$275,000
County Share	\$227,281	\$243,168
Positions	6	6

A-3110-32 SH - COURT OFFICERS

	2013 Amended	2014 Adopted
Budgetary Appropriations		
Personal Services	\$27,500	\$0
Contract Services	\$0	\$0
Employee Benefits	\$7,343	\$0
Total Budgetary Appropriations	\$34,843	\$0
Budgetary Revenues State Aid	\$27,500	\$0
Total Budgetary Revenues	\$27,500	\$0
County Share	\$7,343	\$0
Positions	1	0

A-3150 JAIL

_	2013 Amended	2014 Adopted
Budgetary Appropriations		
Personal Services	\$6,724,032	\$6,926,433
Equipment	\$10,550	\$0
Contract Services	\$1,923,055	\$1,588,233
Employee Benefits	\$3,105,961	\$3,483,873
Total Budgetary Appropriations	\$11,763,598	\$11,998,539
Budgetary Revenues		
Departmental Revenue	\$148,500	\$146,000
State Aid	\$0	\$0
Federal Aid	\$0	\$0
Total Budgetary Revenues	\$148,500	\$146,000
County Share	\$11,615,098	\$11,852,539
Positions	115	115

A3110, A3150 SULLIVAN COUNTY SHERIFF

It is the mission of the Sullivan County Sheriff's Office to provide professional, high quality and effective law enforcement services in partnership with criminal justice entities, county, local government and the public. We believe that our work has a vital and positive impact on the quality of life in our communities. To demonstrate our commitment to our profession both on and off duty, we subscribe to the following values:

Pride – The Sheriff's Office recognizes that its employees are the vital component to the successful delivery of police, correctional and civil law enforcement services. We believe that we can achieve our highest potential by actively involving our employees in problem solving and improving the services we provide by taking ownership and pride in our delivery of services.

Integrity – Integrity is defined as being honest, moral, upright and sincere. Public trust can only exist with our exhibiting integrity and respect as individuals and as an organization. The foundation of the Sheriff's Office is the high level of integrity of its employees and the courage of its management to hold employees to that standard.

Professionalism – Recognizing the changing and diverse needs of the community, the Sheriff's Office promotes and encourages a policy of individual and organizational professional excellence which is delivered and enhanced through continuing education and regular training.

Fairness – Members shall uphold laws in an ethical, impartial, courteous and professional manner while respecting the rights and dignity of all persons. We shall strive to achieve a balance in the exercise of our powers which reflects both the spirit and the letter of the law.

The Sullivan County Sheriff's Office receives some outside funding through grants, forfeitures and fees, however, the allowable uses for these funds are limited. Primarily, the Sheriff's Office is funded directly from the County.

The Sheriff's Office provides road patrol as required by the Sullivan County Charter. The Civil department is mandated under NYS County Law. The County Jail is mandated by the State and overseen by the NYS Commission on Corrections. Operations at the Jail are very strictly regulated and it is the only department under the Sheriff that has mandated staffing levels.

Program Areas and Services

Patrol

Actual County Cost of Program/Activity 2012: \$4,723,840

<u>Service Provided:</u> The Patrol Division is tasked with a wide variety of duties with a common goal of providing a comprehensive response to the public safety needs of the citizens of Sullivan County. Tasks include but are not limited to road patrols, investigations, youth outreach, and responding to emergency requests.

Population Served: All County Residents and Visitors

Civil

Actual County Cost of Program/Activity 2012: \$640,738

<u>Service Provided:</u> Handle all civil aspects of the Sheriff's office as mandated by New York State County Law. Tasks may include but are not limited to collection of fees, poundage and expenses with respect to all civil processes, and enforcement of civil arrest warrants.

Population Served: All County Residents and Visitors

Security

Actual County Cost of Program/Activity 2012: \$157,543

<u>Service Provided:</u> Provide security at County facilities including the Government Center in Monticello and Travis Building/Family Services in Liberty

Population Served: All County Residents and Visitors

Court Officers

Actual County Cost of Program/Activity 2012: \$12,363

Service Provided: Provide services of court officer to the County Court system

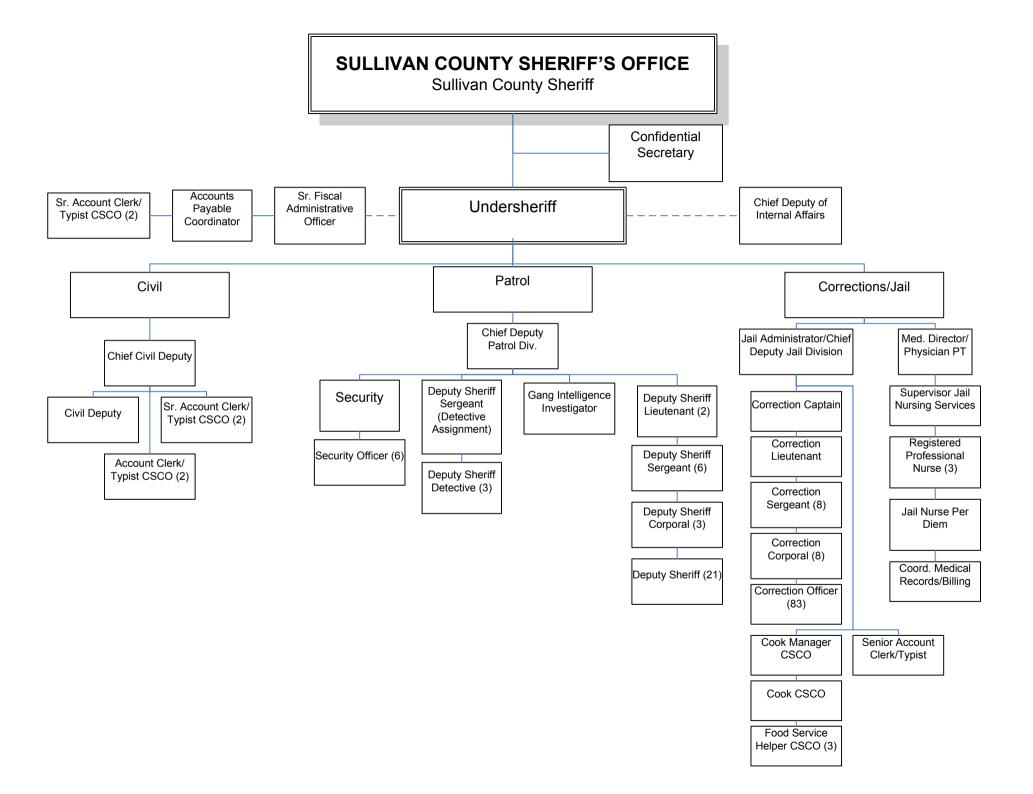
Population Served: All County Residents and Visitors

Jail/Corrections

Actual County Cost of Program/Activity 2012: \$11,039,351

<u>Service Provided:</u> Receive and safely keep all prisoners lawfully committed to his custody; maintain facility and staffing in accordance with rules and regulations as established by the NYS Commission on Corrections

Population Served: All County Residents and Visitors



Sheriffs Office

SH - PATROL

Personal Services:	AMENDED	REQUESTED	RECOMMENDED	ADOPTED
reisoliai Selvices.	2013	2014	2014	2014
CHIEF DEP-PATROL DIV/INTERNAF	1	1	1	1
DEPUTY SHERIFF	19	24	21	21
DEPUTY SHERIFF (TEMPORARY)	0	0	4	4
DEPUTY SHERIFF CORPORAL	3	3	3	3
DEPUTY SHERIFF LIEUTENANT	2	2	2	2
DEPUTY SHERIFF SERGEANT	7	7	7	7
DEPUTY SHERIFF(DETECTIVE ASSIGN)	3	3	3	3
GANG INTELLIGENCE INVESTIGATOR	1	1	1	1
SENIOR ACCOUNT CL/TYP (CSCO)	2	2	2	2
SHERIFF'S DEPT ACCT. PAY. COOR	1	1	1	1
	39	44	45	45

POSITION	POSITION	2013 BUDGET	2014 BUDGET	2014 BUDGET	2014 BUDGET
NUMBER	DESCRIPTION	AMENDED	REQUESTED	RECOMMENDED	ADOPTED
A-3110-29	SH - PATROL				
	DEPUTY SHERIFF	\$0	\$51,387	\$0	\$0
	DEPUTY SHERIFF	\$0	\$51,387	\$0	\$0
	DEPUTY SHERIFF	\$0	\$51,387	\$51,387	\$51,387
	DEPUTY SHERIFF	\$0	\$51,387	\$0	\$0
	DEPUTY SHERIFF	\$0	\$51,387	\$51,387	\$51,387
	DEPUTY SHERIFF (TEMPORARY)		\$0	\$15,750	\$15,750
	DEPUTY SHERIFF (TEMPORARY)		\$0	\$15,750	\$15,750
	DEPUTY SHERIFF (TEMPORARY)		\$0	\$15,750	\$15,750
	DEPUTY SHERIFF (TEMPORARY)		\$0	\$15,750	\$15,750
9	DEPUTY SHERIFF SERGEANT	\$80,741	\$81,548	\$81,548	\$81,548
27	DEPUTY SHERIFF	\$63,914	\$66,046	\$66,046	\$66,046
113	DEPUTY SHERIFF SERGEANT	\$78,807	\$80,563	\$80,563	\$80,563
258	DEPUTY SHERIFF SERGEANT	\$78,807	\$80,563	\$80,563	\$80,563
271	DEPUTY SHERIFF	\$65,392	\$67,069	\$67,069	\$67,069
281	DEPUTY SHERIFF CORPORAL	\$80,741	\$81,548	\$81,548	\$81,548
308	DEPUTY SHERIFF LIEUTENANT	\$85,483	\$86,338	\$86,338	\$86,338
329	DEPUTY SHERIFF	\$67,438	\$68,112	\$68,112	\$68,112
340	DEPUTY SHERIFF	\$63,914	\$64,553	\$64,553	\$64,553
358	DEPUTY SHERIFF(DETECTIVE ASSIGN)	\$80,741	\$81,548	\$81,548	\$81,548
414	DEPUTY SHERIFF	\$65,392	\$66,046	\$66,046	\$66,046
445	DEPUTY SHERIFF CORPORAL	\$76,733	\$77,500	\$77,500	\$77,500
593	DEPUTY SHERIFF	\$70,589	\$71,295	\$71,295	\$71,295
817	DEPUTY SHERIFF	\$46,215	\$51,387	\$51,387	\$51,387
924	SENIOR ACCOUNT CL/TYP (CSCO)	\$39,802	\$39,802	\$39,802	\$39,802
948	DEPUTY SHERIFF	\$63,914	\$64,553	\$64,553	\$64,553
					32

POSITION	POSITION	2013 BUDGET	2014 BUDGET	2014 BUDGET	2014 BUDGET
NUMBER	DESCRIPTION	AMENDED	REQUESTED	RECOMMENDED	ADOPTED
A-3110-29	SH - PATROL				
985	DEPUTY SHERIFF	\$70,589	\$71,295	\$71,295	\$71,295
995	DEPUTY SHERIFF	\$65,392	\$66,046	\$66,046	\$66,046
1147	DEPUTY SHERIFF SERGEANT	\$80,741	\$81,548	\$81,548	\$81,548
1194	DEPUTY SHERIFF CORPORAL	\$76,733	\$77,500	\$77,500	\$77,500
1325	SENIOR ACCOUNT CL/TYP (CSCO)	\$41,302	\$41,302	\$41,302	\$41,302
1621	SHERIFF'S DEPT ACCT. PAY. COOR	\$39,802	\$39,802	\$39,802	\$39,802
1622	DEPUTY SHERIFF	\$63,914	\$64,553	\$64,553	\$64,553
1963	DEPUTY SHERIFF	\$68,490	\$71,295	\$71,295	\$71,295
1964	DEPUTY SHERIFF SERGEANT	\$80,741	\$81,548	\$81,548	\$81,548
2295	DEPUTY SHERIFF	\$63,914	\$66,046	\$66,046	\$66,046
2296	DEPUTY SHERIFF	\$67,438	\$68,112	\$68,112	\$68,112
2370	DEPUTY SHERIFF LIEUTENANT	\$85,483	\$86,338	\$86,338	\$86,338
2375	DEPUTY SHERIFF	\$63,914	\$64,553	\$64,553	\$64,553
2376	DEPUTY SHERIFF	\$65,392	\$66,046	\$66,046	\$66,046
2432	DEPUTY SHERIFF	\$63,914	\$64,553	\$64,553	\$64,553
2433	DEPUTY SHERIFF	\$50,878	\$53,766	\$53,766	\$53,766
2527	CHIEF DEP-PATROL DIV/INTERNAF	\$76,076	\$76,076	\$76,076	\$76,076
2580	GANG INTELLIGENCE INVESTIGATOR	\$80,741	\$81,548	\$81,548	\$81,548
2591	DEPUTY SHERIFF(DETECTIVE ASSIGN)	\$80,741	\$81,548	\$81,548	\$81,548
2592	DEPUTY SHERIFF	\$61,557	\$64,553	\$64,553	\$64,553
2671	DEPUTY SHERIFF(DETECTIVE ASSIGN)	\$79,765	\$80,563	\$80,563	\$80,563
2880	DEPUTY SHERIFF SERGEANT	\$80,741	\$81,548	\$81,548	\$81,548
2881	DEPUTY SHERIFF SERGEANT	\$77,858	\$78,637	\$78,637	\$78,637

Sheriffs Office

SH - CIVIL

Personal Services:	AMENDED 2013	REQUESTED 2014	RECOMMENDED 2014	ADOPTED 2014
ACCOUNT CLERK/TYPIST (CSCO)	2	2	2	2
CIVIL DEPUTY	1	1	1	1
CONFIDENTIAL SECRETARY SHERIFF	1	1	1	1
JAIL ADMINISTRATOR	1	1	1	1
SENIOR ACCOUNT CL/TYP (CSCO)	2	2	2	2
SHERIFF	1	1	1	1
SR FISCAL ADMINISTRATIVE OFFICER	1	1	1	1
UNDERSHERIFF	1	1	1	1
	10	10	10	10

POSITION	POSITION	2013 BUDGET	2014 BUDGET	2014 BUDGET	2014 BUDGET
NUMBER	DESCRIPTION	AMENDED	REQUESTED	RECOMMENDED	ADOPTED
A-3110-30	SH - CIVIL				
41	CIVIL DEPUTY	\$52,049	\$54,758	\$54,758	\$54,758
194	JAIL ADMINISTRATOR	\$16,628	\$16,628	\$16,628	\$16,628
331	SHERIFF	\$88,928	\$88,928	\$88,928	\$88,928
344	ACCOUNT CLERK/TYPIST (CSCO)	\$31,483	\$31,483	\$31,483	\$31,483
390	ACCOUNT CLERK/TYPIST (CSCO)	\$31,483	\$31,483	\$31,483	\$31,483
440	UNDERSHERIFF	\$76,694	\$76,694	\$76,694	\$76,694
774	SENIOR ACCOUNT CL/TYP (CSCO)	\$39,802	\$39,802	\$39,802	\$39,802
790	SENIOR ACCOUNT CL/TYP (CSCO)	\$39,802	\$39,802	\$39,802	\$39,802
2543	SR FISCAL ADMINISTRATIVE OFFICER	\$75,238	\$75,238	\$75,238	\$75,238
2763	CONFIDENTIAL SECRETARY SHERIFF	\$48,724	\$48,724	\$48,724	\$48,724

Sheriffs Office

SH - SECURITY

	AMENDED	REQUESTED	RECOMMENDED	ADOPTED
Personal Services:	2013	2014	2014	2014
SECURITY OFFICER	6	6	6	6
	6	6	6	6

POSITION	POSITION	2013 BUDGET	2014 BUDGET	2014 BUDGET	2014 BUDGET
NUMBER	DESCRIPTION	AMENDED	REQUESTED	RECOMMENDED	ADOPTED
A-3110-31	SH - SECURITY				
261	SECURITY OFFICER	\$45,579	\$45,579	\$45,579	\$45,579
276	SECURITY OFFICER	\$45,579	\$46,946	\$46,946	\$46,946
334	SECURITY OFFICER	\$35,881	\$38,239	\$38,239	\$38,239
1069	SECURITY OFFICER	\$45,579	\$45,579	\$45,579	\$45,579
1191	SECURITY OFFICER	\$46,946	\$46,946	\$46,946	\$46,946
2205	SECURITY OFFICER	\$46,946	\$46,946	\$46,946	\$46,946

Sheriffs Office

SH - COURT OFFICERS

Personal Se	ervices: COURT ATTENDANT PT	AMENDED 2013 1	REQUESTED 2014 1	RECOMMENDED 2014 0	ADOPTED 2014 0
		1	1	0	0
2014 BUDGET SALA	RIES BY DEPARTMENT				
POSITION NUMBER	POSITION DESCRIPTION	2013 BUDGET AMENDED	2014 BUDGET REQUESTED	2014 BUDGET RECOMMENDED	2014 BUDGET ADOPTED
	OURT OFFICERS F COURT ATTENDANT PT	\$27,500	\$15,000	\$0	\$0

Sheriffs Office

JAIL

Personal Services:	AMENDED	REQUESTED	RECOMMENDED	ADOPTED
Personal Services:	2013	2014	2014	2014
COOK (CSCO)	1	1	1	1
COOK MANAGER (CSCO)	1	1	1	1
COORD MED RECORDS & BILLING	1	1	1	1
CORRECTION CAPTAIN	1	1	1	1
CORRECTION CORPORAL	8	8	8	8
CORRECTION LIEUTENANT	1	1	1	1
CORRECTION OFFICER	83	83	83	83
CORRECTION SERGEANT	8	8	8	8
FOOD SERVICE HELPER (CSCO)	3	3	3	3
JAIL ADMINISTRATOR	1	1	1	1
JAIL NURSE (PER DIEM)	1	1	1	1
PHYSICIAN PT	1	1	1	1
REGISTERED PROFESSIONAL NURSE	3	3	3	3
SENIOR ACCOUNT CL/TYP (CSCO)	1	1	1	1
SUPERVISOR JAIL NURSING SVS	1	1	<u> </u>	1
	115	115	115	115

A-3150	DESCRIPTION	AMENDED	2014 BUDGET REQUESTED	2014 BUDGET RECOMMENDED	2014 BUDGET ADOPTED
4-J I JU	JAIL				
2	CORRECTION OFFICER	\$52,049	\$52,049	\$52,049	\$52,049
7	CORRECTION OFFICER	\$49,341	\$49,341	\$49,341	\$49,341
10	CORRECTION OFFICER	\$57,468	\$57,468	\$57,468	\$57,468
16	CORRECTION OFFICER	\$46,632	\$49,341	\$49,341	\$49,341
17	CORRECTION OFFICER	\$52,049	\$52,049	\$52,049	\$52,049
33	CORRECTION SERGEANT	\$63,358	\$63,358	\$63,358	\$63,358
53	CORRECTION SERGEANT	\$63,358	\$63,358	\$63,358	\$63,358
68	CORRECTION OFFICER	\$54,758	\$57,468	\$57,468	\$57,468
90	CORRECTION SERGEANT	\$63,358	\$63,358	\$63,358	\$63,358
112	CORRECTION CORPORAL	\$60,341	\$60,341	\$60,341	\$60,341
115	CORRECTION OFFICER	\$49,341	\$49,341	\$49,341	\$49,341
116	CORRECTION OFFICER	\$52,049	\$54,758	\$54,758	\$54,758
155	CORRECTION OFFICER	\$54,758	\$54,758	\$54,758	\$54,758
157	CORRECTION OFFICER	\$49,341	\$49,341	\$49,341	\$49,341
194	JAIL ADMINISTRATOR	\$75,750	\$75,750	\$75,750	\$75,750
202	CORRECTION OFFICER	\$57,468	\$57,468	\$57,468	\$57,468
212	CORRECTION OFFICER	\$57,468	\$57,468	\$57,468	\$57,468
248	CORRECTION SERGEANT	\$63,358	\$63,358	\$63,358	\$63,358
250	CORRECTION CORPORAL	\$60,341	\$60,341	\$60,341	\$60,341
288	CORRECTION LIEUTENANT	\$63,745	\$63,745	\$63,745	\$63,745

POSITION	POSITION	2013 BUDGET	2014 BUDGET	2014 BUDGET	2014 BUDGET
NUMBER	DESCRIPTION	AMENDED	REQUESTED	RECOMMENDED	ADOPTED
\-3150	JAIL				
292	CORRECTION CAPTAIN	\$66,535	\$66,535	\$66,535	\$66,535
302	CORRECTION OFFICER	\$41,208	\$43,921	\$43,921	\$43,921
315	REGISTERED PROFESSIONAL NURSE	\$52,073	\$52,073	\$52,073	\$52,073
321	CORRECTION OFFICER	\$49,341	\$52,049	\$52,049	\$52,049
328	CORRECTION OFFICER	\$49,341	\$49,341	\$49,341	\$49,341
330	CORRECTION SERGEANT	\$63,358	\$63,358	\$63,358	\$63,358
332	CORRECTION OFFICER	\$49,341	\$49,341	\$49,341	\$49,341
341	CORRECTION OFFICER	\$49,341	\$49,341	\$49,341	\$49,341
346	CORRECTION CORPORAL	\$60,341	\$60,341	\$60,341	\$60,341
355	CORRECTION SERGEANT	\$63,358	\$63,358	\$63,358	\$63,358
418	CORRECTION OFFICER	\$52,049	\$54,758	\$54,758	\$54,758
454	CORRECTION SERGEANT	\$63,358	\$63,358	\$63,358	\$63,358
483	CORRECTION OFFICER	\$49,341	\$52,049	\$52,049	\$52,049
600	REGISTERED PROFESSIONAL NURSE	\$52,073	\$52,073	\$52,073	\$52,073
622	CORRECTION OFFICER	\$57,468	\$57,468	\$57,468	\$57,468
631	CORRECTION OFFICER	\$41,208	\$43,921	\$43,921	\$43,921
634	CORRECTION OFFICER	\$57,468	\$57,468	\$57,468	\$57,468
641	CORRECTION OFFICER	\$38,502	\$38,502	\$38,502	\$38,502
646	CORRECTION OFFICER	\$57,468	\$57,468	\$57,468	\$57,468
718	CORRECTION OFFICER	\$49,341	\$49,341	\$49,341	\$49,341
726	CORRECTION OFFICER	\$54,758	\$54,758	\$54,758	\$54,758
759	FOOD SERVICE HELPER (CSCO)	\$25,209	\$25,209	\$25,209	\$25,209
761	SENIOR ACCOUNT CL/TYP (CSCO)	\$39,802	\$39,802	\$39,802	\$39,802
766	PHYSICIAN PT	\$85,000	\$85,000	\$85,000	\$85,000
771	CORRECTION OFFICER	\$57,468	\$57,468	\$57,468	\$57,468
791	CORRECTION OFFICER	\$57,468	\$57,468	\$57,468	\$57,468
796	CORRECTION OFFICER	\$52,049	\$52,049	\$52,049	\$52,049
803	CORRECTION OFFICER	\$49,341	\$49,341	\$49,341	\$49,341
814	CORRECTION OFFICER	\$49,341	\$49,341	\$49,341	\$49,341
815	CORRECTION OFFICER	\$49,341	\$49,341	\$49,341	\$49,341
848	CORRECTION OFFICER	\$38,502	\$38,502	\$38,502	\$38,502
850	CORRECTION OFFICER	\$57,468	\$57,468	\$57,468	\$57,468
874	CORRECTION OFFICER	\$43,921	\$46,632	\$46,632	\$46,632
876	SUPERVISOR JAIL NURSING SVS	\$67,406	\$67,406	\$67,406	\$67,406
878	CORRECTION OFFICER	\$38,502	\$38,502	\$38,502	\$38,502
879	CORRECTION OFFICER	\$57,468	\$57,468	\$57,468	\$57,468
882	CORRECTION CORPORAL	\$60,341	\$60,341	\$60,341	\$60,341
886	CORRECTION OFFICER	\$38,502	\$38,502	\$38,502	\$38,502
887	CORRECTION OFFICER	\$54,758	\$54,758	\$54,758	\$54,758
888	CORRECTION OFFICER	\$57,468	\$57,468	\$57,468	\$57,468
889	CORRECTION OFFICER	\$57,468	\$57,468	\$57,468	\$57,468

POSITION	POSITION	2013 BUDGET	2014 BUDGET	2014 BUDGET	2014 BUDGET
NUMBER	DESCRIPTION	AMENDED	REQUESTED	RECOMMENDED	ADOPTED
A-3150	JAIL	0.4.4.000	0.4.4.000	#44.000	
906	COOK MANAGER (CSCO)	\$44,033	\$44,033	\$44,033	\$44,033
915	CORRECTION OFFICER	\$49,341	\$52,049	\$52,049	\$52,049
919	CORRECTION OFFICER	\$46,632	\$49,341	\$49,341	\$49,341
920	CORRECTION OFFICER	\$54,758	\$57,468	\$57,468	\$57,468
930	REGISTERED PROFESSIONAL NURSE	\$52,073	\$52,073	\$52,073	\$52,073
937	CORRECTION OFFICER	\$41,208	\$43,921	\$43,921	\$43,921
964	CORRECTION OFFICER	\$46,632	\$49,341	\$49,341	\$49,341
972	CORRECTION OFFICER	\$54,758	\$54,758	\$54,758	\$54,758
973	CORRECTION OFFICER	\$49,341	\$49,341	\$49,341	\$49,341
981	JAIL NURSE (PER DIEM)	\$28,471	\$28,471	\$28,471	\$28,471
1034	CORRECTION OFFICER	\$46,632	\$49,341	\$49,341	\$49,341
1035	CORRECTION OFFICER	\$49,341	\$52,049	\$52,049	\$52,049
1038	FOOD SERVICE HELPER (CSCO)	\$25,209	\$25,209	\$25,209	\$25,209
1052	CORRECTION OFFICER	\$49,341	\$49,341	\$49,341	\$49,341
1053	CORRECTION OFFICER	\$38,502	\$38,502	\$38,502	\$38,502
1054	CORRECTION OFFICER	\$57,468	\$57,468	\$57,468	\$57,468
1072	CORRECTION OFFICER	\$38,502	\$38,502	\$38,502	\$38,502
1073	CORRECTION OFFICER	\$57,468	\$57,468	\$57,468	\$57,468
1074	CORRECTION SERGEANT	\$63,358	\$63,358	\$63,358	\$63,358
1087	FOOD SERVICE HELPER (CSCO)	\$27,886	\$27,886	\$27,886	\$27,886
1088	COORD MED RECORDS & BILLING	\$39,802	\$39,802	\$39,802	\$39,802
1093	CORRECTION OFFICER	\$54,758	\$54,758	\$54,758	\$54,758
1130	CORRECTION OFFICER	\$46,632	\$49,341	\$49,341	\$49,341
1223	CORRECTION OFFICER	\$57,468	\$57,468	\$57,468	\$57,468
1224	CORRECTION OFFICER	\$46,632	\$49,341	\$49,341	\$49,341
1225	CORRECTION OFFICER	\$57,468	\$57,468	\$57,468	\$57,468
1281	CORRECTION OFFICER	\$54,758	\$54,758	\$54,758	\$54,758
1283	CORRECTION OFFICER	\$52,049	\$52,049	\$52,049	\$52,049
1284	CORRECTION OFFICER	\$49,341	\$49,341	\$49,341	\$49,341
1298	CORRECTION OFFICER	\$54,758	\$57,468	\$57,468	\$57,468
1302	CORRECTION OFFICER	\$57,468	\$57,468	\$57,468	\$57,468
1303	CORRECTION OFFICER	\$49,341	\$49,341	\$49,341	\$49,341
1304	CORRECTION OFFICER	\$54,758	\$54,758	\$54,758	\$54,758
1305	CORRECTION OFFICER	\$46,632	\$49,341	\$49,341	\$49,341
1311	COOK (CSCO)	\$32,248	\$32,248	\$32,248	\$32,248
1320	CORRECTION OFFICER	\$52,248 \$57,468	\$52,248 \$57,468	\$52,246 \$57,468	\$52,246 \$57,468
1618	CORRECTION OFFICER	\$54,758	\$57,468	\$57,468	
1619	CORRECTION OFFICER CORRECTION OFFICER	\$49,341		\$57,466 \$52,049	\$57,468 \$52,040
			\$52,049 \$52,040		\$52,049
1681	CORRECTION OFFICER	\$52,049 \$52,040	\$52,049 \$52,040	\$52,049 \$52,040	\$52,049
					\$52,049 \$52,049
1773 1955	CORRECTION OFFICER CORRECTION OFFICER	\$52,049 \$49,341	\$52,049 \$52,049	\$52,049 \$52,049	

POSITION	POSITION	2013 BUDGET	2014 BUDGET	2014 BUDGET	2014 BUDGET
NUMBER	DESCRIPTION	AMENDED	REQUESTED	RECOMMENDED	ADOPTED
A-3150	JAIL				
2515	CORRECTION OFFICER	\$49,341	\$52,049	\$52,049	\$52,049
2516	CORRECTION OFFICER	\$49,341	\$52,049	\$52,049	\$52,049
2517	CORRECTION OFFICER	\$38,502	\$38,502	\$38,502	\$38,502
2518	CORRECTION OFFICER	\$49,341	\$52,049	\$52,049	\$52,049
2519	CORRECTION OFFICER	\$49,341	\$52,049	\$52,049	\$52,049
2520	CORRECTION CORPORAL	\$60,341	\$60,341	\$60,341	\$60,341
2521	CORRECTION CORPORAL	\$60,341	\$60,341	\$60,341	\$60,341
2522	CORRECTION CORPORAL	\$60,341	\$60,341	\$60,341	\$60,341
2677	CORRECTION OFFICER	\$49,341	\$49,341	\$49,341	\$49,341
2678	CORRECTION OFFICER	\$49,341	\$49,341	\$49,341	\$49,341
2679	CORRECTION OFFICER	\$49,341	\$49,341	\$49,341	\$49,341
2680	CORRECTION OFFICER	\$49,341	\$49,341	\$49,341	\$49,341
8579	CORRECTION CORPORAL	\$60,341	\$60,341	\$60,341	\$60,341

Account Number	Description	2013 AMENDED BUDGET	2014 DEPARTMENT REQUEST	2014 RECOMMENDED	2014 ADOPTED
	10-29 - SHERIFF - SH - PATROL iations				
		±2 F0F 600	±2.110.102		+2 020 02
10.1011	REGULAR PAY	\$2,595,680	\$3,119,182	\$3,028,021	\$3,028,021
10.1012	OVERTIME PAY	\$210,287	\$300,000	\$120,000	\$120,000
10.1013	LONGEVITY	\$18,450	\$18,850	\$18,850	\$18,850
10.1014	SHIFT DIFFERENTIAL PAY	\$11,000	\$11,000	\$11,000	\$11,000
10.1015	OTHER PAY	\$23,490	\$8,250	\$8,250	\$8,250
10.1016	CBA CONTINGENCY	\$0	\$0	\$0	\$(
Total: Personal Ser 20.2002	ELECTRONIC/COMPUTER	\$2,858,907 \$0	\$3,457,282 \$0	\$3,186,121	\$3,186,12 1
20.2002	PUBLIC SAFETY	\$0	\$0 \$0	\$0	\$(
21.2103	MACHINERY/EQUIPMENT	\$0 \$0		\$0 *CF 000	
	· -		\$65,000 #371,000	\$65,000	\$65,000 #187,000
21.2105	AUTOMOTIVE EQUIP	\$19,055	\$271,000	\$187,000	\$187,000
21.2106	ELECTRONIC/COMPUTER EQUIP	\$6,846	\$35,000	\$35,000	\$35,000
Total: Equipment 41.4101	GASOLINE EXPENSE	\$25,901 \$1,000	\$371,000 \$500	\$287,000 #500	\$287,000 \$500
41.4102	LODGING	\$1,000 \$750	\$500	\$500 ¢500	\$500 \$500
41.4103	MEALS	\$3,000	\$5,000	\$500	\$3,500
41.4104		\$5,000 \$500	\$5,000	\$3,500	\$5,500 \$500
41.4105	MILEAGE/TOLLS	\$300 \$100		\$500	
	REGISTRATION FEES		\$3,000	\$3,000	\$3,000
41.4106	REPAIRS/MAINTENANCE	\$246,055	\$250,000	\$230,000	\$230,000
42.4203	OFFICE SUPPLIES	\$4,158	\$5,000	\$3,500	\$3,500
42.4204	POSTAGE	\$4,000	\$3,500	\$3,000	\$3,000
42.4205	PRINTING	\$250	\$4,000	\$4,300	\$4,300
42.4206	PUBLICATIONS	\$1,000	\$1,000	\$1,000	\$1,000
42.4207	FURNITURE	\$1,500	\$1,500	\$1,500	\$1,500
43.4301	SUPPLIES	\$4,000	\$3,000	\$3,000	\$3,000
44.4405	PHONE LAND LINES	\$0	\$0	\$0	\$0
44.4406	WIRELESS COMMUNICATIONS	\$36,071	\$13,000	\$13,000	\$13,000
45.4505	BLDG/PROP MAINTENANCE	\$500	\$500	\$250	\$250
45.4506	PUBLIC SAFETY	\$37,213	\$55,000	\$40,000	\$40,000
45.4507	MEDICAL/CLINICAL	\$2,466	\$2,000	\$2,000	\$2,000
45.4530	HARDWARE/MISC SUPPLY	\$0	\$0	\$0	\$0
45.4540	PARTS/FLUIDS/FILTERS	\$250	\$250	\$250	\$250
45.4541	SM EQUIP TOOLS APPLNCS, SM ELECT	\$15,650	\$1,000	\$0	\$0
45.4549	SAFETY	\$250	\$0	\$0	\$0
46.4603	EMPL UNIFORM ALLOWANCE	\$65,547	\$87,000	\$74,550	\$74,550
46.4608	EMPL TUITION REFUNDS	\$0	\$500	\$500	\$500
46.4610	EMPL NOTARY/CERTIFICATION	\$500	\$0	\$0	\$0
46.4611	EMPL SAFETY/PHYSICAL EXAMS	\$4,200	\$6,000	\$2,000	\$2,000
46.4612	EMPL TRAINING	\$8,150	\$23,500	\$16,000	\$16,000
47.4701	RENTALS	\$900	\$1,000	\$1,000	\$1,000
47.4702	EQUIP SERVICE/REPAIRS	\$0	\$0	\$0	\$0
47.4706	SPECL INVESTIGATIONS	\$0	\$2,500	\$1,000	\$1,000
47.4707	MAINTENANCE IN LIEU OF RENT	\$60,000	\$60,000	\$60,000	\$60,000
47.4708	INSURANCE	\$139,100	\$155,000	\$135,000	\$135,000
47.4710	DEPT MISC/OTHER	\$100	\$0	\$0	\$0
47.4717	BLDG/PROP/EQUIP REPAIRS&MAINTNCE	\$27,000	\$26,000	\$5,000	\$5,000
47.4724	DRUG FORFEITURE PROCEEDS NYS	\$5,500	\$0	\$0	\$0
47.4744	CANINE UNIT	\$25	\$5,000	\$5,000	\$5,000
47.4749	DARE	\$16,302	\$8,000	\$8,000	\$8,000
47.4767	NYS/US REGLTRY FEES/FINES/ASSESS	\$100	\$100	\$100	\$100

Account Number	Description	2013 AMENDED BUDGET	2014 DEPARTMENT REQUEST	2014 RECOMMENDED	2014 ADOPTED
Department : A-3110 Budgetary Appropria	0-29 - SHERIFF - SH - PATROL ations				
Total: Contract Servi	ices	\$686,137	\$723,850	\$617,950	\$617,950
80.8001	FICA AND MEDICARE	\$213,207	\$268,024	\$249,786	\$249,786
80.8002	HLTH INSUR ACTIVE EMPLOYEE	\$523,693	\$681,526	\$622,933	\$608,760
80.8004	HLTH INSUR OPT OUT	\$6,750	\$4,500	\$4,500	\$4,500
80.8005	RETIREMENT	\$419,734	\$489,871	\$513,660	\$513,660
80.8006	WORKERS COMPENSATION	\$143,603	\$174,954	\$169,669	\$169,669
80.8007	DISABILITY	\$3,276	\$4,972	\$4,633	\$4,633
Total: Employee Ben	efits	\$1,310,263	\$1,623,847	\$1,565,181	\$1,551,008
	Total Budgetary Appropriations for A-3110-29	\$4,881,208	\$6,175,979	\$5,656,252	\$5,642,079
Budgetary Revenues	3				
R1510.R247	SHERIFF FEE - MISC FEE/REIMBURSMNT	\$(20,250)	\$(3,000)	\$(3,000)	\$(3,000)
R1510.R282	SHERIFF FEE - REIMBURSE - PAYROLL	\$(105,000)	\$(105,000)	\$(105,000)	\$(105,000)
R1510.R309	SHERIFF FEE - STOP DWI FEE/REIMBURSMNT	\$(16,000)	\$(10,000)	\$(10,000)	\$(10,000)
R1510.R322	SHERIFF FEE - TRANSPRT - MINORS	\$(43,000)	\$(30,000)	\$(35,000)	\$(35,000)
R2626.R247	FORFEITR CRIME PROCDS - MISC FEE/REIMBURSMNT	\$(5,500)	\$0	\$0	\$0
R2705.R162	GIFT/DONATION - DARE	\$(1,150)	\$0	\$0	\$0
Total: Departmental	Revenue	\$(190,900)	\$(148,000)	\$(153,000)	\$(153,000)
R3315.R252	ST AID NAVIGATION LAW - NAVIGATION	\$(5,000)	\$(4,000)	\$(4,000)	\$(4,000)
R3389.R113	ST AID PUBLIC SAFETY - BODY ARMOR	\$0	\$(6,650)	\$(6,650)	\$(6,650)
Total: State Aid		\$(5,000)	\$(10,650)	\$(10,650)	\$(10,650)
R4320.R167	FED AID CRIME CONTRL - DEPARTMENTAL AID	\$(5,000)	\$(5,000)	\$(5,000)	\$(5,000)
R4320.R232	FED AID CRIME CONTRL - LAW ENFRCMNT TERRORISM PREVNTN	\$(45,000)	\$(175,000)	\$(175,000)	\$(175,000)
R4320.R236	FED AID CRIME CONTRL - LOCAL LAW ENFRCMNT BLCK GRNT	\$(4,875)	\$0	\$0	\$0
R4320.R291	FED AID CRIME CONTRL - RIVER PATROL	\$(21,000)	\$(20,000)	\$(20,000)	\$(20,000)
R4960.R167	FED AID EMRGNCY DISASTER ASSIST - DEPARTMENTAL AID	\$0	\$0	\$0	\$0
Total: Federal Aid	Total Budgetary Revenues for A-3110-29 COUNTY SHARE	\$(75,875) \$(271,775) \$4,609,433	\$(200,000) \$(358,650) \$5,817,329	\$(200,000) \$(363,650) \$5,292,602	\$(200,000) \$(363,650) \$5,278,429

Account Number	Description	2013 AMENDED BUDGET	2014 DEPARTMENT REQUEST	2014 RECOMMENDED	2014 ADOPTED
	0-30 - SHERIFF - SH - CIVIL			RECOMMENDED	ADOLIED
Budgetary Appropria					
10.1011	REGULAR PAY	\$500,174	\$504,540	\$510,540	\$511,290
10.1012	OVERTIME PAY	\$1,000	\$3,000	\$1,500	\$1,500
10.1013	LONGEVITY	\$12,000	\$12,500	\$12,500	\$12,500
10.1014	SHIFT DIFFERENTIAL PAY	\$250	\$250	\$250	\$250
10.1015	OTHER PAY	\$750	\$500	\$500	\$500
Total: Personal Servi	ices	\$514,174	\$520,790	\$525,290	\$526,040
41.4102	LODGING	\$950	\$1,500	\$1,000	\$1,000
41.4103	MEALS	\$500	\$700	\$700	\$700
41.4104	MILEAGE/TOLLS	\$600	\$100	\$100	\$100
41.4105	REGISTRATION FEES	\$500	\$750	\$750	\$750
41.4106	REPAIRS/MAINTENANCE	\$20,900	\$25,000	\$23,000	\$23,000
42.4203	OFFICE SUPPLIES	\$2,002	\$3,500	\$3,000	\$3,000
42.4204	POSTAGE	\$11,000	\$14,000	\$10,000	\$10,000
42.4205	PRINTING	\$0	\$6,500	\$2,000	\$2,000
42.4206	PUBLICATIONS	\$500	\$500	\$500	\$500
42.4207	FURNITURE	\$1,500	\$0	\$0	\$0
43.4301	SUPPLIES	\$500	\$1,000	\$500	\$500
43.4303	SOFTWARE PURCHSE/LEASE	\$0	\$0	\$0	\$0
43.4304	MAINTENANCE/SERVICE FEES	\$0	\$0	\$0	\$0
44.4406	WIRELESS COMMUNICATIONS	\$2,600	\$2,800	\$2,800	\$2,800
45.4506	PUBLIC SAFETY	\$800	\$2,500	\$2,000	\$2,000
45.4541	SM EQUIP TOOLS APPLNCS, SM ELECT	\$750	\$0	\$0	\$0
45.4549	SAFETY	\$425	\$0	\$0	\$0
46.4602	EMPL MEAL ALLOWANCE	\$100	\$100	\$100	\$100
46.4603	EMPL UNIFORM ALLOWANCE	\$9,050	\$12,550	\$10,000	\$10,000
46.4611	EMPL SAFETY/PHYSICAL EXAMS	\$300	\$500	\$500	\$500
46.4612	EMPL TRAINING	\$0	\$0	\$300 \$0	\$0
47.4702	EQUIP SERVICE/REPAIRS	\$0	\$0	\$0	\$0
47.4703	DUES	\$250	\$250	\$250	\$250
47.4707	MAINTENANCE IN LIEU OF RENT	\$8,250	\$8,250	\$8,250	\$8,250
47.4708	INSURANCE	\$3,700	\$3,000	\$3,000	\$3,000
47.4717	BLDG/PROP/EQUIP REPAIRS&MAINTNCE	\$2,250	\$2,000	\$3,000 \$1,500	\$1,500
Total: Contract Servi	· · · · · · · ·	\$67,427	\$85,500	\$1,300 \$69,950	\$69,950
80.8001	FICA AND MEDICARE	\$34,425	\$41,030	\$41,179	\$41,236
80.8002	HLTH INSUR ACTIVE EMPLOYEE	\$121,159	\$126,542	\$125,585	\$122,902
80.8004	HLTH INSUR OPT OUT	\$3,000	\$3,000	\$3,000	\$3,000
80.8005	RETIREMENT	\$70,822	\$71,780	\$3,000 \$80,369	\$80,369
80.8006	WORKERS COMPENSATION	\$24,135	\$25,636	\$24,862	\$24,862
80.8007	DISABILITY	\$756	\$1,017	\$24,602 \$1,017	\$1,017
Total: Employee Ben		\$254,297	\$269,005	\$1,017 \$276,012	\$273,386
iotai. Lilipioyee Beli	Total Budgetary Appropriations for A-3110-30	\$835,898	\$875,295	\$276,012 \$871,252	\$869,376
Budgetary Revenues		4000/000	4-1-4	ψο, 1,252	7,
R1510.R247	SHERIFF FEE - MISC FEE/REIMBURSMNT	\$(180,000)	\$(175,000)	\$(175,000)	\$(175,000)
R1510.R282	SHERIFF FEE - REIMBURSE - PAYROLL	\$(17,510)	\$(15,000)	\$(15,000)	\$(15,000)
Total: Departmental		\$(197,510)	\$(190,000)	\$(190,000)	\$(190,000)
	Total Budgetary Revenues for A-3110-30	\$(197,510)	\$(190,000)	\$(190,000)	\$(190,000)
	COUNTY SHARE	\$638,388	\$685,295	\$681,252	\$679,376

Account Number	Description	2013 AMENDED BUDGET	2014 DEPARTMENT REQUEST	2014 RECOMMENDED	2014 ADOPTED
Department : A-3110 Budgetary Appropria	D-31 - SHERIFF - SH - SECURITY tions				
10.1011	REGULAR PAY	\$266,510	\$270,235	\$274,735	\$274,735
10.1012	OVERTIME PAY	\$44,000	\$65,000	\$37,000	\$37,000
10.1013	LONGEVITY	\$2,750	\$3,750	\$3,750	\$3,750
10.1014	SHIFT DIFFERENTIAL PAY	\$2,500	\$2,500	\$2,500	\$2,500
10.1015	OTHER PAY	\$0	\$0	\$0	\$0
Total: Personal Servi	ices	\$315,760	\$341,485	\$317,985	\$317,985
41.4106	REPAIRS/MAINTENANCE	\$8,000	\$2,000	\$2,000	\$2,000
45.4506	PUBLIC SAFETY	\$500	\$750	\$750	\$750
46.4603	EMPL UNIFORM ALLOWANCE	\$6,303	\$7,200	\$7,200	\$7,200
46.4611	EMPL SAFETY/PHYSICAL EXAMS	\$750	\$1,000	\$500	\$500
47.4767	NYS/US REGLTRY FEES/FINES/ASSESS	\$0	\$1,000	\$500	\$500
Total: Contract Servi	ces	\$15,553	\$11,950	\$10,950	\$10,950
80.8001	FICA AND MEDICARE	\$24,056	\$26,560	\$24,877	\$24,877
80.8002	HLTH INSUR ACTIVE EMPLOYEE	\$99,746	\$104,209	\$103,416	\$101,371
80.8005	RETIREMENT	\$44,881	\$48,606	\$45,472	\$45,472
80.8006	WORKERS COMPENSATION	\$15,281	\$17,359	\$16,835	\$16,835
80.8007	DISABILITY	\$504	\$678	\$678	\$678
Total: Employee Bene	efits	\$184,468	\$197,412	\$191,278	\$189,233
Budgetary Revenues	Total Budgetary Appropriations for A-3110-31	\$515,781	\$550,847	\$520,213	\$518,168
R1510.R135	SHERIFF FEE - CHARGBCK - SECURITY	\$(275,000)	\$(275,000)	\$(275,000)	\$(275,000)
Total: Departmental	Revenue	\$(275,000)	\$(275,000)	\$(275,000)	\$(275,000)
	Total Budgetary Revenues for A-3110-31 COUNTY SHARE	\$(275,000) \$240,781	\$(275,000) \$275,847	\$(275,000) \$245,213	\$(275,000) \$243,168

Account Number	Description	2013 AMENDED BUDGET	2014 DEPARTMENT REQUEST	2014 RECOMMENDED	2014 ADOPTED
Department : A-311 Budgetary Appropri	0-32 - SHERIFF - SH - COURT OFFICERS ations				
10.1011	REGULAR PAY	\$27,500	\$15,000	\$0	\$0
Total: Personal Serv	rices	\$27,500	\$15,000	\$0	\$0
80.8001	FICA AND MEDICARE	\$2,104	\$1,148	\$0	\$0
80.8005	RETIREMENT	\$3,828	\$2,100	\$0	\$0
80.8006	WORKERS COMPENSATION	\$1,327	\$750	\$0	\$0
80.8007	DISABILITY	\$84	\$113	\$0	\$0
Total: Employee Ber	nefits	\$7,343	\$4,111	\$0	\$0
	Total Budgetary Appropriations for A-3110-32	\$34,843	\$19,111	\$0	\$0
Budgetary Revenue	s				
R3330.R155	ST AID UNIFIED COURT - COURT OFFICERS	\$(27,500)	\$(15,000)	\$0	\$0
Total: State Aid		\$(27,500)	\$(15,000)	\$0	\$0
	Total Budgetary Revenues for A-3110-32	\$(27,500)	\$(15,000)	\$0	\$0
	COUNTY SHARE	\$7,343	\$4,111	\$0	\$0

Account Number	Description	2013 AMENDED BUDGET	2014 DEPARTMENT REQUEST	2014 RECOMMENDED	2014 ADOPTED
Department : A-3150 Budgetary Appropria					
10 1011	DECLII AD DAV	\$5,709,382	¢6 249 092	*C 224 402	¢6 224 492
10.1011	REGULAR PAY OVERTIME PAY		\$6,248,983	\$6,334,483	\$6,334,483
10.1012		\$725,000	\$400,000	\$400,000	\$400,000
10.1013	LONGEVITY	\$64,150	\$70,950	\$70,950	\$70,950
10.1014	SHIFT DIFFERENTIAL PAY	\$110,000	\$110,000	\$110,000	\$110,000
10.1015	OTHER PAY	\$104,250	\$11,000	\$11,000	\$11,000
Total: Personal Servi 20.2002		\$6,712,782	\$6,840,933	\$6,926,433	\$6,926,433
21.2103	ELECTRONIC/COMPUTER MACHINERY/EQUIPMENT	\$0 ¢E 050	\$0	\$0	\$0
	ELECTRONIC/COMPUTER EQUIP	\$5,050	\$0	\$0	\$0
21.2106	ELECTRONIC/COMPOTER EQUIP	\$5,500	\$0	\$0	\$0
Total: Equipment 40.4023	MENTAL HEALTH	\$10,550 \$180,000	\$0 \$240,000	\$0	\$0 \$240,000
41.4101	GASOLINE EXPENSE	\$150,000 \$750	\$750	\$240,000	\$240,000 \$750
41.4102	LODGING	\$1,500	\$750 \$750	\$750 \$350	\$750 \$750
	MEALS			\$750	
41.4103	MILEAGE/TOLLS	\$1,500 \$500	\$11,000 \$500	\$1,000	\$1,000 \$500
41.4104		\$500		\$500	
41.4105	REGISTRATION FEES	\$300	\$2,000	\$2,000	\$2,000
41.4106	REPAIRS/MAINTENANCE	\$14,050	\$20,000	\$20,000	\$20,000
42.4203	OFFICE SUPPLIES	\$9,069	\$7,500	\$7,000	\$7,000
42.4204	POSTAGE	\$3,500	\$3,500	\$2,000	\$2,000
42.4205	PRINTING	\$4,000	\$9,000	\$8,000	\$8,000
42.4206	PUBLICATIONS	\$250	\$1,000	\$1,000	\$1,000
42.4207	FURNITURE	\$3,550	\$1,500	\$0	\$0
43.4301	SUPPLIES	\$1,500	\$2,000	\$1,000	\$1,000
44.4406	WIRELESS COMMUNICATIONS	\$9,275	\$6,000	\$6,000	\$6,000
45.4505	BLDG/PROP MAINTENANCE	\$32,014	\$37,500	\$30,000	\$30,000
45.4506	PUBLIC SAFETY	\$14,274	\$25,000	\$20,000	\$20,000
45.4507	MEDICAL/CLINICAL	\$122,479	\$200,000	\$150,000	\$150,000
45.4508	PRISONER RELATED	\$24,200	\$37,000	\$32,000	\$32,000
45.4510	CLEANING/FOOD PREP	\$45,355	\$43,000	\$43,000	\$43,000
45.4530	HARDWARE/MISC SUPPLY	\$250	\$0	\$0	\$0
45.4541	SM EQUIP TOOLS APPLNCS, SM ELECT	\$2,100	\$0	\$0	\$0
45.4543	FOOD	\$394,017	\$425,000	\$375,000	\$375,000
45.4549	SAFETY	\$250	\$0	\$0	\$0
46.4603	EMPL UNIFORM ALLOWANCE	\$102,384	\$114,425	\$104,425	\$104,425
46.4610	EMPL NOTARY/CERTIFICATION	\$100	\$100	\$100	\$100
46.4611	EMPL SAFETY/PHYSICAL EXAMS	\$10,600	\$6,000	\$6,000	\$6,000
46.4612	EMPL TRAINING	\$1,200	\$3,500	\$3,500	\$3,500
47.4701	RENTALS	\$0	\$1,500	\$1,500	\$1,500
47.4702	EQUIP SERVICE/REPAIRS	\$2,830	\$0	\$0	\$0
47.4703	DUES	\$250	\$250	\$250	\$250
47.4707	MAINTENANCE IN LIEU OF RENT	\$236,208	\$236,208	\$236,208	\$236,208
47.4708	INSURANCE	\$17,000	\$21,000	\$21,000	\$21,000
47.4717	BLDG/PROP/EQUIP REPAIRS&MAINTNCE	\$7,500	\$6,000	\$5,000	\$5,000
47.4738	LAUNDRY/LINENS	\$10,550	\$17,000	\$13,000	\$13,000
47.4740	MEDICAL - OUTPATIENT SERVICES	\$70,000	\$90,000	\$76,000	\$76,000
47.4741	MEDICAL - INPATIENT SERVICES	\$125,000	\$195,000	\$125,000	\$125,000
47.4742	MEDICAL - DENTAL	\$35,000	\$45,000	\$35,000	\$35,000
47.4743	MEDICAL - OPTICAL	\$1,500	\$5,000	\$5,000	\$5,000
47.4751	PRISONER HOUSING	\$785,000	\$300,000	\$3,000	\$0
	TRUSTEE PAYROLL	\$18,500	\$20,000	\$16,000	\$16,000

Account Number	Description	2013 2014 AMENDED BUDGET DEPARTMENT REQUEST		2014 RECOMMENDED	2014 ADOPTED
Department : A-3150 Budgetary Appropria					
47.4767	NYS/US REGLTRY FEES/FINES/ASSESS	\$250	\$250	\$250	\$250
Total: Contract Servi	ices	\$2,288,555	\$2,134,233	\$1,588,233	\$1,588,233
80.8001	FICA AND MEDICARE	\$523,465	\$532,773	\$538,549	\$538,549
80.8002	HLTH INSUR ACTIVE EMPLOYEE	\$1,282,631	\$1,777,755	\$1,564,550	\$1,525,856
80.8004	HLTH INSUR OPT OUT	\$12,000	\$9,000	\$9,000	\$9,000
80.8005	RETIREMENT	\$953,026	\$975,098	\$1,059,744	\$1,059,744
80.8006	WORKERS COMPENSATION	\$325,179	\$348,249	\$337,729	\$337,729
80.8007	DISABILITY	\$9,660	\$12,995	\$12,995	\$12,995
Total: Employee Ben	nefits	\$3,105,961	\$3,655,870	\$3,522,567	\$3,483,873
	Total Budgetary Appropriations for A-3150	\$12,117,848	\$12,631,036	\$12,037,233	\$11,998,539
Budgetary Revenues	5				
R1510.R247	SHERIFF FEE - MISC FEE/REIMBURSMNT	\$(500)	\$(500)	\$(500)	\$(500)
R1510.R282	SHERIFF FEE - REIMBURSE - PAYROLL	\$(45,000)	\$(45,000)	\$(45,000)	\$(45,000)
R1510.R304	SHERIFF FEE - SOCIAL SECURTY FINDERS FEE	\$(12,000)	\$(10,000)	\$(10,000)	\$(10,000)
R2264.R200	JAIL SERV OTHR GOV - FEEDING - MINORS	\$(12,000)	\$(11,500)	\$(11,500)	\$(11,500)
R2264.R323	JAIL SERV OTHR GOV - TRANSPRT - PRISONER	\$(4,000)	\$(4,000)	\$(4,000)	\$(4,000)
R2450.R247	COMMISSIONS - MISC FEE/REIMBURSMNT	\$(75,000)	\$(75,000)	\$(75,000)	\$(75,000)
Total: Departmental	Revenue	\$(148,500)	\$(146,000)	\$(146,000)	\$(146,000)
R3389.R213	ST AID PUBLIC SAFETY - HOUSING - PAROLEES/FELONS	\$0	\$0	\$0	\$0
Total: State Aid		\$0	\$0	\$0	\$0
	Total Budgetary Revenues for A-3150 COUNTY SHARE	\$(148,500) \$11,969,348	\$(146,000) \$12,485,036	\$(146,000) \$11,891,233	\$(146,000) \$11,852,539

Mission Statement

Sullivan County Probation Department takes a proactive approach to law enforcement and treatment strategies in the rehabilitation and monitoring of offenders in the community. A continuum of comprehensive services is used to facilitate the re-socialization of offenders to preserve public safety. Partnerships and cooperation with other law enforcement agencies are constantly being developed and fostered to better ensure the safety and quality of life for the citizens of Sullivan County.

	2013 Amended	2014 Adopted
Budgetary Appropriations		
Personal Services	\$1,161,315	\$1,258,481
Equipment	\$0	\$0
Contract Services	\$328,424	\$326,458
Employee Benefits	\$662,276	\$728,366
Total Budgetary Appropriations	\$2,152,015	\$2,313,305
Budgetary Revenues		
Departmental Revenue	\$117,100	\$167,034
State Aid	\$292,442	\$292,023
Federal Aid	\$846	\$7,346
Total Budgetary Revenues	\$410,388	\$466,403
County Share	\$1,741,627	\$1,846,902
Positions	25	28

A-3140-16 PROB - MAIN UNIT

	2013 Amended	2014 Adopted
Budgetary Appropriations		
Personal Services	\$1,064,791	\$1,160,257
Equipment	\$0	\$0
Contract Services	\$326,920	\$324,908
Employee Benefits	\$614,720	\$678,664
Total Budgetary Appropriations	\$2,006,431	\$2,163,829
Budgetary Revenues		
Departmental Revenue	\$114,100	\$164,034
State Aid	\$260,649	\$262,719
Federal Aid	\$846	\$7,346
Total Budgetary Revenues	\$375,595	\$434,099
County Share	\$1,630,836	\$1,729,730
Positions	23	24

A-3140-17 PROB- ALTERNATIVES TO INCARCER

	2013 Amended	2014 Adopted
Budgetary Appropriations		
Personal Services	\$52,892	\$53,742
Equipment	\$0	\$0
Contract Services	\$1,479	\$1,525
Employee Benefits	\$34,341	\$35,644
Total Budgetary Appropriations	\$88,712	\$90,911
Budgetary Revenues		
Departmental Revenue	\$3,000	\$3,000
State Aid	\$13,336	\$12,309
Total Budgetary Revenues	\$16,336	\$15,309
County Share	\$72,376	\$75,602
Positions	1	1

A-3140-18 PROB - PRE TRIAL RELEASE

	2013 Amended	2014 Adopted
Budgetary Appropriations		
Personal Services	\$43,632	\$44,482
Equipment	\$0	\$0
Contract Services	\$25	\$25
Employee Benefits	\$13,215	\$14,058
Total Budgetary Appropriations	\$56,872	\$58,565
Budgetary Revenues State Aid	\$18,457	\$16.995
Total Budgetary Revenues	\$18,457	\$16,995
County Share	\$38,415	\$41,570
Positions	1	3

A3140 PROBATION

The Sullivan County Probation Department takes a proactive approach to law enforcement and treatment strategies in the rehabilitation and monitoring of offenders in the community. A continuum of comprehensive services is used to facilitate the resocialization of offenders to preserve public safety. Partnerships and cooperation with other law enforcement agencies are constantly being developed and fostered to better ensure the safety and quality of life for the citizens of Sullivan County.

The Department receives revenues primarily from two outside sources: state reimbursement (12%) and restitution payments. Additional state aid is received for the Alternatives to Incarceration and Pre-Trial Release programs, and grant funding is available for specific activities

The Department of Probation is mandated under the New York Consolidated Laws, Executive – Article 12

Program Areas and Services

Main Unit/Public Safety:

Actual County Cost of Program/Activity 2012: \$1,625,646

<u>Service Provided by Program:</u> Public safety/monitoring of 880+ felony and misdemeanor probationers (sex offenders, DWI, violent felons/ISP); Family Court intake for domestic violence victims, and juvenile delinquent complaints; Preparation of pre-sentence reports for county, family, and justice courts; Restitution and fee/fine collection for all courts; Obtain DNA samples from offenders and submit to the NYS DNA database.

<u>Population Served by Program:</u> Individuals sentenced to probation in lieu of incarceration; incarcerated individuals; advocacy for victims of crimes & victims of domestic violence; juveniles diverted from Family Court

Alternatives to Incarceration:

Actual County Cost of Program/Activity 2012: \$63,795

<u>Service Provided by Program</u>: Reduced jail population; allows for the jail to become eligible for Article 13A classification, and as a result maintain a reduced classification level. Sullivan County Jail could not meet state's mandates without a reduced classification level.

Population Served by Program: Individuals sentenced to community service in lieu of incarceration

Pre-Trial Release:

Actual County Cost of Program/Activity 2012: \$33,266

<u>Service Provided by Program</u>: Reduced jail population; allows defendants who cannot post bail, the opportunity to be screened and interviewed at the jail for release on their own recognizance

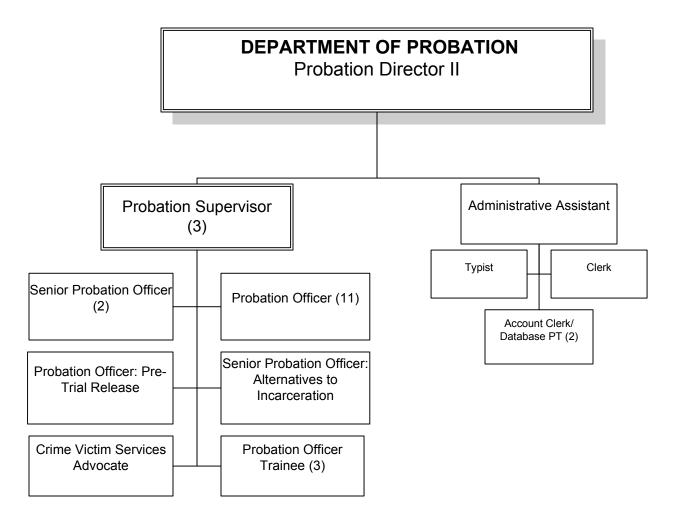
Population Served by Program: Incarcerated individuals awaiting sentencing

Crime Victim Advocate:

Actual County Cost of Program/Activity 2012: \$60,328

<u>Service Provided by Program</u>: Obtains and assists the composition of victim impact statements to sentencing courts as part of the Pre-Sentence Investigation process

Population Served by Program: Crime victims



PROB - MAIN UNIT

Personal Services:	AMENDED 2013	REQUESTED 2014	RECOMMENDED 2014	ADOPTED 2014
ACCOUNT CLERK/DATABASE -PT	1	1	1	1
ADMINISTRATIVE ASSISSTANT	1	1	1	1
CLERK	1	1	1	1
CRIME VICTIM SERVICES ADVOCATE	1	1	1	1
PROBATION DIRECTOR II	1	1	1	1
PROBATION OFFICER	11	11	11	11
PROBATION OFFICER TRAINEE	1	2	2	2
PROBATION SUPERVISOR	3	3	3	3
SENIOR PROBATION OFFICER	2	2	2	2
TYPIST	1	1	1	1
	23	24	24	24

POSITION	POSITION	2013 BUDGET	2014 BUDGET	2014 BUDGET	2014 BUDGET
NUMBER	DESCRIPTION	AMENDED	REQUESTED	RECOMMENDED	ADOPTED
A-3140-16	PROB - MAIN UNIT				
	PROBATION OFFICER TRAINEE	\$0	\$37,380	\$37,380	\$37,380
65	PROBATION DIRECTOR II	\$76,076	\$76,076	\$76,076	\$76,076
99	PROBATION SUPERVISOR	\$63,529	\$63,529	\$63,529	\$63,529
215	PROBATION SUPERVISOR	\$64,093	\$64,093	\$64,093	\$64,093
441	TYPIST	\$30,296	\$30,296	\$30,296	\$30,296
592	PROBATION OFFICER	\$51,522	\$51,522	\$51,522	\$51,522
599	SENIOR PROBATION OFFICER	\$52,072	\$52,072	\$52,072	\$52,072
611	PROBATION OFFICER	\$46,536	\$46,536	\$46,536	\$46,536
632	SENIOR PROBATION OFFICER	\$54,956	\$54,956	\$54,956	\$54,956
659	PROBATION OFFICER	\$41,532	\$41,532	\$41,532	\$41,532
899	PROBATION OFFICER	\$41,532	\$41,532	\$41,532	\$41,532
956	PROBATION OFFICER	\$42,156	\$42,156	\$42,156	\$42,156
1255	PROBATION OFFICER	\$42,156	\$42,156	\$42,156	\$42,156
1321	PROBATION OFFICER	\$42,156	\$42,156	\$42,156	\$42,156
1324	PROBATION OFFICER	\$32,974	\$37,380	\$37,380	\$37,380
1607	ADMINISTRATIVE ASSISSTANT	\$41,532	\$41,532	\$41,532	\$41,532
1777	CLERK	\$24,951	\$24,951	\$24,951	\$24,951
1829	PROBATION SUPERVISOR	\$52,653	\$52,653	\$52,653	\$52,653
2088	CRIME VICTIM SERVICES ADVOCATE	\$41,532	\$41,532	\$41,532	\$41,532
2354	PROBATION OFFICER	\$32,974	\$37,380	\$37,380	\$37,380
2500	PROBATION OFFICER	\$41,532	\$37,380	\$37,380	\$37,380
2859	PROBATION OFFICER	\$41,532	\$37,380	\$37,380	\$37,380
2879	PROBATION OFFICER TRAINEE	\$32,974	\$37,380	\$37,380	\$37,380
2913	ACCOUNT CLERK/DATABASE -PT	\$9,294	\$9,294	\$9,294	\$9,294

PROB- ALTERNATIVES TO INCARCER

CENIO		2013	2014	2014	2014
SENIO	R PROBATION OFFICER	1	1	1	1
		1	1	1	1
2014 BUDGET SAL	ARIES BY DEPARTMENT				

PROB - PRETRIAL RELEASE

	AMENDED	REQUESTED	RECOMMENDED	ADOPTED
Personal Services:	2013	2014	2014	2014
ACCOUNT CLERK/DATABASE -PT	0	1	1	1
PROBATION OFFICER	1	1	1	1
PROBATION OFFICER TRAINEE	0	0	0	1
	1	2		3

POSITION	POSITION	2013 BUDGET	2014 BUDGET	2014 BUDGET	2014 BUDGET
NUMBER	DESCRIPTION	AMENDED	REQUESTED	RECOMMENDED	ADOPTED
A-3140-18	PROB - PRETRIAL RELEASE				
	ACCOUNT CLERK/DATABASE -PT	\$0	\$9,294	\$9,294	\$9,294
	PROBATION OFFICER TRAINEE	\$0	\$0	\$0	\$34,709
1322	PROBATION OFFICER	\$41,532	\$41,532	\$41,532	\$41,532

Account Number	Description	2013 AMENDED BUDGET	2014 DEPARTMENT REQUEST	2014 RECOMMENDED	2014 ADOPTED
	-16 - PROBATION - PROB - MAIN UNIT				
		¢1 007 201	¢1.0E2.149	*1.000.040	¢1 102 2E7
10.1011	REGULAR PAY	\$1,007,391	\$1,052,148	\$1,068,648	\$1,103,357
10.1012	OVERTIME PAY	\$300	\$300	\$300	\$300
10.1013	LONGEVITY	\$31,600	\$30,600	\$30,600	\$30,600
10.1015	OTHER PAY	\$25,500	\$27,000	\$26,000	\$26,000
Total: Personal Service 20.2003	PUBLIC SAFETY	\$1,064,791 \$0	\$1,110,048 \$0	\$1,125,548	\$1,160,257 \$0
Total: Equipment	FUBLIC SALLTI	\$0	₽∪ \$0	\$0 #0	\$0 \$0
40.4001	AGENCIES	\$0	\$1,000	\$0 \$500	\$500
41.4102	LODGING	\$0	\$3,600	\$3,600	\$3,600
41.4103	MEALS	\$500	\$3,200	\$3,200	\$3,200
41.4104	MILEAGE/TOLLS	\$50	\$50	\$5,200 \$50	\$50
41.4105	REGISTRATION FEES	\$200	\$300	\$300	\$300
41.4106	REPAIRS/MAINTENANCE	\$4,250	\$4,000	\$4,000	\$4,000
42.4203	OFFICE SUPPLIES	\$2,276	\$2,000	\$2,000	\$2,000
42.4204	POSTAGE	\$2,100	\$2,100		\$2,100
42.4205	PRINTING	\$2,500	\$3,000	\$2,100 ¢2,500	\$2,500
42.4206	PUBLICATIONS	\$200	\$400	\$2,500 \$400	\$400
42.4207	FURNITURE	\$0	\$0	\$400 \$0	\$0
43.4308	MIS CHARGEBACKS	\$9,832	\$10,032		\$10,032
44.4405	PHONE LAND LINES	\$400	\$400	\$10,032	\$400
44.4406	WIRELESS COMMUNICATIONS	\$1,550	\$1,550	\$400	\$1,550
45.4506	PUBLIC SAFETY	\$1,025	\$2,800	\$1,550	\$1,330 \$2,800
45.4507	MEDICAL/CLINICAL	\$607		\$2,800	
45.4541	SM EQUIP TOOLS APPLNCS, SM ELECT	\$400	\$4,000 \$0	\$2,500	\$2,500 \$0
46.4602	•			\$0	\$100
	EMPL MEAL ALLOWANCE	\$100	\$100	\$100	
46.4611	EMPL SAFETY/PHYSICAL EXAMS DUES	\$1,140	\$0 #500	\$0	\$0
47.4703		\$500	\$500 \$78,540	\$500	\$500
47.4707	MAINTENANCE IN LIEU OF RENT	\$78,549	\$78,549	\$78,549	\$78,549
47.4708	INSURANCE	\$2,709	\$2,445	\$2,445	\$2,445
47.4709	INTERPRETERS FEES	\$0	\$100	\$100	\$100
47.4733	INDIRECT COST ALLOCATION	\$207,082	\$207,082	\$207,082	\$207,082
47.4745	ALCOHOL/DRUG TESTING	\$0 +750	\$200	\$200	\$200
47.4750	CLIENT ELECTONIC MONITORING	\$750	\$0	\$0	\$0
Total: Contract Service		\$326,720	\$327,408	\$324,908 ************************************	\$324,908
80.8001 80.8002	FICA AND MEDICARE HLTH INSUR ACTIVE EMPLOYEE	\$81,641	\$84,896	\$86,104	\$88,759
	HLTH INSUR ACTIVE EMPLOTEE HLTH INSUR OPT OUT	\$320,993	\$353,581	\$350,894	\$361,061
80.8004	RETIREMENT	\$1,500	\$0	\$0	\$0 #172 200
80.8005		\$154,864	\$154,064	\$172,208	\$172,208
80.8006	WORKERS COMPENSATION	\$53,706	\$55,487	\$53,811	\$53,811
80.8007	DISABILITY	\$2,016	\$2,825	\$2,825	\$2,825
Total: Employee Bene		\$614,720 \$2,006,231	\$650,853 \$2,088,309	\$665,842	\$678,664 \$2,163,829
Budgetary Revenues	Total Budgetary Appropriations for A-3140-16	\$2,000,231	\$2,088,309	\$2,116,298	\$2,103,629
R1515.R104	PROBATION FEE - ADMINISTRATION	\$(36,000)	\$(31,000)	\$(31,000)	\$(31,000)
R1515.R182	PROBATION FEE - DWI SUPERVISION	\$(27,500)	\$(27,500)	\$(27,500)	\$(27,500)
R1515.R309	PROBATION FEE - STOP DWI CHARGEBACKS	\$(40,100)	\$(40,100)	\$(40,100)	\$(40,100)
R1580.R239	RESTITUTION SURCHRG - MAIN	\$(10,500)	\$(10,000)	\$(10,000)	\$(10,000)
R2210.R134	GEN SERV OTHR GOV - CHARGBK - INTERDEPARTMNTL	\$0	\$0	\$0	\$(55,434)
Total: Departmental F		\$(114,100)	\$(108,600)	\$(108,600)	\$(164,034 <u>)</u>
iotai: Departmental F	ST AID PROBATION SERV - CRIME VICTIMS	\$(60,328)	\$(60,328)	φ(100,000)	\$(60,328)

Account Number	Description	2013 AMENDED BUDGET	2014 DEPARTMENT REQUEST	2014 RECOMMENDED	2014 ADOPTED
Department : A-3140- Budgetary Revenues	16 - PROBATION - PROB - MAIN UNIT				
R3310.R167	ST AID PROBATION SERV - DEPARTMENTAL AID	\$(200,321)	\$(200,321)	\$(202,391)	\$(202,391)
Total: State Aid		\$(260,649)	\$(260,649)	\$(262,719)	\$(262,719)
R4320.R167	FED AID CRIME CONTRL - DEPARTMENTAL AID	\$0	\$(6,500)	\$(6,500)	\$(6,500)
R4320.R220	FED AID CRIME CONTRL - IN SCHOOL IN SUCCESS (ISIS)	\$0	\$(846)	\$(846)	\$(846)
R4320.R236	FED AID CRIME CONTRL - LOCAL LAW ENFRCMNT BLCK GRNT	\$(846)	\$0	\$0	\$0
Total: Federal Aid		\$(846)	\$(7,346)	\$(7,346)	\$(7,346)
	Total Budgetary Revenues for A-3140-16	\$(375,595)	\$(376,595)	\$(378,665)	\$(434,099)
	COUNTY SHARE	\$1,630,636	\$1,711,714	\$1,737,633	\$1,729,730

Account Number	Description	2013 AMENDED BUDGET	2014 DEPARTMENT REQUEST	2014 RECOMMENDED	2014 ADOPTED
	0-17 - PROBATION - PROB- ALTERNATIVES TO INCARCER		-		
10.1011	REGULAR PAY	\$49,592	\$49,592	\$50,342	\$50,342
10.1013	LONGEVITY	\$1,800	\$1,900	\$1,900	\$1,900
10.1015	OTHER PAY	\$1,500	\$1,500	\$1,500	\$1,500
Total: Personal Serv	ices	\$52,892	\$52,992	\$53,742	\$53,742
42.4203	OFFICE SUPPLIES	\$0	\$0	\$0	\$0
42.4204	POSTAGE	\$0	\$0	\$0	\$0
47.4703	DUES	\$25	\$25	\$25	\$25
47.4708	INSURANCE	\$1,454	\$1,500	\$1,500	\$1,500
Total: Contract Servi	ces	\$1,479	\$1,525	\$1,525	\$1,525
80.8001	FICA AND MEDICARE	\$4,047	\$4,054	\$4,111	\$4,111
80.8002	HLTH INSUR ACTIVE EMPLOYEE	\$20,296	\$22,663	\$21,044	\$20,627
80.8004	HLTH INSUR OPT OUT	\$0	\$0	\$0	\$0
80.8005	RETIREMENT	\$7,362	\$7,419	\$8,223	\$8,223
80.8006	WORKERS COMPENSATION	\$2,552	\$2,650	\$2,570	\$2,570
80.8007	DISABILITY	\$84	\$113	\$113	\$113
Total: Employee Ben	efits	\$34,341	\$36,899	\$36,061	\$35,644
Budgetary Revenues	Total Budgetary Appropriations for A-3140-17	\$88,712	\$91,416	\$91,328	\$90,911
R1515.R247	PROBATION FEE - MISC FEE/REIMBURSMNT	\$(3,000)	\$(3,000)	\$(3,000)	\$(3,000)
Total: Departmental	Revenue	\$(3,000)	\$(3,000)	\$(3,000)	\$(3,000)
R3310.R167	ST AID PROBATION SERV - DEPARTMENTAL AID	\$(13,336)	\$(12,309)	\$(12,309)	\$(12,309)
Total: State Aid		\$(13,336)	\$(12,309)	\$(12,309)	\$(12,309)
	Total Budgetary Revenues for A-3140-17	\$(16,336)	\$(15,309)	\$(15,309)	\$(15,309)
	COUNTY SHARE	\$72,376	\$76,107	\$76,019	\$75,602

Account Number	Description	2013 AMENDED BUDGET	2014 DEPARTMENT REQUEST	2014 RECOMMENDED	2014 ADOPTED
Department : A-3140 Budgetary Appropriat	-18 - PROBATION - PROB - PRE TRIAL RELEASE				
10.1011	REGULAR PAY	\$41,532	\$41,532	\$42,282	\$42,282
10.1013	LONGEVITY	\$600	\$700	\$700	\$700
10.1015	OTHER PAY	\$1,500	\$1,500	\$1,500	\$1,500
Total: Personal Service	ces	\$43,632	\$43,732	\$44,482	\$44,482
42.4203	OFFICE SUPPLIES	\$0	\$0	\$0	\$0
47.4703	DUES	\$25	\$25	\$25	\$25
Total: Contract Service	ces	\$25	\$25	\$25	\$25
80.8001	FICA AND MEDICARE	\$3,453	\$3,460	\$3,518	\$3,518
80.8004	HLTH INSUR OPT OUT	\$1,500	\$1,500	\$1,500	\$1,500
80.8005	RETIREMENT	\$6,073	\$6,122	\$6,806	\$6,806
80.8006	WORKERS COMPENSATION	\$2,105	\$2,187	\$2,121	\$2,121
80.8007	DISABILITY	\$84	\$113	\$113	\$113
Total: Employee Bene		\$13,215	\$13,382	\$14,058	\$14,058
Budgetary Revenues	Total Budgetary Appropriations for A-3140-18	\$56,872	\$57,139	\$58,565	\$58,565
R3310.R167	ST AID PROBATION SERV - DEPARTMENTAL AID	\$(18,457)	\$(16,995)	\$(16,995)	\$(16,995)
Total: State Aid		\$(18,457)	\$(16,995)	\$(16,995)	\$(16,995)
	Total Budgetary Revenues for A-3140-18 COUNTY SHARE	\$(18,457) \$38,415	\$(16,995) \$40,144	\$(16,995) \$41,570	\$(16,995) \$41,570

A-3315 STOP DWI

Mission Statement

This appropriation line funds the Sullivan County Stop DWI Program. Stop DWI is a statewide initiative to educate the traveling public about the dangers of driving while intoxicated.

	2013 Amended	2014 Adopted
Budgetary Appropriations		
Equipment	\$0	\$5,000
Contract Services	\$281,828	\$276,708
Total Budgetary Appropriations	\$281,828	\$281,708
Budgetary Revenues		
Departmental Revenue	\$280,108	\$270,208
State Aid	\$11,500	\$11,500
Federal Aid	\$0	\$0
Total Budgetary Revenues	\$291,608	\$281,708
County Share	\$(9,780)	\$0_

A3315 STOP DWI

Sullivan County Stop DWI is part of a statewide program under the Governor's Highway Safety Commission to educate the public on the negative effects of driving while intoxicated that could lead to motor vehicle accidents that cause injury and death to our citizens.

Stop DWI is fully funded through the Governor's Highway Safety Commission and revenues collected at the Victim Impact Panel sessions. It is a non-mandated program.

Program Areas and Services

Actual County Cost of Program/Activity 2012: \$0

Service Provided: Education, training, and rehabilitation of DWI drivers

Population Served: All Sullivan County residents

Account Number	Description	2013 AMENDED BUDGET	2014 DEPARTMENT REQUEST	2014 RECOMMENDED	2014 ADOPTED
Department : A-331 Budgetary Appropria					
20.2002	ELECTRONIC/COMPUTER	\$0	\$5,000	\$5,000	\$5,000
Total: Equipment		\$0	\$5,000	\$5,000	\$5,000
42.4201	ADVERTISING	\$15,000	\$10,000	\$10,000	\$10,000
42.4203	OFFICE SUPPLIES	\$200	\$200	\$200	\$200
45.4506	PUBLIC SAFETY	\$319	\$0	\$0	\$0
45.4541	SM EQUIP TOOLS APPLNCS, SM ELECT	\$50	\$0	\$0	\$0
47.4703	DUES	\$850	\$850	\$850	\$850
47.4733	INDIRECT COST ALLOCATION	\$5,350	\$5,350	\$5,350	\$5,350
47.4745	ALCOHOL/DRUG TESTING	\$1,500	\$1,500	\$1,500	\$1,500
47.4752	MISC PROGRAM EXP	\$258,559	\$258,808	\$258,808	\$258,808
Total: Contract Serv	ices	\$281,828	\$276,708	\$276,708	\$276,708
	Total Budgetary Appropriations for A-3315	\$281,828	\$281,708	\$281,708	\$281,708
Budgetary Revenues	5				
R1589.R325	PUBLIC SAFETY FEE - VICTIM IMPACT PANEL	\$(15,900)	\$(15,900)	\$(15,900)	\$(15,900)
R2615.R239	STOP-DWI FINE - MAIN	\$(264,208)	\$(254,308)	\$(254,308)	\$(254,308)
Total: Departmental	Revenue	\$(280,108)	\$(270,208)	\$(270,208)	\$(270,208)
R3389.R167	ST AID PUBLIC SAFETY - DEPARTMENTAL AID	\$(11,500)	\$(11,500)	\$(11,500)	\$(11,500)
Total: State Aid		\$(11,500)	\$(11,500)	\$(11,500)	\$(11,500)
	Total Budgetary Revenues for A-3315	\$(291,608)	\$(281,708)	\$(281,708)	\$(281,708)
	COUNTY SHARE	\$(9,780)	\$0	\$0	\$0

A-3410 FIRE PROTECTION

Mission Statement

The Sullivan County Bureau of Fire acts as a liaison between County Government, fire departments of Sullivan County, New York State Office of Fire Prevention and Control, and other emergency agencies in matters that affect fire issues and incidents. The County Fire Coordinator oversees the County Fire Mutual Aid Plan, administers fire training programs, organizes and supervises special teams for fire investigation, wild land search and rescue, hazardous materials and water rescue and recovery.

	2013 Amended	2014 Adopted
Budgetary Appropriations		
Personal Services	\$43,112	\$47,095
Equipment	\$0	\$0
Contract Services	\$33,006	\$32,506
Employee Benefits	\$11,885	\$12,984
Total Budgetary Appropriations	\$88,003	\$92,585
Budgetary Revenues		
Departmental Revenue	\$0	\$0
State Aid	\$0	\$0
Total Budgetary Revenues	\$0	\$0
County Share	\$88,003	\$92,585
Positions	7	7

A3410 BUREAU OF FIRE

The Bureau of Fire is charged with oversight of the Sullivan County Fire Mutual Aid Plan, administers fire training programs, organizes and supervises special teams for fire investigation, wild land search and rescue, hazardous materials and water rescue and recovery. The Fire Coordinator is the county liaison to the New York State Office of Fire Prevention and Control and other agencies in matters that affect fire issues and incidents.

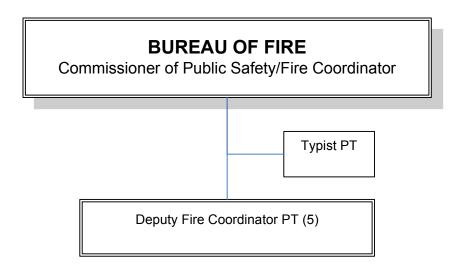
The Bureau of Fire receives no outside funding and is 100% County share. The Bureau of Fire is a non-mandated program.

Program Areas and Services

Actual County Cost of Program/Activity 2012: \$93,421

Service Provided: Emergency response to fire, accidents, rescue calls, and hazardous materials incidents

Population Served: All County residents and visitors



FIRE PROTECTION

FIRE PROTECTION

	AMENDED	REQUESTED	RECOMMENDED	ADOPTED
Personal Services:	2013	2014	2014	2014
DEPUTY FIRE COORD PT	5	5	5	5
FIRE COORDINATOR	1	1	1	1
TYPIST PT	1	1	1	1
	7	7	7	7

POSITION	POSITION	2013 BUDGET	2014 BUDGET	2014 BUDGET	2014 BUDGET
NUMBER	DESCRIPTION	AMENDED	REQUESTED	RECOMMENDED	ADOPTED
A-3410	FIRE PROTECTION				
35	DEPUTY FIRE COORD PT	\$5,000	\$5,000	\$5,000	\$5,000
189	FIRE COORDINATOR	\$16,954	\$16,954	\$16,954	\$16,954
216	DEPUTY FIRE COORD PT	\$5,000	\$5,000	\$5,000	\$5,000
236	DEPUTY FIRE COORD PT	\$5,000	\$5,000	\$5,000	\$5,000
655	DEPUTY FIRE COORD PT	\$5,000	\$5,000	\$5,000	\$5,000
875	TYPIST PT	\$846	\$875	\$875	\$875
2403	DEPUTY FIRE COORD PT	\$5,000	\$5,000	\$5,000	\$5,000

Account Number	Description	2013 AMENDED BUDGET	2014 DEPARTMENT REQUEST	2014 RECOMMENDED	2014 ADOPTED
Department : A-3410	•		<u> </u>	RECOMMENDED	7.201.122
Budgetary Appropria					
10.1011	REGULAR PAY	\$42,800	\$42,829	\$43,009	\$46,759
10.1013	LONGEVITY	\$312	\$336	\$336	\$336
Total: Personal Servi		\$43,112	\$43,165	\$43,345	\$47,095
41.4101	GASOLINE EXPENSE	\$200	\$200	\$200	\$200
41.4103	MEALS	\$0	\$0	\$0	\$0
41.4104	MILEAGE/TOLLS	\$6,000	\$6,000	\$6,000	\$6,000
41.4105	REGISTRATION FEES	\$250	\$200	\$200	\$200
41.4106	REPAIRS/MAINTENANCE	\$1,000	\$1,000	\$500	\$500
42.4203	OFFICE SUPPLIES	\$100	\$100	\$100	\$100
42.4204	POSTAGE	\$50	\$100	\$100	\$100
44.4406	WIRELESS COMMUNICATIONS	\$2,433	\$2,200	\$2,200	\$2,200
45.4506	PUBLIC SAFETY	\$1,909	\$2,500	\$2,500	\$2,500
45.4541	SM EQUIP TOOLS APPLNCS, SM ELECT	\$443	\$0	\$0	\$0
46.4603	EMPL UNIFORM ALLOWANCE	\$1,355	\$0	\$0	\$0
47.4702	EQUIP SERVICE/REPAIRS	\$0	\$0	\$0	\$0
47.4703	DUES	\$25	\$25	\$25	\$25
47.4707	MAINTENANCE IN LIEU OF RENT	\$19,116	\$19,116	\$19,116	\$19,116
47.4708	INSURANCE	\$903	\$815	\$815	\$815
47.4717	BLDG/PROP/EQUIP REPAIRS&MAINTNCE	\$662	\$750	\$750	\$750
Total: Contract Service	ces	\$34,446	\$33,006	\$32,506	\$32,506
80.8001	FICA AND MEDICARE	\$3,299	\$3,303	\$3,315	\$3,602
80.8002	HLTH INSUR ACTIVE EMPLOYEE	\$0	\$0	\$0	\$0
80.8004	HLTH INSUR OPT OUT	\$0	\$0	\$0	\$0
80.8005	RETIREMENT	\$6,002	\$6,044	\$6,610	\$6,610
80.8006	WORKERS COMPENSATION	\$2,080	\$2,159	\$2,094	\$2,094
80.8007	DISABILITY	\$504	\$678	\$678	\$678
Total: Employee Bene	efits	\$11,885	\$12,184	\$12,697	\$12,984
	Total Budgetary Appropriations for A-3410	\$89,443	\$88,355	\$88,548	\$92,585
Budgetary Revenues					
R2665.R338	SALE OF EQUIPMNT - OTHER	\$0	\$0	\$0	\$0
R2705.R338	GIFT/DONATION - OTHER	\$0	\$0	\$0	\$0
Total: Departmental		\$0	\$0	\$0	\$0
R3389.R201	ST AID PUBLIC SAFETY - FIRE GRANT	\$0	\$0	\$0	\$0
Total: State Aid		\$0	\$0	\$0	\$0
	Total Budgetary Revenues for A-3410	\$0	\$0	\$0	\$0
	COUNTY SHARE	\$89,443	\$88,355	\$88,548	\$92,585

A-3520 ANIMAL CONTROL

Mission Statement

This appropriation line provides funding for a contract between Sullivan County and the County Animal Control Officer.

	2013 Amended	2014 Adopted
Budgetary Appropriations		-
Contract Services	\$0	\$2,500
Total Budgetary Appropriations	\$0	\$2,500
County Share	\$0	\$2,500

A3520 ANIMAL CONTROL

The purpose of Animal Control is to provide support of animal recovery to the County Public Health Office, Sheriff's Office and Probation Department. Assistance is provided through the appointment of a County animal control officer (contractor), who will recover animals for the County agencies if no owner or volunteer is willing to assist the County for the animals' safety and health while the owner is being processed, or charged for a crime, and will be not available to take care of their animal(s).

There is no source of outside funding for Animal Control and the program is 100% County cost. Animal Control is a non-mandated program.

Program Areas and Services

Actual County Cost of Program/Activity 2012: \$2,500

<u>Service Provided:</u> County animal control officer responds to assist county agencies (Public Health, Sheriff, and Probation) when an animal is in need of assistance due to fact their owner is being taken into custody, or the owner is not providing proper care to the animal(s).

<u>Population Served:</u> All Sullivan County residents and visitors

County of Sullivan GENERAL FUND OPERATING BUDGET

Account Number Department : A-3520 - Budgetary Appropriation		2013 AMENDED BUDGET	2014 DEPARTMENT REQUEST	2014 RECOMMENDED	2014 ADOPTED
40.4001	AGENCIES	\$0	\$2,500	\$2,500	\$2,500
Total: Contract Service	s	\$0	\$2,500	\$2,500	\$2,500
	Total Budgetary Appropriations for A-3520	\$0	\$2,500	\$2,500	\$2,500
	COUNTY SHARE	\$0	\$2,500	\$2,500	\$2,500

A-3620 SAFETY INSPECTION - ELEC LICEN

Mission Statement

This appropriation line provides funding required to the County's Electrical Licensing Board and staff, which is responsible to ensure that electricians practicing their trade within the County are properly licensed.

	2013 Amended	2014 Adopted
Budgetary Appropriations		
Personal Services	\$0	\$0
Contract Services	\$1,600	\$1,750
Total Budgetary Appropriations	\$1,600	\$1,750
Budgetary Revenues		
Departmental Revenue	\$25,000	\$25,000
Total Budgetary Revenues	\$25,000	\$25,000
County Share	\$(23,400)	\$(23,250)

A3620 SAFETY INPSECTION – ELECTRICAL LICENSING

The purpose of the Sullivan County Electrical licensing Board is to ensure that all electricians doing work in Sullivan County have the proper training to work safely and make proper installations, repairs and improvements to electrical systems

The Electrical Licensing Board generates revenue for the County through fees for testing and licenses. It is a non-mandated program.

Program Areas and Services

Actual County Cost of Program/Activity 2012: (\$20,203)

<u>Service Provided:</u> Administration of background checks of training and experience; testing; issuance of a master electrical license to all persons who are qualified; collection of required annual fee for license

Population Served: All County residents and visitors

County of Sullivan GENERAL FUND OPERATING BUDGET

Account Number	Description	2013 AMENDED BUDGET	2014 DEPARTMENT REQUEST	2014 RECOMMENDED	2014 ADOPTED
Department : A-362 Budgetary Appropri	0 - SAFETY INSPECTION - ELEC LICEN ations				
40.4013	CONTRACT OTHER	\$500	\$500	\$500	\$500
42.4201	ADVERTISING	\$0	\$50	\$50	\$50
42.4203	OFFICE SUPPLIES	\$100	\$100	\$100	\$100
42.4204	POSTAGE	\$400	\$500	\$500	\$500
42.4205	PRINTING	\$600	\$600	\$600	\$600
47.4710	DEPT MISC/OTHER	\$0	\$0	\$0	\$0
Total: Contract Serv	ices	\$1,600	\$1,750	\$1,750	\$1,750
Budgetary Revenue	Total Budgetary Appropriations for A-3620 s	\$1,600	\$1,750	\$1,750	\$1,750
R2501.R187	BUSINSS/OCCPTNL LICENSE - ELECTRICIAN	\$(25,000)	\$(25,000)	\$(25,000)	\$(25,000)
Total: Departmental	Revenue	\$(25,000)	\$(25,000)	\$(25,000)	\$(25,000)
	Total Budgetary Revenues for A-3620 COUNTY SHARE	\$(25,000) \$(23,400)	\$(25,000) \$(23,250)	\$(25,000) \$(23,250)	\$(25,000) \$(23,250)

THIS PAGE INTENTIONALLY LEFT BLANK

Division of Planning and Environmental Management

	2013 Amended	2014 Adopted
Budgetary Appropriations		
Personal Services	\$1,246,560	\$1,309,241
Equipment	\$0	\$0
Contract Services	\$830,909	\$767,788
Employee Benefits	\$632,549	\$700,652
Interfund Transfer Debt Service	\$0	\$0
Total Budgetary Appropriations	\$2,710,018	\$2,777,681
Budgetary Revenues		
Departmental Revenue	\$648,332	\$518,989
State Aid	\$93,197	\$111,595
Federal Aid	\$792,581	\$814,191
Total Budgetary Revenues	\$1,534,110	\$1,444,775
County Share	\$1,175,908	\$1,332,906

A-1355 REAL PROPERTY TAX MAP

Mission Statement

The mission of the Sullivan County Department of Real Property Tax Services is to fulfill the requirements of the New York State Law and Regulations to achieve and maintain equitable assessments throughout the County of Sullivan. With that in mind, our main goal is to create and preserve tax equity within and between municipalities. In accordance with state mandates, this office provides assessment and taxation related services to both county and town officials and members of the public. We are charged with the responsibility of maintaining tax maps and updating all ownership information for all real property within the boundaries of the County of Sullivan.

	2013 Amended	2014 Adopted
Budgetary Appropriations		
Personal Services	\$308,534	\$307,279
Contract Services	\$96,320	\$96,813
Employee Benefits	\$179,842	\$174,994
Total Budgetary Appropriations	\$584,696	\$579,086
Budgetary Revenues		
Departmental Revenue	\$69,775	\$69,525
State Aid	\$0	\$0
Total Budgetary Revenues	\$69,775	\$69,525
County Share	\$514,921	\$509,561
Positions	6	6

A1355 REAL PROPERTY TAX SERVICES

The Real Property Tax Services Office was created to fulfill the requirements of the New York State Law and Regulations to achieve and maintain equitable assessments throughout the Count of Sullivan and to ensure the enforcement of liens created upon the levy of taxes. This office provides assessment and tax related services to both county and town officials as well as the public.

The Real Property Tax Services Office charges costs related to vendor services back to the towns. It also receives a small amount of revenue through the sale of maps and GIS data. The Real Property Tax Services Office performs mandated services under sections 1530 and 1532 of the Real Property Tax Law of the State of New York.

Program Areas and Services

Tax Map maintenance and associated Real Property Tax related functions

Actual County Cost of Program/Activity 2012: \$530,005

<u>Service Provided:</u> Review all deeds/maps, and other documents filed in the S.C. Clerk's office; search title to properties conveyed to ensure accurate property grantor information; review descriptions contained in deeds of conveyance and maps; make changes to County property ownership records and tax maps; convert paper tax maps/maintain digital GIS maps; notices sent to title companies, attorneys, property owners, etc; forward change in ownership information, deeds and changes to the tax maps to assessors for update; provision of new paper tax maps to assessors; correction of errors processing; provide training to assessors/Boards of Assessment Review; prepare reports for various departments (i.e.: tax levy information); Digital Tax map sales and sales to public.

<u>Population Served:</u> County of Sullivan; all Towns, Villages and School Districts; Emergency Service providers; residents and property owners within the boundaries of Sullivan County; title companies; attorneys; mortgage companies; vendors; visitors; etc.

Geographic Information Systems (GIS)

Actual County Cost of Program/Activity 2012: \$76,465

<u>Service Provided:</u> Creation of digital layers for the various GIS users; Maintenance of Agricultural Districts and preparation of maps for mandated reviews; Analyze Census data; Provide FEMA flood maps for insurance purposes; coordinate with towns and villages to

update and improve Zoning maps; provide necessary GIS data to reduce outside vendor costs to the County; provide large map scanning services for other County departments; provide technical GIS assistance to the public, municipalities and county departments.

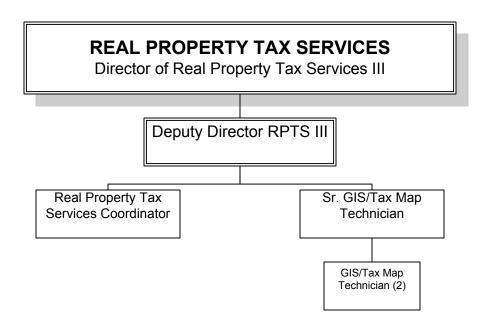
<u>Population Served:</u> County of Sullivan; all Towns, Villages and School Districts; Emergency Service providers; residents and property owners within the boundaries of Sullivan County; title companies; attorneys; mortgage companies; vendors; visitors; etc.

911 Addressing

Actual County Cost of Program/Activity 2012: \$59,339

<u>Service Provided</u>: Provide address verification; resolve address discrepancies; assign new 911 addresses; maintain 911 address database; develop/maintain auxiliary layers for the 911 dispatch center; run audits on the 911 database to ensure accuracy of information; public service/problem resolution regarding the 911 database; update and correct the Verizon address database; provide emergency management resolution support; serve as liaison between public and all aforementioned entities for address purposes; update and trouble shoot 911 dispatch database issues.

<u>Population Served:</u> County of Sullivan; all Towns, Villages and School Districts; Emergency Service providers; residents and property owners within the boundaries of Sullivan County; title companies; attorneys; mortgage companies; vendors; visitors; etc.



REAL PROPERTY TAX MAP

REAL PROPERTY TAX MAP

	AMENDED	REQUESTED	RECOMMENDED	ADOPTED
Personal Services:	2013	2014	2014	2014
DEPUTY DIR REAL PROP TAX SVC III	1	1	1	1
DIR REAL PROPERTY TAX SVS III	1	1	1	1
REAL PROPERTY TAX SVCS COORD	1	1	1	1
SR TAX MAP/GIS TECHNICIAN	1	1	1	1
TAX MAP/GIS TECHNICIAN	2	2	2	2
	6	6		6

2014 BUDGET SALARIES BY DEPARTMENT

POSITION NUMBER	POSITION DESCRIPTION	2013 BUDGET AMENDED	2014 BUDGET REQUESTED	2014 BUDGET RECOMMENDED	2014 BUDGET ADOPTED
A-1355	REAL PROPERTY TAX MAP				
28	REAL PROPERTY TAX SVCS COORD	\$50,431	\$50,431	\$50,431	\$50,431
39	DIR REAL PROPERTY TAX SVS III	\$44,413	\$44,413	\$44,413	\$44,413
312	DEPUTY DIR REAL PROP TAX SVC III	\$60,212	\$60,212	\$60,212	\$60,212
2694	SR TAX MAP/GIS TECHNICIAN	\$56,484	\$56,484	\$56,484	\$56,484
2697	TAX MAP/GIS TECHNICIAN	\$41,532	\$41,532	\$41,532	\$41,532
2698	TAX MAP/GIS TECHNICIAN	\$41,532	\$41,532	\$41,532	\$41,532

County of Sullivan GENERAL FUND OPERATING BUDGET

Account Number	Description	2013 AMENDED BUDGET	2014 DEPARTMENT REQUEST	2014 RECOMMENDED	2014 ADOPTED
	5 - REAL PROPERTY TAX MAP			RECOMMENDED	7.20.122
Budgetary Appropria					
10.1011	REGULAR PAY	\$300,534	\$294,604	\$298,729	\$298,729
10.1013	LONGEVITY	\$8,000	\$8,550	\$8,550	\$8,550
Total: Personal Servi		\$308,534	\$303,154	\$307,279	\$307,279
40.4013	CONTRACT OTHER	\$42,100	\$42,500	\$42,500	\$42,500
41.4102	LODGING	\$0	\$500	\$500	\$500
41.4104	MILEAGE/TOLLS	\$20	\$20	\$20	\$20
41.4105	REGISTRATION FEES	\$200	\$700	\$500	\$500
41.4109	CO FLEET CHARGEBACK	\$1,000	\$750	\$500	\$500
42.4203	OFFICE SUPPLIES	\$1,457	\$2,000	\$1,500	\$1,500
42.4204	POSTAGE	\$1,750	\$1,750	\$1,500	\$1,500
42.4205	PRINTING	\$2,300	\$2,300	\$2,300	\$2,300
43.4301	SUPPLIES	\$750	\$750	\$500	\$500
46.4612	EMPL TRAINING	\$0	\$250	\$250	\$250
47.4702	EQUIP SERVICE/REPAIRS	\$0	\$750	\$750	\$750
47.4703	DUES	\$220	\$220	\$220	\$220
47.4707	MAINTENANCE IN LIEU OF RENT	\$45,773	\$45,773	\$45,773	\$45,773
47.4717	BLDG/PROP/EQUIP REPAIRS&MAINTNCE	\$750	\$0	\$0	\$0
Total: Contract Servi	ces	\$96,320	\$98,263	\$96,813	\$96,813
80.8001	FICA AND MEDICARE	\$23,603	\$23,192	\$23,507	\$23,507
80.8002	HLTH INSUR ACTIVE EMPLOYEE	\$97,949	\$91,686	\$90,995	\$88,495
80.8004	HLTH INSUR OPT OUT	\$0	\$0	\$0	\$0
80.8005	RETIREMENT	\$42,943	\$42,442	\$47,014	\$47,014
80.8006	WORKERS COMPENSATION	\$14,885	\$15,158	\$15,300	\$15,300
80.8007	DISABILITY	\$462	\$678	\$678	\$678
Total: Employee Ben	efits	\$179,842	\$173,156	\$177,494	\$174,994
	Total Budgetary Appropriations for A-1355	\$584,696	\$574,573	\$581,586	\$579,086
Budgetary Revenues					
R1250.R247	REAL PROP TAX MAP - MISC FEE/REIMBURSMNT	\$(2,225)	\$(2,225)	\$(2,225)	\$(2,225)
R1250.R283	REAL PROP TAX MAP - REIMBURSE- TRAVEL	\$0	\$(150)	\$(150)	\$(150)
R2210.R131	GEN SERV OTHR GOV - CHARGBCK - COMPUTER	\$(62,000)	\$(62,500)	\$(62,500)	\$(62,500)
R2655.R210	SALES - GIS	\$(3,900)	\$(3,000)	\$(3,000)	\$(3,000)
R2655.R241	SALES - MAPS	\$(1,500)	\$(1,500)	\$(1,500)	\$(1,500)
R2655.R338	SALES - OTHER	\$(150)	\$(150)	\$(1,300) \$(150)	\$(1,500) \$(150)
Total: Departmental		\$(69,775)	\$(69,525)	\$(69,525)	\$(69,525)
rotar. Departmental	Total Budgetary Revenues for A-1355	\$(69,775)	\$(69,525)	\$(69,525) \$(69,525)	\$(69,525) \$(69,525)
	COUNTY SHARE	\$514,921	\$505,048	\$(09,323 <i>)</i> \$512,061	\$509,561

A-6293 CENTER FOR WORKFORCE DEVELOPMENT

Mission Statement

The mission of the Sullivan County Center for Workforce Development is to be the recognized leader in providing high quality employment related resources and services to our community's individuals and businesses. We measure success one customer at a time.

	2013 Amended	2014 Adopted
Budgetary Appropriations		
Personal Services	\$608,138	\$649,313
Equipment	\$0	\$0
Contract Services	\$605,920	\$527,083
Employee Benefits	\$298,523	\$334,052
Total Budgetary Appropriations	\$1,512,581	\$1,510,448
Budgetary Revenues		
Departmental Revenue	\$504,957	\$449,064
State Aid	\$79,197	\$111,595
Federal Aid	\$792,581	\$814,191
Total Budgetary Revenues	\$1,376,735	\$1,374,850
County Share	\$135,846	\$135,598
Positions	33	33

A6293 Center for Workforce Development

The Center for Workforce Development (CWD) is the leader in providing high quality employment related resources and services to Sullivan County's individuals and businesses. CWD currently oversees and implements employment and training related programs. In addition, the Center for Workforce Development staffs the Workforce Development Board. CWD works closely with the NYS Department of Labor staff and other local partners to provide services to individuals and businesses in Sullivan County. CWD also manages the One Stop Center and is an integral member of the One Stop Operating Consortia.

The Center for Workforce Development is primarily funded with federal dollars. Federal funding is passed to the NYS Department of Labor, which in turn passes the funding through to the County. The Federal Workforce Investment Act mandates the creation of a local Workforce Investment Board. One Board for each Workforce Investment Area is required, and Sullivan County remains its own workforce area. Board responsibilities include development and oversight of local One Stop system, selection and certification of One Stop operator and center(s), oversight of Youth Council (Emerging Worker Council), partnering with economic development efforts, setting benchmarks for the system, and ensuring compliance with Federal and State rules and regulations. The Workforce Investment Act requires the creation of at least one physical One Stop Center. Mandated programs include Title I Administration, Adult, Dislocated Worker and Youth Programs, Welfare to Work, and Title V Senior Community Service Employment Program.

Program Areas and Services

Administration

Actual County Cost of Program/Activity 2012: \$0.00

<u>Service Provided by Program:</u> The administration funds cover the fiscal duties required under the Workforce Investment Act. This includes the filing of monthly state reports, processing of vouchers, auditing of outside contracts, drawing down of funds, procurement, meeting with state monitors/auditors and other related fiscal functions. Also, CWD provides staff to the Workforce Investment Board, and the Director represents Sullivan County on several boards and task forces.

<u>Population Served by Program:</u> Residents of Sullivan County aged 14 and up who are emerging, transitioning or looking to move up in employment, as well as Sullivan County businesses who are looking for employees or looking to upgrade the skills of their existing workforce.

Title 1 Adult Program and Dislocated Worker

Actual County Cost of Program/Activity 2012: \$0.00

<u>Service Provided by Program</u>: Assist individuals in achieving self-sufficiency by providing opportunities to increase their income through higher wage employment, education and/or training, as well as to assist individuals who have been laid off to rapidly reattach to the workforce. Individuals may need an immediate job and/or enrollment in training and/or education activities to upgrade skills or learn new skills.

<u>Population Served by Program</u>: Individuals who are not yet self-sufficient; Certified Dislocated Workers in need of training/retraining to secure new jobs.

Title 1 Youth Program

Actual County Cost of Program/Activity 2012: \$0.00

<u>Service Provided by Program</u>: Provide youth with opportunities for education, training and employment. Focus is on education and skills development. Employment is a focus for older youth.

<u>Population Served by Program</u>: Youth aged 14-21 who are economically disadvantaged and have life situations that seriously impede their ability to be successful.

TANF/SN Employment and Training Program ("Welfare to Work")

Actual County Cost of Program/Activity 2012: \$351,049 (DFS Expense)

<u>Service Provided by Program</u>: Assist individuals in transitioning off of public assistance and into the labor force while complying with mandated activities. Applicants/recipients of public assistance receive orientation, assessment of skills, development of Individual Employment Plan, direct job referrals, placement in education and /or occupational skills training, placement in work experience, monitoring and case management, coordination of supportive services such as transportation and child care.

<u>Population Served by Program</u>: Residents of Sullivan County who have applied for or in receipt of public assistance and who, as part of eligibility, must be engaged in education and training activities that will lead to employment.

Title V Senior Community Service Employment Program (SCSEP)

Actual County Cost of Program/Activity 2012: \$0

<u>Service Provided by Program</u>: Provide part time paid public sector work experience, job referral and placement services, and case management services

Population Served by Program: Sullivan county residents aged 55+ whose income is at or below 125% of poverty

Wheels for Work Program

Actual County Cost of Program/Activity 2012: \$0

<u>Service Provided by Program</u>: Provides low interest car loans, budget and credit assistance, assistance with car repairs and insurance to eligible applicants; program directly supports private sector businesses such as banks, used car dealerships, insurance companies, auto repair shops, driving schools and defensive driving class providers.

<u>Population Served by Program</u>: Low income, working individuals with children whose household income is at or below 200% of poverty.

Summer Youth Employment Program

Actual County Cost of Program/Activity 2012: \$0

Service Provided by Program: Six weeks of paid work experience and work readiness skills development.

Population Served by Program: Youth aged 14 - 21 whose families meet 200% of federal poverty level.

Catskill Ramapo Library System

Actual County Cost of Program/Activity 2012: \$0

<u>Service Provided by Program</u>: Provides job search, resume review, preparation and career counseling to Sullivan County residents at various libraries.

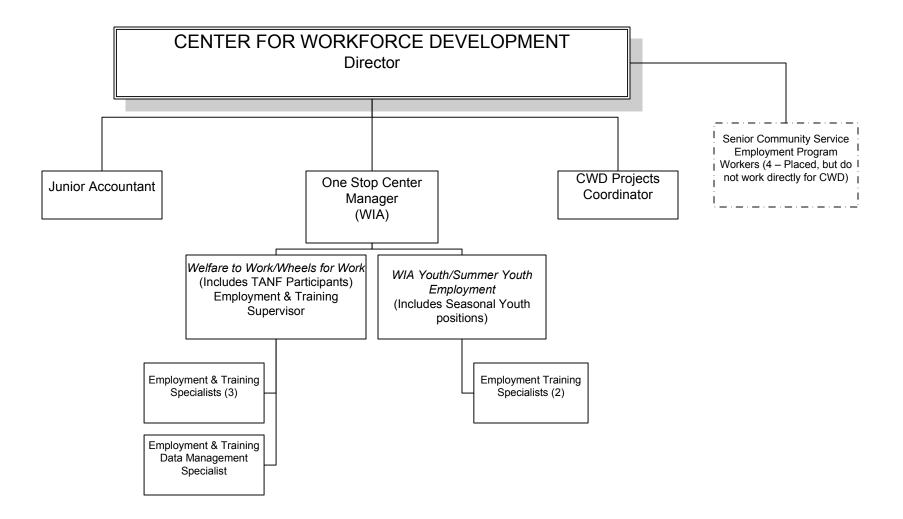
Population Served by Program: All Sullivan County residents

Sullivan Renaissance Youth Internship Program

Actual County Cost of Program/Activity 2012: \$0

<u>Service Provided by Program</u>: Administration of the seasonal youth internship program that provides paid internships to youth to work for various groups participating in the Sullivan Renaissance beautification program.

Population Served by Program: Sullivan County youth ages 16-20



CENTER FOR WORKFORCE DEVELOPMENT

CENTER FOR WORKFORCE DEVELOPMENT

Personal Services:	AMENDED 2013	REQUESTED 2014	RECOMMENDED 2014	ADOPTED 2014
CREW LEADER SEAS	2013	4	4	4
	4	4	4	4
CWD PROJECTS COORDINATOR	1	1	1	1
DIR CENTER FOR WORKFORCE DEV	1	1	1	1
EMPL & TRNG DATA MGMT SPECIAL	1	1	1	1
EMPL & TRNG SPECIALIST	5	5	5	5
EMPL & TRNG SUPERVISOR	1	1	1	1
JUNIOR ACCOUNTANT	1	1	1	1
ONE STOP MANAGER	1	1	1	1
SENIOR COMM SVC EMP PRG WRKR TFT	2	2	2	2
SENIOR COMM SVC EMPL PRG WRKR PT	1	1	1	1
SUMMER YOUTH	0	0	0	0
YOUTH INTERN-CWD (SULL REN)	15	15	15	15
	33	33	33	33

2014 BUDGET SALARIES BY DEPARTMENT

POSITION	POSITION	2013 BUDGET	2014 BUDGET	2014 BUDGET	2014 BUDGET
NUMBER	DESCRIPTION	AMENDED	REQUESTED	RECOMMENDED	ADOPTED
A-6293	CENTER FOR WORKFORCE DEVELOPMENT				
36	JUNIOR ACCOUNTANT	\$47,462	\$47,462	\$47,462	\$47,462
64	CWD PROJECTS COORDINATOR	\$41,532	\$41,532	\$41,532	\$41,532
97	DIR CENTER FOR WORKFORCE DEV	\$68,530	\$68,530	\$68,530	\$68,530
752	EMPL & TRNG SPECIALIST	\$41,896	\$41,896	\$41,896	\$41,896
756	EMPL & TRNG SPECIALIST	\$36,707	\$36,707	\$36,707	\$36,707
1685	CREW LEADER SEAS	\$2,340	\$2,340	\$2,340	\$2,340
1687	CREW LEADER SEAS	\$2,340	\$2,340	\$2,340	\$2,340
1708	EMPL & TRNG DATA MGMT SPECIAL	\$36,707	\$36,707	\$36,707	\$36,707
1765	SENIOR COMM SVC EMP PRG WRKR TFT	\$7,540	\$0	\$0	\$0
1832	EMPL & TRNG SPECIALIST	\$40,845	\$40,845	\$40,845	\$40,845
1853	SENIOR COMM SVC EMP PRG WRKR TFT	\$0	\$7,540	\$7,540	\$7,540
1855	SENIOR COMM SVC EMPL PRG WRKR PT	\$7,540	\$7,540	\$7,540	\$7,540
2108	EMPL & TRNG SUPERVISOR	\$47,116	\$47,116	\$47,116	\$47,116
2110	EMPL & TRNG SPECIALIST	\$33,037	\$36,707	\$36,707	\$36,707
2178	SENIOR COMM SVC EMP PRG WRKR TFT	\$7,540	\$7,540	\$7,540	\$7,540
2389	ONE STOP MANAGER	\$56,124	\$56,124	\$56,124	\$56,124
2461	YOUTH INTERN-CWD (SULL REN)	\$1,500	\$1,750	\$1,750	\$1,750
2462	YOUTH INTERN-CWD (SULL REN)	\$1,500	\$1,750	\$1,750	\$1,750
2463	YOUTH INTERN-CWD (SULL REN)	\$1,500	\$1,750	\$1,750	\$1,750
2464	YOUTH INTERN-CWD (SULL REN)	\$1,500	\$1,750	\$1,750	\$1,750
2465	YOUTH INTERN-CWD (SULL REN)	\$1,500	\$1,750	\$1,750	\$1,750
2466	YOUTH INTERN-CWD (SULL REN)	\$1,500	\$1,750	\$1,750	\$1,750
2467	YOUTH INTERN-CWD (SULL REN)	\$1,500	\$1,750	\$1,750	\$1,750
	, ,				. ,

2014 BUDGET SALARIES BY DEPARTMENT

POSITION	POSITION	2013 BUDGET	2014 BUDGET	2014 BUDGET	2014 BUDGET
NUMBER	DESCRIPTION	AMENDED	REQUESTED	RECOMMENDED	ADOPTED
A-6293	CENTER FOR WORKFORCE DEVELOPMENT				
2468	YOUTH INTERN-CWD (SULL REN)	\$1,500	\$1,750	\$1,750	\$1,750
2469	YOUTH INTERN-CWD (SULL REN)	\$1,500	\$1,750	\$1,750	\$1,750
2470	YOUTH INTERN-CWD (SULL REN)	\$1,500	\$1,750	\$1,750	\$1,750
2471	YOUTH INTERN-CWD (SULL REN)	\$1,500	\$1,750	\$1,750	\$1,750
2472	YOUTH INTERN-CWD (SULL REN)	\$1,500	\$1,750	\$1,750	\$1,750
2473	YOUTH INTERN-CWD (SULL REN)	\$1,500	\$1,750	\$1,750	\$1,750
2474	YOUTH INTERN-CWD (SULL REN)	\$1,500	\$1,750	\$1,750	\$1,750
2475	YOUTH INTERN-CWD (SULL REN)	\$1,500	\$1,750	\$1,750	\$1,750
2807	EMPL & TRNG SPECIALIST	\$36,707	\$33,037	\$33,037	\$33,037
2894	CREW LEADER SEAS	\$2,340	\$2,340	\$2,340	\$2,340
2895	CREW LEADER SEAS	\$2,340	\$2,340	\$2,340	\$2,340
9999	SUMMER YOUTH	\$50,895	\$79,170	\$79,170	\$79.170

County of Sullivan GENERAL FUND OPERATING BUDGET

Account Number	Description	2013 AMENDED BUDGET	2014 DEPARTMENT REQUEST	2014 RECOMMENDED	2014 ADOPTED
Department : A-6293 Budgetary Appropria	- CENTER FOR WORKFORCE DEVELOPMENT				
Budgetary Appropria	uons				
10.1011	REGULAR PAY	\$592,038	\$624,063	\$632,313	\$632,313
10.1013	LONGEVITY	\$14,600	\$15,500	\$15,500	\$15,500
10.1015	OTHER PAY	\$1,500	\$1,500	\$1,500	\$1,500
Total: Personal Servi	ces	\$608,138	\$641,063	\$649,313	\$649,313
40.4002	ACCOUNT/AUDIT/ACTUARIAL SERVICES	\$2,400	\$2,400	\$2,400	\$2,400
40.4013	CONTRACT OTHER	\$90,496	\$0	\$0	\$0
41.4102	LODGING	\$500	\$500	\$500	\$500
41.4103	MEALS	\$200	\$100	\$100	\$100
41.4104	MILEAGE/TOLLS	\$200	\$150	\$150	\$150
41.4105	REGISTRATION FEES	\$1,400	\$1,000	\$1,000	\$1,000
41.4106	REPAIRS/MAINTENANCE	\$300	\$250	\$250	\$250
41.4109	CO FLEET CHARGEBACK	\$1,500	\$800	\$800	\$800
42.4201	ADVERTISING	\$2,497	\$2,500	\$2,500	\$2,500
42.4203	OFFICE SUPPLIES	\$1,963	\$2,000	\$2,000	\$2,000
42.4204	POSTAGE	\$280	\$300	\$300	\$300
42.4205	PRINTING	\$260	\$5,564	\$5,564	\$5,564
42.4206	PUBLICATIONS	\$897	\$897	\$897	\$897
43.4307	COMPUTER OTHER	\$(3,000)	\$0	\$0	\$0
43.4308	MIS CHARGEBACKS	\$32,900	\$28,096	\$28,096	\$28,096
43.4311	WEBINAR AND RELATED EXPENSES	\$390	\$900	\$900	\$900
44.4405	PHONE LAND LINES	\$3,600	\$3,500	\$3,500	\$3,500
45.4507	MEDICAL/CLINICAL	\$0	\$80	\$80	\$80
45.4541	SM EQUIP TOOLS APPLNCS, SM ELECT	\$75	\$0	\$0	\$0
45.4543	FOOD	\$75	\$0	\$0	\$0
47.4701	RENTALS	\$103,238	\$50,000	\$50,000	\$50,000
47.4703	DUES	\$500	\$1,500	\$1,500	\$1,500
47.4707	MAINTENANCE IN LIEU OF RENT	\$6,144	\$6,144	\$6,144	\$6,144
47.4708	INSURANCE	\$4,500	\$4,500	\$4,500	\$4,500
47.4710	DEPT MISC/OTHER	\$1,750	\$0	\$0	\$0
47.4733	INDIRECT COST ALLOCATION	\$135,598	\$135,598	\$135,598	\$135,598
47.4760	CLIENT EXPENSES	\$5,489	\$20,000	\$20,000	\$20,000
47.4780	CLIENT TRAINING	\$208,768	\$277,470	\$257,178	\$260,304
Total: Contract Service		\$602,920	\$544,249	\$523,957	\$527,083
80.8001	FICA AND MEDICARE	\$42,686	\$48,984	\$49,730	\$49,730
80.8002	HLTH INSUR ACTIVE EMPLOYEE	\$154,541	\$171,170	\$169,856	\$166,730
80.8004	HLTH INSUR OPT OUT	\$750	\$750	\$750	\$750
80.8005	RETIREMENT	\$69,976	\$70,302	\$84,172	\$84,172
80.8006	WORKERS COMPENSATION	\$29,338	\$31,979	\$31,013	\$31,013
80.8007	DISABILITY	\$1,232	\$1,657	\$1,657	\$1,657
Total: Employee Bene	Total Budgetary Appropriations for A-6293	\$298,523 \$1,509,581	\$324,842 \$1,510,154	\$337,178 \$1 510 448	\$334,052 \$1,510,448
Budgetary Revenues		\$1,303,301	¥1,310,134	\$1,510,448	\$1,310,440
R1989.R127	ECONOMIC ASSIST - CBAPP	\$0	\$0	\$0	\$0
R1989.R247	ECONOMIC ASSIST - MISC FEE/REIMBURSMNT	\$(84,915)	\$(61,168)	\$(49,635)	\$(49,635)
R1989.R313	ECONOMIC ASSIST - TANF EMPLOY PROGRM	\$(390,642)	\$(370,000)	\$(370,000)	\$(370,000)
R1989.R332	ECONOMIC ASSIST - WIA TITLE V	\$(29,400)	\$(29,429)	\$(29,429)	\$(29,429)
Total: Departmental I		\$(504,957)	\$(460,597)	\$(29,429) \$(449,064)	\$(449,064)
R3789.R314	ST AID ECONOMIC ASSIST - SUMMER YOUTH TANF	\$(79,197)	\$(111,595)	\$(445,004) \$(111,595)	\$(111,595)
Total: State Aid		\$(79,197)	\$(111,595)	\$(111,595)	\$(111,595)
R4789.R329	FED AID OTHR ECONOMIC ASSIST - WHEELS TO WORK	\$(27,491)	\$(20,000)	\$(20,000)	\$(20,000)

County of Sullivan GENERAL FUND OPERATING BUDGET

Account Number	Description	2013 AMENDED BUDGET	2014 DEPARTMENT REQUEST	2014 RECOMMENDED	2014 ADOPTED
Department : A-6293 Budgetary Revenues	B - CENTER FOR WORKFORCE DEVELOPMENT				
R4791.R106	FED AID WIA - ADMINSTRATION - POOL	\$(59,280)	\$(74,419)	\$(74,419)	\$(74,419)
R4791.R172	FED AID WIA - DISABILITY NAVIGATOR - DEI	\$(2,544)	\$0	\$0	\$0
R4791.R178	FED AID WIA - DISLOCATED WORKER	\$(181,760)	\$(230,844)	\$(230,844)	\$(230,844)
R4791.R336	FED AID WIA - YOUTH	\$(179,439)	\$(210,466)	\$(210,466)	\$(210,466)
R4791.R341	FED AID WIA - ADULT	\$(196,230)	\$(228,462)	\$(228,462)	\$(228,462)
R4791.R403	FED AID WIA - OJT NEG	\$(145,837)	\$(50,000)	\$(50,000)	\$(50,000)
Total: Federal Aid		\$(792,581)	\$(814,191)	\$(814,191)	\$(814,191)
	Total Budgetary Revenues for A-6293	\$(1,376,735)	\$(1,386,383)	\$(1,374,850)	\$(1,374,850)
	COUNTY SHARE	\$132,846	\$123,771	\$135,598	\$135,598

A-8020-90 PLANNING

Mission Statement

The mission of the Sullivan County Division of Planning and Environmental Management has typically been to enhance the quality of life for residents of the County by providing innovative training, technical assistance and collaborative service delivery in the areas of Comprehensive land use and environmental impact assessment and remediation.

	2013 Amended	2014 Adopted
Budgetary Appropriations		
Personal Services	\$329,888	\$352,649
Equipment	\$0	\$0
Contract Services	\$129,169	\$143,892
Employee Benefits	\$163,184	\$191,606
Interfund Transfer Debt Service	\$0	\$0
Total Budgetary Appropriations	\$622,241	\$688,147
Budgetary Revenues		
Departmental Revenue	\$73,600	\$400
State Aid	\$14,000	\$0
Federal Aid	\$0	\$0
Total Budgetary Revenues	\$87,600	\$400
County Share	\$534,641	\$687,747
Positions	7	8

A8020 PLANNING AND ENVIRONMENTAL MANAGEMENT

The mission of the Sullivan county Division of Planning & Environmental Management is to improve the quality of life for residents of the County by encouraging community and economic development and by providing innovative training, technical assistance and collaborative service delivery in the areas of comprehensive land use and environmental impact assessment and remediation. Planning serves as a catalyst to promote and support community and economic development throughout the County, targeting the creation of new jobs and improving our tax base.

The Sullivan County Department of Planning receives some outside funding in the form of grants, as well as administrative fees for grant implementation and contracts with local municipalities. The majority of the department's budget is county share.

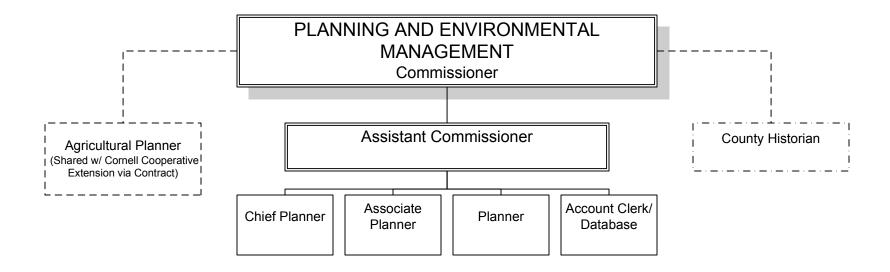
Planning is a non mandated office but performs several mandated tasks, including continued administrative duties for the Empire Zone program, staffing for REAP Board, hazard mitigation coordinator, NYS Ag District 30-Day and 8-year review, General Municipal Law 239 Reviews, municipal training (not required of department but mandated for Town/Village officials), open space and farmland protection planning (not mandated but encouraged) and continued administrative duties for the Revolving Loan Fund.

Program Areas and Services

Actual County Cost of Program/Activity 2012: \$535,043

<u>Service Provided:</u> Economic development, community development, agricultural economic development, grant management, empire zone administration, REAP board oversight, State mandated reviews (SEQR, SHPO, etc.), Hazard Mitigation Planning, municipal assistance, NYS Agricultural District reviews, General Municipal Law 239 l, m & n reviews, municipal training, environmental management (i.e.: natural gas development monitoring), open space and farmland protection, revolving loan program.

Population Served: All Sullivan County residents



PLANNING

PLNG - MAIN UNIT

Personal Services:	AMENDED	REQUESTED	RECOMMENDED	ADOPTED
Personal Services:	2013	2014	2014	2014
ACCOUNT CLERK/DATABASE	0	0	0	1
AGRICULTURAL PLANNER	1	1	1	1
ASSOCIATE PLANNER	1	1	1	1
ASST COMM PLANNING & ENVIR MGMT	1	1	1	1
CHIEF PLANNER	1	1	1	1
COMM OF PLANNING & ENVIRON MGMT	1	1	1	1
COUNTY HISTORIAN PT	1	1	1	1
PLANNER	1	1	1	1
	7	7	7	8

2014 BUDGET SALARIES BY DEPARTMENT

POSITION	POSITION	2013 BUDGET	2014 BUDGET	2014 BUDGET	2014 BUDGET
NUMBER	DESCRIPTION	AMENDED	REQUESTED	RECOMMENDED	ADOPTED
A-8020-90	PLNG - MAIN UNIT				
	ACCOUNT CLERK/DATABASE	\$0	\$0	\$0	\$24,553
297	COUNTY HISTORIAN PT	\$3,294	\$3,294	\$3,294	\$3,294
1839	COMM OF PLANNING & ENVIRON MGMT	\$92,378	\$92,378	\$92,378	\$92,378
2425	ASSOCIATE PLANNER	\$54,466	\$54,466	\$54,466	\$54,466
2722	CHIEF PLANNER	\$60,811	\$60,811	\$60,811	\$60,811
2810	ASST COMM PLANNING & ENVIR MGMT	\$65,208	\$65,208	\$65,208	\$65,208
2858	AGRICULTURAL PLANNER	\$50,431	\$45,389	\$45,389	\$45,389
2929	PLANNER	\$45,389	\$45,389	\$45,389	\$45,389

County of Sullivan GENERAL FUND OPERATING BUDGET

		2013	2014	2014	2014
Account Number	Description	AMENDED BUDGET	DEPARTMENT REQUEST	RECOMMENDED	ADOPTED
Department : A-8020 Budgetary Appropria)-90 - PLANNING - PLNG - MAIN UNIT tions				
10.1011	REGULAR PAY	\$318,917	\$319,277	\$325,296	\$349,849
10.1012	OVERTIME PAY	\$71	\$0	\$323,230	\$0
10.1013	LONGEVITY	\$3,400	\$2,800	\$2,800	\$2,800
10.1015	OTHER PAY	\$7,500	\$18,740	\$0	\$0
Total: Personal Servi		\$329,888	\$340,817	\$328,096	\$352,649
40.4001	AGENCIES	\$0	\$2,500	\$0	\$0
40.4033	SCENIC BYWAYS	\$1,700	\$1,700	\$1,360	\$1,360
40.4034	ECONOMIC DEVELOPMENT ASSISTANCE	\$3,100	\$0	\$0	\$0
40.4039	CORPORATE PARK	\$69,000	\$60,000	\$60,000	\$60,000
41.4105	REGISTRATION FEES	\$260	\$0	\$0	\$0
41.4109	CO FLEET CHARGEBACK	\$2,945	\$2,750	\$2,250	\$2,250
42.4201	ADVERTISING	\$1,144	\$750	\$750	\$750
42.4203	OFFICE SUPPLIES	\$2,000	\$1,200	\$1,200	\$1,200
42.4204	POSTAGE	\$1,686	\$1,250	\$1,250	\$1,250
42.4205	PRINTING	\$3,564	\$1,548	\$1,548	\$1,548
42.4206	PUBLICATIONS	\$900	\$855	\$855	\$855
44.4406	WIRELESS COMMUNICATIONS	\$0	\$0	\$0	\$0
46.4609	SPECIAL SERV/OTHER	\$0	\$0	\$0	\$0
46.4643	EMPL SALARY/BENEFIT CHARGEBACK	\$0	\$0	\$32,207	\$32,207
47.4703	DUES	\$1,000	\$1,352	\$1,352	\$1,352
47.4707	MAINTENANCE IN LIEU OF RENT	\$28,620	\$28,620	\$28,620	\$28,620
47.4752	MISC PROGRAM EXP	\$750	\$0	\$0	\$0
47.4763	NEW INITIATIVES	\$15,000	\$24,500	\$18,500	\$12,500
Total: Contract Servi	ces	\$131,669	\$127,025	\$149,892	\$143,892
80.8001	FICA AND MEDICARE	\$25,244	\$24,639	\$25,099	\$26,977
80.8002	HLTH INSUR ACTIVE EMPLOYEE	\$65,425	\$87,416	\$86,734	\$98,134
80.8005	RETIREMENT	\$45,470	\$45,048	\$50,199	\$50,199
80.8006	WORKERS COMPENSATION	\$17,569	\$16,104	\$15,618	\$15,618
80.8007	DISABILITY	\$476	\$678	\$678	\$678
Total: Employee Ben	efits	\$154,184	\$173,885	\$178,328	\$191,606
	Total Budgetary Appropriations for A-8020-90	\$615,741	\$641,727	\$656,316	\$688,147
Budgetary Revenues					
R2189.R247	HOME/COMMNTY ASSIST - MISC FEE/REIMBURSMNT	\$0	\$0	\$0	\$0
R2189.R279	HOME/COMMNTY ASSIST - REIMBURSE - COMM DEVELPMNT ADMIN	\$(73,500)	\$0	\$0	\$0
R2210.R134	GEN SERV OTHR GOV - CHARGBK - INTERDEPARTMNTL	\$0	\$(300)	\$(300)	\$(300)
R2655.R241	SALES - MAPS	\$(50)	\$(50)	\$(50)	\$(50)
R2655.R269	SALES - PRINTING/COPIES	\$(50)	\$(50)	\$(50)	\$(50)
Total: Departmental		\$(73,600)	\$(400)	\$(400)	\$(400)
R3989.R167	ST AID HOME/COMM ASSIST - DEPARTMENTAL AID	\$(14,000)	\$0	\$0	\$0
Total: State Aid		\$(14,000)	\$0	\$0	\$0
	Total Budgetary Revenues for A-8020-90	\$(87,600)	\$(400)	\$(400)	\$(400)
	COUNTY SHARE	\$528,141	\$641,327	\$655,916	\$687,747

Division Of Health and Family Services

	2013 Amended	2014 Adopted
Budgetary Appropriations		
Personal Services	\$21,719,574	\$22,030,214
Equipment	\$230,665	\$153,430
Contract Services	\$61,130,075	\$61,164,903
Debt Service	\$42,196	\$20,150
Employee Benefits	\$13,056,554	\$13,446,717
Total Budgetary Appropriations	\$96,179,064	\$96,815,414
Budgetary Revenues		
Departmental Revenue	\$29,301,948	\$28,172,323
State Aid	\$14,903,082	\$15,966,475
Federal Aid	\$15,920,685	\$16,886,428
Interfund Transfer General Fun	\$553,760	\$1,149,767
Total Budgetary Revenues	\$60,679,475	\$62,174,993
County Share	\$35,499,589	\$34,640,421

Department of Public Health Services

Mission Statement

The mission of Sullivan County Public Health is to keep the residents of Sullivan County safe and healthy.

	2013 Amended	2014 Adopted
Budgetary Appropriations		
Personal Services	\$4,055,637	\$4,061,503
Equipment	\$85,350	\$0
Contract Services	\$8,945,818	\$8,693,422
Employee Benefits	\$2,287,298	\$2,300,715
Total Budgetary Appropriations	\$15,374,103	\$15,055,640
Budgetary Revenues		
Departmental Revenue	\$6,693,687	\$5,796,138
State Aid	\$4,007,085	\$4,423,523
Federal Aid	\$815,825	\$871,049
Total Budgetary Revenues	\$11,516,597	\$11,090,710
County Share	\$3,857,506	\$3,964,930
Positions	81	79

A-4010-206 PH - AGENCY ADMIN

	2013 Amended	2014 Adopted
Budgetary Appropriations		
Personal Services	\$0	\$288,564
Equipment	\$0	\$0
Contract Services	\$0	\$173,930
Employee Benefits	\$0	\$171,821
Total Budgetary Appropriations	\$0	\$634,315
Budgetary Revenues		•
Departmental Revenue	\$0	\$0
State Aid	\$0	\$256,879
Federal Aid	\$0	\$0
Total Budgetary Revenues	\$0	\$256,879
County Share	\$0	\$377,436
Positions	4	4

A-4010-207 PH - CORE PROGRAMS

	2013 Amended	2014 Adopted
Budgetary Appropriations		
Personal Services	\$0	\$379,050
Equipment	\$0	\$0
Contract Services	\$0	\$64,255
Employee Benefits	\$0	\$180,969
Total Budgetary Appropriations	\$0	\$624,274
Budgetary Revenues		
Departmental Revenue	\$0	\$42,000
State Aid	\$0	\$266,154
Federal Aid	\$0	\$0
Total Budgetary Revenues	\$0	\$308,154
County Share	\$0	\$316,120
Positions	8	8

A-4010-33 PH - CHHA

	2013 Amended	2014 Adopted
Budgetary Appropriations		
Personal Services	\$2,526,692	\$1,701,311
Equipment	\$85,350	\$0
Contract Services	\$1,427,067	\$1,115,885
Employee Benefits	\$1,282,703	\$896,537
Total Budgetary Appropriations	\$5,321,812	\$3,713,733
Budgetary Revenues		
Departmental Revenue	\$3,714,622	\$3,360,215
State Aid	\$534,590	\$0
Federal Aid	\$78,972	\$0
Total Budgetary Revenues	\$4,328,184	\$3,360,215
County Share	\$993,628	\$353,518
Positions	30	30

A-4010-34 PH - LT HEALTH CARE

<u> </u>	2013 Amended	2014 Adopted
Budgetary Appropriations		
Personal Services	\$490,095	\$613,540
Equipment	\$0	\$0
Contract Services	\$1,130,447	\$1,188,276
Employee Benefits	\$311,290	\$340,737
Total Budgetary Appropriations	\$1,931,832	\$2,142,553
Budgetary Revenues Departmental Revenue	\$2,010,638	\$2,049,511
Total Budgetary Revenues	\$2,010,638	\$2,049,511
County Share	\$(78,806)	\$93,042
Positions	13	13

A-4010-35 PH - CHILD SAFETY

	2013 Amended	2014 Adopted
Budgetary Appropriations		
Personal Services	\$0	\$0
Equipment	\$0	\$0
Contract Services	\$15,442	\$13,942
Employee Benefits	\$0	\$0
Total Budgetary Appropriations	\$15,442	\$13,942
Budgetary Revenues		
Departmental Revenue	\$0	\$0
State Aid	\$13,500	\$12,000
Total Budgetary Revenues	\$13,500	\$12,000
County Share	\$1,942	\$1,942

A-4010-36 PH - HEALTHY BEGINNINGS

	2013 Amended	2014 Adopted
Budgetary Appropriations		
Personal Services	\$197,312	\$202,412
Equipment	\$0	\$0
Contract Services	\$67,344	\$73,050
Employee Benefits	\$132,993	\$137,450
Total Budgetary Appropriations	\$397,649	\$412,912
Budgetary Revenues		
Departmental Revenue	\$0	\$8,300
State Aid	\$258,051	\$260,212
Federal Aid	\$0	\$113,598
Total Budgetary Revenues	\$258,051	\$382,110
County Share	\$139,598	\$30,802
Positions	6	6

A-4010-37 PH - COMM HEALTH WORK

	2013 Amended	2014 Adopted
Budgetary Appropriations		
Personal Services	\$61,852	\$0
Equipment	\$0	\$0
Contract Services	\$30,000	\$0
Employee Benefits	\$53,657	\$0
Total Budgetary Appropriations	\$145,509	\$0
Budgetary Revenues		
State Aid	\$77,082	\$0
Federal Aid	\$61,980	\$0
Total Budgetary Revenues	\$139,062	\$0
County Share	\$6,447	\$0
Positions	2	0

A-4010-44 PH - RURAL HEALTH NETWORK

	2013 Amended	2014 Adopted
Budgetary Appropriations		
Personal Services	\$34,709	\$39,316
Equipment	\$0	\$0
Contract Services	\$153,132	\$61,318
Employee Benefits	\$26,984	\$29,057
Total Budgetary Appropriations	\$214,825	\$129,691
Budgetary Revenues		
Departmental Revenue	\$250	\$0
State Aid	\$200,655	\$115,000
Total Budgetary Revenues	\$200,905	\$115,000
County Share	\$13,920	\$14,691
Positions	1	1

A-4046 PHYSICALLY HANDICAPPED CHILDREN

	2013 Amended	2014 Adopted
Budgetary Appropriations		
Personal Services	\$0	\$0
Contract Services	\$17,938	\$23,008
Employee Benefits	\$0	\$0
Total Budgetary Appropriations	\$17,938	\$23,008
Budgetary Revenues		
Departmental Revenue	\$0	\$0
State Aid	\$3,415	\$6,000
Federal Aid	\$2,451	\$1,305
Total Budgetary Revenues	\$5,866	\$7,305
County Share	\$12,072	\$15,703

A-4050 DIAGNOSTIC AND TREATMENT

	2013 Amended	2014 Adopted
Budgetary Appropriations		
Personal Services	\$261,356	\$262,487
Equipment	\$0	\$0
Contract Services	\$254,746	\$252,937
Employee Benefits	\$131,488	\$137,421
Total Budgetary Appropriations	\$647,590	\$652,845
Budgetary Revenues		
Departmental Revenue	\$110,000	\$110,000
State Aid	\$190,638	\$307,680
Federal Aid	\$112,840	\$105,942
Total Budgetary Revenues	\$413,478	\$523,622
County Share	\$234,112	\$129,223
Positions	5	5

A-4059 EARLY CARE/INTERVENTION CHILDREN

	2013 Amended	2014 Adopted
Budgetary Appropriations		
Personal Services	\$206,095	\$210,245
Equipment	\$0	\$0
Contract Services	\$5,710,236	\$5,620,673
Employee Benefits	\$141,488	\$136,941
Total Budgetary Appropriations	\$6,057,819	\$5,967,859
Budgetary Revenues		
Departmental Revenue	\$858,177	\$226,112
State Aid	\$2,634,187	\$3,085,305
Federal Aid	\$64,691	\$54,603
Total Budgetary Revenues	\$3,557,055	\$3,366,020
County Share	\$2,500,764	\$2,601,839
Positions	3	3

A-4082 WIC

	2013 Amended	2014 Adopted
Budgetary Appropriations		
Personal Services	\$277,526	\$364,578
Equipment	\$0	\$0
Contract Services	\$139,466	\$106,148
Employee Benefits	\$206,695	\$269,782
Total Budgetary Appropriations	\$623,687	\$740,508
Budgetary Revenues		
State Aid	\$94,967	\$114,293
Federal Aid	\$494,891	\$595,601
Total Budgetary Revenues	\$589,858	\$709,894
County Share	\$33,829	\$30,614
Positions	9	9

A4010-4082 PUBLIC HEALTH

Public Health Services (PHS) provides a variety of programs and health related services in Sullivan County. Sullivan County Public Health Services works within the framework of the Ten Essential Public Health Services, from the National Public Health Performance Standards which outline the type of work expected of public health departments throughout the U.S. (Centers for Disease Control):

- 1. Monitor health status to identify and solve community health problems.
- 2. Diagnose and investigate health problems and health hazards in the community.
- 3. Inform, educate, and empower people about health issues.
- 4. Mobilize community partnerships and action to identify and solve health problems.
- 5. Develop policies and Plans that support individual and community health efforts.
- 6. Enforce laws and regulations that protect health and ensure safety.
- 7. Link people to needed personal health services and assure the provision of health care when otherwise unavailable.
- 8. Assure competent public and personal health care workforce.
- 9. Evaluate effectiveness, accessibility, and quality of personal and population-based health services.
- 10. Research for new insights and innovative solutions to health problems.

Public Health receives outside funding from several sources, including State and Federal aid, as well as grants and third party payers. Article 6 state aid is provided for items such as bilingual outreach, maternal child health care activities, community health assessment, and the Community Health Improvement Plan which replaced the Municipal Public Health Services plan starting in 2013, as well as Diagnostic and Treatment. Medicaid, Medicare and private insurance provide revenue to the CHHA (Medicaid also covers portions of Long Term Home Health Care, and Early Care receives funding from both Medicaid and private insurance). Grants through various state and federal agencies fund programs such as Child Safety Seat, Healthy Families, Rural Health Network, Physically Handicap Children, and WIC.

Several programs administered by Public Health are mandated by various State and Federal regulations, including Diagnostic and Treatment, Early Care, overall administration, the community health assessment, the Community Health Improvement Plan, and WIC (must be provided to county residents by the county or another entity).

Program Areas and Services

Main Unit and Certified Home Health Agency (CHHA)

Actual County Cost of Program/Activity 2012: \$1,758,379

Service Provided: CHHA provides episodic, short term nursing, home health aides & multiple therapies for residents recovering from or have a newly diagnosed illness or injury, or who are disabled and/or chronically ill & have an acute episode with a change in health status; CHHA visits include maternal child health skilled nursing visits to high risk pregnant women, infants, babies & children with serious health challenges. The Main Unit program administration includes costs for space & staff activities for more than one program: Community Health Assessment, Community Health Improvement Plan (CHIP), Point of Distribution Drills for public health emergency preparedness, flu clinics, immunization clinics, rabies clinics & provide support in cases of surge capacity need. In 2014, Public Health Main Unit and the CHHA will be separated into two distinct organizations in the operating budget.

<u>Population Served:</u> All Sullivan County residents and visitors

Long Term Home Health Care

Actual County Cost of Program/Activity 2012: \$144,122

<u>Service Provided:</u> Provides coordinated services at home to residents who would otherwise require placement in a residential health care facility; includes nursing, personal care aides, physical, occupational, and/or speech therapy, home bound meals, & personal alarm system. The state's move toward Medicaid reform and Managed Long Term Care will significantly change how the LTHHC program operates in 2014 and going forward.

Population Served: Sullivan County residents: the elderly and/or disabled Medicaid population, up to 117 patients

Child Safety Seat Program

Actual County Cost of Program/Activity 2012: \$748

Service Provided: Car seat checks, car seats, and car seat installation for eligible infants and children

<u>Population Served:</u> Full time Sullivan County resident families who meet financial eligibility guidelines and who have newborns to eight year old children in need of a car seat. Health education around injury prevention is a core public health function.

Healthy Families

Actual County Cost of Program/Activity 2012: \$133,164

<u>Service Provided:</u> Child abuse prevention program consists of intensive work with at-risk families to build parenting skills, develop goals, promote healthy growth & development, & foster parent-child interaction and trusting relationships

<u>Population Served:</u> Eligible Sullivan County expectant families or families with an eligible child; families are screened & determined to be eligible if they exceed a predetermined risk for child abuse according to a tool provided by Healthy Families NY; Currently serve 86 families.

Rural Health Network

Actual County Cost of Program/Activity 2011: \$6,547

Service Provided: In 2013 the funding for the Rural Health Network was cut by NYS DOH by almost 2/3 to just over \$100,000, seriously restricting the funding availability for community partner organizations in the form of mini grants to carry out health related workplan objectives. The objectives were scaled back and the workplan was revised to include a continued focus on obesity prevention, prevention of prescription drug abuse (for which a county wide task force was formed), worksite wellness initiatives, tobacco cessation train the trainer incentives, a training program for physicians and community members on the Opiod Overdose Prevention Program, and continuing the Wellness Committee initiatives of promotion school nutrition and access to farmers markets for Low Income residents, especially in higher areas of the county where poverty and food insecurity is high. The Rural Health Network is a critical local planning body that assists the local health department in staying abreast of current health issues and trends,

community needs, and resources, and provides input for the Community Health Assessment and Community Health Improvement Plan.

Population Served: All Sullivan County residents

Physically Handicapped Children's Program

Actual County Cost of Program/Activity 2012: \$15,324

<u>Service Provided:</u> Identification and referral to needed programs, & very limited financial assistance for medical care & support services to eligible individuals under 21 years of age who have physical disabilities & are ineligible for other medical payment programs. The need for this program will be reviewed in 2014 due to the changes that will occur in the health care system as more families will have access to health insurance through the Affordable Care Act.

<u>Population Served:</u> Sullivan County youth, birth to age 21 with qualifying disabilities that are low income & have no health insurance.

Diagnostic and Treatment program (epidemiology)

Actual County Cost of Program/Activity 2012: \$213,198

<u>Service Provided:</u> Responsibility to monitor communicable diseases in Sullivan County, investigate & respond to outbreaks to reduce further spread of disease, implement health education programs about these health risks, & provide preventive treatment for many of the more dangerous contagious illnesses such as rabies, tuberculosis, & meningitis; provides childhood immunization clinics, flu clinics, animal rabies vaccination clinics, HIV counseling & testing, sexually transmitted infection diagnosis & treatment, lead poisoning prevention & case management, tuberculosis control, health emergency planning, & more; preventing & responding to chronic disease such as diabetes, asthma, cancer, etc.

Population Served: All of Sullivan County including residents, visitors, and pets

Early Care

Actual County Cost of Program/Activity 2012: \$2,567,568

<u>Service Provided:</u> Early Intervention, Child Find, Children with Special Health Care Needs & Special Education Pre-School Services programs collectively comprise the Early Care Program. Early Care identifies & evaluates, through screening & evaluations, those infants, toddlers & preschoolers whose healthy development is compromised, & provides for appropriate intervention to improve child & family development. Intervention can include special education, speech therapy, occupational & physical therapy & case management.

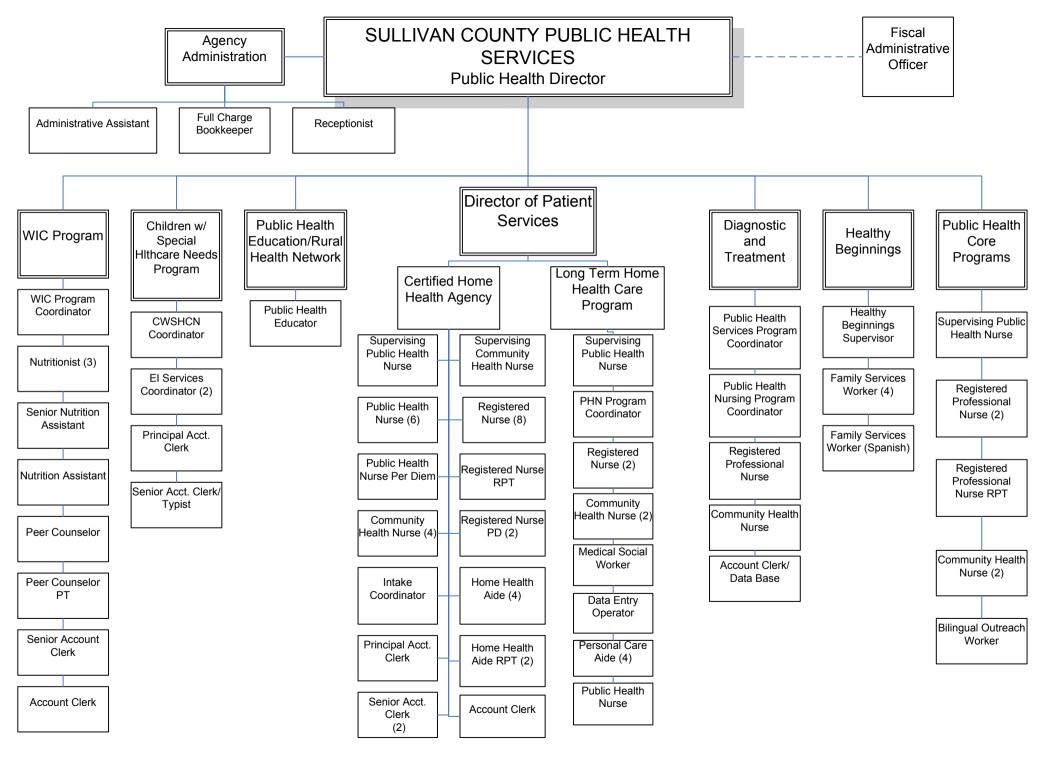
<u>Population Served:</u> Sullivan County children ages 0-5 who have been diagnosed with or are suspected of having developmental delays & certain other special health care needs. The Early Intervention Program serves children 0-3 while the Preschool Special Education Program serves children 3 to 5 yrs old.

Women, Infants and Children Program (WIC)

Actual County Cost of Program/Activity 2012: \$16,348

<u>Service Provided:</u> Nutritional counseling & support through healthy food and formula vouchers, education & breastfeeding support for eligible Sullivan County residents. This program brings in several hundred thousand dollars to local store vendors each year.

<u>Population Served:</u> Low income & eligible pregnant women, infants & children through age 5 who meet WIC risk criteria; currently serve 2,500-2,600 participants monthly.



PH - AGENCY ADMINISTRATION

	AMENDED	REQUESTED	RECOMMENDED	ADOPTED
Personal Services:	2013	2014	2014	2014
ADMINISTRATIVE ASSISTANT	1	1	1	1
DIRECTOR OF PATIENT SERVICES	1	1	1	1
PUBLIC HEALTH DIRECTOR	1	1	1	1
RECEPTIONIST	1	1	1	1
			4	

POSITION	POSITION	2013 BUDGET	2014 BUDGET	2014 BUDGET	2014 BUDGET
NUMBER	DESCRIPTION	AMENDED	REQUESTED	RECOMMENDED	ADOPTED
A-4010-206	PH - AGENCY ADMINISTRATION				
716	RECEPTIONIST	\$24,951	\$24,951	\$24,951	\$24,951
2595	ADMINISTRATIVE ASSISTANT	\$48,724	\$48,724	\$48,724	\$48,724
2925	PUBLIC HEALTH DIRECTOR	\$78,708	\$78,708	\$78,708	\$78,708
2926	DIRECTOR OF PATIENT SERVICES	\$73,000	\$73,000	\$73,000	\$73,000

PH - CORE PROGRAMS

	AMENDED	REQUESTED	RECOMMENDED	ADOPTED
Personal Services:	2013	2014	2014	2014
BILINGUAL OUTREACH WORKER	1	1	1	1
COMMUNITY HEALTH NURSE (PHS) RPT	1	1	1	1
COMMUNITY HEALTH NURSE (PUB HE	2	2	2	2
QI COORDINATOR	0	1	0	0
REGISTERED PROF NURSE RPT	1	1	1	1
REGISTERED PROFESSIONAL NURSE	2	2	2	2
SUPERVISING PUBLIC HEALTH NRSE	1	1	1	1
	8	9	8	8

POSITION	POSITION	2013 BUDGET	2014 BUDGET	2014 BUDGET	2014 BUDGET
NUMBER	DESCRIPTION	AMENDED	REQUESTED	RECOMMENDED	ADOPTED
A-4010-207	PH - CORE PROGRAMS				
	QI COORDINATOR	\$0	\$50,726	\$0	\$0
62	COMMUNITY HEALTH NURSE (PUB HE	\$57,420	\$57,420	\$57,420	\$57,420
747	REGISTERED PROFESSIONAL NURSE	\$52,073	\$52,073	\$52,073	\$52,073
854	REGISTERED PROF NURSE RPT	\$52,073	\$52,073	\$52,073	\$52,073
983	COMMUNITY HEALTH NURSE (PUB HE	\$57,420	\$57,420	\$57,420	\$57,420
1248	REGISTERED PROFESSIONAL NURSE	\$52,073	\$52,073	\$52,073	\$52,073
1972	BILINGUAL OUTREACH WORKER	\$29,676	\$29,676	\$29,676	\$29,676
2334	COMMUNITY HEALTH NURSE (PHS) RPT	\$28,710	\$28,710	\$28,710	\$28,710
2386	SUPERVISING PUBLIC HEALTH NRSE	\$67,406	\$67,406	\$67,406	\$67.406

PH - MAIN UNIT/CHHA

	AMENDED	REQUESTED	RECOMMENDED	ADOPTED
Personal Services:	2013	2014	2014	2014
ACCOUNT CLERK	1	1	1	1
COMMUNITY HEALTH NURSE (PUB HE	3	3	3	3
HOME HEALTH AIDE	4	4	4	4
HOME HEALTH AIDE RPT	2	2	2	2
INTAKE OFFICE COORD	1	1	1	1
PUBLIC HEALTH NURSE	5	5	5	5
PUBLIC HEALTH NURSE PD	1	1	1	1
REGISTERED PROF NURSE PD	2	2	2	2
REGISTERED PROF NURSE RPT	1	1	1	1
REGISTERED PROFESSIONAL NURSE	8	8	8	8
SUPERVISING COMM HEALTH NURSE	1	1	1	1
SUPERVISING PUBLIC HEALTH NRSE	1	1	1	1
	30	30	30	30

POSITION		2013 BUDGET	2014 BUDGET	2014 BUDGET	2014 BUDGET
NUMBER	DESCRIPTION	AMENDED	REQUESTED	RECOMMENDED	ADOPTED
A-4010-33	PH - MAIN UNIT/CHHA				
79	COMMUNITY HEALTH NURSE (PUB HE	\$57,420	\$57,420	\$57,420	\$57,420
104	HOME HEALTH AIDE	\$27,281	\$27,281	\$27,281	\$27,281
148	SUPERVISING COMM HEALTH NURSE	\$67,406	\$67,406	\$67,406	\$67,406
383	HOME HEALTH AIDE	\$30,777	\$30,777	\$30,777	\$30,777
451	INTAKE OFFICE COORD	\$37,519	\$37,519	\$37,519	\$37,519
512	HOME HEALTH AIDE	\$24,553	\$24,553	\$24,553	\$24,553
607	REGISTERED PROFESSIONAL NURSE	\$52,073	\$52,073	\$52,073	\$52,073
723	PUBLIC HEALTH NURSE	\$60,099	\$60,099	\$60,099	\$60,099
738	REGISTERED PROFESSIONAL NURSE	\$52,073	\$52,073	\$52,073	\$52,073
779	HOME HEALTH AIDE	\$27,281	\$27,281	\$27,281	\$27,281
849	REGISTERED PROFESSIONAL NURSE	\$52,073	\$52,073	\$52,073	\$52,073
914	REGISTERED PROFESSIONAL NURSE	\$52,073	\$52,073	\$52,073	\$52,073
945	PUBLIC HEALTH NURSE	\$60,099	\$60,099	\$60,099	\$60,099
1150	COMMUNITY HEALTH NURSE (PUB HE	\$57,420	\$57,420	\$57,420	\$57,420
1215	HOME HEALTH AIDE RPT	\$15,664	\$15,664	\$15,664	\$15,664
1217	REGISTERED PROF NURSE RPT	\$52,073	\$31,244	\$31,244	\$31,244
1617	SUPERVISING PUBLIC HEALTH NRSE	\$67,406	\$67,406	\$67,406	\$67,406
1636	REGISTERED PROFESSIONAL NURSE	\$52,073	\$52,073	\$52,073	\$52,073
1640	REGISTERED PROFESSIONAL NURSE	\$52,073	\$52,073	\$52,073	\$52,073
1663	HOME HEALTH AIDE RPT	\$15,664	\$15,664	\$15,664	\$15,664
1664	PUBLIC HEALTH NURSE	\$60,099	\$60,099	\$60,099	\$60,099
1667	REGISTERED PROFESSIONAL NURSE	\$52,073	\$52,073	\$52,073	\$52,073
2185	PUBLIC HEALTH NURSE	\$60,099	\$60,099	\$60,099	\$60,099
		*,	* ,	* ,	Ψου,σου

POSITION	POSITION	2013 BUDGET	2014 BUDGET	2014 BUDGET	2014 BUDGET
NUMBER	DESCRIPTION	AMENDED	REQUESTED	RECOMMENDED	ADOPTED
A-4010-33	PH - MAIN UNIT/CHHA				
2330	PUBLIC HEALTH NURSE PD	\$30,050	\$30,050	\$30,050	\$30,050
2333	COMMUNITY HEALTH NURSE (PUB HE	\$57,420	\$57,420	\$57,420	\$57,420
2460	ACCOUNT CLERK	\$24,951	\$24,951	\$24,951	\$24,951
2502	REGISTERED PROFESSIONAL NURSE	\$52,073	\$52,073	\$52,073	\$52,073
2729	PUBLIC HEALTH NURSE	\$60,099	\$60,099	\$60,099	\$60,099
2782	REGISTERED PROF NURSE PD	\$26,037	\$26,037	\$26,037	\$26,037
2784	REGISTERED PROF NURSE PD	\$20,829	\$20,830	\$20,830	\$20,830

PH - LT HEALTH CARE

	AMENDED	REQUESTED	RECOMMENDED	ADOPTED
Personal Services:	2013	2014	2014	2014
COMMUNITY HEALTH NURSE (PUB HE	1	2	2	2
DATA ENTRY OPERATOR	1	1	1	1
HOME CARE MEDICAL SOCIAL WORKER	1	1	1	1
PERSONAL CARE AIDE	4	4	4	4
PUBLIC HEALTH NRSNG PROG COORD	1	0	0	0
PUBLIC HEALTH NURSE	1	1	1	1
PUBLIC HEALTH SVS PROG COORD	1	1	1	1
REGISTERED PROFESSIONAL NURSE	2	2	2	2
SUPERVISING PUBLIC HEALTH NRSE	1	1	1	1
	13	13	13	13

POSITION	POSITION	2013 BUDGET	2014 BUDGET	2014 BUDGET	2014 BUDGET
NUMBER	DESCRIPTION	AMENDED	REQUESTED	RECOMMENDED	ADOPTED
A-4010-34	PH - LT HEALTH CARE				
	COMMUNITY HEALTH NURSE (PUB HE	\$0	\$57,420	\$57,420	\$57,420
762	SUPERVISING PUBLIC HEALTH NRSE	\$67,406	\$67,406	\$67,406	\$67,406
806	PUBLIC HEALTH SVS PROG COORD	\$32,203	\$32,203	\$32,203	\$32,203
952	PUBLIC HEALTH NURSE	\$60,099	\$60,099	\$60,099	\$60,099
1666	PUBLIC HEALTH NRSNG PROG COORD	\$57,420	\$0	\$0	\$0
2329	DATA ENTRY OPERATOR	\$27,281	\$27,281	\$27,281	\$27,281
2372	COMMUNITY HEALTH NURSE (PUB HE	\$57,420	\$57,420	\$57,420	\$57,420
2373	REGISTERED PROFESSIONAL NURSE	\$52,073	\$52,073	\$52,073	\$52,073
2489	PERSONAL CARE AIDE	\$22,457	\$24,951	\$24,951	\$24,951
2490	PERSONAL CARE AIDE	\$24,951	\$24,951	\$24,951	\$24,951
2501	REGISTERED PROFESSIONAL NURSE	\$52,073	\$52,073	\$52,073	\$52,073
2524	PERSONAL CARE AIDE	\$22,457	\$24,951	\$24,951	\$24,951
2525	PERSONAL CARE AIDE	\$24,951	\$24,951	\$24,951	\$24,951
2653	HOME CARE MEDICAL SOCIAL WORKER	\$50,431	\$50,431	\$50,431	\$50,431

PH - HEALTHY BEGINNINGS

	AMENDED	REQUESTED	RECOMMENDED	ADOPTED
Personal Services:	2013	2014	2014	2014
FAMILY SUPPORT WORKER	4	4	4	4
FAMILY SUPPORT WORKER (SPANISH)	1	1	1	1
HEALTHY BEGINNINGS SUPERVISOR	1	1	1	1
	6	<u></u>		

POSITION		2013 BUDGET AMENDED	2014 BUDGET REQUESTED	2014 BUDGET RECOMMENDED	2014 BUDGET ADOPTED
A-4010-36	PH - HEALTHY BEGINNINGS				
884	FAMILY SUPPORT WORKER	\$29,676	\$29,676	\$29,676	\$29,676
2362	FAMILY SUPPORT WORKER	\$29,676	\$29,676	\$29,676	\$29,676
2449	HEALTHY BEGINNINGS SUPERVISOR	\$41,532	\$41,532	\$41,532	\$41,532
2450	FAMILY SUPPORT WORKER	\$29,676	\$29,676	\$29,676	\$29,676
2654	FAMILY SUPPORT WORKER (SPANISH)	\$29,676	\$29,676	\$29,676	\$29,676
2656	FAMILY SUPPORT WORKER	\$29,676	\$29,676	\$29,676	\$29,676

PH - COMM HEALTH WORK

REQUESTED

\$0

RECOMMENDED

\$0

ADOPTED

\$0

AMENDED

\$29,676

2514

COMMUNITY HEALTH WORKER

Pe	ersonal Services:	2013	2014	2014	2014
(COMMUNITY HEALTH WORKER	2	0	0	0
		2	0	0	0
2014 BUDGE	T SALARIES BY DEPARTMENT				
POSITION	POSITION	2013 BUDGET	2014 BUDGET	2014 BUDGET	2014 BUDGET
NUMBER	DESCRIPTION	AMENDED	REQUESTED	RECOMMENDED	ADOPTED
	PH - COMM HEALTH WORK				
2513	COMMUNITY HEALTH WORKER	\$29,676	\$0	\$0	\$0

PH - RURAL HEALTH NETWORK

Personal Se	ervices:	AMENDED 2013	REQUESTED 2014	RECOMMENDED 2014	ADOPTED 2014
PUBLIC	HEALTH EDUCATOR	1	1	1	1
		1	1	1	1
2014 BUDGET SALA	RIES BY DEPARTMENT				
POSITION	POSITION	2013 BUDGET	2014 BUDGET	2014 BUDGET	2014 BUDGET
NUMBER	DESCRIPTION	AMENDED	REQUESTED	RECOMMENDED	ADOPTED
	DESCRIPTION JRAL HEALTH NETWORK		REQUESTED	RECOMMENDED	

DIAGNOSTIC AND TREATMENT

	AMENDED	REQUESTED	RECOMMENDED	ADOPTED
Personal Services:	2013	2014	2014	2014
ACCOUNT CLERK/DATA BASE	1	1	1	1
COMMUNITY HEALTH NURSE (PUB HE	1	1	1	1
PUBLIC HEALTH NRSNG PROG COORD	1	1	1	1
PUBLIC HEALTH SVS PROG COORD	1	1	1	1
REGISTERED PROFESSIONAL NURSE	1	1	1	1
	5	5	5	5

POSITION NUMBER		2013 BUDGET AMENDED	2014 BUDGET REQUESTED	2014 BUDGET RECOMMENDED	2014 BUDGET ADOPTED
A-4050	DIAGNOSTIC AND TREATMENT				
206	ACCOUNT CLERK/DATA BASE	\$27,281	\$27,281	\$27,281	\$27,281
922	PUBLIC HEALTH SVS PROG COORD	\$32,203	\$32,203	\$32,203	\$32,203
982	PUBLIC HEALTH NRSNG PROG COORD	\$57,420	\$57,420	\$57,420	\$57,420
1249	COMMUNITY HEALTH NURSE (PUB HE	\$57,420	\$57,420	\$57,420	\$57,420
2875	REGISTERED PROFESSIONAL NURSE	\$52,073	\$52,073	\$52,073	\$52,073

EARLY CARE/INTERVENTION CHILDREN

	AMENDED	REQUESTED	RECOMMENDED	ADOPTED
Personal Services:	2013	2014	2014	2014
ACCOUNT CLERK/DATA BASE	0	1	0	0
COORD CHILDRED WITH SPEC NEEDS	1	1	1	1
EARLY INTERVENTION SERVICE COORD	2	2	2	2
	3	4	3	3

POSITION NUMBER	POSITION DESCRIPTION	2013 BUDGET AMENDED	2014 BUDGET REQUESTED	2014 BUDGET RECOMMENDED	2014 BUDGET ADOPTED
A-4059	EARLY CARE/INTERVENTION CHILDREN				
	ACCOUNT CLERK/DATA BASE	\$0	\$24,553	\$0	\$0
1707	COORD CHILDRED WITH SPEC NEEDS	\$54,024	\$54,024	\$54,024	\$54,024
1744	EARLY INTERVENTION SERVICE COORD	\$39,644	\$39,644	\$39,644	\$39,644
1745	EARLY INTERVENTION SERVICE COORD	\$39,644	\$39,644	\$39,644	\$39,644

WIC

	AMENDED	REQUESTED	RECOMMENDED	ADOPTED
Personal Services:	2013	2014	2014	2014
ACCOUNT CLERK	1	1	1	1
BREASTFEEDING PEER COUNSELOR	1	1	1	1
BREASTFEEDING PEER COUNSELOR PT	1	1	1	1
NUTRITION ASSISTANT	2	1	1	1
NUTRITIONIST	3	3	3	3
SENIOR NUTRITION ASSISTANT	0	1	1	1
WIC PROGRAM COORDINATOR	1	1	1	1
	9	9	9	9

POSITION	POSITION	2013 BUDGET	2014 BUDGET	2014 BUDGET	2014 BUDGET
NUMBER	DESCRIPTION	AMENDED	REQUESTED	RECOMMENDED	ADOPTED
A-4082	WIC				
	SENIOR NUTRITION ASSISTANT	\$0	\$36,707	\$36,707	\$36,707
164	NUTRITIONIST	\$40,048	\$40,048	\$40,048	\$40,048
244	ACCOUNT CLERK	\$24,951	\$24,951	\$24,951	\$24,951
1758	NUTRITION ASSISTANT	\$32,203	\$32,203	\$32,203	\$32,203
2181	NUTRITIONIST	\$44,497	\$44,497	\$44,497	\$44,497
2263	NUTRITION ASSISTANT	\$32,203	\$0	\$0	\$0
2594	NUTRITIONIST	\$40,048	\$40,048	\$40,048	\$40,048
2912	BREASTFEEDING PEER COUNSELOR PT	\$9,821	\$9,821	\$9,821	\$9,821
2918	WIC PROGRAM COORDINATOR	\$45,389	\$45,389	\$45,389	\$45,389
2930	BREASTFEEDING PEER COUNSELOR	\$27,281	\$27,281	\$27,281	\$27.281

A annumb Number:	Description	2013 AMENDED BUDGET	2014 DEPARTMENT REQUEST	2014	2014
Account Number	Description	AMENDED BODGET	DEPARTMENT REQUEST	RECOMMENDED	ADOPTED
Department : A-4010 Budgetary Appropria)-206 - PUBLIC HEALTH - PH - AGENCY ADMIN Itions				
10.1011	REGULAR PAY	\$0	\$275,814	\$279,564	\$279,564
10.1013	LONGEVITY	\$0	\$9,000	\$9,000	\$9,000
Total: Personal Serv	ices	\$0	\$284,814	\$288,564	\$288,564
21.2105	AUTOMOTIVE EQUIP	\$0	\$53,774	\$0	\$0
Total: Equipment		\$0	\$53,774	\$0	\$0
40.4013	CONTRACT OTHER	\$0	\$2,500	\$2,500	\$2,500
41.4102	LODGING	\$0	\$375	\$375	\$375
41.4103	MEALS	\$0	\$430	\$430	\$430
41.4104	MILEAGE/TOLLS	\$0	\$200	\$200	\$200
41.4105	REGISTRATION FEES	\$0	\$340	\$340	\$340
41.4106	REPAIRS/MAINTENANCE	\$0	\$3,800	\$3,800	\$3,800
42.4203	OFFICE SUPPLIES	\$0	\$330	\$330	\$330
42.4204	POSTAGE	\$0	\$515	\$515	\$515
42.4205	PRINTING	\$0	\$970	\$970	\$970
42.4206	PUBLICATIONS	\$0	\$265	\$265	\$265
43.4301	SUPPLIES	\$0	\$330	\$330	\$330
43.4308	MIS CHARGEBACKS	\$0	\$7,526	\$7,526	\$7,526
44.4405	PHONE LAND LINES	\$0	\$390	\$390	\$390
46.4607	ANSWERING SERVICE	\$0	\$530	\$530	\$530
46.4643	EMPL SALARY/BENEFIT CHARGEBACK	\$0	\$104,097	\$104,097	\$106,185
47.4707	MAINTENANCE IN LIEU OF RENT	\$0	\$9,717	\$9,717	\$9,717
47.4708	INSURANCE	\$0	\$7,172	\$7,172	\$7,172
47.4710	DEPT MISC/OTHER	\$0	\$65	\$65	\$65
47.4732	BLDG/PROP ELECTRONIC MONITORING	\$0	\$30	\$30	\$30
47.4733	INDIRECT COST ALLOCATION	\$0	\$24,160	\$24,160	\$24,160
47.4767	NYS/US REGLTRY FEES/FINES/ASSESS	\$0	\$8,100	\$8,100	\$8,100
Total: Contract Servi		\$0	\$171,842	\$171,842	\$173,930
80.8001	FICA AND MEDICARE	\$0	\$21,788	\$22,075	\$22,075
80.8002	HLTH INSUR ACTIVE EMPLOYEE	\$0	\$94,330	\$93,616	\$91,364
80.8005	RETIREMENT	\$0	\$39,874	\$44,006	\$44,006
80.8006	WORKERS COMPENSATION	\$0	\$14,241	\$13,811	\$13,811
80.8007	DISABILITY	\$0	\$565	\$565	\$565
Total: Employee Ben	efits	\$0	\$170,798	\$174,073	\$171,821
	Total Budgetary Appropriations for A-4010-206	\$0	\$681,228	\$634,479	\$634,315
Budgetary Revenues					
R3401.R167	ST AID PUBLIC HEALTH - DEPARTMENTAL AID	\$0	\$(282,498)	\$(266,804)	\$(256,879
Total: State Aid		\$0	\$(282,498)	\$(266,804)	\$(256,879
	Total Budgetary Revenues for A-4010-206	\$0	\$(282,498)	\$(266,804)	\$(256,879
	COUNTY SHARE	\$0	\$398,730	\$367,675	\$377,436

Account Number	Description	2013 AMENDED BUDGET	2014 DEPARTMENT REQUEST	2014	2014 ADOPTED
Account Number	•	AMENDED BODGET	DEPARTMENT REQUEST	RECOMMENDED	ADOPTED
Department : A-4010 Budgetary Appropria	0-207 - PUBLIC HEALTH - PH - CORE PROGRAMS ations				
10.1011	REGULAR PAY	\$0	\$418,301	\$372,450	\$372,450
10.1013	LONGEVITY	\$0	\$6,600	\$6,600	\$6,600
Total: Personal Serv	ices	\$0	\$424,901	\$379,050	\$379,050
41.4106	REPAIRS/MAINTENANCE	\$0	\$7,600	\$7,600	\$7,600
42.4201	ADVERTISING	\$0	\$250	\$250	\$250
42.4203	OFFICE SUPPLIES	\$0	\$435	\$435	\$435
42.4204	POSTAGE	\$0	\$680	\$680	\$680
42.4205	PRINTING	\$0	\$1,280	\$1,280	\$1,280
42.4206	PUBLICATIONS	\$0	\$350	\$350	\$350
43.4301	SUPPLIES	\$0	\$435	\$435	\$435
43.4308	MIS CHARGEBACKS	\$0	\$6,418	\$6,418	\$6,418
44.4405	PHONE LAND LINES	\$0	\$520	\$520	\$520
45.4501	SPEC DEPT SUPPLY MISC/OTHER	\$0	\$500	\$500	\$500
45.4507	MEDICAL/CLINICAL	\$0	\$500	\$500	\$500
45.4509	PATIENT EDUCATNL MATERIAL	\$0	\$500	\$500	\$500
45.4543	FOOD	\$0	\$620	\$620	\$620
46.4603	EMPL UNIFORM ALLOWANCE	\$0	\$3,100	\$3,100	\$3,100
46.4607	ANSWERING SERVICE	\$0	\$700	\$700	\$700
46.4612	EMPL TRAINING	\$0	\$120	\$120	\$120
47.4707	MAINTENANCE IN LIEU OF RENT	\$0	\$4,524	\$4,524	\$4,524
47.4708	INSURANCE	\$0	\$3,511	\$3,511	\$3,511
47.4710	DEPT MISC/OTHER	\$0	\$85	\$85	\$85
47.4732	BLDG/PROP ELECTRONIC MONITORING	\$0	\$40	\$40	\$40
47.4733	INDIRECT COST ALLOCATION	\$0	\$31,890	\$31,890	\$31,890
47.4767	NYS/US REGLTRY FEES/FINES/ASSESS	\$0	\$147	\$147	\$147
47.4774	PUBLIC HEALTH EDUCATION	\$0	\$50	\$50	\$50
Total: Contract Servi	ices	\$0	\$64,255	\$64,255	\$64,255
80.8001	FICA AND MEDICARE	\$0	\$32,742	\$29,234	\$29,234
80.8002	HLTH INSUR ACTIVE EMPLOYEE	\$0	\$91,571	\$72,855	\$72,272
80.8005	RETIREMENT	\$0	\$59,920	\$57,805	\$57,805
80.8006	WORKERS COMPENSATION	\$0	\$21,400	\$20,754	\$20,754
80.8007	DISABILITY	\$0	\$904	\$904	\$904
Total: Employee Ben	efits	\$0	\$206,537	\$181,552	\$180,969
Budgetary Revenues	Total Budgetary Appropriations for A-4010-207	\$0	\$695,693	\$624,857	\$624,274
		**	¢(42.000)	+(42.000)	¢(42.000
R1610.R247	HOME NURSNG CHARGE - MISC FEE/REIMBURSMNT	\$0 \$0	\$(42,000)	\$(42,000)	\$(42,000
Total: Departmental R3401.R167	Revenue ST AID PUBLIC HEALTH - DEPARTMENTAL AID	\$0 \$0	\$(42,000) \$(288,496)	\$(42,000) #(202,254)	\$(42,000 \$(266,154
	STATE LODGE HEALTH - DEPARTMENTAL ATE	_⊅ ∪ \$0	\$(288,496)	\$(292,254) \$(303,354)	\$(266,154
Total: State Aid	Total Budgetary Revenues for A-4010-207	\$0 \$0	\$(330,496)	\$(292,254) \$(334,254)	\$(308,154
	COUNTY SHARE	\$0	\$365,197	\$290,603	\$316,120

Account Number	Description	2013 AMENDED BUDGET	2014 DEPARTMENT REQUEST	2014 RECOMMENDED	2014 ADOPTED
Department : A-4010	-33 - PUBLIC HEALTH - PH - CHHA				
Budgetary Appropria	tions				
10.1011	REGULAR PAY	\$2,153,554	\$1,608,061	\$1,631,011	\$1,631,011
10.1012	OVERTIME PAY	\$36,500	\$33,000	\$33,000	\$33,000
10.1013	LONGEVITY	\$46,000	\$30,300	\$30,300	\$30,300
10.1015	OTHER PAY	\$21,000	\$7,000	\$7,000	\$7,000
Total: Personal Servi	ces	\$2,257,054	\$1,678,361	\$1,701,311	\$1,701,311
21.2105	AUTOMOTIVE EQUIP	\$85,350	\$0	\$0	\$0
Total: Equipment		\$85,350	\$0	\$0	\$0
40.4002	ACCOUNT/AUDIT/ACTUARIAL SERVICES	\$26,500	\$19,500	\$19,500	\$19,500
40.4013	CONTRACT OTHER	\$41,292	\$0	\$0	\$0
40.4014	THERAPY	\$538,451	\$591,896	\$591,896	\$591,896
40.4024	PERSONAL CARE	\$0	\$550	\$550	\$550
40.4036	ADDICTION SERVICES	\$2,548	\$0	\$0	\$0
41.4102	LODGING	\$755	\$250	\$250	\$250
41.4103	MEALS	\$270	\$355	\$355	\$355
41.4104	MILEAGE/TOLLS	\$12,575	\$9,800	\$9,800	\$9,800
41.4105	REGISTRATION FEES	\$3,488	\$4,090	\$4,090	\$4,090
41.4106	REPAIRS/MAINTENANCE	\$32,677	\$20,355	\$20,355	\$20,355
42.4201	ADVERTISING	\$500	\$250	\$250	\$250
42.4203	OFFICE SUPPLIES	\$3,263	\$2,335	\$2,335	\$2,335
42.4204	POSTAGE	\$5,042	\$3,645	\$3,645	\$3,645
42.4205	PRINTING	\$8,248	\$6,880	\$6,880	\$6,880
42.4206	PUBLICATIONS	\$2,000	\$1,885	\$1,885	\$1,885
42.4207	FURNITURE	\$110	\$0	\$0	\$0
43.4301	SUPPLIES	\$3,200	\$2,335	\$2,335	\$2,335
43.4308	MIS CHARGEBACKS	\$82,939	\$83,404	\$83,404	\$83,404
43.4311	WEBINAR AND RELATED EXPENSES	\$228	\$500	\$500	\$500
44.4405	PHONE LAND LINES	\$3,650	\$2,790	\$2,790	\$2,790
45.4501	SPEC DEPT SUPPLY MISC/OTHER	\$1,960	\$500	\$500	\$500
45.4507	MEDICAL/CLINICAL	\$49,068	\$48,800	\$48,800	\$48,800
45.4509	PATIENT EDUCATNL MATERIAL	\$4,875	\$0	\$0	\$0
45.4541	SM EQUIP TOOLS APPLNCS, SM ELECT	\$1,499	\$0	\$0 \$0	\$0
45.4543	FOOD	\$650	\$0	\$0 \$0	\$0
46.4603	EMPL UNIFORM ALLOWANCE	\$17,970 \$17,970	\$18,710		\$18,710
46.4607	ANSWERING SERVICE	\$4,750	\$3,770	\$18,710	\$3,770
46.4608	EMPL TUITION REFUNDS	\$1,000	\$2,000	\$3,770	\$2,000
46.4609	SPECIAL SERV/OTHER	\$200		\$2,000	
			\$0 #0	\$0	\$0
46.4610	EMPL NOTARY/CERTIFICATION	\$0	\$0	\$0	\$0
46.4611	EMPL SAFETY/PHYSICAL EXAMS	\$0	\$0 #454	\$0 +151	\$0
46.4612	EMPL TRAINING	\$844	\$454	\$454	\$454
46.4613	JUDGEMENTS/CLAIMS	\$0	\$0	\$0	\$0
46.4643	EMPL SALARY/BENEFIT CHARGEBACK	\$104,097	\$0	\$106,185	\$0
47.4701	RENTALS	\$0	\$0	\$0	\$0
47.4703	DUES	\$3,124	\$3,192	\$3,192	\$3,192
47.4707	MAINTENANCE IN LIEU OF RENT	\$95,400	\$79,914	\$79,914	\$79,914
47.4708	INSURANCE	\$40,433	\$23,608	\$23,608	\$23,608
47.4710	DEPT MISC/OTHER	\$750	\$450	\$450	\$450
47.4717	BLDG/PROP/EQUIP REPAIRS&MAINTNCE	\$150	\$0	\$0	\$0
47.4732	BLDG/PROP ELECTRONIC MONITORING	\$276	\$206	\$206	\$206
47.4733	INDIRECT COST ALLOCATION	\$227,317	\$171,267	\$171,267	\$171,267
47.4767	NYS/US REGLTRY FEES/FINES/ASSESS	\$12,501	\$12,044	\$12,044	\$12,044

Account Number	Description	2013 AMENDED BUDGET	2014 DEPARTMENT REQUEST	2014 RECOMMENDED	2014 ADOPTED
Department : A-4010 Budgetary Appropria	0-33 - PUBLIC HEALTH - PH - CHHA ations				
47.4774	PUBLIC HEALTH EDUCATION	\$105	\$150	\$150	\$150
Total: Contract Servi	ices	\$1,334,705	\$1,115,885	\$1,222,070	\$1,115,885
80.8001	FICA AND MEDICARE	\$197,938	\$130,400	\$132,155	\$132,155
80.8002	HLTH INSUR ACTIVE EMPLOYEE	\$587,543	\$415,828	\$414,677	\$411,186
80.8004	HLTH INSUR OPT OUT	\$10,500	\$7,500	\$7,500	\$7,500
80.8005	RETIREMENT	\$358,662	\$237,590	\$259,450	\$259,450
80.8006	WORKERS COMPENSATION	\$123,251	\$84,854	\$82,291	\$82,291
80.8007	DISABILITY	\$4,284	\$3,955	\$3,955	\$3,955
80.8009	EMPL BENFTS OTHER	\$525	\$0	\$0	\$0
Total: Employee Ben	efits	\$1,282,703	\$880,127	\$900,028	\$896,537
	Total Budgetary Appropriations for A-4010-33	\$4,959,812	\$3,674,373	\$3,823,409	\$3,713,733
Budgetary Revenues					
R1610.R247	HOME NURSNG CHARGE - MISC FEE/REIMBURSMNT	\$(3,364,622)	\$(3,360,215)	\$(3,360,215)	\$(3,360,215)
R1689.R248	HEALTH DEPT INCOME - MISC LOCAL GRANTS	\$(5,417)	\$0	\$0	\$0
Total: Departmental	Revenue	\$(3,370,039)	\$(3,360,215)	\$(3,360,215)	\$(3,360,215)
R3401.R167	ST AID PUBLIC HEALTH - DEPARTMENTAL AID	\$(517,173)	\$0	\$0	\$0
Total: State Aid		\$(517,173)	\$0	\$0	\$0
R4401.R167	FED AID PUBLIC HEALTH - DEPARTMENTAL AID	\$(78,972)	\$0	\$0	\$0
Total: Federal Aid		\$(78,972)	\$0	\$0	\$0
	Total Budgetary Revenues for A-4010-33	\$(3,966,184)	\$(3,360,215)	\$(3,360,215)	\$(3,360,215)
	COUNTY SHARE	\$993,628	\$314,158	\$463,194	\$353,518

Account Number	Description	2013 AMENDED BUDGET	2014 DEPARTMENT REQUEST	2014 RECOMMENDED	2014 ADOPTED
	•	ANENDED BODGET	DEPARTMENT REQUEST	RECOMMENDED	ADOPTED
Department : A-401 Budgetary Appropri	0-34 - PUBLIC HEALTH - PH - LT HEALTH CARE ations				
10.1011	REGULAR PAY	\$339,446	\$584,690	\$593,440	\$593,440
10.1012	OVERTIME PAY	\$7,800	\$7,800	\$7,800	\$7,800
10.1013	LONGEVITY	\$4,000	\$6,300	\$6,300	\$6,300
10.1015	OTHER PAY	\$700	\$6,000	\$6,000	\$6,000
Total: Personal Serv	rices	\$351,946	\$604,790	\$613,540	\$613,540
40.4005	DIETICIAN/NUTRITIONIST SERVICES	\$0	\$800	\$800	\$800
40.4013	CONTRACT OTHER	\$68,250	\$70,625	\$70,625	\$70,625
40.4014	THERAPY	\$259,137	\$235,370	\$235,370	\$235,370
40.4024	PERSONAL CARE	\$782,375	\$714,000	\$714,000	\$714,000
41.4101	GASOLINE EXPENSE	\$0	\$0	\$0	\$0
41.4102	LODGING	\$200	\$200	\$200	\$200
41.4103	MEALS	\$45	\$45	\$45	\$45
41.4104	MILEAGE/TOLLS	\$4,200	\$4,000	\$4,000	\$4,000
41.4105	REGISTRATION FEES	\$1,500	\$1,000	\$1,000	\$1,000
41.4106	REPAIRS/MAINTENANCE	\$11,500	\$12,620	\$12,620	\$12,620
41.4109	CO FLEET CHARGEBACK	\$300	\$300	\$300	\$300
42.4203	OFFICE SUPPLIES	\$340	\$320	\$320	\$320
42.4204	POSTAGE	\$1,500	\$1,100	\$1,100	\$1,100
43.4301	SUPPLIES	\$150	\$140	\$140	\$140
43.4308	MIS CHARGEBACKS	\$19,844	\$23,515	\$23,515	\$23,515
44.4405	PHONE LAND LINES	\$1,250	\$1,300	\$1,300	\$1,300
45.4507	MEDICAL/CLINICAL	\$2,000	\$2,500	\$2,500	\$2,500
46.4603	EMPL UNIFORM ALLOWANCE	\$3,661	\$6,575	\$6,575	\$6,575
46.4608	EMPL TUITION REFUNDS	\$1,000	\$1,000	\$1,000	\$1,000
46.4612	EMPL TRAINING	\$640	\$700	\$700	\$700
47.4707	MAINTENANCE IN LIEU OF RENT	\$7,836	\$7,836	\$7,836	\$7,836
47.4708	INSURANCE	\$5,197	\$6,039	\$6,039	\$6,039
47.4733	INDIRECT COST ALLOCATION	\$58,919	\$58,919	\$58,919	\$58,919
47.4750	CLIENT ELECTONIC MONITORING	\$17,640	\$18,370	\$38,919 \$18,370	\$18,370
47.4767	NYS/US REGLTRY FEES/FINES/ASSESS	\$21,112	\$21,002	\$16,370 \$21,002	\$21,002
Total: Contract Serv		\$1,268,596	\$1,188,276	\$21,002 \$1,188,276	\$1,188,276
80.8001	FICA AND MEDICARE	\$38,225	\$46,884	\$1,188,276 \$47,554	\$47,554
80.8002	HLTH INSUR ACTIVE EMPLOYEE	\$178,808	\$172,203	\$171,617	\$170,174
80.8004	HLTH INSUR OPT OUT	\$0	\$1,500	\$1,500	\$1,500
80.8005	RETIREMENT	\$69,545	\$85,591	\$93,565	\$93,565
80.8006	WORKERS COMPENSATION	\$23,788	\$27,300	\$93,303 \$26,475	\$26,475
80.8007	DISABILITY	\$924	\$1,469	\$20,473 \$1,469	\$1,469
50.8007 Total: Emplovee Ber		\$311,290	\$1,409 \$334,947	\$1,469 \$342,180	\$340,737
iotai. Lilipioyee Bei	Total Budgetary Appropriations for A-4010-34	\$1,931,832	\$2,128,013	\$2,143,996	\$2,142,553
Budgetary Revenue	- · · · · · · · · · · · · · · · · · · ·	, , ,	17 - 47-	4=/= .5/555	, ,
R1610.R247	HOME NURSNG CHARGE - MISC FEE/REIMBURSMNT	\$(2,010,638)	\$(2,049,511)	\$(2,049,511)	\$(2,049,511
Total: Departmental	I Revenue	\$(2,010,638)	\$(2,049,511)	\$(2,049,511)	\$(2,049,511
	Total Budgetary Revenues for A-4010-34 COUNTY SHARE	\$(2,010,638) \$(78,806)	\$(2,049,511) \$78,502	\$(2,049,511) \$94,485	\$(2,049,511 \$93,042

Account Number	Description	2013 AMENDED BUDGET	2014 DEPARTMENT REQUEST	2014 RECOMMENDED	2014 ADOPTED
Department : A-4010 Budgetary Appropria	0-35 - PUBLIC HEALTH - PH - CHILD SAFETY ations				
41.4103	MEALS	\$0	\$50	\$50	\$50
41.4104	MILEAGE/TOLLS	\$0	\$100	\$100	\$100
41.4105	REGISTRATION FEES	\$0	\$0	\$0	\$0
41.4107	VOLUNTEER/CLIENT	\$0	\$120	\$120	\$120
41.4109	CO FLEET CHARGEBACK	\$0	\$0	\$0	\$0
42.4203	OFFICE SUPPLIES	\$244	\$200	\$200	\$200
42.4206	PUBLICATIONS	\$125	\$175	\$175	\$175
45.4501	SPEC DEPT SUPPLY MISC/OTHER	\$11,263	\$10,027	\$10,027	\$10,027
45.4509	PATIENT EDUCATNL MATERIAL	\$200	\$200	\$200	\$200
46.4609	SPECIAL SERV/OTHER	\$430	\$430	\$430	\$430
46.4610	EMPL NOTARY/CERTIFICATION	\$50	\$50	\$50	\$50
46.4612	EMPL TRAINING	\$0	\$0	\$0	\$0
47.4701	RENTALS	\$1,188	\$648	\$648	\$648
47.4733	INDIRECT COST ALLOCATION	\$1,942	\$1,942	\$1,942	\$1,942
Total: Contract Servi	ices	\$15,442	\$13,942	\$13,942	\$13,942
	Total Budgetary Appropriations for A-4010-35	\$15,442	\$13,942	\$13,942	\$13,942
Budgetary Revenues	•				
R3401.R167	ST AID PUBLIC HEALTH - DEPARTMENTAL AID	\$(13,500)	\$(12,000)	\$(12,000)	\$(12,000)
Total: State Aid		\$(13,500)	\$(12,000)	\$(12,000)	\$(12,000)
	Total Budgetary Revenues for A-4010-35	\$(13,500)	\$(12,000)	\$(12,000)	\$(12,000)
	COUNTY SHARE	\$1,942	\$1,942	\$1,942	\$1,942

Account Number	Description	2013 AMENDED BUDGET	2014 DEPARTMENT REQUEST	2014	2014
Account Number	Description	AMENDED BODGET	DEPARTMENT REQUEST	RECOMMENDED	ADOPTED
Department : A-4010 Budgetary Appropria)-36 - PUBLIC HEALTH - PH - HEALTHY BEGINNINGS tions				
10.1011	REGULAR PAY	\$189,912	\$189,912	\$194,412	\$194,412
10.1013	LONGEVITY	\$4,400	\$5,000	\$5,000	\$5,000
10.1015	OTHER PAY	\$3,000	\$3,000	\$3,000	\$3,000
Total: Personal Servi	ices	\$197,312	\$197,912	\$202,412	\$202,412
41.4102	LODGING	\$0	\$608	\$608	\$608
41.4103	MEALS	\$0	\$620	\$620	\$620
41.4104	MILEAGE/TOLLS	\$178	\$179	\$179	\$179
41.4105	REGISTRATION FEES	\$0	\$0	\$0	\$0
41.4109	CO FLEET CHARGEBACK	\$35,000	\$31,600	\$31,600	\$31,600
42.4203	OFFICE SUPPLIES	\$667	\$650	\$650	\$650
42.4204	POSTAGE	\$125	\$100	\$100	\$100
42.4205	PRINTING	\$2,118	\$2,618	\$2,618	\$2,618
43.4301	SUPPLIES	\$100	\$380	\$380	\$380
43.4308	MIS CHARGEBACKS	\$1,854	\$1,854	\$1,854	\$1,854
44.4405	PHONE LAND LINES	\$606	\$600	\$600	\$600
45.4501	SPEC DEPT SUPPLY MISC/OTHER	\$0	\$1,000	\$1,000	\$1,000
45.4507	MEDICAL/CLINICAL	\$300	\$0	\$0	\$0
45.4509	PATIENT EDUCATNL MATERIAL	\$480	\$500	\$500	\$500
47.4703	DUES	\$514	\$540	\$540	\$540
47.4707	MAINTENANCE IN LIEU OF RENT	\$7,761	\$7,761	\$7,761	\$7,761
47.4733	INDIRECT COST ALLOCATION	\$24,040	\$24,040	\$24,040	\$24,040
Total: Contract Servi	ces	\$73,743	\$73,050	\$73,050	\$73,050
30.8001	FICA AND MEDICARE	\$15,267	\$15,312	\$15,657	\$15,657
80.8002	HLTH INSUR ACTIVE EMPLOYEE	\$77,991	\$81,379	\$80,777	\$78,400
80.8004	HLTH INSUR OPT OUT	\$2,250	\$2,250	\$2,250	\$2,250
80.8005	RETIREMENT	\$27,462	\$27,708	\$30,868	\$30,868
80.8006	WORKERS COMPENSATION	\$9,519	\$9,896	\$9,597	\$9,597
30.8007	DISABILITY	\$504	\$678	\$678	\$678
Total: Employee Ben	efits	\$132,993	\$137,223	\$139,827	\$137,450
	Total Budgetary Appropriations for A-4010-36	\$404,048	\$408,185	\$415,289	\$412,912
Budgetary Revenues					
R1689.R301	HEALTH DEPT INCOME - SERV OTHR DEPTS/FUNDS	\$0	\$(8,300)	\$(8,300)	\$(8,300
R2705.R338	GIFT/DONATION - OTHER	\$0	\$0	\$0	\$0
Total: Departmental	Revenue	\$0	\$(8,300)	\$(8,300)	\$(8,300)
R3401.R167	ST AID PUBLIC HEALTH - DEPARTMENTAL AID	\$(258,051)	\$(260,212)	\$(260,212)	\$(260,212
Total: State Aid		\$(258,051)	\$(260,212)	\$(260,212)	\$(260,212
R4401.R167	FED AID PUBLIC HEALTH - DEPARTMENTAL AID	\$0	\$(113,598)	\$(113,598)	\$(113,598)
Total: Federal Aid		\$0	\$(113,598)	\$(113,598)	\$(113,598)
	Total Budgetary Revenues for A-4010-36 COUNTY SHARE	\$(258,051) \$145,997	\$(382,110) \$26,075	\$(382,110) \$33,179	\$(382,110) \$30,802

A	Paraututtas	2013 AMENDED BUDGET	2014	2014	2014
Account Number	Description	AMENDED BUDGET	DEPARTMENT REQUEST	RECOMMENDED	ADOPTED
Department : A-4010 Budgetary Appropria	0-37 - PUBLIC HEALTH - PH - COMM HEALTH WORK				
budgetury Appropria					
10.1011	REGULAR PAY	\$59,352	\$0	\$0	\$0
10.1013	LONGEVITY	\$1,000	\$0	\$0	\$0
10.1015	OTHER PAY	\$1,500	\$0	\$0	\$0
Total: Personal Servi	ces	\$61,852	\$0	\$0	\$0
41.4102	LODGING	\$2,050	\$0	\$0	\$0
41.4103	MEALS	\$600	\$0	\$0	\$0
41.4104	MILEAGE/TOLLS	\$65	\$0	\$0	\$0
41.4108	AUTO TRAVEL OTHER	\$240	\$0	\$0	\$0
41.4109	CO FLEET CHARGEBACK	\$18,500	\$0	\$0	\$0
42.4203	OFFICE SUPPLIES	\$63	\$0	\$0	\$0
42.4204	POSTAGE	\$75	\$0	\$0	\$0
42.4205	PRINTING	\$500	\$0	\$0	\$0
43.4301	SUPPLIES	\$30	\$0	\$0	\$0
43.4308	MIS CHARGEBACKS	\$778	\$0	\$0	\$0
44.4405	PHONE LAND LINES	\$170	\$0	\$0	\$0
45.4501	SPEC DEPT SUPPLY MISC/OTHER	\$500	\$0	\$0	\$0
45.4507	MEDICAL/CLINICAL	\$25	\$0	\$0	\$0
45.4509	PATIENT EDUCATNL MATERIAL	\$80	\$0	\$0	\$0
47.4733	INDIRECT COST ALLOCATION	\$6,324	\$0	\$0	\$0
Total: Contract Servi	ces	\$30,000	\$0	\$0	\$0
80.8001	FICA AND MEDICARE	\$4,732	\$0	\$0	\$0
80.8002	HLTH INSUR ACTIVE EMPLOYEE	\$37,165	\$0	\$0	\$0
80.8005	RETIREMENT	\$8,608	\$0	\$0	\$0
80.8006	WORKERS COMPENSATION	\$2,984	\$0	\$0	\$0
80.8007	DISABILITY	\$168	\$0	\$0	\$0
Total: Employee Bene	efits	\$53,657	\$0	\$0	\$0
	Total Budgetary Appropriations for A-4010-37	\$145,509	\$0	\$0	\$0
Budgetary Revenues					
R3401.R167	ST AID PUBLIC HEALTH - DEPARTMENTAL AID	\$(77,082)	\$0	\$0	\$0
Total: State Aid		\$(77,082)	\$0	\$0	\$0
R4401.R167	FED AID PUBLIC HEALTH - DEPARTMENTAL AID	\$(61,980)	\$0	\$0	\$0
Total: Federal Aid		\$(61,980)	\$0	\$0	\$0
	Total Budgetary Revenues for A-4010-37	\$(139,062)	\$0	\$0	\$0
	COUNTY SHARE	\$6,447	\$0	\$0	\$0

Account Number	Description	2013 AMENDED BUDGET	2014 DEPARTMENT REQUEST	2014 RECOMMENDED	2014 ADOPTED
	-44 - PUBLIC HEALTH - PH - RURAL HEALTH NETWORK			RECOMMENDED	ADOLLED
Budgetary Appropria					
10.1011	REGULAR PAY	\$34,709	\$38,566	\$39,316	\$39,316
Total: Personal Servi	ces	\$34,709	\$38,566	\$39,316	\$39,316
40.4001	AGENCIES	\$94,918	\$18,000	\$18,000	\$18,000
41.4101	GASOLINE EXPENSE	\$0	\$0	\$0	\$0
41.4102	LODGING	\$1,600	\$1,300	\$1,300	\$1,300
41.4103	MEALS	\$540	\$450	\$450	\$450
41.4104	MILEAGE/TOLLS	\$780	\$250	\$250	\$250
41.4105	REGISTRATION FEES	\$550	\$750	\$750	\$750
41.4108	AUTO TRAVEL OTHER	\$0	\$0	\$0	\$0
41.4109	CO FLEET CHARGEBACK	\$830	\$625	\$625	\$625
42.4203	OFFICE SUPPLIES	\$400	\$400	\$400	\$400
42.4204	POSTAGE	\$200	\$100	\$100	\$100
42.4205	PRINTING	\$800	\$0	\$0	\$0
42.4206	PUBLICATIONS	\$160	\$0	\$0	\$0
43.4301	SUPPLIES	\$750	\$460	\$460	\$460
43.4308	MIS CHARGEBACKS	\$596	\$596	\$596	\$596
44.4405	PHONE LAND LINES	\$200	\$200	\$200	\$200
45.4501	SPEC DEPT SUPPLY MISC/OTHER	\$11,500	\$10,000	\$10,000	\$10,000
45.4507	MEDICAL/CLINICAL	\$5,000	\$0	\$0	\$0
45.4509	PATIENT EDUCATNL MATERIAL	\$2,200	\$400	\$400	\$400
45.4510	CLEANING/FOOD PREP	\$0	\$0	\$0	\$0
45.4541	SM EQUIP TOOLS APPLNCS, SM ELECT	\$5,000	\$0	\$0	\$0
45.4543	FOOD	\$700	\$0	\$0	\$0
46.4609	SPECIAL SERV/OTHER	\$0	\$5,000	\$5,000	\$5,000
47.4701	RENTALS	\$3,098	\$1,500	\$1,500	\$1,500
47.4703	DUES	\$140	\$0	\$0	\$0
47.4707	MAINTENANCE IN LIEU OF RENT	\$0	\$1,246	\$1,246	\$1,246
47.4709	INTERPRETERS FEES	\$0	\$0	\$0	\$0
47.4729	SPECIAL PROJECTS	\$250	\$0	\$0	\$0
47.4733	INDIRECT COST ALLOCATION	\$13,866	\$13,866	\$13,866	\$13,866
47.4774	PUBLIC HEALTH EDUCATION	\$9,054	\$6,117	\$6,175	\$6,175
Total: Contract Service	ces	\$153,132	\$61,260	\$61,318	\$61,318
80.8001	FICA AND MEDICARE	\$2,655	\$2,950	\$3,008	\$3,008
80.8002	HLTH INSUR ACTIVE EMPLOYEE	\$17,739	\$18,650	\$18,488	\$18,070
80.8005	RETIREMENT	\$4,831	\$5,399	\$5,996	\$5,996
80.8006	WORKERS COMPENSATION	\$1,675	\$1,928	\$1,870	\$1,870
80.8007	DISABILITY	\$84	\$113	\$113	\$113
Total: Employee Bene	efits	\$26,984	\$29,040	\$29,475	\$29,057
Pudaetani Bevenues	Total Budgetary Appropriations for A-4010-44	\$214,825	\$128,866	\$130,109	\$129,691
Budgetary Revenues					
R2770.R338	MISC REVENUE - OTHER	\$(250)	\$0	\$0	\$0
Total: Departmental I		\$(250) *(200.655)	\$0	\$0	\$0
R3401.R167	ST AID PUBLIC HEALTH - DEPARTMENTAL AID	\$(200,655)	\$(115,000)	\$(115,000)	\$(115,000
Total: State Aid	Total Budgatana Barrana fan A. 1919, 11	\$(200,655) \$(200,005)	\$(115,000) #(115,000)	\$(115,000)	\$(115,000
	Total Budgetary Revenues for A-4010-44	\$(200,905)	\$(115,000)	\$(115,000)	\$(115,000

Account Number	Description	2013 AMENDED BUDGET	2014 DEPARTMENT REQUEST	2014 RECOMMENDED	2014 ADOPTED
Department : A-4046 Budgetary Appropria	5 - PHYSICALLY HANDICAPPED CHILDREN tions				
40.4017	MEDICAL	\$5,500	\$5,500	\$5,500	\$5,500
42.4203	OFFICE SUPPLIES	\$200	\$100	\$100	\$100
42.4204	POSTAGE	\$60	\$60	\$60	\$60
47.4707	MAINTENANCE IN LIEU OF RENT	\$1,235	\$1,235	\$1,235	\$1,235
47.4733	INDIRECT COST ALLOCATION	\$4,113	\$4,113	\$4,113	\$4,113
47.4742	MEDICAL - DENTAL	\$5,330	\$12,000	\$12,000	\$12,000
Total: Contract Servi	ces	\$16,438	\$23,008	\$23,008	\$23,008
Budgetary Revenues	Total Budgetary Appropriations for A-4046	\$16,438	\$23,008	\$23,008	\$23,008
R3446.R167	ST AID HANDCP CHILD - DEPARTMENTAL AID	\$(2,665)	\$(6,000)	\$(6,000)	\$(6,000)
Total: State Aid		\$(2,665)	\$(6,000)	\$(6,000)	\$(6,000)
R4401.R140	FED AID PUBLIC HEALTH - CHILDRN W/SPEC CARE NEEDS	\$(2,451)	\$(1,305)	\$(1,305)	\$(1,305)
Total: Federal Aid		\$(2,451)	\$(1,305)	\$(1,305)	\$(1,305)
	Total Budgetary Revenues for A-4046 COUNTY SHARE	\$(5,116) \$11,322	\$(7,305) \$15,703	\$(7,305) \$15,703	\$(7,305) \$15,703

Account Number	Description	2013 AMENDED BUDGET	2014 DEPARTMENT REQUEST	2014 RECOMMENDED	2014 ADOPTEI
) - DIAGNOSTIC AND TREATMENT		•	RECOMMENDED	
Budgetary Appropria					
10.1011	REGULAR PAY	\$243,056	\$240,137	\$243,887	\$243,88
10.1012	OVERTIME PAY	\$1,400	\$2,500	\$2,500	\$2,50
10.1013	LONGEVITY	\$6,600	\$7,100	\$7,100	\$7,1
10.1015	OTHER PAY	\$12,600	\$9,000	\$9,000	\$9,0
Total: Personal Servi	ces	\$263,656	\$258,737	\$262,487	\$262,4
40.4013	CONTRACT OTHER	\$0	\$0	\$0	
10.4017	MEDICAL	\$4,800	\$4,800	\$4,800	\$4,8
41.4102	LODGING	\$0	\$445	\$445	\$4
41.4103	MEALS	\$20	\$310	\$310	\$3
41.4104	MILEAGE/TOLLS	\$999	\$500	\$500	\$5
41.4105	REGISTRATION FEES	\$0	\$375	\$375	\$3
41.4107	VOLUNTEER/CLIENT	\$0	\$0	\$0	9
41.4108	AUTO TRAVEL OTHER	\$0	\$450	\$450	\$4
41.4109	CO FLEET CHARGEBACK	\$3,334	\$1,200	\$1,200	\$1,2
42.4203	OFFICE SUPPLIES	\$748	\$800	\$800	\$8
42.4204	POSTAGE	\$1,837	\$1,800	\$1,800	\$1,8
12.4205	PRINTING	\$887	\$652	\$652	\$6
12.4206	PUBLICATIONS	\$0	\$700	\$700	\$7
13.4301	SUPPLIES	\$1,036	\$1,500	\$1,500	\$1,5
13.4308	MIS CHARGEBACKS	\$8,576	\$8,634	\$8,634	\$8,6
14.4405	PHONE LAND LINES	\$785	\$1,000	\$1,000	\$1,0
14.4406	WIRELESS COMMUNICATIONS	\$920	\$620	\$620	\$6
45.4501	SPEC DEPT SUPPLY MISC/OTHER	\$4,400	\$6,500	\$6,500	\$6,5
45.4507	MEDICAL/CLINICAL	\$90,000	\$91,000	\$91,000	\$91,0
45.4509	PATIENT EDUCATNL MATERIAL	\$1,319	\$700	\$700	\$7
45.4541	SM EQUIP TOOLS APPLNCS, SM ELECT	\$5,600	\$0	\$0	
45.4543	FOOD	\$53	\$0	\$0	
46.4603	EMPL UNIFORM ALLOWANCE	\$2,325	\$2,325	\$2,325	\$2,3
46.4607	ANSWERING SERVICE	\$1,190	\$1,185	\$1,185	\$1,1
47.4702	EQUIP SERVICE/REPAIRS	\$100	\$100	\$100	\$10
47.4707	MAINTENANCE IN LIEU OF RENT	\$14,806	\$14,806	\$14,806	\$14,8
17.4708	INSURANCE	\$1,019	\$1,830	\$1,830	\$1,8
17.4710	DEPT MISC/OTHER	\$400	\$380	\$380	\$3
17.4733	INDIRECT COST ALLOCATION	\$59,925	\$59,925	\$59,925	\$59,9
17.4740	MEDICAL - OUTPATIENT SERVICES	\$3,100	\$3,100	\$3,100	\$3,1
17.4752	MISC PROGRAM EXP	\$9,550	\$9,000	\$9,000	\$9,0
17.4767	NYS/US REGLTRY FEES/FINES/ASSESS	\$200	\$0	\$0	4-7-
47.4774	PUBLIC HEALTH EDUCATION	\$24,367	\$29,900	\$29,900	\$29,9
17.4777	RABIES RELATED EXPENSES	\$10,150	\$8,400	\$8,400	\$8,4
Total: Contract Servi		\$252,446	\$252,937	\$252,937	\$252,9
30.8001	FICA AND MEDICARE	\$20,172	\$20,086	\$20,373	\$20,3
30.8002	HLTH INSUR ACTIVE EMPLOYEE	\$61,344	\$63,246	\$63,084	\$62,2
30.8004	HLTH INSUR OPT OUT	\$0	\$1,500	\$1,500	\$1,5
30.8005	RETIREMENT	\$36,881	\$36,549	\$40,029	\$40,0
30.8006	WORKERS COMPENSATION	\$12,671	\$13,053	\$12,659	\$12,6
30.8007	DISABILITY	\$420	\$565	\$565	\$5
Total: Employee Ben		\$131,488	\$134,999	\$138,210	\$137,4
	Total Budgetary Appropriations for A-4050	\$647,590	\$646,673	\$653,634	\$652,8

Account Number	Description	2013 AMENDED BUDGET	2014 DEPARTMENT REQUEST	2014 RECOMMENDED	2014 ADOPTED
Department : A-4050 Budgetary Revenues	- DIAGNOSTIC AND TREATMENT				
R1610.R247	HOME NURSNG CHARGE - MISC FEE/REIMBURSMNT	\$(25,000)	\$(25,000)	\$(25,000)	\$(25,000)
R2280.R247	HEALTH SERV OTHR GOV - MISC FEE/REIMBURSMNT	\$(85,000)	\$(85,000)	\$(85,000)	\$(85,000)
Total: Departmental Revenue		\$(110,000)	\$(110,000)	\$(110,000)	\$(110,000)
R3401.R167	ST AID PUBLIC HEALTH - DEPARTMENTAL AID	\$(132,670)	\$(134,158)	\$(137,638)	\$(249,611)
R3401.R171	ST AID PUBLIC HEALTH - DIAGNOSTIC/TREATMNT	\$(57,968)	\$(58,069)	\$(58,069)	\$(58,069)
Total: State Aid		\$(190,638)	\$(192,227)	\$(195,707)	\$(307,680)
R4401.R167	FED AID PUBLIC HEALTH - DEPARTMENTAL AID	\$(103,686)	\$(96,874)	\$(96,874)	\$(96,874)
R4401.R233	FED AID PUBLIC HEALTH - LEAD	\$(9,154)	\$(9,068)	\$(9,068)	\$(9,068)
Total: Federal Aid		\$(112,840)	\$(105,942)	\$(105,942)	\$(105,942)
	Total Budgetary Revenues for A-4050	\$(413,478)	\$(408,169)	\$(411,649)	\$(523,622)
	COUNTY SHARE	\$234,112	\$238,504	\$241,985	\$129,223

		2013	2014	2014	2014
Account Number	Description	AMENDED BUDGET	DEPARTMENT REQUEST	RECOMMENDED	ADOPTED
Department : A-4059 Budgetary Appropria) - EARLY CARE/INTERVENTION CHILDREN tions				
10.1011	REGULAR PAY	\$209,620	\$225,848	\$204,045	\$204,045
10.1012	OVERTIME PAY	\$13	\$0	\$0	\$0
10.1013	LONGEVITY	\$5,700	\$5,200	\$6,200	\$6,200
Total: Personal Services		\$215,333	\$231,048	\$210,245	\$210,245
40.4001	AGENCIES	\$0	\$0	\$0	\$0
40.4012	EARLY INTERVENTION	\$454,439	\$911,137	\$760,183	\$760,183
40.4016	PRESCHOOL	\$4,095,509	\$3,949,228	\$3,654,860	\$3,654,860
40.4021	TRANSPORTATION	\$886,874	\$1,101,890	\$1,101,890	\$1,089,470
41.4104	MILEAGE/TOLLS	\$50	\$450	\$450	\$450
41.4107	VOLUNTEER/CLIENT	\$12,900	\$13,000	\$11,000	\$11,000
41.4108	AUTO TRAVEL OTHER	\$51	\$0	\$0	\$0
41.4109	CO FLEET CHARGEBACK	\$5,000	\$6,000	\$3,000	\$3,000
42.4203	OFFICE SUPPLIES	\$500	\$500	\$500	\$500
42.4204	POSTAGE	\$1,584	\$1,520	\$1,520	\$1,520
42.4205	PRINTING	\$734	\$734	\$734	\$734
43.4308	MIS CHARGEBACKS	\$37,868	\$27,044	\$27,044	\$27,044
44.4405	PHONE LAND LINES	\$1,450	\$800	\$800	\$800
45.4541	SM EQUIP TOOLS APPLNCS, SM ELECT	\$16	\$0	\$0	\$0
47.4707	MAINTENANCE IN LIEU OF RENT	\$5,689	\$5,689	\$5,689	\$5,689
47.4733	INDIRECT COST ALLOCATION	\$65,423	\$65,423	\$65,423	\$65,423
Total: Contract Services		\$5,568,087	\$6,083,415	\$5,633,093	\$5,620,673
80.8001	FICA AND MEDICARE	\$15,766	\$17,675	\$16,084	\$16,084
80.8002	HLTH INSUR ACTIVE EMPLOYEE	\$86,674	\$98,543	\$79,291	\$76,914
80.8005	RETIREMENT	\$28,685	\$32,347	\$32,062	\$32,062
80.8006	WORKERS COMPENSATION	\$9,943	\$11,552	\$11,203	\$11,203
80.8007	DISABILITY	\$420	\$678	\$678	\$678
Total: Employee Ben	efits	\$141,488	\$160,795	\$139,318	\$136,941
Budgetary Revenues	Total Budgetary Appropriations for A-4059	\$5,924,908	\$6,475,258	\$5,982,656	\$5,967,859
R1621.R183	EARLY INTERVENTN - EARLY CARE	\$(498,177)	\$(157,220)	\$(157,220)	\$(226,112
R2280.R247	HEALTH SERV OTHR GOV - MISC FEE/REIMBURSMNT	\$0	\$0	\$0	\$0
R2701.R338	REFND PRIOR YR EXPNSE - OTHER	\$0	\$0	\$0	\$0
Total: Departmental Revenue		\$(498,177)	\$(157,220)	\$(157,220)	\$(226,112
R3277.R183	ST AID EDUCATN HANDCP CHLD - EARLY CARE	\$(2,459,104)	\$(2,821,673)	\$(2,697,735)	\$(2,697,735
R3277.R339	ST AID EDUCATN HANDCP CHLD - EARLY CARE ADMIN	\$(15,000)	\$(15,000)	\$(15,000)	\$(15,000
R3401.R163	ST AID PUBLIC HEALTH - DAY CARE	\$0	\$(3,969)	\$(3,969)	\$(3,969
R3449.R167	ST AID EARLY INTERVENTN - DEPARTMENTAL AID	\$(349,114)	\$(446,457)	\$(368,601)	\$(368,601
Total: State Aid R4401.R215	FED AID PUBLIC HEALTH - EI & CSHCN ADMIN	\$(2,823,218) *(E4,665)	\$(3,287,099) *(54,603)	\$(3,085,305)	\$(3,085,305
	I LD AID PUBLIC HEALTH - EL & CONCIN ADMIN	\$(54,665)	\$(54,603)	\$(54,603)	\$(54,603
Total: Federal Aid	Total Budgetary Revenues for A-4059	\$(54,665) \$(3,376,060)	\$(54,603) \$(3,498,922)	\$(54,603) #(3,307,138)	\$(54,603) \$(3,366,020)
	Total Budgetary Revenues for A-4059 COUNTY SHARE	\$(3,376,060) \$2,548,848	\$(3,498,922) \$2,976,336	\$(3,297,128) \$2,685,528	\$(3,366,020 \$2,601,839

Account Number	Description	2013 AMENDED BUDGET	2014 DEPARTMENT REQUEST	2014 RECOMMENDED	2014 ADOPTED
Department : A-4082			•	RECOMMENDED	
Budgetary Appropria					
10.1011	REGULAR PAY	\$269,346	\$353,078	\$359,078	\$359,078
10.1012	OVERTIME PAY	\$0	\$0	\$0	\$0
10.1013	LONGEVITY	\$6,200	\$5,500	\$5,500	\$5,500
10.1015	OTHER PAY	\$1,500	\$0	\$0	\$0
Total: Personal Servi	ices	\$277,046	\$358,578	\$364,578	\$364,578
41.4101	GASOLINE EXPENSE	\$47	\$0	\$0	\$0
41.4102	LODGING	\$3,015	\$7,500	\$1,800	\$1,800
41.4103	MEALS	\$905	\$2,905	\$750	\$750
41.4104	MILEAGE/TOLLS	\$4,005	\$4,000	\$2,500	\$2,500
41.4105	REGISTRATION FEES	\$580	\$3,390	\$1,000	\$1,000
41.4108	AUTO TRAVEL OTHER	\$540	\$2,540	\$750	\$750
41.4109	CO FLEET CHARGEBACK	\$600	\$620	\$620	\$620
42.4201	ADVERTISING	\$750	\$550	\$550	\$550
42.4203	OFFICE SUPPLIES	\$2,700	\$1,600	\$1,600	\$1,600
42.4204	POSTAGE	\$940	\$540	\$540	\$540
42.4205	PRINTING	\$2,318	\$2,118	\$2,118	\$2,118
42.4206	PUBLICATIONS	\$10	\$0	\$0	\$0
42.4207	FURNITURE	\$5,165	\$0	\$0	\$0
43.4308	MIS CHARGEBACKS	\$1,854	\$2,152	\$2,152	\$2,152
43.4311	WEBINAR AND RELATED EXPENSES	\$20	\$0	\$0	\$0
44.4405	PHONE LAND LINES	\$1,200	\$1,100	\$1,100	\$1,100
44.4406	WIRELESS COMMUNICATIONS	\$642	\$663	\$663	\$663
45.4501	SPEC DEPT SUPPLY MISC/OTHER	\$14,933	\$7,000	\$20,535	\$20,535
45.4503	RECREATION	\$13,000	\$0	\$0	\$0
45.4507	MEDICAL/CLINICAL	\$6,300	\$1,300	\$1,300	\$1,300
45.4509	PATIENT EDUCATNL MATERIAL	\$16,000	\$7,000	\$7,000	\$7,000
45.4541	SM EQUIP TOOLS APPLNCS, SM ELECT	\$2,441	\$2,000	\$2,000	\$2,000
47.4703	DUES	\$175	\$175	\$175	\$175
47.4707	MAINTENANCE IN LIEU OF RENT	\$25,286	\$22,485	\$22,485	\$22,485
47.4729	SPECIAL PROJECTS	\$500	\$490	\$490	\$490
47.4733	INDIRECT COST ALLOCATION	\$33,520	\$33,520	\$33,520	\$33,520
47.4774	PUBLIC HEALTH EDUCATION	\$2,500	\$2,500	\$2,500	\$2,500
Total: Contract Servi		\$139,946	\$106,148	\$106,148	\$106,148
80.8001	FICA AND MEDICARE	\$24,461	\$27,431	\$27,890	\$27,890
80.8002	HLTH INSUR ACTIVE EMPLOYEE	\$120,160	\$172,926	\$171,515	\$167,664
80.8004	HLTH INSUR OPT OUT	\$1,500	\$0	\$0	\$0
80.8005	RETIREMENT	\$44,296	\$50,201	\$55,598	\$55,598
80.8006	WORKERS COMPENSATION	\$15,354	\$17,929	\$17,387	\$17,387
80.8007	DISABILITY	\$924	\$1,243	\$1,243	\$1,243
Total: Employee Ben		\$206,695	\$269,730	\$273,633	\$269,782
Total. Employee Ben	Total Budgetary Appropriations for A-4082	\$623,687	\$734,456	\$744,359	\$740,508
Budgetary Revenues		Ţ / /	T 1/1	7, 4-4,000	ţ: :2 ,300
R3450.R167	ST AID OTHR PUBLIC HEALTH - DEPARTMENTAL AID	\$(94,967)	\$(112,851)	\$(114,293)	\$(114,293)
Total: State Aid		\$(94,967)	\$(112,851)	\$(114,293)	\$(114,293)
R4482.R167	FED AID WIC PROGRM - DEPARTMENTAL AID	\$(494,891)	\$(588,085)	\$(595,601)	\$(595,601)
Total: Federal Aid		\$(494,891)	\$(588,085)	\$(595,601)	\$(595,601)
	Total Budgetary Revenues for A-4082	\$(589,858)	\$(700,936)	\$(709,894)	\$(709,894)
	COUNTY SHARE	\$33,829	\$33,520	\$34,465	\$30,614

Mission Statement

The mission of the Sullivan County Department of Community Services is to ensure that Sullivan County residents who are developmentally disabled, mentally ill, or chemically dependent receive services to facilitate their recovery or improve the quality of their lives.

	2013 Amended	2014 Adopted
Budgetary Appropriations		
Personal Services	\$2,912,048	\$2,867,608
Equipment	\$51,210	\$16,480
Contract Services	\$4,711,260	\$4,586,277
Employee Benefits	\$1,653,139	\$1,681,874
Total Budgetary Appropriations	\$9,327,657	\$9,152,239
Budgetary Revenues		
Departmental Revenue	\$3,950,492	\$3,836,920
State Aid	\$3,473,291	\$3,431,946
Federal Aid	\$300,000	\$300,000
Total Budgetary Revenues	\$7,723,783	\$7,568,866
County Share	\$1,603,874	\$1,583,373
Positions	65	65

A-4220 ADDICTION CONTROL

	2013 Amended	2014 Adopted
Budgetary Appropriations		
Personal Services	\$404,582	\$401,711
Equipment	\$0	\$0
Contract Services	\$130,725	\$123,209
Employee Benefits	\$232,778	\$244,013
Total Budgetary Appropriations	\$768,085	\$768,933
Budgetary Revenues		
Departmental Revenue	\$463,380	\$459,077
State Aid	\$256,932	\$256,932
Federal Aid	\$0	\$0
Total Budgetary Revenues	\$720,312	\$716,009
County Share	\$47,773	\$52,924
Positions	10	10

A-4230 ADDICTION CONTRACT SERV

<u>-</u>	2013 Amended	2014 Adopted
Budgetary Appropriations		
Contract Services	\$77,960	\$77,960
Total Budgetary Appropriations	\$77,960	\$77,960
Budgetary Revenues	^== 000	277 000
State Aid	\$77,960	\$77,960
Total Budgetary Revenues	\$77,960	\$77,960
County Share	\$0	\$0

A-4250 ALCOHOL ADDICTN(DDP) CONTROL

<u> </u>	2013 Amended	2014 Adopted
Budgetary Appropriations		
Personal Services	\$12,700	\$12,700
Equipment	\$0	\$0
Contract Services	\$13,743	\$12,294
Employee Benefits	\$3,352	\$3,524
Total Budgetary Appropriations	\$29,795	\$28,518
Budgetary Revenues		
Departmental Revenue	\$31,500	\$26,000
State Aid	\$0	\$0
Total Budgetary Revenues	\$31,500	\$26,000
County Share	\$(1,705)	\$2,518
Positions	2	2

A-4310 COMMUNITY SERVICES ADMINISTRATIO

	2013 Amended	2014 Adopted
Budgetary Appropriations		
Personal Services	\$546,461	\$549,491
Equipment	\$0	\$0
Contract Services	\$877,700	\$861,234
Employee Benefits	\$374,096	\$370,867
Total Budgetary Appropriations	\$1,798,257	\$1,781,592
Budgetary Revenues		
Departmental Revenue	\$1,350	\$300
State Aid	\$138,766	\$108,671
Federal Aid	\$300,000	\$300,000
Total Budgetary Revenues	\$440,116	\$408,971
County Share	\$1,358,141	\$1,372,621
Positions	15	15

A-4320-40 CS - MENTAL HEALTH CLINIC

	2013 Amended	2014 Adopted
Budgetary Appropriations		
Personal Services	\$855,183	\$788,763
Equipment	\$0	\$0
Contract Services	\$735,169	\$761,665
Employee Benefits	\$442,897	\$434,008
Total Budgetary Appropriations	\$2,033,249	\$1,984,436
Budgetary Revenues		
Departmental Revenue	\$1,989,714	\$2,064,714
State Aid	\$129,248	\$129,248
Federal Aid	\$0	\$0
Total Budgetary Revenues	\$2,118,962	\$2,193,962
County Share	\$(85,713)	\$(209,526)
Positions	16	16

A-4320-41 CS - TREATMENT REACHING YOUTH

	2013 Amended	2014 Adopted
Budgetary Appropriations		
Personal Services	\$148,302	\$150,852
Contract Services	\$24,400	\$25,723
Employee Benefits	\$77,289	\$90,591
Total Budgetary Appropriations	\$249,991	\$267,166
Budgetary Revenues		
Departmental Revenue	\$234,303	\$234,303
State Aid	\$0	\$0
Total Budgetary Revenues	\$234,303	\$234,303
County Share	\$15,688	\$32,863
Positions	3	3

A-4320-42 CS - CASE MANAGEMENT

_	2013 Amended	2014 Adopted
Budgetary Appropriations		
Personal Services	\$611,361	\$616,676
Equipment	\$51,210	\$16,480
Contract Services	\$128,259	\$125,503
Employee Benefits	\$338,064	\$357,850
Total Budgetary Appropriations	\$1,128,894	\$1,116,509
Budgetary Revenues		
Departmental Revenue	\$480,000	\$480,000
State Aid	\$361,639	\$361,639
Total Budgetary Revenues	\$841,639	\$841,639
County Share	\$287,255	\$274,870
Positions	13	13

A-4320-43 CS - MH CONTIN DAY/PSYCH TREAT

	2013 Amended	2014 Adopted
Budgetary Appropriations		
Personal Services	\$333,459	\$347,415
Equipment	\$0	\$0
Contract Services	\$174,478	\$49,863
Employee Benefits	\$184,663	\$181,021
Total Budgetary Appropriations	\$692,600	\$578,299
Budgetary Revenues		
Departmental Revenue	\$750,245	\$572,526
State Aid	\$15,000	\$3,750
Total Budgetary Revenues	\$765,245	\$576,276
County Share	\$(72,645)	\$2,023
Positions	6	6

A-4322 MENTAL HEALTH CONTRACT SERVICES

	2013 Amended	2014 Adopted
Budgetary Appropriations Contract Services	\$2,548,826	\$2,548,826
Total Budgetary Appropriations	\$2,548,826	\$2,548,826
Budgetary Revenues		
Departmental Revenue	\$0	\$0
State Aid	\$2,493,746	\$2,493,746
Total Budgetary Revenues	\$2,493,746	\$2,493,746
County Share	\$55,080	\$55,080

A4220-4322 Department of Community Services

The Sullivan County Department of Community Services aims to achieve its mission by monitoring and providing technical assistance to behavior health services providers who are licensed and registered by the Office of Mental Health, the Office of Alcoholism and Substance Abuse Services, and the Office of Mental Retardation and Developmental Disabilities. The Department also provides mental health and chemical dependency services and planning locally for the provision of services to persons who are developmentally disabled, chemically dependent, or mentally ill, and by collaborating with families and other service providers who are licensed and regulated by the Office of Mental Health, the Office of Mental Retardation and Developmental Disabilities, and the Office of Alcoholism and Substance Abuse Services. The Department and Board will promote the inclusion, independence, participation, and personal choice of individuals with disabilities of all ages in all environments through the development and enhancement of culturally sensitive and responsive services and supports, technical assistance, interdisciplinary training, exemplary service models, dissemination of information, and advocacy for the legal and civil rights of individuals with disabilities. The Department of Community Services ensures that no one, regardless of ability to pay, race, creed, color, religion, ethnicity, gender, sexual orientation or place of origin, will be denied services for which they otherwise qualify.

The Department receives outside funding from the State, as well as through billing for its services (Medicare, Medicaid, third party insurance, and self-pay). Functions of the Local Government Unit (LGU) are mandated, as well as the Director position. Regulatory review, coordination of services, and planning activities are all LGU functions. The County must ensure that individuals have access to services, but does not have to provide those services directly.

Program Areas and Services

OASAS Chemical Dependency

Actual County Cost of Program/Activity 2012: \$136,755

Service Provided by Program: Provides evaluations for Sullivan County Family Court, Legal Aid Bureau, local Town, Village, County Courts, Probation, Parole, Family Services, local schools, & self-referred clients; coordinates alcohol/drug abuse treatment with Mental Health & Forensic services; specializes in group counseling for clients affected by alcoholism/drug addiction; specialized groups provided for clients with the dual diagnosis of mental illness & chemical abuse; SCADAS provides comprehensive drug/alcohol evaluations, referrals, treatment, & aftercare planning as requested by individuals, legal(s), medical, families, etc.

<u>Population Served by Program:</u> Youth and adults suffering with/or in recovery from addiction (ages 11 and up).

Drinking Driving Program

Actual County Cost of Program/Activity 2012: (\$2,656)

<u>Service Provided by Program</u>: NY State DMV sanctioned educational experience for those motorists who have been convicted of a DWI or a DWAI. Individuals are mandated to attend 7-3 hour classroom session of drinking/drugging/driving education.

<u>Population Served by Program</u>: Adults who have obtained a DWI/DWAI and are required by The Department of Motor Vehicles or Court ordered to attend classes.

Administration/Local Government Unit

Actual County Cost of Program/Activity 2012: \$653,719

Service Provided by Program: Dues to NYS Conference of Local Mental Health Directors; regulatory review, state agency policy and regulatory coordination, legislative lobbying, DOH managed care, behavioral health organization development, state-wide and county planning process development and implementation; behavioral health information clearinghouse; coordinating and drafting of the Mental Hygiene Plan annually; oversight of various agencies that receive state funding through the County Local Government Unit for alcohol and substance abuse prevention, advocacy, peer advocate services, mental health services, etc.; monitoring of providers for compliance with program delivery and fiscal viability; numerous task forces, committees, and coalitions throughout Sullivan County and Orange County; assists individuals to access services when experiencing obstacles, aides in collaboration and coordination of services between agencies, acts as a liaison between state agencies and local provider/agencies; monitors for and researches grant opportunities to enhance and/or develop needed services in our community. provide Quality Assurance through ongoing Continuous Quality Improvement Initiative which coordinates ongoing trainings for staff, employee empowerment, enhanced communication between departments, data informed practice, recovery oriented services, client safety and satisfaction, and staff safety and satisfaction; provides support and governance for all Corporate Compliance activities of the Department

Population Served by Program: All Sullivan County Residents

SC Mental Health Clinic, Jail, Forensic & SA

Actual County Cost of Program/Activity 2012: (\$300,199)

Service Provided by Program: Develop and deliver high quality treatment services whereby people with a variety of mental disturbances reduce their need for hospital and institutional care, attain a positive self-image, contribute to their community, and develop coping skills sufficient for a happy and healthy life through Individual Psychotherapy, Family Counseling, Group Therapy, Medication Therapy, Psychiatric Evaluations, Consultation & Education, Psychological Testing, Forensics Evaluations (Court ordered); Sullivan County Department of Community Services Mental Health clinicians work closely with the staff of New York State Parole, Sullivan County Probation, Sullivan County Drug Court, Sullivan County Court, Local, Town, & Municipal Courts, Sullivan County Family Court, and, the Sullivan County Jail, with an emphasis on care coordination, communication, and community safety; Adult Criminal Court Evaluations; Family Court Evaluations

Population Served by Program: All Sullivan County residents

Clinical Satellite Outreach to Schools (Treatment Reaching Youth, TRY)

Actual County Cost of Program/Activity 2012: (\$9,958)

<u>Service Provided by Program</u>: Allows access to services for children and families who have financial and transportation issues which would prevent them from seeking MH services

Population Served by Program: All school aged children & adolescents between the ages of 5 & 18

Case Management

Actual County Cost of Program/Activity 2012: \$192,334

Service Provided by Program: Intensive Case Management and Supportive Case Management (both Children & Adult); Adult Single Point Of Access (SPOA); SPOA Children & Youth; CSS Evaluation; Support Services (Alt Crisis), Intensive Case Management Adult, Transition Management, Non-Medicaid Care Coordination, & CCSI

Population Served by Program: Severely and Persistently Mental III Adults & Children

Continuing Day Treatment and Transportation

Actual County Cost of Program/Activity 2012: \$277,491

<u>Service Provided by Program</u>: Bus transport; day program offering a wide array of psychiatric and rehabilitation services for SPMI (Severely and Persistently Mentally III) clients

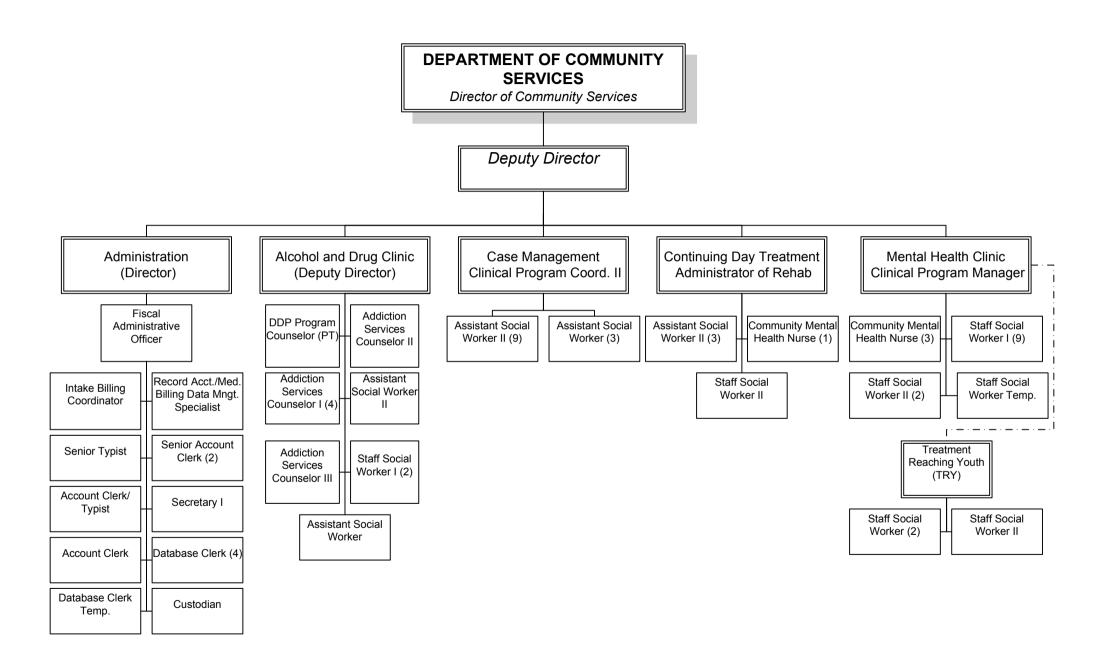
<u>Population Served by Program</u>: Adults with a Sever and Persistent Mental illness (18 years of age and above)

Contracted Services

Actual County Cost of Program/Activity 2012: \$81,000

<u>Service Provided by Program</u>: Dispenses Service dollars to CCSI participants to remain in the community; provide support to administrators, teachers, Committee on Special Education members, Committee on Preschool Special Education members; the Partnership of Professionals & Parents (POPP) is supported by a county grant from the Sullivan Community Services, as well as from District support; provide consultation & information in the area of educational supports, IDEA regulations, & Section 504 for parents with disabled children (Autism, etc.); provide training to administrators, teachers, other school staff on educational supports, IDEA regulations & Section 504; provide training & support groups in collaboration with Sullivan County agencies

Population Served by Program: Seriously Mentally Ill Children and their families



ADDICTION CONTROL

	AMENDED	REQUESTED	RECOMMENDED	ADOPTED
Personal Services:	2013	2014	2014	2014
ADDICTION SVS COUNSELOR	4	4	4	4
ADDICTION SVS COUNSELOR II	1	1	1	1
ADDICTION SVS COUNSELOR III	1	1	1	1
ASST SOCIAL WORKER	1	1	1	1
ASST SOCIAL WORKER II	1	1	1	1
STAFF SOCIAL WORKER	2	2	2	2
	10	10	10	10

POSITION NUMBER	POSITION DESCRIPTION	2013 BUDGET AMENDED	2014 BUDGET REQUESTED	2014 BUDGET RECOMMENDED	2014 BUDGET ADOPTED
A-4220	ADDICTION CONTROL				
114	STAFF SOCIAL WORKER	\$44,497	\$44,497	\$44,497	\$44,497
472	ADDICTION SVS COUNSELOR III	\$44,497	\$44,497	\$44,497	\$44,497
617	ASST SOCIAL WORKER	\$34,709	\$34,709	\$34,709	\$34,709
745	STAFF SOCIAL WORKER	\$40,831	\$40,831	\$40,831	\$40,831
758	ASST SOCIAL WORKER II	\$41,651	\$41,651	\$41,651	\$41,651
820	ADDICTION SVS COUNSELOR	\$29,536	\$29,536	\$29,536	\$29,536
1059	ADDICTION SVS COUNSELOR	\$40,973	\$40,973	\$40,973	\$40,973
2252	ADDICTION SVS COUNSELOR II	\$38,566	\$38,566	\$38,566	\$38,566
2253	ADDICTION SVS COUNSELOR	\$34,544	\$34,544	\$34,544	\$34,544
2779	ADDICTION SVS COUNSELOR	\$34,544	\$31,090	\$31,090	\$31,090

DRINKING DRIVER PROGRAM

	AMENDED	REQUESTED	RECOMMENDED	ADOPTED
Personal Services:	2013	2014	2014	2014
DEPUTY DIR COMMUNITY SERVICES	1	1	1	1
DRINKING DRIVER COUNS PT	1	1	1	1
				2

POSITION NUMBER	POSITION DESCRIPTION	2013 BUDGET AMENDED	2014 BUDGET REQUESTED	2014 BUDGET RECOMMENDED	2014 BUDGET ADOPTED
A-4250	DRINKING DRIVER PROGRAM				
234	DEPUTY DIR COMMUNITY SERVICES	\$4,450	\$4,450	\$4,450	\$4,450
395	DRINKING DRIVER COUNS PT	\$4,500	\$4,500	\$4,500	\$4,500

COMMUNITY SERVICES ADMINISTRATIO

	AMENDED	REQUESTED	RECOMMENDED	ADOPTED
Personal Services:	2013	2014	2014	2014
ACCOUNT CLERK	1	1	1	1
ACCOUNT CLERK/TYPIST	1	1	1	1
CUSTODIAN	1	1	1	1
DATABASE CLERK	4	4	4	4
DATABASE CLERK TEMP	1	1	1	1
DEPUTY DIR COMMUNITY SERVICES	1	1	1	1
DIR COMMUNITY SERVICES	1	1	1	1
RECORD, ACCT & MED BILLING	1	1	1	1
SECRETARY I	1	1	1	1
SENIOR ACCOUNT CLERK	2	2	2	2
SENIOR TYPIST	1	1	1	1
	15	15	15	15

POSITION	POSITION	2013 BUDGET	2014 BUDGET	2014 BUDGET	2014 BUDGET
NUMBER	DESCRIPTION	AMENDED	REQUESTED	RECOMMENDED	ADOPTED
A-4310	COMMUNITY SERVICES ADMINISTRATIO				
128	ACCOUNT CLERK	\$24,951	\$24,951	\$24,951	\$24,951
132	CUSTODIAN	\$24,553	\$24,553	\$24,553	\$24,553
234	DEPUTY DIR COMMUNITY SERVICES	\$62,700	\$62,700	\$62,700	\$62,700
399	SENIOR ACCOUNT CLERK	\$29,676	\$29,676	\$29,676	\$29,676
1336	SENIOR TYPIST	\$29,676	\$29,676	\$29,676	\$29,676
1757	DIR COMMUNITY SERVICES	\$79,174	\$79,174	\$79,174	\$79,174
2699	RECORD, ACCT & MED BILLING	\$56,362	\$56,362	\$56,362	\$56,362
2719	SECRETARY I	\$29,463	\$29,463	\$29,463	\$29,463
2808	ACCOUNT CLERK/TYPIST	\$24,533	\$24,533	\$24,533	\$24,533
2817	DATABASE CLERK	\$22,457	\$22,457	\$22,457	\$22,457
2818	DATABASE CLERK	\$24,951	\$24,951	\$24,951	\$24,951
2819	DATABASE CLERK	\$24,951	\$24,288	\$24,288	\$24,288
2820	SENIOR ACCOUNT CLERK	\$26,708	\$26,708	\$26,708	\$26,708
2821	DATABASE CLERK	\$24,951	\$24,951	\$24,951	\$24,951
2877	DATABASE CLERK TEMP	\$11,806	\$11,806	\$11,806	\$11,806

CS - MENTAL HEALTH CLINIC

	AMENDED	REQUESTED	RECOMMENDED	ADOPTED
Personal Services:	2013	2014	2014	2014
CLINICAL PROGRAM MANAGER	1	1	1	1
COMMUNITY MENTAL HEALTH NURSE	3	3	3	3
STAFF SOCIAL WORKER	9	9	9	9
STAFF SOCIAL WORKER I TEMP	1	1	1	1
STAFF SOCIAL WORKER II	2	2	2	2
	16	16	16	16

POSITION NUMBER	POSITION DESCRIPTION	2013 BUDGET AMENDED	2014 BUDGET REQUESTED	2014 BUDGET RECOMMENDED	2014 BUDGET ADOPTED
A-4320-40	CS - MENTAL HEALTH CLINIC				
40	COMMUNITY MENTAL HEALTH NURSE	\$55,641	\$55,641	\$55,641	\$55,641
430	STAFF SOCIAL WORKER II	\$68,551	\$68,551	\$68,551	\$68,551
489	STAFF SOCIAL WORKER	\$45,362	\$45,362	\$45,362	\$45,362
640	STAFF SOCIAL WORKER	\$40,831	\$40,831	\$40,831	\$40,831
750	COMMUNITY MENTAL HEALTH NURSE	\$59,497	\$59,497	\$59,497	\$59,497
913	COMMUNITY MENTAL HEALTH NURSE	\$55,641	\$55,641	\$55,641	\$55,641
975	STAFF SOCIAL WORKER	\$40,048	\$40,048	\$40,048	\$40,048
977	STAFF SOCIAL WORKER II	\$63,331	\$63,331	\$63,331	\$63,331
1045	STAFF SOCIAL WORKER	\$45,937	\$45,937	\$45,937	\$45,937
1228	STAFF SOCIAL WORKER	\$45,362	\$45,362	\$45,362	\$45,362
1609	STAFF SOCIAL WORKER	\$45,362	\$45,362	\$45,362	\$45,362
2169	CLINICAL PROGRAM MANAGER	\$69,327	\$69,327	\$69,327	\$69,327
2267	STAFF SOCIAL WORKER	\$38,046	\$38,046	\$38,046	\$38,046
2320	STAFF SOCIAL WORKER	\$40,048	\$40,048	\$40,048	\$40,048
2853	STAFF SOCIAL WORKER	\$40,798	\$40,798	\$40,798	\$40,798
2876	STAFF SOCIAL WORKER I TEMP	\$38,047	\$9,512	\$9,512	\$9,512

CS - TREATMENT REACHING YOUTH

	AMENDED	REQUESTED	RECOMMENDED	ADOPTED
Personal Services:	2013	2014	2014	2014
STAFF SOCIAL WORKER	2	2	2	2
STAFF SOCIAL WORKER II	1	1	1	1
	3	3	3	3

POSITION	POSITION	2013 BUDGET	2014 BUDGET	2014 BUDGET	2014 BUDGET
NUMBER	DESCRIPTION	AMENDED	REQUESTED	RECOMMENDED	ADOPTED
A-4320-41	CS - TREATMENT REACHING YOUTH				
56	STAFF SOCIAL WORKER II	\$51,404	\$51,404	\$51,404	\$51,404
130	STAFF SOCIAL WORKER	\$45,362	\$45,362	\$45,362	\$45,362
2183	STAFF SOCIAL WORKER	\$45,336	\$45,336	\$45,336	\$45,336

CS - CASE MANAGEMENT

	AMENDED	REQUESTED	RECOMMENDED	ADOPTED
Personal Services:	2013	2014	2014	2014
ASST SOCIAL WORKER	3	3	3	3
ASST SOCIAL WORKER II	9	9	9	9
CLINICAL PROGRAM COORD II	1	1	1	1
	13	13	13	13

POSITION	POSITION	2013 BUDGET	2014 BUDGET	2014 BUDGET	2014 BUDGET
NUMBER	DESCRIPTION	AMENDED	REQUESTED	RECOMMENDED	ADOPTED
A-4320-42	CS - CASE MANAGEMENT				
129	ASST SOCIAL WORKER II	\$42,817	\$42,817	\$42,817	\$42,817
369	ASST SOCIAL WORKER II	\$45,917	\$45,917	\$45,917	\$45,917
721	ASST SOCIAL WORKER II	\$41,651	\$41,651	\$41,651	\$41,651
1774	ASST SOCIAL WORKER	\$39,643	\$39,643	\$39,643	\$39,643
1836	ASST SOCIAL WORKER II	\$50,883	\$50,883	\$50,883	\$50,883
1910	ASST SOCIAL WORKER	\$34,709	\$34,709	\$34,709	\$34,709
2105	ASST SOCIAL WORKER II	\$51,835	\$51,835	\$51,835	\$51,835
2106	ASST SOCIAL WORKER II	\$41,651	\$41,651	\$41,651	\$41,651
2254	ASST SOCIAL WORKER II	\$46,543	\$46,543	\$46,543	\$46,543
2317	CLINICAL PROGRAM COORD II	\$64,277	\$64,277	\$64,277	\$64,277
2325	ASST SOCIAL WORKER II	\$42,817	\$42,817	\$42,817	\$42,817
2328	ASST SOCIAL WORKER II	\$42,817	\$42,817	\$42,817	\$42,817
2852	ASST SOCIAL WORKER	\$38,566	\$38,566	\$38,566	\$38,566

CS - MH CONTIN DAY/PSYCH TREAT

	AMENDED	REQUESTED	RECOMMENDED	ADOPTED
Personal Services:	2013	2014	2014	2014
ADMINISTRATOR OF REHAB. SVCS.	1	1	1	1
ASST SOCIAL WORKER II	3	3	3	3
COMMUNITY MENTAL HEALTH NURSE	1	1	1	1
STAFF SOCIAL WORKER II	1	1	1	1
	6	6	6	6

POSITION	POSITION	2013 BUDGET	2014 BUDGET	2014 BUDGET	2014 BUDGET
NUMBER	DESCRIPTION	AMENDED	REQUESTED	RECOMMENDED	ADOPTED
A-4320-43	CS - MH CONTIN DAY/PSYCH TREAT				
343	ASST SOCIAL WORKER II	\$48,809	\$48,809	\$48,809	\$48,809
431	ADMINISTRATOR OF REHAB. SVCS.	\$58,051	\$58,051	\$58,051	\$58,051
435	COMMUNITY MENTAL HEALTH NURSE	\$55,641	\$55,641	\$55,641	\$55,641
636	ASST SOCIAL WORKER II	\$46,542	\$46,542	\$46,542	\$46,542
938	STAFF SOCIAL WORKER II	\$57,273	\$57,273	\$57,273	\$57,273
2326	ASST SOCIAL WORKER II	\$41,651	\$41,651	\$41,651	\$41,651

Account Number	Description	2013 AMENDED BUDGET	2014 DEPARTMENT REQUEST	2014	2014 ADOPTED
Account Number	•	AMENDED BODGET	DEPARTMENT REQUEST	RECOMMENDED	ADOPTED
Department : A-4220 Budgetary Appropria) - ADDICTION CONTROL ations				
10.1011	REGULAR PAY	\$387,621	\$380,894	\$388,394	\$388,394
10.1012	OVERTIME PAY	\$3,000	\$3,000	\$3,000	\$3,000
10.1013	LONGEVITY	\$8,600	\$7,900	\$7,900	\$7,900
10.1014	SHIFT DIFFERENTIAL PAY	\$861	\$917	\$917	\$917
10.1015	OTHER PAY	\$4,500	\$1,500	\$1,500	\$1,500
Total: Personal Servi	ices	\$404,582	\$394,211	\$401,711	\$401,711
40.4017	MEDICAL	\$45,000	\$45,000	\$45,000	\$45,000
41.4106	REPAIRS/MAINTENANCE	\$7,800	\$7,800	\$7,800	\$7,800
42.4203	OFFICE SUPPLIES	\$2,000	\$2,000	\$1,000	\$1,000
42.4204	POSTAGE	\$400	\$400	\$400	\$400
43.4308	MIS CHARGEBACKS	\$10,000	\$9,000	\$9,000	\$9,000
44.4405	PHONE LAND LINES	\$1,100	\$1,100	\$1,100	\$1,100
44.4406	WIRELESS COMMUNICATIONS	\$500	\$500	\$500	\$500
45.4507	MEDICAL/CLINICAL	\$200	\$200	\$200	\$200
46.4602	EMPL MEAL ALLOWANCE	\$400	\$400	\$400	\$400
47.4707	MAINTENANCE IN LIEU OF RENT	\$28,607	\$26,136	\$26,136	\$26,136
47.4708	INSURANCE	\$4,900	\$4,900	\$4,900	\$4,900
47.4726	SECURITY EXPENSE	\$21,818	\$22,773	\$22,773	\$22,773
47.4745	ALCOHOL/DRUG TESTING	\$8,000	\$4,000	\$4,000	\$4,000
Total: Contract Servi	ices	\$130,725	\$124,209	\$123,209	\$123,209
80.8001	FICA AND MEDICARE	\$31,065	\$30,372	\$30,846	\$30,846
80.8002	HLTH INSUR ACTIVE EMPLOYEE	\$123,545	\$134,315	\$133,276	\$130,161
80.8004	HLTH INSUR OPT OUT	\$1,500	\$1,500	\$1,500	\$1,500
80.8005	RETIREMENT	\$56,310	\$55,189	\$61,261	\$61,261
80.8006	WORKERS COMPENSATION	\$19,518	\$19,710	\$19,115	\$19,115
80.8007	DISABILITY	\$840	\$1,130	\$1,130	\$1,130
Total: Employee Ben	efits	\$232,778	\$242,216	\$247,128	\$244,013
	Total Budgetary Appropriations for A-4220	\$768,085	\$760,636	\$772,048	\$768,933
Budgetary Revenues					
R1631.R247	ALCOHOLISM PROGRM FEE - MISC FEE/REIMBURSMNT	\$(424,303)	\$(420,000)	\$(420,000)	\$(420,000)
R1631.R308	ALCOHOLISM PROGRM FEE - STOP DWI ALCOHOL ABUSE	\$(39,077)	\$(39,077)	\$(39,077)	\$(39,077)
Total: Departmental	Revenue	\$(463,380)	\$(459,077)	\$(459,077)	\$(459,077)
R3486.R167	ST AID NARCOTC ADDICTN CONTRL - DEPARTMENTAL AID	\$(256,932)	\$(256,932)	\$(256,932)	\$(256,932)
Total: State Aid		\$(256,932)	\$(256,932)	\$(256,932)	\$(256,932)
R4486.R297	FED AID NARCOTC ADDICTN CONTRL - SALARY SHARING	\$0	\$0	\$0	\$0
Total: Federal Aid		\$0	\$0	\$0	\$0
	Total Budgetary Revenues for A-4220	\$(720,312)	\$(716,009)	\$(716,009)	\$(716,009)
	COUNTY SHARE	\$47,773	\$44,627	\$56,039	\$52,924

Account Number	Description	2013 AMENDED BUDGET	2014 DEPARTMENT REQUEST	2014 RECOMMENDED	2014 ADOPTED
Department : A-423 Budgetary Appropria	0 - ADDICTION CONTRACT SERV ations				
40.4036	ADDICTION SERVICES	\$77,960	\$77,960	\$77,960	\$77,960
Total: Contract Serv	ices	\$77,960	\$77,960	\$77,960	\$77,960
	Total Budgetary Appropriations for A-4230	\$77,960	\$77,960	\$77,960	\$77,960
Budgetary Revenues	S				
R3489.R207	ST AID OTHR HEALTH - GAMBLING ADDICTN CONTRL	\$(77,960)	\$(77,960)	\$(77,960)	\$(77,960)
Total: State Aid		\$(77,960)	\$(77,960)	\$(77,960)	\$(77,960)
	Total Budgetary Revenues for A-4230	\$(77,960)	\$(77,960)	\$(77,960)	\$(77,960)
	COUNTY SHARE	\$0	\$0	\$0	\$0

Account Number	Description	2013 AMENDED BUDGET	2014 DEPARTMENT REQUEST	2014 RECOMMENDED	2014 ADOPTED
Department : A-425 Budgetary Appropri	50 - ALCOHOL ADDICTN(DDP) CONTROL iations				
10.1011	REGULAR PAY	\$3,700	\$3,700	\$3,700	\$3,700
10.1012	OVERTIME PAY	\$0	\$0	\$0	\$0
10.1014	SHIFT DIFFERENTIAL PAY	\$0	\$0	\$0	\$0
10.1015	OTHER PAY	\$9,000	\$9,000	\$9,000	\$9,000
Total: Personal Serv	vices	\$12,700	\$12,700	\$12,700	\$12,700
41.4104	MILEAGE/TOLLS	\$20	\$0	\$0	\$0
41.4105	REGISTRATION FEES	\$150	\$0	\$0	\$0
42.4203	OFFICE SUPPLIES	\$100	\$0	\$0	\$0
42.4204	POSTAGE	\$120	\$100	\$100	\$100
42.4205	PRINTING	\$0	\$100	\$100	\$100
45.4509	PATIENT EDUCATNL MATERIAL	\$500	\$500	\$500	\$500
46.4602	EMPL MEAL ALLOWANCE	\$600	\$200	\$200	\$200
47.4702	EQUIP SERVICE/REPAIRS	\$300	\$0	\$0	\$0
47.4703	DUES	\$225	\$225	\$225	\$225
47.4707	MAINTENANCE IN LIEU OF RENT	\$6,580	\$5,808	\$5,808	\$5,808
47.4708	INSURANCE	\$300	\$300	\$300	\$300
47.4726	SECURITY EXPENSE	\$4,848	\$5,061	\$5,061	\$5,061
Total: Contract Serv	vices	\$13,743	\$12,294	\$12,294	\$12,294
80.8001	FICA AND MEDICARE	\$971	\$971	\$971	\$971
80.8005	RETIREMENT	\$1,768	\$1,778	\$1,937	\$1,937
80.8006	WORKERS COMPENSATION	\$613	\$635	\$616	\$616
Total: Employee Be	nefits	\$3,352	\$3,384	\$3,524	\$3,524
	Total Budgetary Appropriations for A-4250	\$29,795	\$28,378	\$28,518	\$28,518
Budgetary Revenue	es				
R1631.R181	ALCOHOLISM PROGRM FEE - DRINKING DRIVER PROGRAM	\$(31,500)	\$(26,000)	\$(26,000)	\$(26,000)
Total: Departmenta	l Revenue	\$(31,500)	\$(26,000)	\$(26,000)	\$(26,000)
	Total Budgetary Revenues for A-4250 COUNTY SHARE	\$(31,500) \$(1,705)	\$(26,000) \$2,378	\$(26,000) \$2,518	\$(26,000) \$2,518

Account Number	Description	2013 AMENDED BUDGET	2014 DEPARTMENT REQUEST	2014 RECOMMENDED	2014 ADOPTED
) - COMMUNITY SERVICES ADMINISTRATIO		-	RECOMMENDED	
Budgetary Appropria					
10.1011	REGULAR PAY	\$525,422	\$516,666	\$527,916	\$527,916
10.1012	OVERTIME PAY	\$6,000	\$15,500	\$6,000	\$6,000
10.1013	LONGEVITY	\$13,500	\$13,900	\$13,900	\$13,900
10.1014	SHIFT DIFFERENTIAL PAY	\$39	\$175	\$175	\$175
10.1015	OTHER PAY	\$1,500	\$1,500	\$1,500	\$1,500
Total: Personal Servi	ces	\$546,461	\$547,741	\$549,491	\$549,491
40.4002	ACCOUNT/AUDIT/ACTUARIAL SERVICES	\$44,300	\$35,000	\$35,000	\$35,000
41.4102	LODGING	\$149	\$0	\$0	\$0
41.4104	MILEAGE/TOLLS	\$51	\$225	\$225	\$225
41.4105	REGISTRATION FEES	\$800	\$600	\$600	\$600
42.4203	OFFICE SUPPLIES	\$2,000	\$1,500	\$1,250	\$1,250
42.4204	POSTAGE	\$1,000	\$1,000	\$500	\$500
42.4205	PRINTING	\$10,600	\$7,500	\$7,500	\$7,500
42.4209	OFFICE OTHER	\$1,080	\$1,000	\$1,000	\$1,000
43.4301	SUPPLIES	\$456	\$0	\$0	\$0
43.4308	MIS CHARGEBACKS	\$79,639	\$50,000	\$50,000	\$50,000
44.4405	PHONE LAND LINES	\$3,200	\$2,100	\$2,100	\$2,100
46.4602	EMPL MEAL ALLOWANCE	\$1,500	\$1,500	\$1,500	\$1,500
46.4643	EMPL SALARY/BENEFIT CHARGEBACK	\$66,921	\$60,000	\$95,138	\$95,138
47.4703	DUES	\$2,889	\$2,889	\$2,889	\$2,889
47.4707	MAINTENANCE IN LIEU OF RENT	\$50,635	\$49,369	\$49,369	\$49,369
47.4708	INSURANCE	\$950	\$950	\$950	\$950
47.4710	DEPT MISC/OTHER	\$120	\$0	\$950	\$0
47.4726	SECURITY EXPENSE	\$41,212	\$43,015	\$43,015	\$43,015
47.4733	INDIRECT COST ALLOCATION	\$570,198	\$570,198	\$43,013 \$570,198	\$570,198
Total: Contract Servi		\$8 77,700	\$826,846	\$861,234	\$861,234
80.8001	FICA AND MEDICARE	\$41,861	\$42,189	\$ 861,234 \$42,323	\$42,323
80.8002	HLTH INSUR ACTIVE EMPLOYEE	\$218,718	\$218,541	\$216,852	\$212,629
80.8004	HLTH INSUR OPT OUT	\$750	\$3,750	\$3,750	\$3,750
80.8005	RETIREMENT	\$82,743	\$76,684	\$83,797	\$83,797
80.8006	WORKERS COMPENSATION	\$28,680	\$27,387	\$26,560	\$26,560
80.8007	DISABILITY	\$1,344	\$1,808	\$1,808	\$1,808
Total: Employee Ben		\$374,096	\$37 0,359	\$375,090	\$370,867
Total. Elliployee Bell	Total Budgetary Appropriations for A-4310	\$1,798,257	\$1,744,946	\$1,785,815	\$1,781,592
Budgetary Revenues		+-//	Ψ=γ,,ε .ο	\$1,765,615	¥=/, 0=/00=
R2401.R223	INTEREST EARNED - INTEREST	\$(1,350)	\$(300)	\$(300)	\$(300
Total: Departmental		\$(1,350)	\$(300)	\$(300)	\$(300
R3490.R104	ST AID MENTAL HEALTH - ADMINISTRATION	\$(138,766)	\$(108,671)	\$(108,671)	\$(108,671
Total: State Aid		\$(138,766)	\$(108,671)	\$(108,671)	\$(108,671
R4489.R297	FED AID OTHR HEALTH - SALARY SHARING	\$(300,000)	\$(300,000)	\$(300,000)	\$(300,000
Total: Federal Aid		\$(300,000)	\$(300,000)	\$(300,000)	\$(300,000
	Total Budgetary Revenues for A-4310	\$(440,116)	\$(408,971)	\$(408,971)	\$(408,971
	COUNTY SHARE	\$1,358,141	\$1,335,975	\$1,376,844	\$1,372,621

Account Number	Description	2013 AMENDED BUDGET	2014 DEPARTMENT REQUEST	2014	2014 ADOPTED
	•	AMENDED BODGET	DEPARTMENT REQUEST	RECOMMENDED	ADOPTED
Budgetary Appropriat	-40 - MENTAL HEALTH - CS - MENTAL HEALTH CLINIC tions				
10.1011	REGULAR PAY	\$816,889	\$753,782	\$765,032	\$765,032
10.1012	OVERTIME PAY	\$8,000	\$8,000	\$8,000	\$8,000
10.1013	LONGEVITY	\$17,200	\$13,700	\$13,700	\$13,700
10.1014	SHIFT DIFFERENTIAL PAY	\$104	\$31	\$31	\$31
10.1015	OTHER PAY	\$12,990	\$13,315	\$2,000	\$2,000
Total: Personal Servi	ces	\$855,183	\$788,828	\$788,763	\$788,763
40.4023	MENTAL HEALTH	\$550,000	\$550,675	\$550,675	\$550,675
41.4103	MEALS	\$0	\$0	\$0	\$0
41.4104	MILEAGE/TOLLS	\$0	\$0	\$0	\$0
42.4203	OFFICE SUPPLIES	\$259	\$1,100	\$1,100	\$1,100
42.4204	POSTAGE	\$1,500	\$1,500	\$1,500	\$1,500
42.4205	PRINTING	\$625	\$500	\$500	\$500
42.4206	PUBLICATIONS	\$177	\$0	\$0	\$0
42.4207	FURNITURE	\$564	\$0	\$0	\$0
43.4308	MIS CHARGEBACKS	\$16,350	\$16,674	\$16,674	\$16,674
44.4405	PHONE LAND LINES	\$4,000	\$3,000	\$3,000	\$3,000
45.4507	MEDICAL/CLINICAL	\$4,609	\$1,000	\$1,000	\$1,000
46.4602	EMPL MEAL ALLOWANCE	\$600	\$700	\$700	\$700
47.4707	MAINTENANCE IN LIEU OF RENT	\$45,771	\$43,561	\$43,561	\$43,561
47.4708	INSURANCE	\$5,400	\$5,000	\$5,000	\$5,000
47.4710	DEPT MISC/OTHER	\$200	\$200	\$0	\$0
47.4716	CRIMINAL INPATIENT	\$68,750	\$100,000	\$100,000	\$100,000
47.4726	SECURITY EXPENSE	\$36,364	\$37,955	\$37,955	\$37,955
Total: Contract Service		\$735,169	\$761,865	\$761,665	\$761,665
80.8001	FICA AND MEDICARE	\$65,479	\$60,403	\$60,398	\$60,398
80.8002	HLTH INSUR ACTIVE EMPLOYEE	\$215,042	\$218,214	\$216,885	\$212,516
80.8004	HLTH INSUR OPT OUT	\$750	\$750	\$750	\$750
80.8005	RETIREMENT	\$119,026	\$110,436	\$120,286	\$120,286
80.8006	WORKERS COMPENSATION	\$41,256	\$39,441	\$38,250	\$38,250
80.8007	DISABILITY	\$1,344	\$1,808	\$1,808	\$1,808
Total: Employee Bene		\$442,897	\$431,052	\$438,377	\$434,008
Total. Employee Belle	Total Budgetary Appropriations for A-4320-40	\$2,033,249	\$1,981,745	\$1,988,805	\$1,984,436
Budgetary Revenues		+=//=	4-//-	#1/300/003	+=,===,
R1620.R111	MENTAL HEALTH FEE - CHARGBCK-JAIL	\$(165,000)	\$(165,000)	\$(240,000)	\$(240,000
R1620.R143	MENTAL HEALTH FEE - CLINIC - ADULT	\$(1,533,185)	\$(1,533,185)	\$(1,533,185)	\$(1,533,185
R1620.R144	MENTAL HEALTH FEE - CLINIC - CHILD	\$(156,000)	\$(156,000)	\$(156,000)	\$(156,000
R1620.R151	MENTAL HEALTH FEE - COPS ALLOCATION	\$(129,529)	\$(129,529)	\$(129,529)	\$(129,529
R1620.R204	MENTAL HEALTH FEE - CLINIC - FORENSIC	\$(6,000)	\$(6,000)	\$(6,000)	\$(6,000
R2701.R338	REFND PRIOR YR EXPNSE - OTHER	\$0	\$0	\$0	\$0
Total: Departmental I		\$(1,989,714)	\$(1,989,714)	\$(2,064,714)	\$(2,064,714
R3490.R142	ST AID MENTAL HEALTH - CLINIC	\$(129,248)	\$(129,248)	\$(129,248)	\$(129,248
Total: State Aid		\$(129,248)	\$(129,248)	\$(129,248)	\$(129,248
	Total Budgetary Revenues for A-4320-40	\$(2,118,962)	\$(2,118,962)	\$(2,193,962)	\$(2,193,962
	COUNTY SHARE	\$(85,713)	\$(137,217)	\$(205,157)	\$(209,526

Account Number	Description	2013 AMENDED BUDGET	2014 DEPARTMENT REQUEST	2014 RECOMMENDED	2014 ADOPTED
	D-41 - MENTAL HEALTH - CS - TREATMENT REACHING YOUTH		Ç	RECOMMENDED	
10.1011	REGULAR PAY	\$142,102	\$142,102	\$144,352	\$144,352
10.1012	OVERTIME PAY	\$4,000	\$4,000	\$4,000	\$4,000
10.1013	LONGEVITY	\$2,200	\$2,500	\$2,500	\$2,500
Total: Personal Servi	ices	\$148,302	\$148,602	\$150,852	\$150,852
42.4203	OFFICE SUPPLIES	\$0	\$150	\$150	\$150
42.4204	POSTAGE	\$100	\$100	\$100	\$100
43.4308	MIS CHARGEBACKS	\$4,075	\$4,800	\$4,800	\$4,800
44.4405	PHONE LAND LINES	\$500	\$500	\$500	\$500
44.4406	WIRELESS COMMUNICATIONS	\$2,220	\$2,220	\$2,220	\$2,220
45.4509	PATIENT EDUCATNL MATERIAL	\$275	\$500	\$500	\$500
46.4602	EMPL MEAL ALLOWANCE	\$0	\$100	\$100	\$100
46.4612	EMPL TRAINING	\$425	\$100	\$100	\$100
47.4707	MAINTENANCE IN LIEU OF RENT	\$8,582	\$8,712	\$8,712	\$8,712
47.4708	INSURANCE	\$950	\$950	\$950	\$950
47.4726	SECURITY EXPENSE	\$7,273	\$7,591	\$7,591	\$7,591
Total: Contract Servi	ices	\$24,400	\$25,723	\$25,723	\$25,723
80.8001	FICA AND MEDICARE	\$11,402	\$11,425	\$11,598	\$11,598
80.8002	HLTH INSUR ACTIVE EMPLOYEE	\$37,089	\$49,108	\$48,743	\$47,693
80.8004	HLTH INSUR OPT OUT	\$750	\$750	\$750	\$750
80.8005	RETIREMENT	\$20,641	\$20,804	\$23,005	\$23,005
80.8006	WORKERS COMPENSATION	\$7,155	\$7,430	\$7,206	\$7,206
80.8007	DISABILITY	\$252	\$339	\$339	\$339
Total: Employee Ben	efits	\$77,289	\$89,856	\$91,641	\$90,591
	Total Budgetary Appropriations for A-4320-41	\$249,991	\$264,181	\$268,216	\$267,166
Budgetary Revenues	•				
R1620.R247	MENTAL HEALTH FEE - MISC FEE/REIMBURSMNT	\$(234,303)	\$(234,303)	\$(234,303)	\$(234,303)
Total: Departmental	Revenue	\$(234,303)	\$(234,303)	\$(234,303)	\$(234,303)
	Total Budgetary Revenues for A-4320-41	\$(234,303)	\$(234,303)	\$(234,303)	\$(234,303)
	COUNTY SHARE	\$15,688	\$29,878	\$33,913	\$32,863

Account Number	Description	2013 AMENDED BUDGET	2014 DEPARTMENT REQUEST	2014 RECOMMENDED	2014 ADOPTED
	-42 - MENTAL HEALTH - CS - CASE MANAGEMENT	7	21.7	RECOMMENDED	ADOFTED
Budgetary Appropria					
10.1011	REGULAR PAY	\$589,061	\$584,126	\$593,876	\$593,876
10.1012	OVERTIME PAY	\$4,000	\$4,000	\$4,000	\$4,000
10.1013	LONGEVITY	\$18,300	\$18,800	\$18,800	\$18,800
Total: Personal Servi	ces	\$611,361	\$606,926	\$616,676	\$616,676
21.2105	AUTOMOTIVE EQUIP	\$51,210	\$49,440	\$16,480	\$16,480
Total: Equipment		\$51,210	\$49,440	\$16,480	\$16,480
41.4104	MILEAGE/TOLLS	\$0	\$0	\$0	\$0
41.4106	REPAIRS/MAINTENANCE	\$25,000	\$25,000	\$25,000	\$25,000
42.4203	OFFICE SUPPLIES	\$100	\$100	\$100	\$100
42.4204	POSTAGE	\$240	\$240	\$240	\$240
43.4308	MIS CHARGEBACKS	\$10,200	\$10,200	\$10,200	\$10,200
44.4405	PHONE LAND LINES	\$2,700	\$2,700	\$2,700	\$2,700
44.4406	WIRELESS COMMUNICATIONS	\$9,650	\$5,100	\$5,100	\$5,100
46.4602	EMPL MEAL ALLOWANCE	\$300	\$300	\$300	\$300
47.4707	MAINTENANCE IN LIEU OF RENT	\$34,328	\$34,849	\$34,849	\$34,849
47.4708	INSURANCE	\$16,650	\$16,650	\$16,650	\$16,650
47.4726	SECURITY EXPENSE	\$29,091	\$30,364	\$30,364	\$30,364
Total: Contract Servi	ces	\$128,259	\$125,503	\$125,503	\$125,503
80.8001	FICA AND MEDICARE	\$46,826	\$46,487	\$47,233	\$47,233
80.8002	HLTH INSUR ACTIVE EMPLOYEE	\$174,250	\$190,891	\$189,431	\$184,926
80.8004	HLTH INSUR OPT OUT	\$750	\$750	\$750	\$750
80.8005	RETIREMENT	\$85,508	\$84,970	\$94,043	\$94,043
80.8006	WORKERS COMPENSATION	\$29,638	\$30,346	\$29,429	\$29,429
80.8007	DISABILITY	\$1,092	\$1,469	\$1,469	\$1,469
Total: Employee Bene	efits	\$338,064	\$354,913	\$362,355	\$357,850
	Total Budgetary Appropriations for A-4320-42	\$1,128,894	\$1,136,782	\$1,121,014	\$1,116,509
Budgetary Revenues					
R1620.R125	MENTAL HEALTH FEE - CASE MANAGMNT - INTENSIVE	\$(480,000)	\$(480,000)	\$(480,000)	\$(480,000)
Total: Departmental	Revenue	\$(480,000)	\$(480,000)	\$(480,000)	\$(480,000)
R3490.R122	ST AID MENTAL HEALTH - CASE MANAGMNT	\$(225,119)	\$(225,119)	\$(208,639)	\$(225,119)
R3490.R124	ST AID MENTAL HEALTH - CASE MANAGMNT - CHILD	\$0	\$(136,520)	\$(136,520)	\$(136,520)
R3490.R125	ST AID MENTAL HEALTH - CASE MANAGMNT - INTENSIVE	\$(136,520)	\$0	\$0	\$0
Total: State Aid		\$(361,639)	\$(361,639)	\$(345,159)	\$(361,639)
	Total Budgetary Revenues for A-4320-42	\$(841,639)	\$(841,639)	\$(825,159)	\$(841,639)
	COUNTY SHARE	\$287,255	\$295,143	\$295,855	\$274,870

Account Number	Description	2013 AMENDED BUDGET	2014 DEPARTMENT REQUEST	2014	2014 ADOPTED
	•	AMENDED BODGET	DEPARTMENT REQUEST	RECOMMENDED	ADOPTED
Budgetary Appropria	0-43 - MENTAL HEALTH - CS - MH CONTIN DAY/PSYCH TREAT ations				
10.1011	REGULAR PAY	\$307,967	\$307,967	\$312,467	\$321,457
10.1012	OVERTIME PAY	\$9,000	\$9,200	\$9,200	\$9,200
10.1013	LONGEVITY	\$10,900	\$11,200	\$11,200	\$11,200
10.1014	SHIFT DIFFERENTIAL PAY	\$92	\$58	\$58	\$58
10.1015	OTHER PAY	\$5,500	\$6,275	\$6,275	\$5,500
Total: Personal Serv	ices	\$333,459	\$334,700	\$339,200	\$347,415
40.4021	TRANSPORTATION	\$12,800	\$4,430	\$4,430	\$4,430
40.4023	MENTAL HEALTH	\$100,000	\$30,000	\$30,000	\$30,000
41.4106	REPAIRS/MAINTENANCE	\$2,000	\$500	\$500	\$500
42.4204	POSTAGE	\$300	\$50	\$50	\$50
43.4308	MIS CHARGEBACKS	\$9,340	\$2,275	\$2,275	\$2,275
44.4405	PHONE LAND LINES	\$2,000	\$300	\$300	\$300
44.4406	WIRELESS COMMUNICATIONS	\$580	\$100	\$100	\$100
45.4505	BLDG/PROP MAINTENANCE	\$200	\$50	\$50	\$50
45.4507	MEDICAL/CLINICAL	\$500	\$50	\$50	\$50
45.4509	PATIENT EDUCATNL MATERIAL	\$1,000	\$125	\$125	\$125
45.4510	CLEANING/FOOD PREP	\$1,000	\$125	\$125	\$125
45.4543	FOOD	\$3,000	\$125	\$125	\$125
46.4602	EMPL MEAL ALLOWANCE	\$500	\$150	\$150	\$150
47.4707	MAINTENANCE IN LIEU OF RENT	\$17,164	\$5,808	\$5,808	\$5,808
47.4708	INSURANCE	\$4,700	\$714	\$714	\$714
47.4726	SECURITY EXPENSE	\$19,394	\$5,061	\$5,061	\$5,061
Total: Contract Servi	ices	\$174,478	\$49,863	\$49,863	\$49,863
80.8001	FICA AND MEDICARE	\$25,567	\$25,662	\$26,006	\$26,006
80.8002	HLTH INSUR ACTIVE EMPLOYEE	\$95,343	\$87,904	\$87,359	\$85,630
80.8004	HLTH INSUR OPT OUT	\$750	\$750	\$750	\$750
80.8005	RETIREMENT	\$46,412	\$46,858	\$51,728	\$51,728
80.8006	WORKERS COMPENSATION	\$16,087	\$16,735	\$16,229	\$16,229
80.8007	DISABILITY	\$504	\$678	\$678	\$678
Total: Employee Ben	efits	\$184,663	\$178,587	\$182,750	\$181,021
	Total Budgetary Appropriations for A-4320-43	\$692,600	\$563,150	\$571,813	\$578,299
Budgetary Revenues	•				
R1620.R145	MENTAL HEALTH FEE - CLINIC - CONTINUING TREATMNT	\$(750,245)	\$(187,561)	\$(187,561)	\$(187,561)
R1620.R247	MENTAL HEALTH FEE - MISC FEE/REIMBURSMNT	\$0	\$(384,965)	\$(384,965)	\$(384,965)
Total: Departmental	Revenue	\$(750,245)	\$(572,526)	\$(572,526)	\$(572,526)
R3490.R234	ST AID MENTAL HEALTH - LOCAL ASSISTANCE	\$(15,000)	\$(3,750)	\$(3,750)	\$(3,750)
Total: State Aid		\$(15,000)	\$(3,750)	\$(3,750)	\$(3,750)
	Total Budgetary Revenues for A-4320-43	\$(765,245)	\$(576,276)	\$(576,276)	\$(576,276)
	COUNTY SHARE	\$(72,645)	\$(13,126)	\$(4,463)	\$2,023

Account Number	Description	2013 AMENDED BUDGET	2014 DEPARTMENT REQUEST	2014 RECOMMENDED	2014 ADOPTED
Department : A-4322 Budgetary Appropriati	- MENTAL HEALTH CONTRACT SERVICES ions				
40.4023	MENTAL HEALTH	\$2,548,826	\$2,548,826	\$2,548,826	\$2,548,826
Total: Contract Service	es	\$2,548,826	\$2,548,826	\$2,548,826	\$2,548,826
	Total Budgetary Appropriations for A-4322	\$2,548,826	\$2,548,826	\$2,548,826	\$2,548,826
Budgetary Revenues					
R3490.R147	ST AID MENTAL HEALTH - OFFICE OF MENTAL HEALTH	\$(1,798,225)	\$(1,798,225)	\$(1,798,225)	\$(1,798,225)
R3490.R395	ST AID MENTAL HEALTH - OMRDD	\$(695,521)	\$(695,521)	\$(695,521)	\$(695,521)
Total: State Aid		\$(2,493,746)	\$(2,493,746)	\$(2,493,746)	\$(2,493,746)
	Total Budgetary Revenues for A-4322 COUNTY SHARE	\$(2,493,746) \$55,080	\$(2,493,746) \$55,080	\$(2,493,746) \$55,080	\$(2,493,746) \$55,080

Department of Family Services

Mission Statement

The mission of the Department of Family Services is to promote the well-being and safety of our children, families and communities, and to remain in compliance with Federal and State regulations and mandates. The Department of Family Services is committed to providing the required services to eligible clients as required by regulations.

	2013 Amended	2014 Adopted
Budgetary Appropriations		
Personal Services	\$7,006,523	\$7,197,154
Equipment	\$68,280	\$61,000
Contract Services	\$40,958,830	\$41,367,004
Employee Benefits	\$4,219,307	\$4,199,655
Total Budgetary Appropriations	\$52,252,940	\$52,824,813
Budgetary Revenues		
Departmental Revenue	\$2,439,732	\$2,343,025
State Aid	\$6,668,771	\$7,439,850
Federal Aid	\$14,312,057	\$15,232,214
Total Budgetary Revenues	\$23,420,560	\$25,015,089
County Share	\$28,832,380	\$27,809,724
Positions	165	171

A-6010-38 DFS GENERAL ADMINISTRATION

	2013 Amended	2014 Adopted
Budgetary Appropriations		
Personal Services	\$348,899	\$342,538
Equipment	\$68,280	\$61,000
Contract Services	\$2,803,960	\$2,876,590
Employee Benefits	\$212,836	\$174,500
Total Budgetary Appropriations	\$3,433,975	\$3,454,628
Budgetary Revenues		
Departmental Revenue	\$8,472	\$14,000
State Aid	\$20,568	\$77,126
Federal Aid	\$40,264	\$483,732
Total Budgetary Revenues	\$69,304	\$574,858
County Share	\$3,364,671	\$2,879,770
Positions	4	5

A-6010-50 DFS - ACCOUNTING

	2013 Amended	2014 Adopted
Budgetary Appropriations		
Personal Services	\$309,982	\$379,727
Contract Services	\$0	\$0
Employee Benefits	\$219,075	\$233,891
Total Budgetary Appropriations	\$529,057	\$613,618
Budgetary Revenues		•
Departmental Revenue	<u> </u>	\$0
Total Budgetary Revenues	\$0	\$0
County Share	\$529,057	\$613,618
Positions	10	10

A-6010-51 DFS - MIS/RECORDS

	2013 Amended	2014 Adopted
Budgetary Appropriations		
Personal Services	\$234,504	\$231,955
Contract Services	\$151	\$0
Employee Benefits	\$192,034	\$156,988
Total Budgetary Appropriations	\$426,689	\$388,943
Budgetary Revenues	••	•
Departmental Revenue	<u>\$0</u>	\$0
Total Budgetary Revenues	\$0	\$0
County Share	\$426,689	\$388,943
Positions	7	7

A-6010-52 DFS - TEMPORARY ASSISTANCE

	2013 Amended	2014 Adopted
Budgetary Appropriations		
Personal Services	\$1,316,321	\$1,453,292
Equipment	\$0	\$0
Contract Services	\$3,587	\$0
Employee Benefits	\$859,089	\$907,584
Total Budgetary Appropriations	\$2,178,997	\$2,360,876
Budgetary Revenues		
State Aid	\$64,000	\$0
Federal Aid	\$3,147,456	\$2,627,153
Total Budgetary Revenues	\$3,211,456	\$2,627,153
County Share	\$(1,032,459)	\$(266,277)
Positions	38	40

A-6010-53 DFS - MEDICAL ASSISTANCE

	2013 Amended	2014 Adopted
Budgetary Appropriations		
Personal Services	\$1,046,875	\$941,694
Contract Services	\$195	\$0
Employee Benefits	\$700,416	\$601,018
Total Budgetary Appropriations	\$1,747,486	\$1,542,712
Budgetary Revenues		
State Aid	\$1,557,316	\$1,557,316
Federal Aid	\$1,580,887	\$1,605,032
Total Budgetary Revenues	\$3,138,203	\$3,162,348
County Share	\$(1,390,717)	\$(1,619,636)
Positions	27	26

A-6010-54 DFS - LEGAL

	2013 Amended	2014 Adopted
Budgetary Appropriations		
Personal Services	\$262,965	\$261,621
Contract Services	\$0	\$0
Employee Benefits	\$139,956	\$146,423
Total Budgetary Appropriations	\$402,921	\$408,044
Budgetary Revenues		
Departmental Revenue	<u>\$0</u>	\$0
Total Budgetary Revenues	\$0	\$0
County Share	\$402,921	\$408,044
Positions	4	4

A-6010-55 DFS - SPECIAL INVESTIGATIONS

	2013 Amended	2014 Adopted
Budgetary Appropriations		
Personal Services	\$516,188	\$483,803
Contract Services	\$68	\$0
Employee Benefits	\$263,514	\$259,964
Total Budgetary Appropriations	\$779,770	\$743,767
Budgetary Revenues	•	•
Departmental Revenue	\$0	\$0
Total Budgetary Revenues	\$0	\$0
County Share	\$779,770	\$743,767
Positions	11	12

A-6010-56 DFS - CHILD SUPPORT

	2013 Amended	2014 Adopted
Budgetary Appropriations		
Personal Services	\$422,138	\$386,275
Contract Services	\$0	\$0
Employee Benefits	\$274,741	\$247,780
Total Budgetary Appropriations	\$696,879	\$634,055
Budgetary Revenues		
Departmental Revenue	\$50,403	\$50,828
State Aid	\$0	\$0
Federal Aid	\$363,897	\$330,132
Total Budgetary Revenues	\$414,300	\$380,960
County Share	\$282,579	\$253,095
Positions	11	10

A-6010-57 DFS-SERVICES

	2013 Amended	2014 Adopted
Budgetary Appropriations		
Personal Services	\$2,548,651	\$2,716,249
Contract Services	\$2,800	\$0
Employee Benefits	\$1,357,646	\$1,471,507
Total Budgetary Appropriations	\$3,909,097	\$4,187,756
Budgetary Revenues		
Departmental Revenue	\$300	\$1,200
State Aid	\$1,597,015	\$1,627,875
Federal Aid	\$2,878,596	\$3,217,494
Total Budgetary Revenues	\$4,475,911	\$4,846,569
County Share	\$(566,814)	\$(658,813)
Positions	53	57

A-6055 DAY CARE SERVICES

	2013 Amended	2014 Adopted
Budgetary Appropriations		
Contract Services	\$1,537,437	\$1,537,437
Total Budgetary Appropriations	\$1,537,437	\$1,537,437
Budgetary Revenues		
Departmental Revenue	\$700	\$1,000
State Aid	\$242,100	\$243,472
Federal Aid	\$1,242,429	\$1,169,672
Total Budgetary Revenues	\$1,485,229	\$1,414,144
County Share	\$52,208	\$123,293

A-6070 SERVICES FOR RECIPIENTS

	2013 Amended	2014 Adopted
Budgetary Appropriations Contract Services	\$484,300	\$695,343
Total Budgetary Appropriations	\$484,300	\$695,343
Budgetary Revenues		
State Aid	\$306,341	\$493,566
Federal Aid	\$0	\$32,000
Total Budgetary Revenues	\$306,341	\$525,566
County Share	\$177,959	\$169,777

A-6100-58 DFS - MEDICAID MMIS

	2013 Amended	2014 Adopted
Budgetary Appropriations		
Contract Services	\$22,090,685	\$21,504,572
Total Budgetary Appropriations	\$22,090,685	\$21,504,572
Budgetary Revenues		
Departmental Revenue	\$0	\$0
State Aid	\$0	\$0
Federal Aid	\$0	\$0
Total Budgetary Revenues	\$0	\$0
County Share	\$22,090,685	\$21,504,572

A-6100-59 DFS - MEDICAID LOCAL

	2013 Amended	2014 Adopted
Budgetary Appropriations		
Contract Services	\$141,280	\$182,736
Total Budgetary Appropriations	\$141,280	\$182,736
Budgetary Revenues		
Departmental Revenue	\$671,543	\$676,130
State Aid	\$(274,310)	\$(252,086)
Federal Aid	\$(263,553)	\$(286,808)
Total Budgetary Revenues	\$133,680	\$137,236
County Share	\$7,600	\$45,500

A-6106 SPECIAL NEEDS PROGRAM

	2013 Amended	2014 Adopted
Budgetary Appropriations Contract Services	\$0	\$0
Total Budgetary Appropriations	\$0	\$0
Budgetary Revenues	œo.	40
State Aid Total Budgetary Revenues	\$0 \$0	\$0 \$0
County Share	\$0	\$0

A-6109 FAMILY ASSISTANCE

	2013 Amended	2014 Adopted
Budgetary Appropriations		
Contract Services	\$4,698,847	\$5,046,626
Total Budgetary Appropriations	\$4,698,847	\$5,046,626
Budgetary Revenues		
Departmental Revenue	\$621,799	\$600,000
State Aid	\$101,823	\$0
Federal Aid	\$3,913,048	\$4,446,626
Total Budgetary Revenues	\$4,636,670	\$5,046,626
County Share	\$62,177	\$0

A-6119 CHILD CARE

	2013 Amended	2014 Adopted
Budgetary Appropriations		
Contract Services	\$4,618,223	\$4,892,852
Total Budgetary Appropriations	\$4,618,223	\$4,892,852
Budgetary Revenues		
Departmental Revenue	\$563,251	\$495,900
State Aid	\$1,821,041	\$2,412,152
Federal Aid	\$1,397,738	\$1,562,365
Total Budgetary Revenues	\$3,782,030	\$4,470,417
County Share	\$836,193	\$422,435

A-6123 JUVENILE DELINQUENT CARE

	2013 Amended	2014 Adopted
Budgetary Appropriations		
Contract Services	\$394,305	\$382,822
Total Budgetary Appropriations	\$394,305	\$382,822
Budgetary Revenues		
Departmental Revenue	\$30,000	\$12,500
State Aid	\$174,866	\$222,328
Federal Aid	\$0	\$0
Total Budgetary Revenues	\$204,866	\$234,828
County Share	\$189,439	\$147,994

A-6129 STATE TRAINING SCHOOL

	2013 Amended	2014 Adopted
Budgetary Appropriations Contract Services	\$196,308	\$283,592
Total Budgetary Appropriations	\$196,308	\$283,592
Budgetary Revenues	¢0	¢o.
Departmental Revenue	<u>\$0</u>	\$0
Total Budgetary Revenues	\$0	\$0
County Share	\$196,308	\$283,592

A-6140 SAFETY NET

	2013 Amended	2014 Adopted
Budgetary Appropriations		
Contract Services	\$3,717,034	\$3,717,034
Total Budgetary Appropriations	\$3,717,034	\$3,717,034
Budgetary Revenues		
Departmental Revenue	\$349,467	\$349,467
State Aid	\$994,001	\$994,001
Federal Aid	\$107,416	\$107,416
Total Budgetary Revenues	\$1,450,884	\$1,450,884
County Share	\$2,266,150	\$2,266,150

A-6141 HOME ENERGY ASSISTANCE

	2013 Amended	2014 Adopted
Budgetary Appropriations Contract Services	\$20,000	\$52,400
Total Budgetary Appropriations	\$20,000	\$52,400
Budgetary Revenues		
Departmental Revenue	\$116,121	\$115,000
Federal Aid	\$(96,121)	\$(62,600)
Total Budgetary Revenues	\$20,000	\$52,400
County Share	\$0	\$0

A-6142 EMERGENCY AID FOR ADULTS

	2013 Amended	2014 Adopted
Budgetary Appropriations	\$240.050	¢405.000
Contract Services	\$249,650	\$195,000
Total Budgetary Appropriations	\$249,650	\$195,000
Budgetary Revenues		
Departmental Revenue	\$27,676	\$27,000
State Aid	\$64,010	\$64,100
Total Budgetary Revenues	\$91,686	\$91,100
County Share	\$157,964	\$103,900

A6010-6142 FAMILY SERVICES

The mission of the Department of Family Services is to promote the well-being and safety of our children, families and communities, and to remain in compliance with Federal and State regulations and mandates. The Department of Family Services is committed to providing the required services to eligible clients as required by regulations. Family Services administers State mandated programs. Family Services is required to develop an Integrated County Plan every three years and must be in compliance with the Administration for Children and Families Review requirements.

Family Services receives a significant amount of State and Federal funding for the programs that it administers. The amount of funding received is dependent on the program. As an example, the cost of food stamps is 100% funded by the Federal government. However, the County covers a portion of the cost for administration of this program. The figures in the pages that follow reflect the total amount of county funding provided to each program.

Programs administered by the Department of Family Services are mandated by various State and Federal regulations.

Program Areas and Services

Administration

Actual County Cost of Program/Activity 2012: \$77,264

<u>Service Provided:</u> Contracts, contract monitoring, annual plans, policies & procedures, personnel, switchboard, mail run, director of department, division commissioner

<u>Population Served:</u> Sullivan County; County residents who qualify as eligible recipients of services

Accounting

Actual County Cost of Program/Activity 2012: \$76,630

<u>Service Provided:</u> All accounting components of Family Services – Accounts Payable, Accounts Receivable, C/R, Trust Accounts, repayment of assistance, state billing, grant monitoring, payroll, Flexible Fund Plan, budgeting, expense reports, charge-backs, process

BICS payments & reports, CCTA, monitoring payments of contracts and State changes, handicapped children payments, school district billings, statement of assistance for court, time studies, cost analysis, local impact

Population Served: Various Family Services units

MIS/Records

Actual County Cost of Program/Activity 2012: \$66,814

<u>Service Provided:</u> Data entry of every application for assistance; scanning of Medical Assistance/Temporary Assistance/Food Stamps/HEAP cases; maintain records according to state standards; retrieval of records as needed; run WMS reports, COGNOS reports (Services cases); recertification apps, 3209 authorizations; maintenance of W9 records; data imaging

Population Served: Various Family Services units

Food Stamps

Actual County Cost of Program/Activity 2012: \$479,046

<u>Service Provided:</u> Provide food assistance to reduce hunger and malnutrition by supplementing the food purchasing of eligible low income (eligible) individuals

Population Served: County residents who qualify as eligible recipients

Home Energy Assistance Program Administration

Actual County Cost of Program/Activity 2012: \$199,120

Service Provided: Administration of HEAP

<u>Population Served:</u> County residents who qualify as eligible recipients

Employment for TANF, Safety Net and Food Stamps Program

Actual County Cost of Program/Activity 2012: \$0

Service Provided: Administration of employment programs

Population Served: County residents who qualify as eligible recipients

SSI Maximization

Actual County Cost of Program/Activity 2012: \$0

Service Provided: Administration of SSI Maximization Program

Population Served: County residents who qualify as eligible recipients

Domestic Violence Program

Actual County Cost of Program/Activity 2012: \$0

Service Provided: Administration of Domestic Violence Programs across Temporary Assistance Screenings and referrals

Population Served: County residents who qualify as eligible recipients

Temporary Assistance - Temporary Housing Administration

Actual County Cost of Program/Activity 2012: \$0

Service Provided: Administration of Temporary Housing Programs Screening and referrals case mgmt

Population Served: County residents who qualify as eligible recipients

Temporary Assistance - Drug and Alcohol Program Administration

Actual County Cost of Program/Activity 2012: \$0

<u>Service Provided:</u> Administration of Drug and Alcohol Program Screenings and referrals

Population Served: County residents who qualify as eligible recipients

Safety Net Program Administration

Actual County Cost of Program/Activity 2012: \$267,007

Service Provided: Administration of Safety Net programs

Population Served: County residents who qualify as eligible recipients

Temporary Assistance Program Administration

Actual County Cost of Program/Activity 2012: \$0

Service Provided: Administration of Temporary Assistance programs

Population Served: County residents who qualify as eligible recipients

Administration of Medical Assistance Program

Actual County Cost of Program/Activity 2012: \$0

<u>Service Provided:</u> Determination of Medicaid eligibility: SSI cases, Foster Care cases, nursing Home, Community, Medicare, restricted recipient program; document processing, eligibility recertification, spend downs, coverage issues, insurance providers, SSA contact/DCAP

<u>Population Served:</u> County residents who qualify as eligible recipients

Family Services Legal Department

Actual County Cost of Program/Activity 2012: \$144,950

<u>Service Provided:</u> Legal advice in all areas of family court law; represent DFS in Child Protective Services cases, removal of children, PINS, Juvenile Delinquent proceedings, petitions written, Foster Care actions; TPR petitions; Adult Services, fair hearings, guardianships, Support cases, Fraud cases HIPAA compliance office for County; Supervise the SIU unit and CSEU unit of DFS

Population Served: Sullivan County, Family Services departments

Special Investigations Unit

Actual County Cost of Program/Activity 2012: \$214,159

Service Provided: Investigations of eligibility on all applications, allegations of fraud, recoupment, Front End Detections, Burials

Population Served: Sullivan County, Applicants for Temporary Assistance/Medical Assistance/Services

Child Support Enforcement Unit/Support Collections

Actual County Cost of Program/Activity 2012: \$(518,029)

<u>Service Provided:</u> Establish support; Enforce and collect support in private support cases and in cases involving children in foster care and receiving public assistance; locate missing parents; establish paternity; medical support; investigation of financials; credit bureau checks; IRS tax refund offset; lottery intercepts; property executions; etc.

Population Served: Children in private custody, foster care, etc.

Child Protective Services

Actual County Cost of Program/Activity 2012: \$0

<u>Service Provided:</u> Investigate all reports of child abuse and maltreatment and determine if report is indicated; Provide rehabilitative services to indicated case to remediate family problems and prevent further occurrences (services are CPS cases with preventive unit)

Population Served: Sullivan County youth and families

Child Welfare, Preventive Services

Actual County Cost of Program/Activity 2012: \$171,978

<u>Service Provided:</u> Case management services to maintain child in the home which must include day care, homemaker services, parent training, parent aid, transportation, clinical services, housing services, subsidies, 24 hour emergency services (cash, goods shelter); the services are usually provided through vendor contracts

Population Served: Sullivan County youth and families

Adult Services

Actual County Cost of Program/Activity 2012: \$54,230

<u>Service Provided:</u> Adult Protective, Representative Payee (assigned by Social Security Administration), Long Term Home Health Care; PCA; Guardianships; Information/referral; Case management; Transportation; Application assistance; HEAP/Temporary Assistance/Housing

Population Served: Sullivan County residents in need of services

Foster Care

Actual County Cost of Program/Activity 2012: \$520,346

Service Provided: Administration of Foster Care programs

Population Served: 60-86 children per year

Day Care

Actual County Cost of Program/Activity 2012: \$227,734

<u>Service Provided:</u> Day care assistance is provided to eligible families with children under the age of 13 in need for employment and/or treatment.

<u>Population Served:</u> Eligible families (up to 200% of the poverty level)

Services Contracts

Actual County Cost of Program/Activity 2012: \$60,655

Service Provided: Preventive Services; Rehabilitative Services; Detention Prevention; Parent Training & Aid

Population Served: Eligible recipients for various programs

Medical Assistance: Health Insurance Premiums

Actual County Cost of Program/Activity 2012: (\$48,994)

<u>Service Provided:</u> Medicaid eligibility/recertification, SSI cases, Foster Care cases, Nursing Home, Community, Medicare, restricted recipient program document processing, spend downs, coverage issues, insurance providers, SSA contact/D CAP backup

Population Served: Low income eligible individuals/disabled

Medical Assistance: Medicaid

Actual County Cost of Program/Activity 2012: \$21,762,531

Service Provided: County share of Medicaid program

Population Served: Individuals who meet eligibility requirements

Family Assistance

Actual County Cost of Program/Activity 2012: \$475,883

<u>Service Provided:</u> Temporary Assistance provided to eligible households that have a minor dependent child living with a parent or caretaker relative. Includes many types of assistance, including fuel, housing assistance, can include multiple types of aid (Food Stamps, Medical Assistance, daycare transportation, etc.), supplemental to rent, security deposits, etc.

<u>Population Served:</u> Eligible families, adults and juveniles.

Children Services/Foster Care/Handicapped CSE - Schools/Independent Living

Actual County Cost of Program/Activity 2012: \$1,150,454

<u>Service Provided:</u> Case management, transportation, supervision, legal petitions, court reports, foster home recruitment and training, residential arrangements for court ordered placements, regulatory reports and contacts, adoption activities, home studies, reports, locate discharge resources, assure medical education needs

Population Served: Abuse, neglected and abandoned children, persons in need of Supervision (PINS)

Juvenile Delinquent Care

Actual County Cost of Program/Activity 2012: \$160,494

Service Provided: Court ordered placements, case management, aftercare, non secure detention residential placements

Population Served: Juvenile delinquents in institutions, plus children going in and out of Non secure Detention

State Training School

Actual County Cost of Program/Activity 2012: \$288,521

Service Provided: Youth in custody of OCFS and placed in secure facilities

Population Served: Juvenile delinquents

Safety Net

Actual County Cost of Program/Activity 2012: \$2,856,686

<u>Service Provided:</u> Temporary Assistance to eligible individuals with no minors in household only when standard of need may not be met by other programs. Cash and non cash assistance; CASE type 12 drug/alcohol; shelter and utility assistance (exceptions - HIV dx)

Population Served: Needy individuals who are not eligible for Family Assistance

Emergency Aid for Adults

Actual County Cost of Program/Activity 2012: \$83,227

<u>Service Provided:</u> Emergency assistance to individuals; families for single type issues/events; may assist with utilities when HEAP is not open, etc.; non-recurring expense; also handles veteran burials

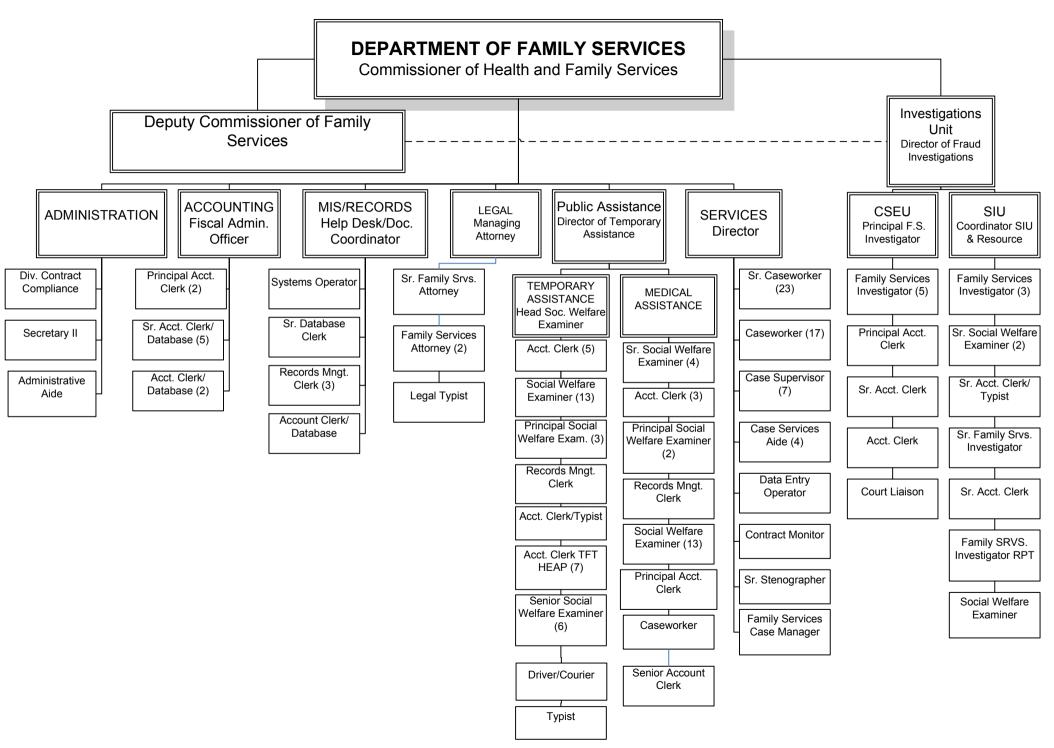
<u>Population Served:</u> Needy eligible individuals and families in need of limited emergency assistance

Home Energy Assistance Program (HEAP)

Actual County Cost of Program/Activity 2012: \$(141,082)

<u>Service Provided:</u> Federally funded home energy assistance program to assist low-income (eligible) households in meeting energy expenses

<u>Population Served:</u> Income Eligible households with or without children



DFS GENERAL ADMINISTRATION

	AMENDED	REQUESTED	RECOMMENDED	ADOPTED
Personal Services:	2013	2014	2014	2014
COMM DIV HEALTH & FAMILY SERV	1	1	1	1
DEPUTY COMM OF FAMILY SERVICES	1	1	1	1
DIVISION CONTRACT COMPLIANCE OFC	1	1	1	1
MANAGING ATTORNEY	0	0	0	1
SECY II-COMM HEALTH FAMILY SVCS	1	1	1	1
	4	4	4	

POSITION NUMBER		2013 BUDGET AMENDED	2014 BUDGET REQUESTED	2014 BUDGET RECOMMENDED	2014 BUDGET ADOPTED
A-6010-38	DFS GENERAL ADMINISTRATION				
	MANAGING ATTORNEY	\$0	\$0	\$0	\$80,000
2010	COMM DIV HEALTH & FAMILY SERV	\$86,000	\$86,000	\$86,000	\$86,000
2596	SECY II-COMM HEALTH FAMILY SVCS	\$40,322	\$40,322	\$40,322	\$40,322
2733	DEPUTY COMM OF FAMILY SERVICES	\$76,076	\$76,076	\$76,076	\$76,076
2735	DIVISION CONTRACT COMPLIANCE OFC	\$54,340	\$54,340	\$54,340	\$54,340

DFS - ACCOUNTING

	AMENDED	REQUESTED	RECOMMENDED	ADOPTED
Personal Services:	2013	2014	2014	2014
ACCOUNT CLERK/DATABASE	2	2	2	2
FISCAL ADMINISTRATIVE OFFICER	1	1	1	1
PRINCIPAL ACCOUNT CLERK	2	2	2	2
SENIOR ACCOUNT CLERK/DATABASE	5	5	5	5
	10	10	10	10

POSITION	POSITION	2013 BUDGET	2014 BUDGET	2014 BUDGET	2014 BUDGET
NUMBER	DESCRIPTION	AMENDED	REQUESTED	RECOMMENDED	ADOPTED
A-6010-50	DFS - ACCOUNTING				
151	ACCOUNT CLERK/DATABASE	\$30,746	\$30,746	\$30,746	\$30,746
780	PRINCIPAL ACCOUNT CLERK	\$38,054	\$38,054	\$38,054	\$38,054
978	PRINCIPAL ACCOUNT CLERK	\$33,237	\$33,237	\$33,237	\$33,237
2360	FISCAL ADMINISTRATIVE OFFICER	\$70,642	\$70,642	\$70,642	\$70,642
2688	SENIOR ACCOUNT CLERK/DATABASE	\$27,534	\$28,910	\$28,910	\$28,910
2689	SENIOR ACCOUNT CLERK/DATABASE	\$32,203	\$32,203	\$32,203	\$32,203
2690	SENIOR ACCOUNT CLERK/DATABASE	\$32,203	\$32,203	\$32,203	\$32,203
2691	SENIOR ACCOUNT CLERK/DATABASE	\$32,203	\$32,203	\$32,203	\$32,203
2693	ACCOUNT CLERK/DATABASE	\$22,457	\$27,008	\$27,008	\$27,008
2716	SENIOR ACCOUNT CLERK/DATABASE	\$34,621	\$34,621	\$34,621	\$34,621

DFS - MIS/RECORDS

	AMENDED	REQUESTED	RECOMMENDED	ADOPTED
Personal Services:	2013	2014	2014	2014
ACCOUNT CLERK/DATABASE	1	1	1	1
HELP DESK/DOCUMENTATION COORD	1	1	1	1
RECORDS MANAGEMENT CLERK	3	3	3	3
SENIOR DATABASE CLERK	1	1	1	1
SYSTEMS OPERATOR	1	1	1	1
	7	7	7	7

POSITION	POSITION	2013 BUDGET	2014 BUDGET	2014 BUDGET	2014 BUDGET
NUMBER	DESCRIPTION	AMENDED	REQUESTED	RECOMMENDED	ADOPTED
A-6010-51	DFS - MIS/RECORDS				
278	ACCOUNT CLERK/DATABASE	\$27,281	\$27,281	\$27,281	\$27,281
693	SYSTEMS OPERATOR	\$40,182	\$40,182	\$40,182	\$40,182
1637	SENIOR DATABASE CLERK	\$29,676	\$29,676	\$29,676	\$29,676
1868	RECORDS MANAGEMENT CLERK	\$29,640	\$29,640	\$29,640	\$29,640
2222	RECORDS MANAGEMENT CLERK	\$23,325	\$24,553	\$24,553	\$24,553
2243	RECORDS MANAGEMENT CLERK	\$23,325	\$24,553	\$24,553	\$24,553
2551	HELP DESK/DOCUMENTATION COORD	\$44,020	\$44,020	\$44,020	\$44,020

DFS - TEMPORARY ASSISTANCE

	AMENDED	REQUESTED	RECOMMENDED	ADOPTED
Personal Services:	2013	2014	2014	2014
ACCOUNT CLERK	5	5	5	5
ACCOUNT CLERK TFT	4	7	7	7
ACCOUNT CLERK/TYPIST	1	1	1	1
DIR TEMPORARY ASSISTANCE	1	1	1	1
DRIVER/COURIER	1	1	1	1
HEAD SOCIAL WELFARE EXAMINER	1	1	1	1
PRINCIPAL SOCIAL WELFARE EXAM	4	3	3	3
RECORDS MANAGEMENT CLERK	1	1	1	1
SENIOR SOCIAL WELFARE EXAMINER	6	6	6	6
SOCIAL WELFARE EXAMINER	13	13	13	13
TYPIST	1	1	1	1
	38	40	40	40

POSITION	POSITION	2013 BUDGET	2014 BUDGET	2014 BUDGET	2014 BUDGET
NUMBER	DESCRIPTION	AMENDED	REQUESTED	RECOMMENDED	ADOPTED
A-6010-52	DFS - TEMPORARY ASSISTANCE				
	ACCOUNT CLERK TFT	\$0	\$15,667	\$15,667	\$15,667
	ACCOUNT CLERK TFT	\$0	\$15,667	\$15,667	\$15,667
	ACCOUNT CLERK TFT	\$0	\$15,667	\$15,667	\$15,667
55	ACCOUNT CLERK	\$24,951	\$24,951	\$24,951	\$24,951
73	SENIOR SOCIAL WELFARE EXAMINER	\$39,644	\$39,644	\$39,644	\$39,644
75	SENIOR SOCIAL WELFARE EXAMINER	\$38,954	\$34,709	\$34,709	\$34,709
76	PRINCIPAL SOCIAL WELFARE EXAM	\$42,070	\$0	\$0	\$0
109	PRINCIPAL SOCIAL WELFARE EXAM	\$48,362	\$48,362	\$48,362	\$48,362
159	PRINCIPAL SOCIAL WELFARE EXAM	\$48,364	\$48,364	\$48,364	\$48,364
262	PRINCIPAL SOCIAL WELFARE EXAM	\$45,381	\$45,381	\$45,381	\$45,381
268	SENIOR SOCIAL WELFARE EXAMINER	\$47,993	\$47,993	\$47,993	\$47,993
282	HEAD SOCIAL WELFARE EXAMINER	\$52,716	\$52,716	\$52,716	\$52,716
295	SOCIAL WELFARE EXAMINER	\$34,544	\$34,544	\$34,544	\$34,544
388	ACCOUNT CLERK	\$24,951	\$22,457	\$22,457	\$22,457
439	SENIOR SOCIAL WELFARE EXAMINER	\$44,172	\$44,172	\$44,172	\$44,172
448	SOCIAL WELFARE EXAMINER	\$32,817	\$32,817	\$32,817	\$32,817
468	ACCOUNT CLERK	\$21,334	\$22,457	\$22,457	\$22,457
589	SOCIAL WELFARE EXAMINER	\$34,544	\$34,544	\$34,544	\$34,544
658	SOCIAL WELFARE EXAMINER	\$34,544	\$34,544	\$34,544	\$34,544
744	SOCIAL WELFARE EXAMINER	\$31,090	\$31,090	\$31,090	\$31,090
805	SOCIAL WELFARE EXAMINER	\$34,780	\$34,780	\$34,780	\$34,780
809	SOCIAL WELFARE EXAMINER	\$31,090	\$31,090	\$31,090	\$31,090
979	RECORDS MANAGEMENT CLERK	\$27,281	\$27,281	\$27,281	\$27,281
1058	ACCOUNT CLERK/TYPIST	\$28,338	\$28,338	\$28,338	\$28,338
					. ,

POSITION	POSITION	2013 BUDGET	2014 BUDGET	2014 BUDGET	2014 BUDGET
NUMBER	DESCRIPTION	AMENDED	REQUESTED	RECOMMENDED	ADOPTED
A-6010-52	DFS - TEMPORARY ASSISTANCE				
1140	SOCIAL WELFARE EXAMINER	\$45,549	\$45,549	\$45,549	\$45,549
1210	TYPIST	\$22,457	\$24,703	\$24,703	\$24,703
1219	DRIVER/COURIER	\$24,254	\$27,008	\$27,008	\$27,008
1610	SOCIAL WELFARE EXAMINER	\$31,090	\$31,090	\$31,090	\$31,090
2251	SENIOR SOCIAL WELFARE EXAMINER	\$42,367	\$42,367	\$42,367	\$42,367
2289	ACCOUNT CLERK	\$21,334	\$24,703	\$24,703	\$24,703
2367	SOCIAL WELFARE EXAMINER	\$34,544	\$31,090	\$31,090	\$31,090
2494	SOCIAL WELFARE EXAMINER	\$34,780	\$34,780	\$34,780	\$34,780
2666	ACCOUNT CLERK TFT	\$11,229	\$15,667	\$15,667	\$15,667
2668	ACCOUNT CLERK	\$24,951	\$22,457	\$22,457	\$22,457
2669	SENIOR SOCIAL WELFARE EXAMINER	\$38,954	\$38,954	\$38,954	\$38,954
2683	SOCIAL WELFARE EXAMINER	\$34,544	\$34,544	\$34,544	\$34,544
2684	SOCIAL WELFARE EXAMINER	\$34,544	\$34,544	\$34,544	\$34,544
2780	ACCOUNT CLERK TFT	\$11,229	\$15,667	\$15,667	\$15,667
2781	ACCOUNT CLERK TFT	\$11,229	\$15,667	\$15,667	\$15,667
2869	ACCOUNT CLERK TFT	\$11,229	\$15,667	\$15,667	\$15,667
2911	DIR TEMPORARY ASSISTANCE	\$70,000	\$70,000	\$70,000	\$70,000

DFS - MEDICAL ASSISTANCE

	AMENDED	REQUESTED	RECOMMENDED	ADOPTED
Personal Services:	2013	2014	2014	2014
ACCOUNT CLERK	3	3	3	3
CASEWORKER	1	1	1	1
HEAD SOCIAL WELFARE EXAMINER	1	0	0	0
PRINCIPAL ACCOUNT CLERK	1	1	1	1
PRINCIPAL SOCIAL WELFARE EXAM	2	2	2	2
RECORDS MANAGEMENT CLERK	1	1	1	1
SENIOR SOCIAL WELFARE EXAMINER	4	4	4	4
SENIOR TYPIST	1	1	1	1
SOCIAL WELFARE EXAMINER	13	13	13	13
	27	26	26	26

POSITION	POSITION	2013 BUDGET	2014 BUDGET	2014 BUDGET	2014 BUDGET
NUMBER	DESCRIPTION	AMENDED	REQUESTED	RECOMMENDED	ADOPTED
A-6010-53	DFS - MEDICAL ASSISTANCE				
32	PRINCIPAL SOCIAL WELFARE EXAM	\$42,816	\$42,816	\$42,816	\$42,816
59	SENIOR SOCIAL WELFARE EXAMINER	\$38,954	\$38,954	\$38,954	\$38,954
119	ACCOUNT CLERK	\$21,334	\$22,457	\$22,457	\$22,457
123	SOCIAL WELFARE EXAMINER	\$34,780	\$34,780	\$34,780	\$34,780
138	SENIOR SOCIAL WELFARE EXAMINER	\$38,954	\$38,954	\$38,954	\$38,954
153	SOCIAL WELFARE EXAMINER	\$34,780	\$34,780	\$34,780	\$34,780
255	SENIOR SOCIAL WELFARE EXAMINER	\$39,644	\$39,644	\$39,644	\$39,644
257	SENIOR TYPIST	\$29,676	\$29,676	\$29,676	\$29,676
336	HEAD SOCIAL WELFARE EXAMINER	\$51,523	\$0	\$0	\$0
356	SOCIAL WELFARE EXAMINER	\$34,780	\$34,780	\$34,780	\$34,780
504	SOCIAL WELFARE EXAMINER	\$34,544	\$34,544	\$34,544	\$34,544
582	SOCIAL WELFARE EXAMINER	\$34,780	\$34,780	\$34,780	\$34,780
595	SENIOR SOCIAL WELFARE EXAMINER	\$38,953	\$38,953	\$38,953	\$38,953
742	SOCIAL WELFARE EXAMINER	\$34,780	\$34,780	\$34,780	\$34,780
921	PRINCIPAL ACCOUNT CLERK	\$35,474	\$35,474	\$35,474	\$35,474
992	SOCIAL WELFARE EXAMINER	\$34,544	\$34,544	\$34,544	\$34,544
1269	ACCOUNT CLERK	\$33,852	\$33,852	\$33,852	\$33,852
1697	CASEWORKER	\$43,094	\$43,094	\$43,094	\$43,094
1913	SOCIAL WELFARE EXAMINER	\$34,780	\$31,090	\$31,090	\$31,090
2421	SOCIAL WELFARE EXAMINER	\$34,780	\$34,780	\$34,780	\$34,780
2422	SOCIAL WELFARE EXAMINER	\$34,544	\$34,544	\$34,544	\$34,544
2493	PRINCIPAL SOCIAL WELFARE EXAM	\$42,816	\$42,816	\$42,816	\$42,816
2495	RECORDS MANAGEMENT CLERK	\$24,553	\$27,008	\$27,008	\$27,008
2598	SOCIAL WELFARE EXAMINER	\$34,780	\$34,780	\$34,780	\$34,780
2899	SOCIAL WELFARE EXAMINER	\$31,090	\$31,090	\$31,090	\$31,090
2900	SOCIAL WELFARE EXAMINER	\$31,090	\$31,090	\$31,090	\$31,090
					502

POSITION	POSITION	2013 BUDGET	2014 BUDGET	2014 BUDGET	2014 BUDGET
NUMBER	DESCRIPTION	AMENDED	REQUESTED	RECOMMENDED	ADOPTED
A-6010-53 2901	DFS - MEDICAL ASSISTANCE ACCOUNT CLERK	\$21,334	\$21,334	\$21,334	\$21,334

DFS - LEGAL

	AMENDED	REQUESTED	RECOMMENDED	ADOPTED
Personal Services:	2013	2014	2014	2014
FAMILY SERVICES ATTORNEY	2	2	2	2
LEGAL TYPIST	1	1	1	1
SENIOR FAMILY SVS ATTORNEY	1	1	1	1
		<u></u>		4

POSITION	POSITION	2013 BUDGET	2014 BUDGET	2014 BUDGET	2014 BUDGET
NUMBER	DESCRIPTION	AMENDED	REQUESTED	RECOMMENDED	ADOPTED
A-6010-54	DFS - LEGAL				
296	LEGAL TYPIST	\$32,281	\$32,281	\$32,281	\$32,281
642	FAMILY SERVICES ATTORNEY	\$76,822	\$76,822	\$76,822	\$76,822
1954	SENIOR FAMILY SVS ATTORNEY	\$76,220	\$76,220	\$76,220	\$76,220
2508	FAMILY SERVICES ATTORNEY	\$70,642	\$70,642	\$70,642	\$70,642

Department of Family Services

DFS - SPECIAL INVESTIGATIONS

	AMENDED	REQUESTED	RECOMMENDED	ADOPTED
Personal Services:	2013	2014	2014	2014
COORD SPEC INVESTIG & RESOURCE	1	1	1	1
DIRECTOR OF FRAUD INVESTIGATIONS	1	1	1	1
FAMILY SCVS INVESTIGATOR RPT	1	1	1	1
FAMILY SVCS INVESTIGATOR	3	3	3	3
SENIOR ACCOUNT CLERK	1	1	1	1
SENIOR ACCOUNT CLERK/TYPIST	1	1	1	1
SENIOR FAMILY SVCS INVESTIGATO	1	1	1	1
SENIOR SOCIAL WELFARE EXAMINER	2	2	2	2
SOCIAL WELFARE EXAMINER	0	1	1	1
	11	12	12	12

POSITION	POSITION	2013 BUDGET	2014 BUDGET	2014 BUDGET	2014 BUDGET
NUMBER	DESCRIPTION	AMENDED	REQUESTED	RECOMMENDED	ADOPTED
A-6010-55	DFS - SPECIAL INVESTIGATIONS				
324	SENIOR SOCIAL WELFARE EXAMINER	\$47,114	\$38,954	\$38,954	\$38,954
354	COORD SPEC INVESTIG & RESOURCE	\$50,020	\$50,020	\$50,020	\$50,020
459	FAMILY SVCS INVESTIGATOR	\$37,565	\$37,565	\$37,565	\$37,565
469	SOCIAL WELFARE EXAMINER	\$0	\$31,090	\$31,090	\$31,090
514	FAMILY SVCS INVESTIGATOR	\$36,707	\$36,707	\$36,707	\$36,707
994	SENIOR ACCOUNT CLERK/TYPIST	\$37,803	\$37,803	\$37,803	\$37,803
2209	SENIOR FAMILY SVCS INVESTIGATO	\$47,189	\$47,189	\$47,189	\$47,189
2242	FAMILY SVCS INVESTIGATOR	\$40,292	\$33,037	\$33,037	\$33,037
2492	SENIOR ACCOUNT CLERK	\$28,192	\$28,192	\$28,192	\$28,192
2674	SENIOR SOCIAL WELFARE EXAMINER	\$45,289	\$38,953	\$38,953	\$38,953
2833	FAMILY SCVS INVESTIGATOR RPT	\$14,293	\$14,293	\$14,293	\$14,293
2909	DIRECTOR OF FRAUD INVESTIGATIONS	\$70,000	\$70,000	\$70,000	\$70,000

Department of Family Services

DFS - CHILD SUPPORT

	AMENDED	REQUESTED	RECOMMENDED	ADOPTED
Personal Services:	2013	2014	2014	2014
ACCOUNT CLERK	1	1	1	1
COURT LIAISON	1	1	1	1
FAMILY SVCS INVESTIGATOR	5	5	5	5
PRINCIPAL ACCOUNT CLERK	1	1	1	1
PRINCIPAL FAM SVCS-INVESTIGATOR	1	1	1	1
SENIOR ACCOUNT CLERK	1	1	1	1
SENIOR ACCOUNT CLERK/TYPIST	1	0	0	0
	11	10	10	10

POSITION	POSITION	2013 BUDGET	2014 BUDGET	2014 BUDGET	2014 BUDGET
NUMBER	DESCRIPTION	AMENDED	REQUESTED	RECOMMENDED	ADOPTED
A-6010-56	DFS - CHILD SUPPORT				
18	FAMILY SVCS INVESTIGATOR	\$32,203	\$32,203	\$32,203	\$32,203
49	COURT LIAISON	\$41,782	\$41,782	\$41,782	\$41,782
70	FAMILY SVCS INVESTIGATOR	\$37,305	\$33,037	\$33,037	\$33,037
182	PRINCIPAL ACCOUNT CLERK	\$34,779	\$34,779	\$34,779	\$34,779
260	FAMILY SVCS INVESTIGATOR	\$36,707	\$36,707	\$36,707	\$36,707
309	FAMILY SVCS INVESTIGATOR	\$42,543	\$42,543	\$42,543	\$42,543
877	SENIOR ACCOUNT CLERK/TYPIST	\$32,203	\$0	\$0	\$0
910	ACCOUNT CLERK	\$24,951	\$24,951	\$24,951	\$24,951
1049	FAMILY SVCS INVESTIGATOR	\$37,565	\$37,565	\$37,565	\$37,565
1914	SENIOR ACCOUNT CLERK	\$29,676	\$29,676	\$29,676	\$29,676
2358	PRINCIPAL FAM SVCS-INVESTIGATOR	\$52,232	\$52,232	\$52,232	\$52,232

Department of Family Services

DFS-SERVICES

	AMENDED	REQUESTED	RECOMMENDED	ADOPTED
Personal Services:	2013	2014	2014	2014
ADMINISTRATIVE AIDE	1	1	1	1
CASE SERVICE AIDE	4	4	4	4
CASE SUPERVISOR	7	7	7	7
CASEWORKER	16	17	17	17
CONTRACT MONITOR	1	1	1	1
DATA ENTRY OPERATOR	1	1	1	1
DIR SERVICES	1	1	1	1
FAMILY SVCS CASE MANAGER	1	1	1	1
SENIOR CASEWORKER	20	23	23	23
SENIOR STENOGRAPHER	1	1	1	1
	53	57	57	

POSITION	POSITION	2013 BUDGET	2014 BUDGET	2014 BUDGET	2014 BUDGET
NUMBER	DESCRIPTION	AMENDED	REQUESTED	RECOMMENDED	ADOPTED
A-6010-57	DFS-SERVICES				
	SENIOR CASEWORKER	\$0	\$44,497	\$44,497	\$44,497
	SENIOR CASEWORKER	\$0	\$44,497	\$44,497	\$44,497
	SENIOR CASEWORKER	\$0	\$44,497	\$44,497	\$44,497
3	SENIOR CASEWORKER	\$44,497	\$44,497	\$44,497	\$44,497
15	SENIOR CASEWORKER	\$44,402	\$44,402	\$44,402	\$44,402
67	SENIOR CASEWORKER	\$44,401	\$44,401	\$44,401	\$44,401
78	CASEWORKER	\$34,709	\$38,180	\$38,180	\$38,180
103	CASE SUPERVISOR	\$48,443	\$48,443	\$48,443	\$48,443
140	CASE SUPERVISOR	\$55,900	\$55,900	\$55,900	\$55,900
178	SENIOR CASEWORKER	\$44,855	\$44,855	\$44,855	\$44,855
183	SENIOR CASEWORKER	\$38,046	\$40,048	\$40,048	\$40,048
196	CASE SUPERVISOR	\$59,060	\$59,060	\$59,060	\$59,060
209	SENIOR CASEWORKER	\$52,523	\$52,523	\$52,523	\$52,523
214	SENIOR CASEWORKER	\$52,188	\$52,188	\$52,188	\$52,188
229	SENIOR CASEWORKER	\$48,264	\$48,264	\$48,264	\$48,264
241	SENIOR CASEWORKER	\$44,497	\$44,497	\$44,497	\$44,497
243	SENIOR STENOGRAPHER	\$36,976	\$36,976	\$36,976	\$36,976
286	SENIOR CASEWORKER	\$44,855	\$44,855	\$44,855	\$44,855
387	SENIOR CASEWORKER	\$44,497	\$44,497	\$44,497	\$44,497
616	CASEWORKER	\$38,566	\$38,566	\$38,566	\$38,566
645	CASEWORKER	\$34,709	\$38,180	\$38,180	\$38,180
729	SENIOR CASEWORKER	\$40,048	\$44,497	\$44,497	\$44,497
763	SENIOR CASEWORKER	\$44,855	\$44,855	\$44,855	\$44,855
783	CASE SERVICE AIDE	\$25,373	\$27,008	\$27,008	\$27,008
904	CASEWORKER	\$39,644	\$39,644	\$39,644	\$39,644
					• •

POSITION	POSITION	2013 BUDGET	2014 BUDGET	2014 BUDGET	2014 BUDGET
NUMBER	DESCRIPTION	AMENDED	REQUESTED	RECOMMENDED	ADOPTED
A-6010-57	DFS-SERVICES				
991	CASEWORKER	\$0	\$39,643	\$39,643	\$39,643
1056	CASE SERVICE AIDE	\$29,676	\$29,676	\$29,676	\$29,676
1125	CASEWORKER	\$39,644	\$39,644	\$39,644	\$39,644
1137	CASEWORKER	\$38,566	\$38,566	\$38,566	\$38,566
1149	CASEWORKER	\$39,643	\$34,709	\$34,709	\$34,709
1202	CASEWORKER	\$45,247	\$45,247	\$45,247	\$45,247
1203	CASEWORKER	\$42,501	\$42,501	\$42,501	\$42,501
1241	CASEWORKER	\$38,566	\$38,566	\$38,566	\$38,566
1299	CASEWORKER	\$39,473	\$39,473	\$39,473	\$39,473
1312	CASEWORKER	\$39,644	\$39,644	\$39,644	\$39,644
1318	CASEWORKER	\$39,644	\$39,644	\$39,644	\$39,644
1332	CASE SERVICE AIDE	\$29,676	\$29,676	\$29,676	\$29,676
1342	DATA ENTRY OPERATOR	\$27,281	\$27,281	\$27,281	\$27,281
1682	SENIOR CASEWORKER	\$44,497	\$44,497	\$44,497	\$44,497
1715	CASE SERVICE AIDE	\$33,550	\$33,550	\$33,550	\$33,550
2051	DIR SERVICES	\$70,642	\$70,642	\$70,642	\$70,642
2140	CASEWORKER	\$39,644	\$39,644	\$39,644	\$39,644
2172	SENIOR CASEWORKER	\$47,374	\$47,374	\$47,374	\$47,374
2173	SENIOR CASEWORKER	\$44,497	\$44,497	\$44,497	\$44,497
2174	CONTRACT MONITOR	\$36,707	\$36,707	\$36,707	\$36,707
2310	SENIOR CASEWORKER	\$44,855	\$44,855	\$44,855	\$44,855
2338	SENIOR CASEWORKER	\$44,855	\$44,855	\$44,855	\$44,855
2357	CASE SUPERVISOR	\$55,900	\$55,900	\$55,900	\$55,900
2364	CASE SUPERVISOR	\$55,900	\$55,900	\$55,900	\$55,900
2387	FAMILY SVCS CASE MANAGER	\$41,532	\$41,532	\$41,532	\$41,532
2420	CASEWORKER	\$32,974	\$34,709	\$34,709	\$34,709
2427	CASE SUPERVISOR	\$48,443	\$48,443	\$48,443	\$48,443
2599	SENIOR CASEWORKER	\$44,855	\$44,855	\$44,855	\$44,855
2600	SENIOR CASEWORKER	\$44,497	\$44,497	\$44,497	\$44,497
2717	ADMINISTRATIVE AIDE	\$37,546	\$37,546	\$37,546	\$37,546
2724	CASEWORKER	\$38,566	\$38,566	\$38,566	\$38,566
2754	CASE SUPERVISOR	\$54,733	\$54,733	\$54,733	\$54,733

Account Number	Description	2013 AMENDED BUDGET	2014 DEPARTMENT REQUEST	2014 RECOMMENDED	2014 ADOPTED
Department : A-6010- Budgetary Appropriat	38 - FAMILY SERVICES ADMINISTRATION - DFS GENERAL ADMINIST ions				
10.1011	REGULAR PAY	\$342,899	\$259,738	\$259,738	\$339,738
10.1012	OVERTIME PAY	\$3,200	\$0	\$0	\$0
10.1013	LONGEVITY	\$2,800	\$2,800	\$2,800	\$2,800
Total: Personal Servic		\$348,899	\$262,538	\$262,538	\$342,538
21.2105	AUTOMOTIVE EQUIP	\$68,280	\$61,000	\$61,000	\$61,000
Total: Equipment		\$68,280	\$61,000	\$61,000	\$61,000
40.4001	AGENCIES	\$620,910	\$717,479	\$717,479	\$717,479
40.4008	LEGAL SERVICES	\$7,282	\$6,300	\$6,300	\$6,300
40.4017	MEDICAL	\$6,000	\$6,500	\$6,500	\$6,500
40.4021	TRANSPORTATION	\$0	\$0	\$0	\$0
40.4035	COOPERATIVE EXTENSION	\$90,951	\$86,448	\$86,448	\$86,448
41.4101	GASOLINE EXPENSE	\$300	\$200	\$200	\$200
41.4102	LODGING	\$0	\$500	\$500	\$500
41.4103	MEALS	\$3,000	\$1,500	\$1,500	\$1,500
41.4104	MILEAGE/TOLLS	\$24,600	\$17,000	\$17,000	\$17,000
41.4105	REGISTRATION FEES	\$1,410	\$1,410	\$1,410	\$1,410
41.4106	REPAIRS/MAINTENANCE	\$94,700	\$94,700	\$94,700	\$94,700
41.4108	AUTO TRAVEL OTHER	\$25	\$25	\$25	\$25
42.4201	ADVERTISING	\$661	\$625	\$625	\$625
42.4203	OFFICE SUPPLIES	\$37,429	\$32,000	\$32,000	\$32,000
42.4204	POSTAGE	\$58,110	\$53,000	\$53,000	\$53,000
42.4205	PRINTING	\$34,426	\$33,250	\$33,250	\$33,250
42.4206	PUBLICATIONS	\$2,652	\$270	\$270	\$270
42.4207	FURNITURE	\$918	\$700	\$700	\$700
43.4301	SUPPLIES	\$17,758	\$13,000	\$13,000	\$13,000
43.4308	MIS CHARGEBACKS	\$82,408	\$80,000	\$80,000	\$80,000
43.4309	WMS CHARGEBACKS	\$21,745	\$80,000	\$80,000	\$80,000
44.4405	PHONE LAND LINES	\$30,000	\$26,500	\$26,500	\$26,500
44.4406	WIRELESS COMMUNICATIONS	\$26,640	\$22,000	\$22,000	\$22,000
45.4541	SM EQUIP TOOLS APPLNCS, SM ELECT	\$4,300	\$0		\$0
45.4543	FOOD	\$0	\$0	\$0	\$0
46.4602	EMPL MEAL ALLOWANCE	\$0 \$0	\$0	\$0	\$0
46.4607	ANSWERING SERVICE			\$0	\$3,001
46.4608	EMPL TUITION REFUNDS	\$3,001	\$3,001	\$3,001	\$3,001 \$1,500
	SPECIAL SERV/OTHER	\$2,000	\$1,500	\$1,500	
46.4609	•	\$(3,468)	\$0 #120	\$0	\$0 ¢130
46.4610	EMPL NOTARY/CERTIFICATION	\$180	\$120	\$120	\$120
46.4615	DFS BICS/MMIS EXPENSE	\$110	\$0	\$0	\$0
47.4702	EQUIP SERVICE/REPAIRS	\$135	\$0	\$0	\$0
47.4703	DUES	\$4,075	\$4,075	\$4,075	\$4,075
47.4704	STENOGRAPHIC SERVICES	\$200	\$250	\$250	\$250
47.4705	COUNSEL/WITNESS EXPENSE	\$300	\$100	\$100	\$100
47.4707	MAINTENANCE IN LIEU OF RENT	\$558,513	\$559,157	\$559,157	\$559,157
47.4708	INSURANCE	\$26,187	\$26,187	\$26,187	\$26,187
47.4709	INTERPRETERS FEES	\$650	\$600	\$600	\$600
47.4710	DEPT MISC/OTHER	\$10,941	\$15,050	\$15,050	\$15,050
47.4717	BLDG/PROP/EQUIP REPAIRS&MAINTNCE	\$0	\$0	\$0	\$0
47.4720	LABORATORY/XRAY EXPENSE	\$8,000	\$7,200	\$7,200	\$7,200
47.4726	SECURITY EXPENSE	\$160,000	\$142,680	\$142,680	\$142,680
47.4727	PROCESS SERVER FEES	\$10,000	\$10,000	\$10,000	\$10,000
47.4732	BLDG/PROP ELECTRONIC MONITORING	\$275	\$0	\$0	\$0

Account Number	Description	2013 AMENDED BUDGET	2014 DEPARTMENT REQUEST	2014 RECOMMENDED	2014 ADOPTED
Department : A-6010 Budgetary Appropriat	-38 - FAMILY SERVICES ADMINISTRATION - DFS GENERAL ADMINIST tions				
47.4733	INDIRECT COST ALLOCATION	\$728,706	\$728,706	\$728,706	\$728,706
47.4740	MEDICAL - OUTPATIENT SERVICES	\$(1,685)	\$0	\$0	\$0
47.4752	MISC PROGRAM EXP	\$129,565	\$104,557	\$104,557	\$104,557
47.4767	NYS/US REGLTRY FEES/FINES/ASSESS	\$50	\$0	\$0	\$0
Total: Contract Service	ces	\$2,803,960	\$2,876,590	\$2,876,590	\$2,876,590
80.8001	FICA AND MEDICARE	\$26,691	\$20,084	\$20,084	\$26,204
80.8002	HLTH INSUR ACTIVE EMPLOYEE	\$122,243	\$77,711	\$77,711	\$94,680
80.8005	RETIREMENT	\$48,560	\$40,037	\$40,037	\$40,037
80.8006	WORKERS COMPENSATION	\$14,838	\$13,127	\$13,127	\$13,127
80.8007	DISABILITY	\$504	\$452	\$452	\$452
Total: Employee Bene	efits	\$212,836	\$151,411	\$151,411	\$174,500
	Total Budgetary Appropriations for A-6010-38	\$3,433,975	\$3,351,539	\$3,351,539	\$3,454,628
Budgetary Revenues					
R1880.R138	RECOVERY - CHILD SUPPORT	\$(550)	\$0	\$0	\$0
R1880.R285	RECOVERY - REPAYMENT - 111G	\$0	\$0	\$0	\$0
R1894.R139	FAMILY SERV CHRG - CHILD SUPPRT COLLECT INCENTIVE	\$(36,500)	\$0	\$0	\$0
R1894.R247	FAMILY SERV CHRG - MISC FEE/REIMBURSMNT	\$(30,972)	\$(14,000)	\$(14,000)	\$(14,000)
Total: Departmental F	Revenue	\$(68,022)	\$(14,000)	\$(14,000)	\$(14,000)
R3610.R104	ST AID FAMILY SERV - ADMINISTRATION	\$(1,367)	\$(756)	\$(756)	\$(77,126)
R3610.R105	ST AID FAMILY SERV - ADMINISTRATION - FOOD SERVICE	\$(19,201)	\$0	\$0	\$0
Total: State Aid		\$(20,568)	\$(756)	\$(756)	\$(77,126)
R4610.R228	FED AID DFS ADMIN - JOBS TITLE XX	\$(40,264)	\$(135,593)	\$(135,593)	\$(261,259)
R4615.R167	FLEXBL FUND FR FAMILY SERV(FFFS) - DEPARTMENTAL AID	\$0	\$(222,473)	\$(222,473)	\$(222,473)
Total: Federal Aid		\$(40,264)	\$(358,066)	\$(358,066)	\$(483,732)
	Total Budgetary Revenues for A-6010-38 COUNTY SHARE	\$(128,854) \$3,305,121	\$(372,822) \$2,978,717	\$(372,822) \$2,978,717	\$(574,858) \$2,879,770

Account Number	Description	2013 AMENDED BUDGET	2014 DEPARTMENT REQUEST	2014 RECOMMENDED	2014 ADOPTED
Department : A-6010 Budgetary Appropria	D-50 - FAMILY SERVICES ADMINISTRATION - DFS - ACCOUNTING ations				
10.1011	REGULAR PAY	\$297,082	\$367,327	\$367,327	\$367,327
10.1012	OVERTIME PAY	\$3,860	\$0	\$0	\$0
10.1013	LONGEVITY	\$10,400	\$12,400	\$12,400	\$12,400
Total: Personal Serv	ices	\$311,342	\$379,727	\$379,727	\$379,727
46.4602	EMPL MEAL ALLOWANCE	\$0	\$0	\$0	\$0
Total: Contract Servi	ices	\$0	\$0	\$0	\$0
80.8001	FICA AND MEDICARE	\$23,714	\$29,164	\$29,164	\$29,164
80.8002	HLTH INSUR ACTIVE EMPLOYEE	\$136,591	\$130,694	\$130,694	\$128,220
80.8004	HLTH INSUR OPT OUT	\$0	\$1,500	\$1,500	\$1,500
80.8005	RETIREMENT	\$43,144	\$57,908	\$57,908	\$57,908
80.8006	WORKERS COMPENSATION	\$14,954	\$15,969	\$15,969	\$15,969
80.8007	DISABILITY	\$672	\$1,130	\$1,130	\$1,130
Total: Employee Ben	efits	\$219,075	\$236,365	\$236,365	\$233,891
	Total Budgetary Appropriations for A-6010-50	\$530,417	\$616,092	\$616,092	\$613,618
	COUNTY SHARE	\$530,417	\$616,092	\$616,092	\$613,618

Account Number	Description	2013 AMENDED BUDGET	2014 DEPARTMENT REQUEST	2014 RECOMMENDED	2014 ADOPTED
Department : A-6010 Budgetary Appropria	0-51 - FAMILY SERVICES ADMINISTRATION - DFS - MIS/RECORDS		-		-
10.1011	REGULAR PAY	\$225,904	\$225,155	\$225,155	\$225,155
10.1012	OVERTIME PAY	\$500	\$0	\$0	\$0
10.1013	LONGEVITY	\$6,300	\$6,800	\$6,800	\$6,800
Total: Personal Servi	ices	\$232,704	\$231,955	\$231,955	\$231,955
46.4602	EMPL MEAL ALLOWANCE	\$151	\$0	\$0	\$0
Total: Contract Servi	ces	\$151	\$0	\$0	\$0
80.8001	FICA AND MEDICARE	\$17,940	\$17,745	\$17,745	\$17,745
80.8002	HLTH INSUR ACTIVE EMPLOYEE	\$128,893	\$93,448	\$93,448	\$91,481
80.8005	RETIREMENT	\$33,130	\$35,373	\$35,373	\$35,373
80.8006	WORKERS COMPENSATION	\$11,483	\$11,598	\$11,598	\$11,598
80.8007	DISABILITY	\$588	\$791	\$791	\$791
Total: Employee Ben	efits	\$192,034	\$158,955	\$158,955	\$156,988
	Total Budgetary Appropriations for A-6010-51	\$424,889	\$390,910	\$390,910	\$388,943
	COUNTY SHARE	\$424,889	\$390,910	\$390,910	\$388,943

Account Number	Description	2013 AMENDED BUDGET	2014 DEPARTMENT REQUEST	2014 RECOMMENDED	2014 ADOPTED
Department : A-6010 Budgetary Appropria	0-52 - FAMILY SERVICES ADMINISTRATION - DFS - TEMPORARY ASSIStions				
10.1011	REGULAR PAY	\$1,156,421	\$1,321,692	\$1,321,692	\$1,321,692
10.1012	OVERTIME PAY	\$117,440	\$100,000	\$100,000	\$100,000
10.1013	LONGEVITY	\$33,400	\$31,600	\$31,600	\$31,600
10.1015	OTHER PAY	\$9,500	\$0	\$0	\$0
Total: Personal Servi	ces	\$1,316,761	\$1,453,292	\$1,453,292	\$1,453,292
46.4602	EMPL MEAL ALLOWANCE	\$3,587	\$0	\$0	\$0
Total: Contract Servi	ces	\$3,587	\$0	\$0	\$0
80.8001	FICA AND MEDICARE	\$100,871	\$111,177	\$111,177	\$111,177
80.8002	HLTH INSUR ACTIVE EMPLOYEE	\$502,776	\$507,144	\$507,144	\$497,596
80.8004	HLTH INSUR OPT OUT	\$750	\$0	\$0	\$0
80.8005	RETIREMENT	\$186,890	\$221,627	\$221,627	\$221,627
80.8006	WORKERS COMPENSATION	\$64,778	\$72,664	\$72,664	\$72,664
80.8007	DISABILITY	\$3,024	\$4,520	\$4,520	\$4,520
Total: Employee Ben	efits	\$859,089	\$917,132	\$917,132	\$907,584
	Total Budgetary Appropriations for A-6010-52	\$2,179,437	\$2,370,424	\$2,370,424	\$2,360,876
Budgetary Revenues					
R3610.R104	ST AID FAMILY SERV - ADMINISTRATION	\$(64,000)	\$0	\$0	\$0
Total: State Aid		\$(64,000)	\$0	\$0	\$0
R4610.R203	FED AID DFS ADMIN - FOOD STAMP	\$(693,259)	\$(742,174)	\$(742,174)	\$(742,174)
R4610.R228	FED AID DFS ADMIN - JOBS TITLE XX	\$(1,320,857)	\$(1,106,550)	\$(1,106,550)	\$(1,106,550)
R4615.R167	FLEXBL FUND FR FAMILY SERV(FFFS) - DEPARTMENTAL AID	\$(1,133,340)	\$(778,429)	\$(778,429)	\$(778,429)
Total: Federal Aid		\$(3,147,456)	\$(2,627,153)	\$(2,627,153)	\$(2,627,153)
	Total Budgetary Revenues for A-6010-52 COUNTY SHARE	\$(3,211,456) \$(1,032,019)	\$(2,627,153) \$(256,729)	\$(2,627,153) \$(256,729)	\$(2,627,153) \$(266,277)

Account Number	Description	2013 AMENDED BUDGET	2014 DEPARTMENT REQUEST	2014 RECOMMENDED	2014 ADOPTED
Department : A-6010 Budgetary Appropria	0-53 - FAMILY SERVICES ADMINISTRATION - DFS - MEDICAL ASSISTA tions				
10.1011	REGULAR PAY	\$1,004,275	\$914,894	\$914,894	\$914,894
10.1012	OVERTIME PAY	\$15,000	\$0	\$0	\$0
10.1013	LONGEVITY	\$27,600	\$26,800	\$26,800	\$26,800
Total: Personal Servi	ices	\$1,046,875	\$941,694	\$941,694	\$941,694
46.4602	EMPL MEAL ALLOWANCE	\$195	\$0	\$0	\$0
Total: Contract Servi	ces	\$195	\$0	\$0	\$0
80.8001	FICA AND MEDICARE	\$79,843	\$72,040	\$72,040	\$72,040
80.8002	HLTH INSUR ACTIVE EMPLOYEE	\$422,082	\$342,157	\$342,157	\$335,347
80.8005	RETIREMENT	\$145,264	\$143,608	\$143,608	\$143,608
80.8006	WORKERS COMPENSATION	\$50,791	\$47,085	\$47,085	\$47,085
80.8007	DISABILITY	\$2,436	\$2,938	\$2,938	\$2,938
Total: Employee Ben	efits	\$700,416	\$607,828	\$607,828	\$601,018
Budgetary Revenues	Total Budgetary Appropriations for A-6010-53	\$1,747,486	\$1,549,522	\$1,549,522	\$1,542,712
R3610.R104	ST AID FAMILY SERV - ADMINISTRATION	\$(1,557,316)	\$(1,557,316)	\$(1,557,316)	\$(1,557,316)
Total: State Aid R4610.R228	FED AID DFS ADMIN - JOBS TITLE XX	\$(1,557,316) \$(1,580,887)	\$(1,557,316) \$(1,605,032)	\$(1,557,316) \$(1,605,032)	\$(1,557,316) \$(1,605,032)
Total: Federal Aid	Tatal Budantana Barrana fan A 6000 F2	\$(1,580,887) \$(3,138,203)	\$(1,605,032) \$(3,163,348)	\$(1,605,032)	\$(1,605,032) \$(3,162,348)
	Total Budgetary Revenues for A-6010-53 COUNTY SHARE	\$(3,138,203) \$(1,390,717)	\$(3,162,348) \$(1,612,826)	\$(3,162,348) \$(1,612,826)	\$(3,162,348) \$(1,619,636)

Account Number	Description	2013 AMENDED BUDGET	2014 DEPARTMENT REQUEST	2014 RECOMMENDED	2014 ADOPTED
Department : A-6010 Budgetary Appropria	-54 - FAMILY SERVICES ADMINISTRATION - DFS - LEGAL tions				
10.1011	REGULAR PAY	\$255,965	\$254,321	\$254,321	\$254,321
10.1012	OVERTIME PAY	\$0	\$0	\$0	\$0
10.1013	LONGEVITY	\$7,000	\$7,300	\$7,300	\$7,300
Total: Personal Servi	ces	\$262,965	\$261,621	\$261,621	\$261,621
80.8001	FICA AND MEDICARE	\$20,117	\$20,014	\$20,014	\$20,014
80.8002	HLTH INSUR ACTIVE EMPLOYEE	\$70,217	\$72,804	\$72,804	\$71,254
80.8005	RETIREMENT	\$36,600	\$41,196	\$41,196	\$41,196
80.8006	WORKERS COMPENSATION	\$12,686	\$13,507	\$13,507	\$13,507
80.8007	DISABILITY	\$336	\$452	\$452	\$452
Total: Employee Bene	efits	\$139,956	\$147,973	\$147,973	\$146,423
	Total Budgetary Appropriations for A-6010-54	\$402,921	\$409,594	\$409,594	\$408,044
	COUNTY SHARE	\$402,921	\$409,594	\$409,594	\$408,044

Account Number	Description	2013 AMENDED BUDGET	2014 DEPARTMENT REQUEST	2014 RECOMMENDED	2014 ADOPTED
Department : A-6010 Budgetary Appropria	0-55 - FAMILY SERVICES ADMINISTRATION - DFS - SPECIAL INVESTIG ations				
10.1011	REGULAR PAY	\$485,538	\$472,803	\$472,803	\$472,803
10.1012	OVERTIME PAY	\$21,750	\$0	\$0	\$0
10.1013	LONGEVITY	\$8,900	\$11,000	\$11,000	\$11,000
Total: Personal Serv	ices	\$516,188	\$483,803	\$483,803	\$483,803
46.4602	EMPL MEAL ALLOWANCE	\$68	\$0	\$0	\$0
Total: Contract Servi	ices	\$68	\$0	\$0	\$0
80.8001	FICA AND MEDICARE	\$39,833	\$37,240	\$37,240	\$37,240
80.8002	HLTH INSUR ACTIVE EMPLOYEE	\$124,794	\$123,670	\$123,670	\$120,398
80.8004	HLTH INSUR OPT OUT	\$4,500	\$3,000	\$3,000	\$3,000
80.8005	RETIREMENT	\$71,844	\$73,780	\$73,780	\$73,780
80.8006	WORKERS COMPENSATION	\$21,619	\$24,190	\$24,190	\$24,190
80.8007	DISABILITY	\$924	\$1,356	\$1,356	\$1,356
Total: Employee Ben	efits	\$263,514	\$263,236	\$263,236	\$259,964
	Total Budgetary Appropriations for A-6010-55 COUNTY SHARE	\$779,770 \$779,770	\$747,039 \$747,039	\$747,039 \$747,039	\$743,767 \$743,767

Account Number	Description	2013 AMENDED BUDGET	2014 DEPARTMENT REQUEST	2014 RECOMMENDED	2014 ADOPTED
Department : A-6010 Budgetary Appropria	0-56 - FAMILY SERVICES ADMINISTRATION - DFS - CHILD SUPPORT ations				
10.1011	REGULAR PAY	\$390,288	\$372,975	\$372,975	\$372,975
10.1012	OVERTIME PAY	\$16,950	\$0	\$0	\$0
10.1013	LONGEVITY	\$14,900	\$13,300	\$13,300	\$13,300
Total: Personal Servi	ices	\$422,138	\$386,275	\$386,275	\$386,275
46.4602	EMPL MEAL ALLOWANCE	\$0	\$0	\$0	\$0
Total: Contract Servi		\$0	\$0	\$0	\$0
80.8001	FICA AND MEDICARE	\$32,294	\$29,665	\$29,665	\$29,665
80.8002	HLTH INSUR ACTIVE EMPLOYEE	\$164,082	\$140,828	\$140,828	\$137,264
80.8004	HLTH INSUR OPT OUT	\$0	\$1,500	\$1,500	\$1,500
80.8005	RETIREMENT	\$58,754	\$58,907	\$58,907	\$58,907
80.8006	WORKERS COMPENSATION	\$18,771	\$19,314	\$19,314	\$19,314
80.8007	DISABILITY	\$840	\$1,130	\$1,130	\$1,130
Total: Employee Ben	efits	\$274,741	\$251,344	\$251,344	\$247,780
Budgetary Revenues	Total Budgetary Appropriations for A-6010-56	\$696,879	\$637,619	\$637,619	\$634,055
R1880.R138	RECOVERY - CHILD SUPPORT	\$(1,000)	\$(650)	\$(650)	\$(650)
R1894.R139	FAMILY SERV CHRG - CHILD SUPPRT COLLECT INCENTIVE	\$(49,403)	\$(50,178)	\$(50,178)	\$(50,178)
Total: Departmental	Revenue	\$(50,403)	\$(50,828)	\$(50,828)	\$(50,828)
R3610.R104	ST AID FAMILY SERV - ADMINISTRATION	\$0	\$0	\$0	\$0
Total: State Aid		\$0	\$0	\$0	\$0
R4610.R228	FED AID DFS ADMIN - JOBS TITLE XX	\$(363,897)	\$(330,132)	\$(330,132)	\$(330,132)
Total: Federal Aid		\$(363,897)	\$(330,132)	\$(330,132)	\$(330,132)
	Total Budgetary Revenues for A-6010-56 COUNTY SHARE	\$(414,300) \$282,579	\$(380,960) \$256,659	\$(380,960) \$256,659	\$(380,960) \$253,095

Account Number	Description	2013 AMENDED BUDGET	2014 DEPARTMENT REQUEST	2014 RECOMMENDED	2014 ADOPTED
Department : A-6010 Budgetary Appropria	0-57 - FAMILY SERVICES ADMINISTRATION - DFS-SERVICES tions				
10.1011	REGULAR PAY	\$2,228,725	\$2,503,149	\$2,503,149	\$2,503,149
10.1012	OVERTIME PAY	\$242,726	\$150,000	\$150,000	\$150,000
10.1013	LONGEVITY	\$63,300	\$63,100	\$63,100	\$63,100
10.1015	OTHER PAY	\$13,900	\$0	\$0	\$0
Total: Personal Servi	ces	\$2,548,651	\$2,716,249	\$2,716,249	\$2,716,249
46.4602	EMPL MEAL ALLOWANCE	\$2,800	\$0	\$0	\$0
Total: Contract Servi	ces	\$2,800	\$0	\$0	\$0
80.8001	FICA AND MEDICARE	\$195,488	\$208,023	\$208,023	\$208,023
80.8002	HLTH INSUR ACTIVE EMPLOYEE	\$668,837	\$721,590	\$721,590	\$704,003
80.8004	HLTH INSUR OPT OUT	\$5,250	\$3,000	\$3,000	\$3,000
80.8005	RETIREMENT	\$354,934	\$414,228	\$414,228	\$414,228
80.8006	WORKERS COMPENSATION	\$128,265	\$135,812	\$135,812	\$135,812
80.8007	DISABILITY	\$4,872	\$6,441	\$6,441	\$6,441
Total: Employee Bene	efits	\$1,357,646	\$1,489,094	\$1,489,094	\$1,471,507
	Total Budgetary Appropriations for A-6010-57	\$3,909,097	\$4,205,343	\$4,205,343	\$4,187,756
Budgetary Revenues					
R1894.R108	FAMILY SERV CHRG - ADOPTION HOME STUDY	\$(300)	\$(1,200)	\$(1,200)	\$(1,200)
Total: Departmental	Revenue	\$(300)	\$(1,200)	\$(1,200)	\$(1,200)
R3610.R104	ST AID FAMILY SERV - ADMINISTRATION	\$(1,597,015)	\$(1,527,875)	\$(1,627,875)	\$(1,627,875)
Total: State Aid		\$(1,597,015)	\$(1,527,875)	\$(1,627,875)	\$(1,627,875)
R4610.R228	FED AID DFS ADMIN - JOBS TITLE XX	\$(1,337,615)	\$(1,534,251)	\$(1,534,251)	\$(1,534,251)
R4615.R167	FLEXBL FUND FR FAMILY SERV(FFFS) - DEPARTMENTAL AID	\$(1,398,927)	\$(1,517,969)	\$(1,517,969)	\$(1,517,969)
R4661.R199	FED AID TITLE IV-B FUND - FAMILY/CHILDREN BLCK GRNT	\$(142,054)	\$(165,274)	\$(165,274)	\$(165,274)
Total: Federal Aid		\$(2,878,596)	\$(3,217,494)	\$(3,217,494)	\$(3,217,494)
	Total Budgetary Revenues for A-6010-57	\$(4,475,911)	\$(4,746,569)	\$(4,846,569)	\$(4,846,569)
	COUNTY SHARE	\$(566,814)	\$(541,226)	\$(641,226)	\$(658,813)

Account Number	Description	2013 AMENDED BUDGET	2014 DEPARTMENT REQUEST	2014 RECOMMENDED	2014 ADOPTED
Department : A-6055 Budgetary Appropria	5 - DAY CARE SERVICES tions				
46.4615	DFS BICS/MMIS EXPENSE	\$1,537,437	\$1,537,437	\$1,537,437	\$1,537,437
Total: Contract Servi	ces	\$1,537,437	\$1,537,437	\$1,537,437	\$1,537,437
	Total Budgetary Appropriations for A-6055	\$1,537,437	\$1,537,437	\$1,537,437	\$1,537,437
Budgetary Revenues					
R1855.R284	DAY CARE - REPAYMENT	\$(700)	\$(1,000)	\$(1,000)	\$(1,000)
Total: Departmental	Revenue	\$(700)	\$(1,000)	\$(1,000)	\$(1,000)
R3655.R167	ST AID DAY CARE - DEPARTMENTAL AID	\$(242,100)	\$(243,472)	\$(243,472)	\$(243,472)
Total: State Aid		\$(242,100)	\$(243,472)	\$(243,472)	\$(243,472)
R4609.R163	FED AID FAMILY ASSIST - DAY CARE	\$(1,242,429)	\$(1,169,672)	\$(1,169,672)	\$(1,169,672)
Total: Federal Aid		\$(1,242,429)	\$(1,169,672)	\$(1,169,672)	\$(1,169,672)
	Total Budgetary Revenues for A-6055	\$(1,485,229)	\$(1,414,144)	\$(1,414,144)	\$(1,414,144)
	COUNTY SHARE	\$52,208	\$123,293	\$123,293	\$123,293

Account Number	Description	2013 AMENDED BUDGET	2014 DEPARTMENT REQUEST	2014 RECOMMENDED	2014 ADOPTED
Department : A-6070 Budgetary Appropria	O - SERVICES FOR RECIPIENTS tions				
46.4615	DFS BICS/MMIS EXPENSE	\$484,300	\$695,343	\$695,343	\$695,343
Total: Contract Servi	ces	\$484,300	\$695,343	\$695,343	\$695,343
	Total Budgetary Appropriations for A-6070	\$484,300	\$695,343	\$695,343	\$695,343
Budgetary Revenues					
R3670.R167	ST AID SERV FR RECIPIENT - DEPARTMENTAL AID	\$(306,341)	\$(493,566)	\$(493,566)	\$(493,566)
Total: State Aid		\$(306,341)	\$(493,566)	\$(493,566)	\$(493,566)
R4615.R167	FLEXBL FUND FR FAMILY SERV(FFFS) - DEPARTMENTAL AID	\$0	\$(32,000)	\$(32,000)	\$(32,000)
R4670.R274	FED AID SERV FR RECIPIENT - PURCHASE OF SERVICE	\$0	\$0	\$0	\$0
Total: Federal Aid		\$0	\$(32,000)	\$(32,000)	\$(32,000)
	Total Budgetary Revenues for A-6070	\$(306,341)	\$(525,566)	\$(525,566)	\$(525,566)
	COUNTY SHARE	\$177,959	\$169,777	\$169,777	\$169,777

Account Number Department : A-6100- Budgetary Appropriat	Description 58 - MEDICAID - DFS - MEDICAID MMIS ions	2013 AMENDED BUDGET	2014 DEPARTMENT REQUEST	2014 RECOMMENDED	2014 ADOPTED
46.4615	DFS BICS/MMIS EXPENSE	\$22,090,685	\$21,857,588	\$21,504,572	\$21,504,572
Total: Contract Service	es	\$22,090,685	\$21,857,588	\$21,504,572	\$21,504,572
	Total Budgetary Appropriations for A-6100-58	\$22,090,685	\$21,857,588	\$21,504,572	\$21,504,572
	COUNTY SHARE	\$22,090,685	\$21,857,588	\$21,504,572	\$21,504,572

Account Number	Description	2013 AMENDED BUDGET	2014 DEPARTMENT REQUEST	2014 RECOMMENDED	2014 ADOPTED
Department : A-6100 Budgetary Appropria	0-59 - MEDICAID - DFS - MEDICAID LOCAL ations				
46.4615	DFS BICS/MMIS EXPENSE	\$141,280	\$182,736	\$182,736	\$182,736
Total: Contract Servi	ices	\$141,280	\$182,736	\$182,736	\$182,736
	Total Budgetary Appropriations for A-6100-59	\$141,280	\$182,736	\$182,736	\$182,736
Budgetary Revenues	3				
R1801.R262	MEDICAL ASSIST - OVERAGE ACCOUNT	\$(178,608)	\$(190,000)	\$(190,000)	\$(190,000)
R1801.R284	MEDICAL ASSIST - REPAYMENT	\$(501,585)	\$(486,130)	\$(486,130)	\$(486,130)
Total: Departmental	Revenue	\$(680,193)	\$(676,130)	\$(676,130)	\$(676,130)
R3601.R167	ST AID MEDICAL ASSIST - DEPARTMENTAL AID	\$274,310	\$252,086	\$252,086	\$252,086
Total: State Aid		\$274,310	\$252,086	\$252,086	\$252,086
R4601.R167	FED AID MEDICAID ASSIST - DEPARTMENTAL AID	\$263,553	\$286,808	\$286,808	\$286,808
Total: Federal Aid		\$263,553	\$286,808	\$286,808	\$286,808
	Total Budgetary Revenues for A-6100-59	\$(142,330)	\$(137,236)	\$(137,236)	\$(137,236)
	COUNTY SHARE	\$(1,050)	\$45,500	\$45,500	\$45,500

Account Number	Description	2013 AMENDED BUDGET	2014 DEPARTMENT REQUEST	2014 RECOMMENDED	2014 ADOPTED
Department : A-610 Budgetary Appropri	9 - FAMILY ASSISTANCE ations				
46.4615	DFS BICS/MMIS EXPENSE	\$4,698,847	\$5,046,626	\$5,046,626	\$5,046,626
Total: Contract Serv	rices	\$4,698,847	\$5,046,626	\$5,046,626	\$5,046,626
	Total Budgetary Appropriations for A-6109	\$4,698,847	\$5,046,626	\$5,046,626	\$5,046,626
Budgetary Revenue	s				
R1809.R284	FAMILY ASSIST - REPAYMENT	\$(621,799)	\$(600,000)	\$(600,000)	\$(600,000)
Total: Departmenta	I Revenue	\$(621,799)	\$(600,000)	\$(600,000)	\$(600,000)
R3609.R169	ST AID FAMILY ASSIST - DEPENDENT CHILDREN	\$(101,823)	\$0	\$0	\$0
Total: State Aid		\$(101,823)	\$0	\$0	\$0
R4609.R169	FED AID FAMILY ASSIST - DEPENDENT CHILDREN	\$(3,913,048)	\$(3,893,000)	\$(3,893,000)	\$(3,893,000)
R4615.R167	FLEXBL FUND FR FAMILY SERV(FFFS) - DEPARTMENTAL AID	\$0	\$(553,626)	\$(553,626)	\$(553,626)
Total: Federal Aid		\$(3,913,048)	\$(4,446,626)	\$(4,446,626)	\$(4,446,626)
	Total Budgetary Revenues for A-6109	\$(4,636,670)	\$(5,046,626)	\$(5,046,626)	\$(5,046,626)
	COUNTY SHARE	\$62,177	\$0	\$0	\$0

Account Number	Description	2013 AMENDED BUDGET	2014 DEPARTMENT REQUEST	2014 RECOMMENDED	2014 ADOPTED
Department : A-6119 Budgetary Appropriati	- CHILD CARE				
46.4615	DFS BICS/MMIS EXPENSE	\$4,618,223	\$4,892,852	\$4,892,852	\$4,892,852
Total: Contract Service	es	\$4,618,223	\$4,892,852	\$4,892,852	\$4,892,852
	Total Budgetary Appropriations for A-6119	\$4,618,223	\$4,892,852	\$4,892,852	\$4,892,852
Budgetary Revenues					
R1819.R284	CHILD CARE - REPAYMENT	\$(46,550)	\$(20,900)	\$(20,900)	\$(20,900)
R1819.R288	CHILD CARE - REPAYMENT - SCHOOL DISTRICTS	\$(530,251)	\$(475,000)	\$(475,000)	\$(475,000)
Total: Departmental R	evenue	\$(576,801)	\$(495,900)	\$(495,900)	\$(495,900)
R3619.R167	ST AID CHILD CARE - DEPARTMENTAL AID	\$(1,821,041)	\$(2,412,152)	\$(2,412,152)	\$(2,412,152)
Total: State Aid		\$(1,821,041)	\$(2,412,152)	\$(2,412,152)	\$(2,412,152)
R4609.R205	FED AID FAMILY ASSIST - FOSTER CARE	\$(1,397,738)	\$(1,562,365)	\$(1,562,365)	\$(1,562,365)
R4609.R402	FED AID FAMILY ASSIST - ARRA AID	\$0	\$0	\$0	\$0
Total: Federal Aid		\$(1,397,738)	\$(1,562,365)	\$(1,562,365)	\$(1,562,365)
	Total Budgetary Revenues for A-6119 COUNTY SHARE	\$(3,795,580) \$822,643	\$(4,470,417) \$422,435	\$(4,470,417) \$422,435	\$(4,470,417) \$422,435

Account Number	Description	2013 AMENDED BUDGET	2014 DEPARTMENT REQUEST	2014 RECOMMENDED	2014 ADOPTED
Department : A-6123 Budgetary Appropria	3 - JUVENILE DELINQUENT CARE tions				
46.4615	DFS BICS/MMIS EXPENSE	\$394,305	\$327,388	\$327,388	\$382,822
Total: Contract Servi	ces	\$394,305	\$327,388	\$327,388	\$382,822
	Total Budgetary Appropriations for A-6123	\$394,305	\$327,388	\$327,388	\$382,822
Budgetary Revenues					
R1823.R284	JUVENILE DELINQNT - REPAYMENT	\$(15,000)	\$(12,500)	\$(12,500)	\$(12,500)
Total: Departmental	Revenue	\$(15,000)	\$(12,500)	\$(12,500)	\$(12,500)
R3623.R167	ST AID JUVENILE DELINQNT - DEPARTMENTAL AID	\$(174,866)	\$(166,894)	\$(166,894)	\$(222,328)
Total: State Aid		\$(174,866)	\$(166,894)	\$(166,894)	\$(222,328)
	Total Budgetary Revenues for A-6123	\$(189,866)	\$(179,394)	\$(179,394)	\$(234,828)
	COUNTY SHARE	\$204,439	\$147,994	\$147,994	\$147,994

Account Number Department : A-6129	Description - STATE TRAINING SCHOOL	2013 AMENDED BUDGET	2014 DEPARTMENT REQUEST	2014 RECOMMENDED	2014 ADOPTED
Budgetary Appropriat					
46.4615	DFS BICS/MMIS EXPENSE	\$196,308	\$283,592	\$283,592	\$283,592
Total: Contract Service	es	\$196,308	\$283,592	\$283,592	\$283,592
	Total Budgetary Appropriations for A-6129	\$196,308	\$283,592	\$283,592	\$283,592
	COUNTY SHARE	\$196,308	\$283,592	\$283,592	\$283,592

Account Number	Description	2013 AMENDED BUDGET	2014 DEPARTMENT REQUEST	2014 RECOMMENDED	2014 ADOPTED
Department : A-6140 Budgetary Appropria					
46.4615	DFS BICS/MMIS EXPENSE	\$3,717,034	\$3,717,034	\$3,717,034	\$3,717,034
Total: Contract Servi	ices	\$3,717,034	\$3,717,034	\$3,717,034	\$3,717,034
	Total Budgetary Appropriations for A-6140	\$3,717,034	\$3,717,034	\$3,717,034	\$3,717,034
Budgetary Revenues					
R1840.R284	SAFETY NET - REPAYMENT	\$(330,967)	\$(349,467)	\$(349,467)	\$(349,467)
Total: Departmental	Revenue	\$(330,967)	\$(349,467)	\$(349,467)	\$(349,467)
R3640.R167	ST AID HOME RELIEF - DEPARTMENTAL AID	\$(994,001)	\$(994,001)	\$(994,001)	\$(994,001)
Total: State Aid		\$(994,001)	\$(994,001)	\$(994,001)	\$(994,001)
R4640.R212	FED AID SAFETY NET - HOME RELIEF	\$(107,416)	\$(107,416)	\$(107,416)	\$(107,416)
Total: Federal Aid		\$(107,416)	\$(107,416)	\$(107,416)	\$(107,416)
	Total Budgetary Revenues for A-6140	\$(1,432,384)	\$(1,450,884)	\$(1,450,884)	\$(1,450,884)
	COUNTY SHARE	\$2,284,650	\$2,266,150	\$2,266,150	\$2,266,150

Account Number	Description	2013 AMENDED BUDGET	2014 DEPARTMENT REQUEST	2014 RECOMMENDED	2014 ADOPTED
Department : A-6141 Budgetary Appropria	- HOME ENERGY ASSISTANCE tions				
46.4615	DFS BICS/MMIS EXPENSE	\$20,000	\$52,400	\$52,400	\$52,400
Total: Contract Servi	ces	\$20,000	\$52,400	\$52,400	\$52,400
	Total Budgetary Appropriations for A-6141	\$20,000	\$52,400	\$52,400	\$52,400
Budgetary Revenues					
R1841.R284	HEAP - REPAYMENT	\$(81,621)	\$(115,000)	\$(115,000)	\$(115,000)
Total: Departmental	Revenue	\$(81,621)	\$(115,000)	\$(115,000)	\$(115,000)
R4641.R167	FED AID HOME ENERGY ASSIST - DEPARTMENTAL AID	\$96,121	\$62,600	\$62,600	\$62,600
Total: Federal Aid		\$96,121	\$62,600	\$62,600	\$62,600
	Total Budgetary Revenues for A-6141	\$14,500	\$(52,400)	\$(52,400)	\$(52,400)
	COUNTY SHARE	\$34,500	\$0	\$0	\$0

Account Number	Description	2013 AMENDED BUDGET	2014 DEPARTMENT REQUEST	2014 RECOMMENDED	2014 ADOPTED
Department : A-6142 Budgetary Appropria	2 - EMERGENCY AID FOR ADULTS tions				
46.4615	DFS BICS/MMIS EXPENSE	\$249,650	\$195,000	\$195,000	\$195,000
Total: Contract Servi	ces	\$249,650	\$195,000	\$195,000	\$195,000
	Total Budgetary Appropriations for A-6142	\$249,650	\$195,000	\$195,000	\$195,000
Budgetary Revenues					
R1842.R284	EMRGNCY AID ADULT - REPAYMENT	\$(13,926)	\$(27,000)	\$(27,000)	\$(27,000)
Total: Departmental	Revenue	\$(13,926)	\$(27,000)	\$(27,000)	\$(27,000)
R3642.R116	ST AID EMERGENCY AID ADULT - BURIALS	\$(50,400)	\$(50,400)	\$(50,400)	\$(50,400)
R3642.R167	ST AID EMERGENCY AID ADULT - DEPARTMENTAL AID	\$(13,610)	\$(13,700)	\$(13,700)	\$(13,700)
Total: State Aid		\$(64,010)	\$(64,100)	\$(64,100)	\$(64,100)
	Total Budgetary Revenues for A-6142	\$(77,936)	\$(91,100)	\$(91,100)	\$(91,100)
	COUNTY SHARE	\$171,714	\$103,900	\$103,900	\$103,900

A-7310 YOUTH PROGRAMS

Mission Statement

The mission of the Sullivan County Youth Bureau is to promote the well-being of all county youth ages 0–21. State-mandated approaches include (1) advancing youth development and public awareness of youth needs and resources; (2) aiding in efforts to prevent juvenile delinquency and youth crime; (3) encouraging towns and villages to provide youth services through funding and technical assistance; and (4) maintaining a permanent youth commission to evaluate and recommend measures to meet identified youth needs.

	2013 Amended	2014 Adopted
Budgetary Appropriations		
Personal Services	\$58,127	\$58,976
Equipment	\$0	\$0
Contract Services	\$145,744	\$74,497
Employee Benefits	\$35,522	\$36,898
Total Budgetary Appropriations	\$239,393	\$170,371
Budgetary Revenues		
Departmental Revenue	\$0	\$0
State Aid	\$126,925	\$50,739
Total Budgetary Revenues	\$126,925	\$50,739
County Share	\$112,468	\$119,632
Positions	1	1

A7310 YOUTH BUREAU

The Youth Bureau advances positive youth development. Its mission is to promote the well-being of all youth ages 0–21. The Youth Bureau's goals are to advance the physical, moral, mental, and social development of youth through positive youth activities; aid agencies in addressing the risk factors that lead to juvenile delinquency and youth crime; and encourage towns and villages to provide youth activities by giving them funds and technical assistance. The Youth Bureau functions and essential tasks are defined by NYS executive law and NYS Office of Children and Family Services (OCFS) policies and procedures.

The Youth Bureau receives funding from the State which is passed through to local youth programs, as well as some funding which is utilized by the County for administration of the department. The Youth Bureau is a non-mandated office.

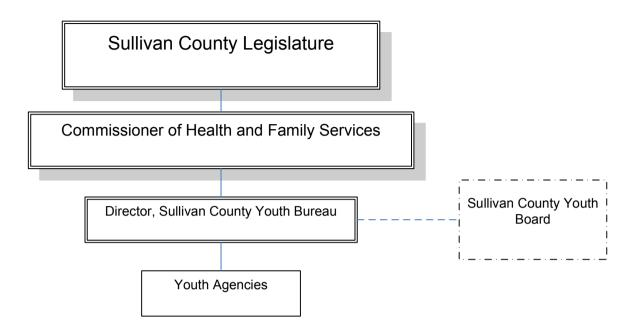
Program Areas and Services

Actual County Cost of Program/Activity 2012: \$252,525

<u>Service Provided:</u> Program Funding and Oversight – The Youth Bureau is the agency at the county level through which NYS OCFS directs funds to youth development and prevention; Planning – The Youth Bureau participates actively in cross-systems strategic planning groups, which includes conducting needs assessment and countywide strategic planning through the State-mandated Child and Family Services Plan (CFSP); Promoting Opportunities and Collaboration – The Youth Bureau actively promotes positive youth-development opportunities through sharing information and resources, and through outreach and advocacy to youth-serving programs.

The Youth Bureau budget also includes County funding for the Boys & Girls Club and YMCA.

Population Served: Sullivan County Youth ages 0-21



YOUTH PROGRAMS

YOUTH PROGRAMS

Personal Serv		AMENDED 2013 1	REQUESTED 2014 1	RECOMMENDED 2014 1	ADOPTED 2014 1
2044 DUDOET 244 45	WEO BY BERADINE	1	1	1	1
POSITION NUMBER	POSITION DESCRIPTION	2013 BUDGET AMENDED	2014 BUDGET REQUESTED	2014 BUDGET RECOMMENDED	2014 BUDGET ADOPTED
A-7310 YOUTH F	PROGRAMS OUTH SVS	\$55,626	\$55,626	\$55,626	\$55,626

Account Number	Description	2013 AMENDED BUDGET	2014 DEPARTMENT REQUEST	2014 RECOMMENDED	2014 ADOPTED
) - YOUTH PROGRAMS			RECOMMENDED	ADOLLED
Budgetary Appropria					
10.1011	REGULAR PAY	\$55,627	\$55,626	\$56,376	\$56,376
10.1013	LONGEVITY	\$1,000	\$1,100	\$1,100	\$1,100
10.1015	OTHER PAY	\$1,500	\$1,500	\$1,500	\$1,500
Total: Personal Servi		\$58,12 7	\$58,226	\$58,976	\$58,97 6
40.4013	CONTRACT OTHER	\$45,200	\$58,220	\$27,600	\$27,600
41.4104	MILEAGE/TOLLS	\$100	\$100	\$50	\$50
41.4105	REGISTRATION FEES	\$100	\$100	\$50	\$50
41.4109	CO FLEET CHARGEBACK	\$700	\$700	\$500	\$500
42.4203	OFFICE SUPPLIES	\$412	\$400	\$400	\$400
42.4204	POSTAGE	\$200	\$200	\$200	\$200
42.4205	PRINTING	\$1,190	\$1,059	\$1,059	\$1,059
47.4703	DUES	\$336	\$336	\$336	\$336
47.4707	MAINTENANCE IN LIEU OF RENT	\$4,740	\$4,740	\$4,740	\$4,740
47.4733	INDIRECT COST ALLOCATION	\$14,392	\$14,392	\$14,392	\$14,392
47.4753	YTH 100% REIMB DELINQCY PREVENTN	\$43,335	\$14,445	\$14,445	\$14,445
47.4761	YTH 50% REIMB DELINQNCY PREVENTN	\$35,039	\$10,725	\$10,725	\$10,725
Total: Contract Servi		\$145,744	\$106,077	\$74,4 9 7	\$74,497
80.8001	FICA AND MEDICARE	\$4,447	\$4,454	\$4,512	\$4,512
80.8002	HLTH INSUR ACTIVE EMPLOYEE	\$20,096	\$21,006	\$20,844	\$20,427
80.8005	RETIREMENT	\$8,090	\$8,152	\$9,023	\$9,023
80.8006	WORKERS COMPENSATION	\$2,805	\$2,911	\$2,823	\$2,823
80.8007	DISABILITY	\$84	\$113	\$113	\$113
Total: Employee Ben	efits	\$35,522	\$36,636	\$37,315	\$36,898
	Total Budgetary Appropriations for A-7310	\$239,393	\$200,939	\$170,788	\$170,371
Budgetary Revenues					
R3820.R337	ST AID YOUTH PROGRM - YOUTH BUREAU	\$(126,925)	\$(50,739)	\$(50,739)	\$(50,739)
Total: State Aid		\$(126,925)	\$(50,739)	\$(50,739)	\$(50,739)
	Total Budgetary Revenues for A-7310	\$(126,925)	\$(50,739)	\$(50,739)	\$(50,739)
	COUNTY SHARE	\$112,468	\$150,200	\$120,049	\$119,632

Department of Aging

Mission Statement

The mission of the Sullivan County Office for the Aging is to provide information and assistance, in-home and other supportive services to the elderly, and their caregivers to enable the elderly to continue to live as independently as possible in their homes and communities.

	2013 Amended	2014 Adopted
Budgetary Appropriations		
Personal Services	\$798,057	\$830,117
Equipment	\$0	\$0
Contract Services	\$1,238,067	\$1,235,156
Employee Benefits	\$440,025	\$466,246
Total Budgetary Appropriations	\$2,476,149	\$2,531,519
Budgetary Revenues		
Departmental Revenue	\$262,975	\$265,175
State Aid	\$627,010	\$620,417
Federal Aid	\$492,803	\$483,165
Total Budgetary Revenues	\$1,382,788	\$1,368,757
County Share	\$1,093,361	\$1,162,762
Positions	30	30

A-7610-87 AG - MAIN UNIT

	2013 Amended	2014 Adopted
Budgetary Appropriations		
Personal Services	\$402,683	\$418,086
Equipment	\$0	\$0
Contract Services	\$485,533	\$486,177
Employee Benefits	\$244,042	\$256,348
Total Budgetary Appropriations	\$1,132,258	\$1,160,611
Budgetary Revenues		
Departmental Revenue	\$68,800	\$72,800
State Aid	\$404,538	\$402,235
Federal Aid	\$207,153	\$204,660
Total Budgetary Revenues	\$680,491	\$679,695
County Share	\$451,767	\$480,916
Positions	10	10

A-7610-88 AG - NUTRITION

	2013 Amended	2014 Adopted
Budgetary Appropriations		
Personal Services	\$326,375	\$337,025
Equipment	\$0	\$0
Contract Services	\$619,404	\$616,200
Employee Benefits	\$154,126	\$163,693
Total Budgetary Appropriations	\$1,099,905	\$1,116,918
Budgetary Revenues		
Departmental Revenue	\$186,975	\$185,175
State Aid	\$216,775	\$211,814
Federal Aid	\$231,188	\$224,644
Total Budgetary Revenues	\$634,938	\$621,633
County Share	\$464,967	\$495,285
Positions	18	18

A-7610-89 AG - RSVP

	2013 Amended	2014 Adopted
Budgetary Appropriations		
Personal Services	\$68,999	\$75,006
Contract Services	\$133,130	\$132,779
Employee Benefits	\$41,857	\$46,205
Total Budgetary Appropriations	\$243,986	\$253,990
Budgetary Revenues		
Departmental Revenue	\$7,200	\$7,200
State Aid	\$5,697	\$6,368
Federal Aid	\$54,462	\$53,861
Total Budgetary Revenues	\$67,359	\$67,429
County Share	\$176,627	\$186,561
Positions	2	2

A7610 OFFICE FOR THE AGING

The Office for the Aging provides many services to Sullivan County residents or property owners 60 years of age and older & who are registered with our office. Some examples are: meals both congregate & home bound, transportation both shopping & medical, legal services, caregiver services, assistive equipment loan, volunteer services, homemaker services, case management, Medicare insurance counseling, information & assistance, HEAP & the Point of Entry program. Our services are ongoing, funded yearly by the New York State Office for the Aging based on allocations by population, & there is no charge to our clients. As our senior population is growing we hope to be able to continue to provide these much needed services to our community.

The Office for the Aging receives funding for its programs from federal and state sources, as well as local donations. It is responsible for the administration of one mandated program, Point of Entry, which is mandated by NYS Elder Law 203 (8).

Program Areas and Services

AAA Transportation

Actual County Cost of Program/Activity 2012: \$0.00

<u>Service Provided:</u> Supplemental program to cover costs of medical transportation & special needs transportation which includes some ambulette transports out of the county.

Population Served: Available to Sullivan County Senior Citizens; currently 184 individuals

Caregiver Resource Center

Actual County Cost of Program/Activity 2012: \$0.00

<u>Service Provided:</u> This service provides information & counseling to caregivers through a contract with the Cornell Cooperative Extension.

Population Served: Available to Sullivan County caregivers and senior citizens; currently 113 individuals

Community Services for the Elderly (CSE)

Actual County Cost of Program/Activity 2012: \$28,883

Service Provided: Medical Transportation, Information & Assistance, & Case Management

<u>Population Served:</u> Available to Sullivan County senior citizens; currently 106 individuals for medical transport and 1,936 for information and assistance.

Nutrition Program Congregate Service Initiative (CSI)

Actual County Cost of Program/Activity 2012: \$441

Service Provided: Required Dietician provides Nutrition Education & development of menus

Population Served: Available to Sullivan County senior citizens; currently 422 individuals

Expanded In-home Services for the Elderly Program (EISEP)

Actual County Cost of Program/Activity 2012: \$68,020

<u>Service Provided:</u> Homecare, medical alerts, medical equipment & case management; program is designed to help keep seniors in their own homes.

Population Served: Available to Sullivan County senior citizens; currently 43 individuals

Health Insurance Information, Counseling and Assistance Program (HIICAP)

Actual County Cost of Program/Activity 2012: \$0.00

Service Provided: Health insurance counseling & referral program; provides key assistance to seniors who are Medicare eligible

Population Served: Available to Medicare eligible Sullivan County senior citizens; currently 470 individuals

Nutrition Services Incentive Program (NSIP)

Actual County Cost of Program/Activity 2012: \$0.00

Service Provided: Reimburses 67 cents per meal for eligible meals served to both congregate & home bound clients

Population Served: Available to Sullivan County senior citizens at both congregate and home sites; currently 724 individuals

Point of Entry

Actual County Cost of Program/Activity 2012: \$0.00

Service Provided: Assist clients, regardless of age, with information for all aspects of Long Term Care

Population Served: Available to all Sullivan County residents; currently 456 individuals served

Retired Senior Volunteer Program (Federal)

Actual County Cost of Program/Activity 2012: \$181,780

Service Provided: Reimburses administrative costs associated with the volunteer program

Population Served: Available to all Sullivan County senior citizens; currently 283 individuals served

Retired Senior Volunteer Program (State)

Actual County Cost of Program/Activity 2012: \$0.00

<u>Service Provided:</u> Reimburses some of the cost for the volunteers who provide medical transportation; the transportation department does not transport clients out of the county and we rely on our volunteers to do this.

Population Served: Available to all Sullivan County senior citizens; currently 184 individuals served

Supplemental Nutrition Assistance Program (SNAP)

Actual County Cost of Program/Activity 2012: \$15,797

<u>Service Provided:</u> Home delivered meals to home bound clients; provides a valuable service to our most vulnerable clients, who often do not see anyone other than the driver who delivers their meal; majority of clients are checked on daily Monday thru Friday.

Population Served: Available to homebound Sullivan County senior citizens; currently 360 individuals served

System Integration Grant

Actual County Cost of Program/Activity 2012: \$0.00

<u>Service Provided:</u> Rider to the Point Of Entry program; will be training for the Coordinator to be familiar with dementia screening, providing access to public benefits, options counseling, cross referral, education & outreach & data collection.

Population Served: Sullivan County senior citizens; projected 200 individuals served

Title III B

Actual County Cost of Program/Activity 2012: \$10,837

<u>Service Provided:</u> Shopping bus service; legal services; case management; information & assistance.

Population Served: Sullivan County senior citizens; currently 230 individuals served

Title III C-1

Actual County Cost of Program/Activity 2012: \$62,645

<u>Service Provided:</u> Serving Congregate meals to clients at 13 Nutrition Sites.

Population Served: Sullivan County senior citizens; currently 364 individuals served

Title III C-2

Actual County Cost of Program/Activity 2012: \$114,581

<u>Service Provided:</u> Home delivered meals to home bound clients; provides a valuable service to our most vulnerable clients, who often do not see anyone other than the driver who delivers their meal; majority of clients are checked on daily Monday thru Friday

Population Served: Available to homebound Sullivan County senior citizens; currently 360 individuals served

Title III D

Actual County Cost of Program/Activity 2012: \$0

<u>Service Provided:</u> New program for 2013; Evidence-Based Disease & Disability Prevention Program; must provide a service as outlined by NYSOFA which may include fall prevention, physical activities, nutrition & diet.

Population Served: Sullivan County senior citizens, estimated 50

Title III E

Actual County Cost of Program/Activity 2012: \$12,473

<u>Service Provided:</u> Caregiver services through Cornell Cooperative Extension; medical alerts; information & assistance.

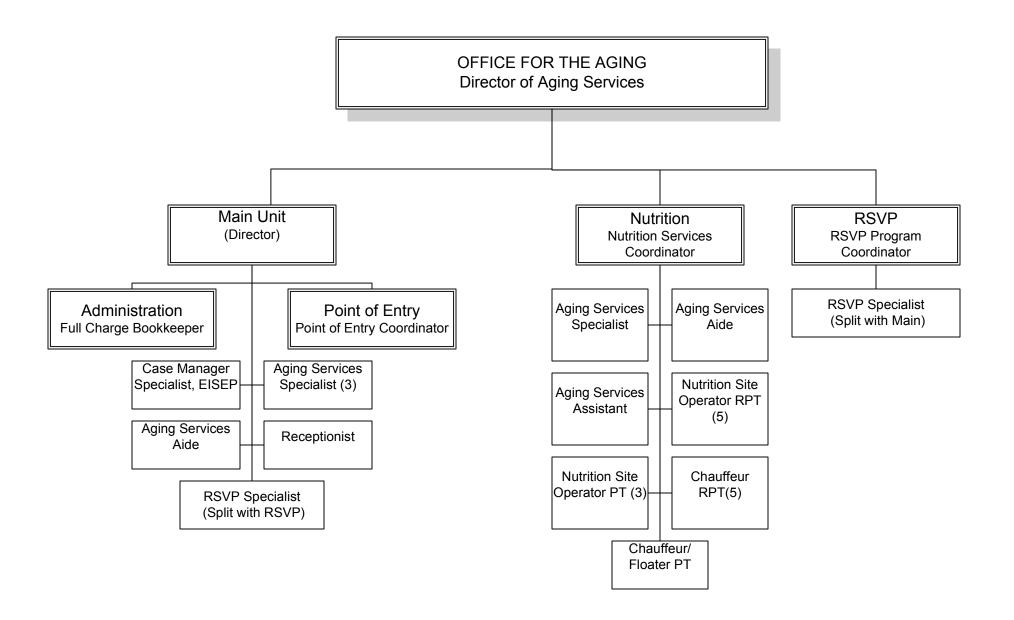
Population Served: Sullivan County senior citizens; currently 134 individuals served

Title V

Actual County Cost of Program/Activity 2012: \$3,070

Service Provided: Senior worker program administered through Center for Workforce Development.

Population Served: Sullivan County senior citizens; currently 3 individuals served



Department of Aging

AG - MAIN UNIT

Personal Services:	AMENDED 2013	REQUESTED 2014	RECOMMENDED 2014	ADOPTED 2014
	2013	2014	2014	2014
AGING SERVICES AIDE	1	1	1	1
AGING SERVICES SPECIALIST	3	3	3	3
CASE MANAGEMENT SPECIALIST EISEP	1	1	1	1
DIR AGING SERVICES	1	1	1	1
FULL CHARGE BOOKKEEPER	1	1	1	1
POINT OF ENTRY COORDINATOR	1	1	1	1
RECEPTIONIST	1	1	1	1
RSVP SPECIALIST SPL	1	1	1	1
	10	10	10	10

2014 BUDGET SALARIES BY DEPARTMENT

POSITION	POSITION	2013 BUDGET	2014 BUDGET	2014 BUDGET	2014 BUDGET
NUMBER	DESCRIPTION	AMENDED	REQUESTED	RECOMMENDED	ADOPTED
A-7610-87	AG - MAIN UNIT				
29	AGING SERVICES SPECIALIST	\$39,644	\$39,644	\$39,644	\$39,644
110	DIR AGING SERVICES	\$70,642	\$70,642	\$70,642	\$70,642
493	RSVP SPECIALIST SPL	\$16,482	\$16,482	\$16,482	\$16,482
2064	FULL CHARGE BOOKKEEPER	\$50,431	\$50,431	\$50,431	\$50,431
2281	RECEPTIONIST	\$24,951	\$24,951	\$24,951	\$24,951
2350	AGING SERVICES AIDE	\$32,317	\$32,317	\$32,317	\$32,317
2544	POINT OF ENTRY COORDINATOR	\$44,855	\$44,855	\$44,855	\$44,855
2825	AGING SERVICES SPECIALIST	\$38,566	\$38,566	\$38,566	\$38,566
2844	CASE MANAGEMENT SPECIALIST EISEP	\$39,902	\$39,902	\$39,902	\$39,902
2845	AGING SERVICES SPECIALIST	\$38,566	\$38,566	\$38,566	\$38,566

Department of Aging

AG - NUTRITION

	AMENDED	REQUESTED	RECOMMENDED	ADOPTED
Personal Services:	2013	2014	2014	2014
AGING SERVICES AIDE	1	1	1	1
AGING SERVICES ASSISTANT	1	1	1	1
AGING SERVICES SPECIALIST	1	1	1	1
CHAUFFEUR RPT	5	5	5	5
CHAUFFEUR/FLOATER PT	1	1	1	1
NUTRITION SITE OPERATOR PT	3	3	3	3
NUTRITION SITE OPERATOR RPT	5	5	5	5
NUTRITION SVS COORD	1	1	1	1
	18	18	18	18

2014 BUDGET SALARIES BY DEPARTMENT

POSITION NUMBER		2013 BUDGET AMENDED	2014 BUDGET REQUESTED	2014 BUDGET RECOMMENDED	2014 BUDGET ADOPTED
A-7610-88	AG - NUTRITION	AMENDED	NEGOESTED	REGOMMENDED	ADOLIED
221	NUTRITION SITE OPERATOR PT	\$4,489	\$4,489	\$4,489	\$4,489
225	NUTRITION SVS COORD	\$48,054	\$48,054	\$48,054	\$48,054
351	NUTRITION SITE OPERATOR RPT	\$19,581	\$19,581	\$19,581	\$19,581
384	NUTRITION SITE OPERATOR RPT	\$14,365	\$14,365	\$14,365	\$14,365
490	NUTRITION SITE OPERATOR RPT	\$15,740	\$15,740	\$15,740	\$15,740
597	CHAUFFEUR RPT	\$11,842	\$11,842	\$11,842	\$11,842
647	CHAUFFEUR RPT	\$11,842	\$11,842	\$11,842	\$11,842
799	AGING SERVICES ASSISTANT	\$32,203	\$32,203	\$32,203	\$32,203
894	CHAUFFEUR RPT	\$12,806	\$12,806	\$12,806	\$12,806
996	AGING SERVICES SPECIALIST	\$38,566	\$38,566	\$38,566	\$38,566
1247	NUTRITION SITE OPERATOR PT	\$5,901	\$5,901	\$5,901	\$5,901
1315	NUTRITION SITE OPERATOR PT	\$7,967	\$7,967	\$7,967	\$7,967
1341	NUTRITION SITE OPERATOR RPT	\$15,740	\$15,740	\$15,740	\$15,740
1345	NUTRITION SITE OPERATOR RPT	\$12,816	\$12,816	\$12,816	\$12,816
2250	CHAUFFEUR RPT	\$11,842	\$11,842	\$11,842	\$11,842
2506	CHAUFFEUR RPT	\$15,740	\$15,740	\$15,740	\$15,740
2593	CHAUFFEUR/FLOATER PT	\$9,500	\$9,500	\$9,500	\$9,500
2597	AGING SERVICES AIDE	\$27,281	\$27,281	\$27,281	\$27,281

Department of Aging

AG - RSVP

Personal Services:	AMENDED 2013	REQUESTED 2014	RECOMMENDED 2014	ADOPTED 2014
RSVP PROGRAM COORDINATOR	1	1	1	1
RSVP SPECIALIST SPL	1	1	1	1
	2			2

2014 BUDGET SALARIES BY DEPARTMENT

POSITION	POSITION	2013 BUDGET	2014 BUDGET	2014 BUDGET	2014 BUDGET
NUMBER	DESCRIPTION	AMENDED	REQUESTED	RECOMMENDED	ADOPTED
A-7610-89	AG - RSVP				
493	RSVP SPECIALIST SPL	\$24,724	\$24,724	\$24,724	\$24,724
2836	RSVP PROGRAM COORDINATOR	\$47,462	\$47,462	\$47,462	\$47,462

Account Number	Description	2013 AMENDED BUDGET	2014 DEPARTMENT REQUEST	2014 RECOMMENDED	2014 ADOPTED
	0-87 - AGING PROGRAMS - AG - MAIN UNIT				
Budgetary Appropriat					
10.1011	REGULAR PAY	\$388,643	\$396,356	\$403,406	\$403,406
10.1013	LONGEVITY	\$14,040	\$14,680	\$14,680	\$14,680
Total: Personal Service	ces	\$402,683	\$411,036	\$418,086	\$418,086
40.4001	AGENCIES	\$72,400	\$72,429	\$72,429	\$72,429
40.4008	LEGAL SERVICES	\$7,904	\$7,904	\$7,904	\$7,904
40.4021	TRANSPORTATION	\$81,600	\$97,600	\$97,600	\$97,600
40.4024	PERSONAL CARE	\$198,338	\$226,338	\$226,338	\$226,338
41.4102	LODGING	\$156	\$500	\$500	\$500
41.4103	MEALS	\$130	\$150	\$150	\$150
41.4104	MILEAGE/TOLLS	\$2,135	\$4,750	\$4,750	\$4,750
41.4105	REGISTRATION FEES	\$95	\$500	\$500	\$500
41.4107	VOLUNTEER/CLIENT	\$24	\$500	\$500	\$500
41.4108	AUTO TRAVEL OTHER	\$60	\$0	\$0	\$0
41.4109	CO FLEET CHARGEBACK	\$2,900	\$1,600	\$1,600	\$1,600
42.4201	ADVERTISING	\$41	\$50	\$50	\$50
42.4203	OFFICE SUPPLIES	\$1,005	\$1,750	\$1,750	\$1,750
42.4204	POSTAGE	\$2,002	\$2,400	\$2,400	\$2,400
42.4205	PRINTING	\$2,434	\$2,926	\$2,926	\$2,926
43.4301	SUPPLIES	\$710	\$1,000	\$1,000	\$1,000
43.4308	MIS CHARGEBACKS	\$6,531	\$14,021	\$14,021	\$14,021
44.4405	PHONE LAND LINES	\$2,549	\$3,270	\$3,270	\$3,270
45.4541	SM EQUIP TOOLS APPLNCS, SM ELECT	\$237	\$0	\$0	\$0
45.4543	FOOD	\$75	\$0	\$0	\$0
46.4602	EMPL MEAL ALLOWANCE	\$16	\$70	\$70	\$70
47.4703	DUES	\$1,445	\$1,445	\$1,445	\$1,445
47.4707	MAINTENANCE IN LIEU OF RENT	\$20,183	\$20,183	\$20,183	\$20,183
47.4709	INTERPRETERS FEES	\$100	\$100	\$100	\$100
47.4733	INDIRECT COST ALLOCATION	\$17,121	\$17,121	\$17,121	\$17,121
47.4750	CLIENT ELECTONIC MONITORING	\$6,185	\$9,070	\$9,070	\$9,070
47.4760	CLIENT EXPENSES	\$0	\$0	\$0	\$0
47.4776	EISEP RELATED EXPENSES	\$0	\$500	\$500	\$500
Total: Contract Service		\$426,376	\$486, 177	\$486,177	\$486, 177
80.8001	FICA AND MEDICARE	\$30,886	\$31,467	\$32,007	\$32,007
80.8002	HLTH INSUR ACTIVE EMPLOYEE	\$135,844	\$143,765	\$142,647	\$139,290
80.8004	HLTH INSUR OPT OUT	\$1,050	\$300	\$300	\$300
80.8005	RETIREMENT	\$56,046	\$57,545	\$63,758	\$63,758
80.8006	WORKERS COMPENSATION	\$19,426	\$20,552	\$19,931	\$19,931
80.8007	DISABILITY	\$790	\$1,062	\$1,062	\$1,062
Total: Employee Bene		\$244,042	\$254,691	\$259,705	\$256,348
Total. Employee Belle	Total Budgetary Appropriations for A-7610-87	\$1,073,101	\$1,151,904	\$1,163,968	\$1,160,611
Budgetary Revenues	Total Language, Propriations to 17, 7020 07	4-/	<i>+-</i> //	#1/103/300	+-,,
R1972.R184	AGING PROGRM - EISEP	\$(4,600)	\$(4,500)	\$(4,500)	\$(4,500
R1972.R211	AGING PROGRM - HEAP APPLICATION	\$(57,488)	\$(55,000)	\$(55,000)	\$(55,000
R2705.R117	GIFT/DONATION - BUS	\$(9,350)	\$(9,500)	\$(9,500)	\$(9,500
R2705.R121	GIFT/DONATION - CAREGIVER	\$(800)	\$(800)	\$(800)	\$(800
R2705.R328	GIFT/DONATION - WHEELCHAIR VAN	\$(2,000)	\$(2,000)	\$(2,000)	\$(2,000
R2705.R338	GIFT/DONATION - OTHER	\$(1,000)	\$(1,000)	\$(1,000)	\$(1,000
Total: Departmental F	•	\$(75,238)	\$(72,800)	\$(72,800)	\$(72,800
R3772.R121	ST AID AGING PROGRM - CAREGIVER	\$(19,611)	\$(19,611)	\$(19,611)	\$(19,611

Account Number	Description	2013 AMENDED BUDGET	2014 DEPARTMENT REQUEST	2014 RECOMMENDED	2014 ADOPTED
Department : A-7610 Budgetary Revenues	9-87 - AGING PROGRAMS - AG - MAIN UNIT				
R3772.R149	ST AID AGING PROGRM - COMMUNITY SERVICE	\$(101,160)	\$(101,160)	\$(101,160)	\$(101,160)
R3772.R167	ST AID AGING PROGRM - DEPARTMENTAL AID	\$(4,605)	\$(4,605)	\$(5,600)	\$(5,600)
R3772.R198	ST AID AGING PROGRM - EXPANDED IN HOME SERV	\$(213,875)	\$(231,179)	\$(231,179)	\$(231,179)
R3772.R392	ST AID AGING PROGRM - NYCONNECTS	\$(41,387)	\$(44,685)	\$(44,685)	\$(44,685)
Total: State Aid		\$(380,638)	\$(401,240)	\$(402,235)	\$(402,235)
R4772.R167	FED AID AGING PROGRM - DEPARTMENTAL AID	\$(10,643)	\$(14,720)	\$(14,720)	\$(14,720)
R4772.R216	FED AID AGING PROGRM - IIIB	\$(92,271)	\$(92,507)	\$(91,657)	\$(91,657)
R4772.R218	FED AID AGING PROGRM - IIIE ELDER CAREGIVER SUPPRT	\$(35,203)	\$(35,076)	\$(35,059)	\$(35,059)
R4772.R245	FED AID AGING PROGRM - MEDICAL INSURNCE COUNSELNG	\$(35,882)	\$(33,602)	\$(35,568)	\$(35,568)
R4772.R319	FED AID AGING PROGRM - TITLE V SENIOR COMM SERV EMPLYMN	\$(20,974)	\$(27,656)	\$(27,656)	\$(27,656)
R4772.R334	FED AID AGING PROGRM - WRAP WEATHRZTN REFRRL ASSIST	\$0	\$0	\$0	\$0
Total: Federal Aid		\$(194,973)	\$(203,561)	\$(204,660)	\$(204,660)
	Total Budgetary Revenues for A-7610-87	\$(650,849)	\$(677,601)	\$(679,695)	\$(679,695)
	COUNTY SHARE	\$422,252	\$474,303	\$484,273	\$480,916

Account Number	Description	2013 AMENDED BUDGET	2014 DEPARTMENT REQUEST	2014 RECOMMENDED	2014 ADOPTED
	-88 - AGING PROGRAMS - AG - NUTRITION				
Budgetary Appropriat	ions				
10.1011	REGULAR PAY	\$316,275	\$316,275	\$326,775	\$326,775
10.1012	OVERTIME PAY	\$0	\$250	\$0	\$0
10.1013	LONGEVITY	\$9,850	\$10,250	\$10,250	\$10,250
Total: Personal Service	ces	\$326,125	\$326,775	\$337,025	\$337,025
20.2005	OTHER	\$0	\$0	\$0	\$0
Total: Equipment		\$0	\$0	\$0	\$0
40.4001	AGENCIES	\$291,035	\$309,535	\$309,535	\$309,535
40.4005	DIETICIAN/NUTRITIONIST SERVICES	\$0	\$18,500	\$18,500	\$18,500
40.4021	TRANSPORTATION	\$80,000	\$80,000	\$80,000	\$80,000
41.4102	LODGING	\$120	\$0	\$0	\$0
41.4103	MEALS	\$0	\$0	\$0	\$0
41.4104	MILEAGE/TOLLS	\$59,379	\$56,079	\$56,079	\$56,079
41.4105	REGISTRATION FEES	\$120	\$0	\$0	\$0
41.4107	VOLUNTEER/CLIENT	\$7,900	\$8,000	\$8,000	\$8,000
41.4109	CO FLEET CHARGEBACK	\$1,670	\$500	\$500	\$500
42.4203	OFFICE SUPPLIES	\$948	\$1,000	\$1,000	\$1,000
42.4204	POSTAGE	\$94	\$150	\$150	\$150
42.4205	PRINTING	\$847	\$1,726	\$1,726	\$1,726
43.4308	MIS CHARGEBACKS	\$3,074	\$6,784	\$6,784	\$6,784
44.4405	PHONE LAND LINES	\$739	\$1,783	\$1,783	\$1,783
44.4406	WIRELESS COMMUNICATIONS	\$366	\$377	\$377	\$377
45.4501	SPEC DEPT SUPPLY MISC/OTHER	\$150 \$150	\$658		\$658
				\$658	•
45.4510	CLEANING/FOOD PREP	\$1,665	\$3,200	\$3,200	\$3,200
45.4541	SM EQUIP TOOLS APPLNCS, SM ELECT	\$2,825	\$0	\$0	\$0
45.4543	FOOD	\$85	\$100	\$100	\$100
46.4602	EMPL MEAL ALLOWANCE	\$15	\$50	\$50	\$50
47.4702	EQUIP SERVICE/REPAIRS	\$0	\$300	\$300	\$300
47.4703	DUES	\$0	\$50	\$50	\$50
47.4707	MAINTENANCE IN LIEU OF RENT	\$6,561	\$6,561	\$6,561	\$6,561
47.4720	LABORATORY/XRAY EXPENSE	\$860	\$1,000	\$1,000	\$1,000
47.4733	INDIRECT COST ALLOCATION	\$119,847	\$119,847	\$119,847	\$119,847
Total: Contract Servic	es	\$578,300	\$616,200	\$616,200	\$616,200
80.8001	FICA AND MEDICARE	\$24,968	\$24,998	\$25,782	\$25,782
80.8002	HLTH INSUR ACTIVE EMPLOYEE	\$82,689	\$91,191	\$90,507	\$88,117
80.8004	HLTH INSUR OPT OUT	\$0	\$0	\$0	\$0
80.8005	RETIREMENT	\$29,019	\$29,203	\$31,915	\$31,915
80.8006	WORKERS COMPENSATION	\$15,938	\$16,339	\$15,845	\$15,845
80.8007	DISABILITY	\$1,512	\$2,034	\$2,034	\$2,034
Total: Employee Bene	fits	\$154,126	\$163,765	\$166,083	\$163,693
	Total Budgetary Appropriations for A-7610-88	\$1,058,551	\$1,106,740	\$1,119,308	\$1,116,918
Budgetary Revenues					
R1289.R247	GEN GOV DEPT INCOME - MISC FEE/REIMBURSMNT	\$(1,800)	\$0	\$0	\$0
R1972.R255	AGING PROGRM - NUTRITION MEAL	\$(69,175)	\$(98,175)	\$(98,175)	\$(98,175)
R2705.R206	GIFT/DONATION - FUND RAISING	\$(254)	\$0	\$0	\$0
R2705.R303	GIFT/DONATION - SNAP	\$(44,000)	\$(54,000)		\$(54,000)
R2705.R338	GIFT/DONATION - SNAP GIFT/DONATION - OTHER	\$(25,000)	\$(33,000)	\$(54,000) ¢(33,000)	\$(33,000)
				\$(33,000)	
Total: Departmental R R3772.R159	Revenue ST AID AGING PROGRM - CSI	\$(140,229) \$(1,803)	\$(185,175) \$(1,803)	\$(185,175)	\$(185,175) \$(1,803)
R3772.R339	ST AID AGING PROGRM - CSI ST AID AGING PROGRM - SNAP/WIN			\$(1,803)	
	31 ALD AGING PROGRET - SINAP, WILL	\$(206,011)	\$(210,011)	\$(210,011)	\$(210,011)
Total: State Aid		\$(207,814)	\$(211,814)	\$(211,814)	\$(211,814)

Account Number	Description	2013 AMENDED BUDGET	2014 DEPARTMENT REQUEST	2014 RECOMMENDED	2014 ADOPTED
Department : A-7610-8 Budgetary Revenues	88 - AGING PROGRAMS - AG - NUTRITION				
R4772.R126	FED AID AGING PROGRM - NUTRITION SERV INCENTIVE	\$(39,279)	\$(50,218)	\$(50,218)	\$(50,218)
R4772.R217	FED AID AGING PROGRM - IIID DIETICIAN	\$(5,791)	\$(5,480)	\$(5,433)	\$(5,433)
R4772.R254	FED AID AGING PROGRM - NUTRITION	\$(168,993)	\$(169,376)	\$(168,993)	\$(168,993)
Total: Federal Aid	Total Budgetary Revenues for A-7610-88 COUNTY SHARE	\$(214,063) \$(562,106) \$496,445	\$(225,074) \$(622,063) \$484,677	\$(224,644) \$(621,633) \$497,675	\$(224,644) \$(621,633) \$495,285

Account Number	Description	2013 AMENDED BUDGET	2014 DEPARTMENT REQUEST	2014 RECOMMENDED	2014 ADOPTED
	-89 - AGING PROGRAMS - AG - RSVP	ANERDED DODGET	DEL ARTHERT REGUEST	RECOMMENDED	ADOFILE
Budgetary Appropria					
10.1011	REGULAR PAY	\$67,439	\$72,186	\$73,386	\$73,386
10.1013	LONGEVITY	\$1,560	\$1,620	\$1,620	\$1,620
Total: Personal Servi	ces	\$68,999	\$73,806	\$75,006	\$75,006
41.4102	LODGING	\$416	\$150	\$150	\$150
41.4103	MEALS	\$88	\$100	\$100	\$100
41.4104	MILEAGE/TOLLS	\$425	\$775	\$775	\$775
41.4105	REGISTRATION FEES	\$295	\$165	\$165	\$165
41.4107	VOLUNTEER/CLIENT	\$80,000	\$80,000	\$80,000	\$80,000
41.4109	CO FLEET CHARGEBACK	\$509	\$200	\$200	\$200
42.4203	OFFICE SUPPLIES	\$540	\$550	\$550	\$550
42.4204	POSTAGE	\$825	\$1,300	\$1,300	\$1,300
42.4205	PRINTING	\$424	\$1,712	\$1,712	\$1,712
43.4308	MIS CHARGEBACKS	\$1,564	\$1,840	\$1,840	\$1,840
44.4405	PHONE LAND LINES	\$404	\$850	\$850	\$850
45.4503	RECREATION	\$1,253	\$2,200	\$2,200	\$2,200
46.4602	EMPL MEAL ALLOWANCE	\$34	\$50	\$50	\$50
47.4703	DUES	\$100	\$100	\$100	\$100
47.4707	MAINTENANCE IN LIEU OF RENT	\$3,280	\$3,280	\$3,280	\$3,280
47.4708	INSURANCE	\$1,748	\$1,765	\$1,765	\$1,765
47.4729	SPECIAL PROJECTS	\$2,300	\$3,500	\$3,500	\$3,500
47.4733	INDIRECT COST ALLOCATION	\$34,242	\$34,242	\$34,242	\$34,242
Total: Contract Servi	ces	\$128,447	\$132,779	\$132,779	\$132,779
80.8001	FICA AND MEDICARE	\$5,313	\$5,681	\$5,773	\$5,773
80.8002	HLTH INSUR ACTIVE EMPLOYEE	\$23,026	\$25,586	\$25,380	\$24,784
80.8004	HLTH INSUR OPT OUT	\$450	\$450	\$450	\$450
80.8005	RETIREMENT	\$9,604	\$10,333	\$11,438	\$11,438
80.8006	WORKERS COMPENSATION	\$3,329	\$3,690	\$3,579	\$3,579
80.8007	DISABILITY	\$135	\$181	\$181	\$181
Total: Employee Bene	efits	\$41,857	\$45,921	\$46,801	\$46,20
Budgetary Revenues	Total Budgetary Appropriations for A-7610-89	\$239,303	\$252,506	\$254,586	\$253,990
		1/2 000	+/7 200)		+/3 224
R2705.R338	GIFT/DONATION - OTHER	\$(6,200)	\$(7,200)	\$(7,200)	\$(7,200
Total: Departmental R3772.R295	Revenue ST AID AGING PROGRM - RSVP	\$(6,200) \$(5,697)	\$(7,200) \$(6,368)	\$(7,200) \$(6,368)	\$(7,200 \$(6,368
Total: State Aid R4772.R295	FED AID AGING PROGRM - RSVP	\$(5,697) \$(52,742)	\$(6,368) \$(53,861)	\$(6,368) \$(53,861)	\$(6,368 \$(53,861
Total: Federal Aid		\$(52,742)	\$(53,861)	\$(53,861)	\$(53,861
	Total Budgetary Revenues for A-7610-89	\$(64,639)	\$(67,429)	\$(67,429)	\$(67,429
	COUNTY SHARE	\$174,664	\$185,077	\$187,157	\$186,561

Adult Care Center

Mission Statement

The mission of the Sullivan County Adult Care Center is to provide necessary long term care services to County residents who can no longer stay in the community.

	2013 Amended	2014 Adopted
Budgetary Appropriations		
Personal Services	\$6,889,182	\$7,014,856
Equipment	\$25,825	\$75,950
Contract Services	\$5,130,356	\$5,208,547
Debt Service	\$42,196	\$20,150
Employee Benefits	\$4,421,263	\$4,761,329
Total Budgetary Appropriations	\$16,508,822	\$17,080,832
Budgetary Revenues		
Departmental Revenue	\$15,955,062	\$15,931,065
State Aid	\$0	\$0
Federal Aid	\$0	\$0
Interfund Transfer General	\$553,760	\$1,149,767
Total Budgetary Revenues	\$16,508,822	\$17,080,832
County Share	\$0	\$0
Positions	180	178

County Share of the Adult Care Center is \$2,377,754 (General Fund Transfer of \$1,149,767 plus a \$1,227,987 match to draw down the IGT payment).

EI-4989-98 POST EMPLOYMENT BENEFITS

	2013 Amended	2014 Adopted
Budgetary Appropriations		
Employee Benefits	\$272,237	\$280,615
Total Budgetary Appropriations	\$272,237	\$280,615
County Share	\$272,237	\$280,615

EI-6020-60 ACC - NURSING ADMINISTRATION

	2013 Amended	2014 Adopted
Budgetary Appropriations		
Personal Services	\$132,871	\$134,471
Equipment	\$0	\$0
Contract Services	\$275	\$400
Employee Benefits	\$73,282	\$76,675
Total Budgetary Appropriations	\$206,428	\$211,546
County Share	\$206,428	\$211,546
Positions	2	2

EI-6020-61 ACC - INSERVICE TRAINING

	2013 Amended	2014 Adopted
Budgetary Appropriations		
Personal Services	\$62,920	\$59,403
Contract Services	\$1,285	\$960
Employee Benefits	\$32,454	\$32,545
Total Budgetary Appropriations	\$96,659	\$92,908
County Share	\$96,659	\$92,908
Positions	1	1

EI-6020-62 ACC - NURSING

	2013 Amended	2014 Adopted
Budgetary Appropriations		
Personal Services	\$4,405,208	\$4,426,033
Equipment	\$20,825	\$35,450
Contract Services	\$229,140	\$162,485
Employee Benefits	\$2,575,342	\$2,714,787
Total Budgetary Appropriations	\$7,230,515	\$7,338,755
Budgetary Revenues Departmental Revenue	\$12,418,402	\$12,635,186
Total Budgetary Revenues	\$12,418,402	\$12,635,186
County Share	\$(5,187,887)	\$(5,296,431)
Positions	116	112

EI-6020-63 ACC - ADULT DAY CARE

<u> </u>	2013 Amended	2014 Adopted
Budgetary Appropriations		
Personal Services	\$136,333	\$138,668
Equipment	\$0	\$0
Contract Services	\$11,906	\$9,451
Employee Benefits	\$81,167	\$83,834
Total Budgetary Appropriations	\$229,406	\$231,953
Budgetary Revenues	\$424.42 5	¢424.271
Departmental Revenue	\$421,125	\$424,371
Total Budgetary Revenues	\$421,125	\$424,371
County Share	\$(191,719)	\$(192,418)
Positions	3	3

EI-6020-64 ACC - CENTRAL MEDICAL SUPPLY

	2013 Amended	2014 Adopted
Budgetary Appropriations		
Personal Services	\$61,784	\$63,484
Equipment	\$0	\$0
Contract Services	\$147,350	\$167,050
Employee Benefits	\$45,644	\$46,903
Total Budgetary Appropriations	\$254,778	\$277,437
County Share	\$254,778	\$277,437
Positions	2	2

EI-6020-65 ACC - ACTIVITIES

	2013 Amended	2014 Adopted
Budgetary Appropriations		
Personal Services	\$153,970	\$196,689
Equipment	\$0	\$0
Contract Services	\$7,000	\$8,075
Employee Benefits	\$116,310	\$139,276
Total Budgetary Appropriations	\$277,280	\$344,040
County Share	\$277,280	\$344,040
Positions	6	6

EI-6020-66 ACC - PHARMACY

	2013 Amended	2014 Adopted
Budgetary Appropriations		
Contract Services	\$216,500	\$185,500
Total Budgetary Appropriations	\$216,500	\$185,500
County Share	\$216,500	\$185,500

EI-6020-67 ACC - DENTAL SERVICES

	2013 Amended	2014 Adopted
Budgetary Appropriations		
Contract Services	\$43,500	\$42,100
Total Budgetary Appropriations	\$43,500	\$42,100
County Share	\$43,500	\$42,100

EI-6020-68 ACC - PHYSICAL THERAPY

	2013 Amended	2014 Adopted
Budgetary Appropriations		
Personal Services	\$66,289	\$67,139
Equipment	\$0	\$0
Contract Services	\$201,250	\$201,650
Employee Benefits	\$38,625	\$40,117
Total Budgetary Appropriations	\$306,164	\$308,906
County Share	\$306,164	\$308,906
Positions	1	1

EI-6020-69 ACC - OCCUPATIONAL THERAPY

	2013 Amended	2014 Adopted
Budgetary Appropriations		
Personal Services	\$0	\$0
Contract Services	\$125,000	\$112,250
Employee Benefits	\$0	\$0
Total Budgetary Appropriations	\$125,000	\$112,250
County Share	\$125,000	\$112,250

EI-6020-70 ACC - SPEECH THERAPY

	2013 Amended	2014 Adopted
Budgetary Appropriations Personal Services	\$0	\$0
Contract Services	\$80,000	\$70,000
Total Budgetary Appropriations	\$80,000	\$70,000
County Share	\$80,000	\$70,000

EI-6020-71 ACC - SOCIAL SERVICES

	2013 Amended	2014 Adopted
Budgetary Appropriations		
Personal Services	\$127,379	\$121,230
Contract Services	\$0	\$0
Employee Benefits	\$78,537	\$88,178
Total Budgetary Appropriations	\$205,916	\$209,408
County Share	\$205,916	\$209,408
Positions	3	3

EI-6020-72 ACC - MEDICAL RECORDS

<u>-</u>	2013 Amended	2014 Adopted
Budgetary Appropriations		
Personal Services	\$0	\$0
Contract Services	\$1,700	\$1,700
Employee Benefits	\$0	\$0
Total Budgetary Appropriations	\$1,700	\$1,700
County Share	\$1,700	\$1,700

EI-6020-73 ACC - MEDICAL DIRECTOR

	2013 Amended	2014 Adopted
Budgetary Appropriations		
Contract Services	\$24,000	\$24,000
Total Budgetary Appropriations	\$24,000	\$24,000
County Share	\$24,000	\$24,000

EI-6020-74 ACC - DIETARY SERVICES - SUPV

	2013 Amended	2014 Adopted
Budgetary Appropriations		
Personal Services	\$143,025	\$145,575
Contract Services	\$1,150	\$1,150
Employee Benefits	\$76,306	\$78,997
Total Budgetary Appropriations	\$220,481	\$225,722
County Share	\$220,481	\$225,722
Positions	3	3

EI-6020-75 ACC - DIETARY SERVICES

	2013 Amended	2014 Adopted
Budgetary Appropriations		
Personal Services	\$748,655	\$760,347
Equipment	\$5,000	\$40,500
Contract Services	\$527,210	\$582,160
Employee Benefits	\$500,011	\$531,299
Total Budgetary Appropriations	\$1,780,876	\$1,914,306
County Share	\$1,780,876	\$1,914,306
Positions	22	22

EI-6020-76 ACC - MEALS ON WHEELS

	2013 Amended	2014 Adopted
Budgetary Appropriations		
Personal Services	\$78,458	\$80,158
Contract Services	\$191,350	\$196,350
Employee Benefits	\$50,991	\$52,804
Total Budgetary Appropriations	\$320,799	\$329,312
Budgetary Revenues		
Departmental Revenue	\$309,535	\$309,535
Total Budgetary Revenues	\$309,535	\$309,535
County Share	\$11,264	\$19,777
Positions	2	2

EI-6020-77 ACC - OPERATION & MAINTENANCE

	2013 Amended	2014 Adopted
Budgetary Appropriations		
Personal Services	\$131,360	\$140,910
Equipment	\$0	\$0
Contract Services	\$1,613,246	\$1,694,359
Employee Benefits	\$74,000	\$78,445
Total Budgetary Appropriations	\$1,818,606	\$1,913,714
County Share	\$1,818,606	\$1,913,714
Positions	6	6

EI-6020-78 ACC - LAUNDRY & LINEN

	2013 Amended	2014 Adopted
Budgetary Appropriations		
Personal Services	\$104,017	\$114,578
Equipment	\$0	\$0
Contract Services	\$201,430	\$248,430
Employee Benefits	\$64,468	\$69,488
Total Budgetary Appropriations	\$369,915	\$432,496
County Share	\$369,915	\$432,496
Positions	4	4

EI-6020-79 ACC - FISCAL SERVICES

	2013 Amended	2014 Adopted
Budgetary Appropriations		
Personal Services	\$65,808	\$60,750
Contract Services	\$42,750	\$22,300
Employee Benefits	\$35,956	\$35,763
Total Budgetary Appropriations	\$144,514	\$118,813
County Share	\$144,514	\$118,813
Positions	1	1

EI-6020-80 ACC - GENERAL ACCOUNTING

	2013 Amended	2014 Adopted
Budgetary Appropriations		
Personal Services	\$184,662	\$188,912
Equipment	\$0	\$0
Contract Services	\$26,335	\$24,335
Employee Benefits	\$131,753	\$136,822
Total Budgetary Appropriations	\$342,750	\$350,069
County Share	\$342,750	\$350,069
Positions	2	2

EI-6020-81 ACC - ADMINISTRATIVE OFFICES

	2013 Amended	2014 Adopted
Budgetary Appropriations		
Personal Services	\$286,443	\$316,509
Equipment	\$0	\$0
Contract Services	\$1,437,979	\$1,453,842
Debt Service	\$21,098	\$0
Employee Benefits	\$174,180	\$274,781
Total Budgetary Appropriations	\$1,919,700	\$2,045,132
Budgetary Revenues		
Departmental Revenue	\$2,806,000	\$2,561,973
State Aid	\$0	\$0
Federal Aid	\$0	\$0
Interfund Transfer General	\$553,760	\$1,149,767
Total Budgetary Revenues	\$3,359,760	\$3,711,740
County Share	\$(1,440,060)	\$(1,666,608)
Positions	6	8

EI-9710 SERIAL BONDS

	2013 Amended	2014 Adopted
Budgetary Appropriations		
Debt Service	\$21,098	\$20,150
Total Budgetary Appropriations	\$21,098	\$20,150
County Share	\$21,098	\$20,150

EI6020 ADULT CARE CENTER

The Sullivan County Adult Care Center provides residential services for up to 160 individuals who require either long-term care or short-term rehabilitative services. The ACC strives to assure that the residents are able to maintain the highest quality of life as well as the greatest degree of independence through individualized care plans. An Adult Day Health Program is provided for those people who can remain safely at home with the support of the program and its coordination with other community health care services. Daily meals are prepared for the Office for the Aging Meals-on-Wheels program.

The Adult Care Center receives funding by billing Medicare, Medicaid, Private Insurance, and private payees for services rendered. There is a County subsidy associated with providing the services of the nursing home which varies from year to year. Several variables affect this subsidy, including the number of beds filled as well as the source of payment (i.e.: private insurance will cover a greater share of the actual cost of care as opposed to Medicaid). In 2013 the actual County cost of the facility is projected at \$553,760.

The Adult Care Center is a non-mandated service; however, as the County chooses to own and operate the facility, all operations are strictly regulated by the NYS Department of Health.

Program Areas and Services

Nursing

Actual County Cost of Program/Activity 2013: \$245,753

<u>Service Provided by Program:</u> Comprised of registered nurses, licensed practical nurses, and certified nurse's aides as well as domestic aides; maintain the residents' personal space by making beds, providing residents with personal care items and accompanying them on medical appointments as needed; provide direct care to the residents, including feeding, bathing, dressing, socialization, etc.; assess patient care needs and implement care plans to address these needs; coordinate care plans with clinical departments; delegate assignments to, and supervise, direct care staff; administer medication and treatments, and provide assistance with all activities of daily living; interact with the residents and their family members in order to educate them as well as provide support.

<u>Population Served by Program:</u> Individuals age 16 and above; however, the majority of residents are elderly. The residents require either short term sub-acute care, including, intensive therapy and/or long term care.

Dietary

Actual County Cost of Program/Activity 2013: \$77,885

<u>Service Provided by Program:</u> Includes the dietician, dietetic supervisor, cooks, and food service workers; plans, directs, and oversees the dietary/food service program; assesses the nutritional needs of the residents/registrants of the facility and the ADHP; plans diets based on the physical and medical needs of each individual.

<u>Population Served by Program:</u> Individuals age 16 and above. The majority residents are geriatric patients but services are provided to those who are younger who are either disabled or who require restorative services in order to return safely to the community.

Nursing Administration

Actual County Cost of Program/Activity 2013: \$6,924

<u>Service Provided by Program:</u> Director of Nursing & Assistant Director of Nursing direct all phases of the nursing services; work with the Administrator & Department Heads to establish policies/procedures to insure that competent care is being provided; supervise & evaluate the nursing staff; plan & direct in-service training, including the orientation of new staff; assists in keeping & reviewing records/reports required by licensing & payer agencies; assures that staffing is adequate to meet the needs of the facility; participates in ordering necessary medical/clinical supplies needed for resident care.

<u>Population Served by Program:</u> Individuals age 16 and above. The majority residents are geriatric patients but services are provided to those who are younger who are either disabled or who require restorative services in order to return safely to the community.

Activities

Actual County Cost of Program/Activity 2013: \$9,300

<u>Service Provided by Program:</u> Plans, directs, & provides a diversified program of activities geared to interests and needs, as well as physical, mental, & psychosocial well-being of the residents; develops, maintains & reviews care plans.

Social Services

Actual County Cost of Program/Activity 2013: \$6,906

<u>Service Provided by Program:</u> Social Worker & case workers participate in the intake/screening of new residents; participate in addressing individual, group, & family needs residents; develop care plans for residents' emotional, mental, & physical needs; work with community agencies to initiate safe discharges from the facility; coordinate/participate in resident council & address concerns.

<u>Population Served by Program:</u> Individuals age 16 and above. The majority residents are geriatric patients but services are provided to those who are younger who are either disabled or who require restorative services in order to return safely to the community.

Watchperson/Operations & Maintenance

Actual County Cost of Program/Activity 2013: \$60,966

<u>Service Provided by Program:</u> Patrols building/making rounds; monitors visitors; monitors residents while in the lobby and/or on the patio; monitor residents who need to be supervised while smoking; transport specimen to the lab at CRMC as needed; participate in fire drills/emergencies by announcing location of incident and communicating with fire dept./police/etc.

<u>Population Served by Program:</u> Individuals age 16 and above. The majority residents are geriatric patients but services are provided to those who are younger who are either disabled or who require restorative services in order to return safely to the community.

Central Supply/Laundry

Actual County Cost of Program/Activity 2013: \$20,952

<u>Service Provided by Program:</u> Order and distribute supplies; monitoring inventory; assist in recording of supply charges against various departments; supervision of laundry workers; washing, drying, and folding resident personal clothing; return clothing to resident rooms/distributing sheets, blankets, pillows, etc.; label personal clothing items for all residents; maintains record of items brought in upon admission and received during stay.

Adult Day Health Care Program

Actual County Cost of Program/Activity 2013: \$7,694

Service Provided by Program: RN Coordinator supervises LPN & CAN; assures that high standards of care are maintained that meet all CMS, DOH regulations & guidelines; provides supervision of nursing services provided to registrants; monitor medication regimens; schedules MD appointments as necessary; interviews potential admissions & completes necessary documentation when they are admitted to the program; schedule regular care plan meetings with the registrant and/or family; communicate with other community agencies who are involved in meeting the individual needs of the registrants; CNA facilitates activities for the registrants and, with assistance from the nurses, provides personal care to registrants as needed; lunch and snacks are provided to the registrants as part of the daily schedule.

<u>Population Served by Program:</u> Individuals age 16 and above. The majority residents are geriatric patients but services are provided to those who are younger who are either disabled or who require restorative services in order to return safely to the community.

Fiscal/General Accounting

Actual County Cost of Program/Activity 2013: \$16,343

<u>Service Provided by Program:</u> Develop, oversee, and audit fiscal policies; perform accounting, auditing, budget maintenance, and other fiscal related duties; prepare and present reports with respect to the facility's operations and budget; conducts cost analysis; maintain an accounts receivable system involving resident billing; maintain system of records on employee payroll; process, sort, and index bills and receipts and maintain resident personal needs accounts; work closely with other departments and vendors to obtain supplies and services; participate in paperwork necessary to for bid specifications.

Administration

Actual County Cost of Program/Activity 2013: \$74,225

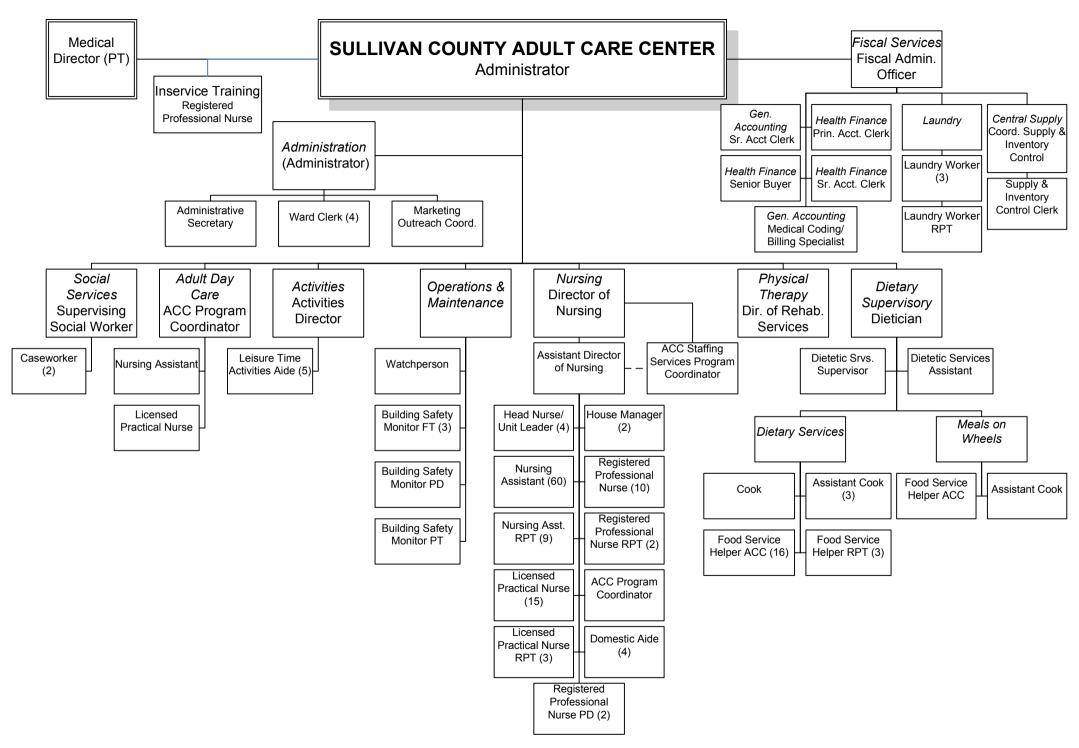
Service Provided by Program: Includes the Administrator and the Administrative Secretary; Administrator is a mandated position by CMS/DOH and responsibilities include planning, organizing, directing, managing, and implementing all facets of the nursing home; decisions regarding operations, programming, employment, & integration of services; participate in the preparation of the annual budget and the maintenance of supporting records; periodically inspects the building, equipment, and service areas and directs repairs as needed; works closely with department heads to assure that CMS/DOH regulations and guidelines are being met; communicate with the County Manager and the Legislators, as well as other County departments regarding the operation of the nursing home; Administrative Secretary coordinates communication between departments and processes record keeping to insure efficiency; supervises the maintenance of timekeeping and payroll functions; assists in providing general orientation to new staff. Completes assignments delegated by the Administrator which includes communication with staff and other agencies, acting as a liaison for same, and providing direction to other clerical staff.

<u>Population Served by Program:</u> Individuals age 16 and above. The majority residents are geriatric patients but services are provided to those who are younger who are either disabled or who require restorative services in order to return safely to the community.

Therapy

Actual County Cost of Program/Activity 2013: \$0.00

<u>Service Provided by Program:</u> Includes Prime Rehab's contract with the facility which covers physical, occupational, and speech therapy.



ACC - NURSING ADMINISTRATION

Personal Services:	AMENDED 2013	REQUESTED 2014	RECOMMENDED 2014	ADOPTED 2014
	2013	2014	2014	2014
ASST DIR NURSING SVS	1	1	1	1
DIR NURSING SVS	1	1	1	1
	2	2	2	2

POSITION NUMBER	POSITION <u>Description</u>	2013 BUDGET AMENDED	2014 BUDGET REQUESTED	2014 BUDGET RECOMMENDED	2014 BUDGET ADOPTED
EI-6020-60	ACC - NURSING ADMINISTRATION				
66	DIR NURSING SVS	\$71,271	\$71,271	\$71,271	\$71,271
2898	ASST DIR NURSING SVS	\$60,000	\$60,000	\$60,000	\$60,000

ACC - INSERVICE TRAINING

		AMENDED	REQUESTED	RECOMMENDED	ADOPTED		
I	Personal Services:	2013	2014	2014	2014		
	REGISTERED PROFESSIONAL NURSE	1	1	1	1		
		1	1	1	1		
2014 BUDG	2014 BUDGET SALARIES BY DEPARTMENT						
POSITION	POSITION	2013 BUDGET	2014 BUDGET	2014 BUDGET	2014 BUDGET		
NUMBER	DESCRIPTION	AMENDED	REQUESTED	RECOMMENDED	ADOPTED		
EI-6020-61	ACC - INSERVICE TRAINING						
2660	REGISTERED PROFESSIONAL NURSE	\$52,073	\$52,073	\$52,073	\$52,073		

ACC - NURSING

	AMENDED	REQUESTED	RECOMMENDED	ADOPTED
Personal Services:	2013	2014	2014	2014
ADULT CARE CTR PROGRAM COORD	1	1	1	1
DOMESTIC AIDE	4	4	4	4
HEAD NURSE/UNIT LEADER	4	4	4	4
HOUSE MANAGER	2	2	2	2
LICENSED PRACTICAL NURSE	15	15	15	15
LICENSED PRACTICAL NURSE RPT	3	3	3	3
NURSING ASSISTANT	65	65	61	61
NURSING ASST RPT	9	9	9	9
REGISTERED PROF NURSE PD	1	1	1	1
REGISTERED PROF NURSE RPT	2	2	2	2
REGISTERED PROFESSIONAL NURSE	10	10	10	10
	116	116	112	112

POSITION	POSITION	2013 BUDGET	2014 BUDGET	2014 BUDGET	2014 BUDGET
NUMBER	DESCRIPTION	AMENDED	REQUESTED	RECOMMENDED	ADOPTED
EI-6020-62	ACC - NURSING				
154	NURSING ASSISTANT	\$29,676	\$29,676	\$29,676	\$29,676
177	HEAD NURSE/UNIT LEADER	\$57,420	\$57,420	\$57,420	\$57,420
188	NURSING ASSISTANT	\$29,676	\$29,676	\$29,676	\$29,676
218	NURSING ASSISTANT	\$29,676	\$29,676	\$29,676	\$29,676
254	LICENSED PRACTICAL NURSE	\$31,090	\$34,544	\$34,544	\$34,544
273	NURSING ASSISTANT	\$26,708	\$29,676	\$29,676	\$29,676
280	NURSING ASSISTANT	\$29,676	\$29,676	\$29,676	\$29,676
301	LICENSED PRACTICAL NURSE	\$34,544	\$34,544	\$34,544	\$34,544
367	NURSING ASSISTANT	\$29,676	\$25,373	\$0	\$0
398	HOUSE MANAGER	\$55,641	\$55,641	\$55,641	\$55,641
427	NURSING ASSISTANT	\$29,676	\$29,676	\$29,676	\$29,676
434	NURSING ASSISTANT	\$26,708	\$29,676	\$29,676	\$29,676
442	NURSING ASSISTANT	\$29,676	\$29,676	\$29,676	\$29,676
488	HEAD NURSE/UNIT LEADER	\$57,420	\$57,420	\$57,420	\$57,420
498	NURSING ASSISTANT	\$29,676	\$25,373	\$0	\$0
503	NURSING ASSISTANT	\$33,883	\$33,883	\$33,883	\$33,883
506	NURSING ASSISTANT	\$26,708	\$25,373	\$25,373	\$25,373
608	REGISTERED PROFESSIONAL NURSE	\$52,073	\$52,073	\$52,073	\$52,073
625	NURSING ASSISTANT	\$29,676	\$29,676	\$29,676	\$29,676
638	NURSING ASSISTANT	\$29,676	\$29,676	\$29,676	\$29,676
736	NURSING ASSISTANT	\$29,676	\$29,676	\$29,676	\$29,676
778	LICENSED PRACTICAL NURSE	\$34,544	\$34,544	\$34,544	\$34,544
786	NURSING ASSISTANT	\$29,676	\$25,373	\$0	\$0
802	REGISTERED PROF NURSE RPT	\$52,073	\$26,037	\$26,037	\$26,037
					58

POSITION	POSITION	2013 BUDGET	2014 BUDGET	2014 BUDGET	2014 BUDGET
NUMBER	DESCRIPTION	AMENDED	REQUESTED	RECOMMENDED	ADOPTED
EI-6020-62	ACC - NURSING	000.044	****	000 044	
897	NURSING ASSISTANT	\$32,011	\$32,011	\$32,011	\$32,011
901	REGISTERED PROFESSIONAL NURSE	\$52,073	\$52,073	\$52,073	\$52,073
911	NURSING ASSISTANT	\$29,676	\$25,373	\$0	\$0
923	NURSING ASSISTANT	\$26,708	\$29,676	\$29,676	\$29,676
925	NURSING ASSISTANT	\$33,719	\$33,719	\$33,719	\$33,719
932	NURSING ASSISTANT	\$33,719	\$33,719	\$33,719	\$33,719
965	NURSING ASSISTANT	\$29,676	\$29,676	\$29,676	\$29,676
971	LICENSED PRACTICAL NURSE	\$34,544	\$34,544	\$34,544	\$34,544
1039	LICENSED PRACTICAL NURSE	\$31,090	\$34,544	\$34,544	\$34,544
1067	NURSING ASSISTANT	\$29,676	\$29,676	\$29,676	\$29,676
1068	ADULT CARE CTR PROGRAM COORD	\$57,420	\$57,420	\$57,420	\$57,420
1078	NURSING ASSISTANT	\$26,708	\$29,676	\$29,676	\$29,676
1079	HEAD NURSE/UNIT LEADER	\$57,420	\$57,420	\$57,420	\$57,420
1096	LICENSED PRACTICAL NURSE	\$31,090	\$31,090	\$31,090	\$31,090
1098	REGISTERED PROFESSIONAL NURSE	\$52,073	\$52,073	\$52,073	\$52,073
1099	NURSING ASSISTANT	\$32,011	\$32,011	\$32,011	\$32,011
1100	NURSING ASSISTANT	\$25,373	\$25,373	\$25,373	\$25,373
1104	NURSING ASSISTANT	\$29,676	\$29,676	\$29,676	\$29,676
1107	NURSING ASSISTANT	\$29,676	\$29,676	\$29,676	\$29,676
1108	NURSING ASSISTANT	\$32,011	\$32,011	\$32,011	\$32,011
1114	NURSING ASSISTANT	\$32,011	\$32,011	\$32,011	\$32,011
1116	NURSING ASSISTANT	\$29,676	\$29,676	\$29,676	\$29,676
1117	NURSING ASSISTANT	\$29,676	\$29,676	\$29,676	\$29,676
1120	LICENSED PRACTICAL NURSE	\$34,544	\$34,544	\$34,544	\$34,544
1122	NURSING ASSISTANT	\$26,708	\$29,676	\$29,676	\$29,676
1132	NURSING ASSISTANT	\$29,676	\$29,676	\$29,676	\$29,676
1134	NURSING ASSISTANT	\$29,676	\$29,676	\$29,676	\$29,676
1141	NURSING ASSISTANT	\$29,676	\$29,676	\$29,676	\$29,676
1142	NURSING ASSISTANT	\$29,676	\$29,676	\$29,676	\$29,676
1143	NURSING ASSISTANT	\$26,708	\$29,676	\$29,676	\$29,676
1151	NURSING ASSISTANT	\$29,676	\$29,676	\$29,676	\$29,676
1152	NURSING ASSISTANT	\$29,676	\$29,676	\$29,676	\$29,676
1155	NURSING ASSISTANT	\$29,676	\$29,676	\$29,676	\$29,676
1158	NURSING ASSISTANT	\$26,708	\$29,676	\$29,676	\$29,676
1160	NURSING ASST RPT	\$14,838	\$14,838	\$14,838	\$14,838
1197	NURSING ASSISTANT	\$26,708	\$25,373	\$25,373	\$25,373
1200	NURSING ASSISTANT	\$29,676	\$29,676	\$29,676	\$29,676
1206	NURSING ASSISTANT	\$29,676	\$29,676	\$29,676	\$29,676
1208	NURSING ASSISTANT	\$29,676	\$29,676	\$29,676	\$29,676
1209	NURSING ASSISTANT	\$29,676	\$29,676	\$29,676	\$29,676
1222	NURSING ASST RPT	\$14,838	\$14,838	\$14,838	\$14,838

POSITION	POSITION	2013 BUDGET	2014 BUDGET	2014 BUDGET	2014 BUDGET
NUMBER	DESCRIPTION	AMENDED	REQUESTED	RECOMMENDED	ADOPTED
EI-6020-62	ACC - NURSING	***			
1230	LICENSED PRACTICAL NURSE	\$31,090	\$34,544	\$34,544	\$34,544
1233	NURSING ASSISTANT	\$29,676	\$29,676	\$29,676	\$29,676
1235	NURSING ASSISTANT	\$29,676	\$29,676	\$29,676	\$29,676
1237	NURSING ASSISTANT	\$29,676	\$29,676	\$29,676	\$29,676
1240	NURSING ASSISTANT	\$26,708	\$29,676	\$29,676	\$29,676
1242	NURSING ASSISTANT	\$26,708	\$29,676	\$29,676	\$29,676
1245	NURSING ASSISTANT	\$29,676	\$25,373	\$25,373	\$25,373
1246	NURSING ASSISTANT	\$29,676	\$29,676	\$29,676	\$29,676
1250	NURSING ASSISTANT	\$29,676	\$29,676	\$29,676	\$29,676
1254	NURSING ASSISTANT	\$33,387	\$33,387	\$33,387	\$33,387
1257	NURSING ASSISTANT	\$33,387	\$33,387	\$33,387	\$33,387
1259	REGISTERED PROFESSIONAL NURSE	\$52,073	\$52,073	\$52,073	\$52,073
1262	NURSING ASSISTANT	\$29,676	\$29,676	\$29,676	\$29,676
1263	NURSING ASSISTANT	\$29,676	\$29,676	\$29,676	\$29,676
1296	HEAD NURSE/UNIT LEADER	\$57,420	\$57,420	\$57,420	\$57,420
1690	NURSING ASSISTANT	\$29,676	\$29,676	\$29,676	\$29,676
1714	NURSING ASST RPT	\$14,838	\$14,838	\$14,838	\$14,838
1760	HOUSE MANAGER	\$55,641	\$55,641	\$55,641	\$55,641
1784	NURSING ASST RPT	\$14,838	\$14,838	\$14,838	\$14,838
1795	NURSING ASST RPT	\$14,838	\$14,838	\$14,838	\$14,838
1796	NURSING ASST RPT	\$14,838	\$14,838	\$14,838	\$14,838
1798	NURSING ASST RPT	\$14,838	\$14,838	\$14,838	\$14,838
1799	NURSING ASST RPT	\$14,838	\$14,838	\$14,838	\$14,838
1801	NURSING ASST RPT	\$14,838	\$14,838	\$14,838	\$14,838
1810	LICENSED PRACTICAL NURSE RPT	\$15,545	\$15,545	\$15,545	\$15,545
1823	LICENSED PRACTICAL NURSE	\$34,544	\$34,544	\$34,544	\$34,544
1824	LICENSED PRACTICAL NURSE	\$34,544	\$34,544	\$34,544	\$34,544
1825	REGISTERED PROFESSIONAL NURSE	\$52,073	\$52,073	\$52,073	\$52,073
1826	LICENSED PRACTICAL NURSE	\$34,544	\$34,544	\$34,544	\$34,544
1827	LICENSED PRACTICAL NURSE	\$36,342	\$36,342	\$36,342	\$36,342
1917	REGISTERED PROF NURSE RPT	\$52,073	\$26,037	\$26,037	\$26,037
1921	NURSING ASSISTANT	\$29,676	\$29,676	\$29,676	\$29,676
1922	NURSING ASSISTANT	\$29,676	\$29,676	\$29,676	\$29,676
2151	DOMESTIC AIDE	\$22,457	\$22,457	\$22,457	\$22,457
2152	DOMESTIC AIDE	\$27,270	\$27,270	\$27,270	\$27,270
2153	DOMESTIC AIDE	\$24,951	\$24,951	\$24,951	\$24,951
2154	DOMESTIC AIDE	\$26,116	\$26,116	\$26,116	\$26,116
2159	NURSING ASSISTANT	\$26,708	\$29,676	\$29,676	\$29,676
2160	NURSING ASSISTANT	\$29,676	\$29,676	\$29,676	\$29,676
2190	LICENSED PRACTICAL NURSE	\$34,673	\$34,673	\$34,673	\$29,070 \$34,673
2193	LICENSED PRACTICAL NURSE RPT	\$15,545	\$15,545	\$15,545	\$15,545

POSITION	POSITION	2013 BUDGET	2014 BUDGET	2014 BUDGET	2014 BUDGET
NUMBER	DESCRIPTION	AMENDED	REQUESTED	RECOMMENDED	ADOPTED
EI-6020-62	ACC - NURSING				
2194	LICENSED PRACTICAL NURSE RPT	\$15,545	\$17,272	\$17,272	\$17,272
2273	REGISTERED PROF NURSE PD	\$15,545	\$15,545	\$15,545	\$15,545
2339	REGISTERED PROFESSIONAL NURSE	\$52,073	\$52,073	\$52,073	\$52,073
2340	REGISTERED PROFESSIONAL NURSE	\$52,073	\$52,073	\$52,073	\$52,073
2342	REGISTERED PROFESSIONAL NURSE	\$52,073	\$52,073	\$52,073	\$52,073
2343	REGISTERED PROFESSIONAL NURSE	\$52,073	\$52,073	\$52,073	\$52,073
2345	LICENSED PRACTICAL NURSE	\$34,544	\$34,544	\$34,544	\$34,544
2346	LICENSED PRACTICAL NURSE	\$31,090	\$34,544	\$34,544	\$34,544
2391	NURSING ASSISTANT	\$26,708	\$29,676	\$29,676	\$29,676
2568	REGISTERED PROFESSIONAL NURSE	\$52,073	\$52,073	\$52,073	\$52,073

ACC - ADULT DAY CARE

	AMENDED	REQUESTED	RECOMMENDED	ADOPTED
Personal Services:	2013	2014	2014	2014
ACC PROGRAM COORDINATOR	1	1	1	1
LICENSED PRACTICAL NURSE	1	1	1	1
NURSING ASSISTANT	1	1	1	1
	3	3	3	3

POSITION	POSITION	2013 BUDGET	2014 BUDGET	2014 BUDGET	2014 BUDGET
NUMBER	DESCRIPTION	AMENDED	REQUESTED	RECOMMENDED	ADOPTED
EI-6020-63	ACC - ADULT DAY CARE				
436	ACC PROGRAM COORDINATOR	\$57,420	\$57,420	\$57,420	\$57,420
2163	NURSING ASSISTANT	\$32,454	\$32,454	\$32,454	\$32,454
2266	LICENSED PRACTICAL NURSE	\$34,544	\$34,544	\$34,544	\$34,544

ACC - CENTRAL MEDICAL SUPPLY

Personal Services:	AMENDED 2013	REQUESTED 2014	RECOMMENDED 2014	ADOPTED 2014
COORD SUPPLY & INVENTORY CONTR	1	1	1	1
SUPPLY & INVENT CONTROL CLERK	1	1	1	1
		2	2	2

POSITION NUMBER	POSITION DESCRIPTION	2013 BUDGET AMENDED	2014 BUDGET REQUESTED	2014 BUDGET RECOMMENDED	2014 BUDGET ADOPTED
EI-6020-64	ACC - CENTRAL MEDICAL SUPPLY				
1055	COORD SUPPLY & INVENTORY CONTR	\$32,203	\$32,203	\$32,203	\$32,203
2280	SUPPLY & INVENT CONTROL CLERK	\$27,281	\$27,281	\$27,281	\$27,281

ACC - ACTIVITIES

	AMENDED	REQUESTED	RECOMMENDED	ADOPTED
Personal Services:	2013	2014	2014	2014
ACTIVITIES DIRECTOR	1	1	1	1
LEISURE TIME ACTIVITIES AIDE	5	5	5	5
				6

POSITION NUMBER		2013 BUDGET AMENDED	2014 BUDGET REQUESTED	2014 BUDGET RECOMMENDED	2014 BUDGET ADOPTED
EI-6020-65	ACC - ACTIVITIES				
242	ACTIVITIES DIRECTOR	\$36,707	\$36,707	\$36,707	\$36,707
650	LEISURE TIME ACTIVITIES AIDE	\$24,553	\$27,281	\$27,281	\$27,281
787	LEISURE TIME ACTIVITIES AIDE	\$31,066	\$31,066	\$31,066	\$31,066
1131	LEISURE TIME ACTIVITIES AIDE	\$24,553	\$24,553	\$24,553	\$24,553
1334	LEISURE TIME ACTIVITIES AIDE	\$24,553	\$27,281	\$27,281	\$27,281
2392	LEISURE TIME ACTIVITIES AIDE	\$29,451	\$29,451	\$29,451	\$29,451

ACC - PHYSICAL THERAPY

Personal Se	rvices:	AMENDED 2013	REQUESTED 2014	RECOMMENDED 2014	ADOPTED 2014
DIR REH	IABILITATION SVS	1	1	1	1
		1	1	1	1
2014 BUDGET SALA	RIES BY DEPARTMENT				
POSITION	POSITION	2013 BUDGET	2014 BUDGET	2014 BUDGET	2014 BUDGET
NUMBER	DESCRIPTION	AMENDED	REQUESTED	RECOMMENDED	ADOPTED
	HYSICAL THERAPY EHABILITATION SVS	\$64,989	\$64,989	\$64,989	\$64,989

ACC - SOCIAL SERVICES

Personal Services:	AMENDED 2013	REQUESTED 2014	RECOMMENDED 2014	ADOPTED 2014
CASEWORKER	2	2	2	2
SUPERV. SOCIAL WKR (ACC)	1	1	1	1
	3	3	3	3

POSITION	POSITION	2013 BUDGET	2014 BUDGET	2014 BUDGET	2014 BUDGET
NUMBER	DESCRIPTION	AMENDED	REQUESTED	RECOMMENDED	ADOPTED
EI-6020-71	ACC - SOCIAL SERVICES				
100	CASEWORKER	\$38,566	\$38,566	\$38,566	\$38,566
707	CASEWORKER	\$39,644	\$32,974	\$32,974	\$32,974
1981	SUPERV. SOCIAL WKR (ACC)	\$50,726	\$48,190	\$48,190	\$48,190

ACC - DIETARY SERVICES - SUPV

	AMENDED	REQUESTED	RECOMMENDED	ADOPTED
Personal Services:	2013	2014	2014	2014
DIETETIC SERVICES ASSISTANT	1	1	1	1
DIETETIC SVS SUPERVISOR	1	1	1	1
DIETICIAN	1	1	1	1
	3	3	3	3

POSITION	POSITION	2013 BUDGET	2014 BUDGET	2014 BUDGET	2014 BUDGET
NUMBER	DESCRIPTION	AMENDED	REQUESTED	RECOMMENDED	ADOPTED
EI-6020-74	ACC - DIETARY SERVICES - SUPV				
23	DIETICIAN	\$64,094	\$64,094	\$64,094	\$64,094
300	DIETETIC SVS SUPERVISOR	\$44,855	\$44,855	\$44,855	\$44,855
2150	DIETETIC SERVICES ASSISTANT	\$29,676	\$29,676	\$29,676	\$29,676

ACC - DIETARY SERVICES

	AMENDED	REQUESTED	RECOMMENDED	ADOPTED
Personal Services:	2013	2014	2014	2014
ASST COOK	3	3	3	3
COOK	1	1	1	1
FOOD SERVICE HELPER -ACC	16	16	16	16
FOOD SERVICE HELPER RPT - ACC	2	2	2	2
	22	22	22	22

POSITION	POSITION	2013 BUDGET	2014 BUDGET	2014 BUDGET	2014 BUDGET
NUMBER	DESCRIPTION	AMENDED	REQUESTED	RECOMMENDED	ADOPTED
EI-6020-75	ACC - DIETARY SERVICES				
86	COOK	\$40,231	\$40,231	\$40,231	\$40,231
201	FOOD SERVICE HELPER -ACC	\$27,281	\$27,281	\$27,281	\$27,281
253	FOOD SERVICE HELPER -ACC	\$27,281	\$27,281	\$27,281	\$27,281
305	FOOD SERVICE HELPER -ACC	\$27,281	\$27,281	\$27,281	\$27,281
375	ASST COOK	\$33,625	\$33,625	\$33,625	\$33,625
382	ASST COOK	\$32,203	\$32,203	\$32,203	\$32,203
652	FOOD SERVICE HELPER -ACC	\$27,281	\$27,281	\$27,281	\$27,281
692	FOOD SERVICE HELPER -ACC	\$27,281	\$27,281	\$27,281	\$27,281
1126	FOOD SERVICE HELPER -ACC	\$30,555	\$30,555	\$30,555	\$30,555
1138	FOOD SERVICE HELPER -ACC	\$27,281	\$27,281	\$27,281	\$27,281
1144	FOOD SERVICE HELPER -ACC	\$27,281	\$27,281	\$27,281	\$27,281
1297	FOOD SERVICE HELPER -ACC	\$27,281	\$27,281	\$27,281	\$27,281
1306	FOOD SERVICE HELPER -ACC	\$27,281	\$27,281	\$27,281	\$27,281
1310	FOOD SERVICE HELPER -ACC	\$27,281	\$27,281	\$27,281	\$27,281
1314	FOOD SERVICE HELPER -ACC	\$30,392	\$30,392	\$30,392	\$30,392
1593	FOOD SERVICE HELPER -ACC	\$27,281	\$27,281	\$27,281	\$27,281
1677	ASST COOK	\$32,203	\$32,203	\$32,203	\$32,203
1703	FOOD SERVICE HELPER -ACC	\$28,020	\$28,020	\$28,020	\$28,020
1748	FOOD SERVICE HELPER -ACC	\$27,281	\$27,281	\$27,281	\$27,281
2533	FOOD SERVICE HELPER -ACC	\$27,281	\$27,281	\$27,281	\$27,281
2873	FOOD SERVICE HELPER RPT - ACC	\$13,640	\$13,640	\$13,640	\$13,640
2884	FOOD SERVICE HELPER RPT - ACC	\$13,640	\$13,640	\$13,640	\$13,640

ACC - MEALS ON WHEELS

Personal Services:	AMENDED 2013	REQUESTED 2014	RECOMMENDED 2014	ADOPTED 2014
ASST COOK	1	1	1	1
FOOD SERVICE HELPER -ACC	1	1	1	1
	2		2	2

POSITION NUMBER	POSITION DESCRIPTION	2013 BUDGET AMENDED	2014 BUDGET REQUESTED	2014 BUDGET RECOMMENDED	2014 BUDGET ADOPTED
EI-6020-76	ACC - MEALS ON WHEELS				
545	FOOD SERVICE HELPER -ACC	\$32,388	\$32,388	\$32,388	\$32,388
1145	ASST COOK	\$36,380	\$36,380	\$36,380	\$36,380

ACC - OPERATION & MAINTENANCE

	AMENDED	REQUESTED	RECOMMENDED	ADOPTED
Personal Services:	2013	2014	2014	2014
BUILDING SAFETY MONITOR (FT)	3	3	3	3
BUILDING SAFETY MONITOR (PD)	1	1	1	1
BUILDING SAFETY MONITOR RPT	1	1	1	1
WATCHPERSON	1	1	1	1
				6

POSITION	POSITION	2013 BUDGET	2014 BUDGET	2014 BUDGET	2014 BUDGET
NUMBER	DESCRIPTION	AMENDED	REQUESTED	RECOMMENDED	ADOPTED
EI-6020-77	ACC - OPERATION & MAINTENANCE				
990	BUILDING SAFETY MONITOR (FT)	\$24,951	\$24,951	\$24,951	\$24,951
1766	WATCHPERSON	\$28,751	\$28,751	\$28,751	\$28,751
1961	BUILDING SAFETY MONITOR (FT)	\$22,457	\$22,457	\$22,457	\$22,457
2069	BUILDING SAFETY MONITOR (FT)	\$24,951	\$24,951	\$24,951	\$24,951
2414	BUILDING SAFETY MONITOR RPT	\$2,000	\$15,750	\$15,750	\$15,750
2415	BUILDING SAFETY MONITOR (PD)	\$2,000	\$4,000	\$4,000	\$4,000

ACC - LAUNDRY & LINEN

Personal Services:	AMENDED	REQUESTED	RECOMMENDED	ADOPTED
Personal Services.	2013	2014	2014	2014
LAUNDRY WORKER	3	3	3	3
LAUNDRY WORKER RPT	1	1	1	1
	4			4

POSITION	POSITION	2013 BUDGET	2014 BUDGET	2014 BUDGET	2014 BUDGET
NUMBER	DESCRIPTION	AMENDED	REQUESTED	RECOMMENDED	ADOPTED
EI-6020-78	ACC - LAUNDRY & LINEN				
298	LAUNDRY WORKER	\$27,281	\$27,281	\$27,281	\$27,281
337	LAUNDRY WORKER	\$27,281	\$27,281	\$27,281	\$27,281
2146	LAUNDRY WORKER	\$30,555	\$30,555	\$30,555	\$30,555
2147	LAUNDRY WORKER RPT	\$15,700	\$20,461	\$20,461	\$20,461

ACC - FISCAL SERVICES

	rsonal Services: FISCAL ADMINISTRATIVE OFFICER	AMENDED 2013 1	REQUESTED 20141	RECOMMENDED 2014 1	ADOPTED 2014 1	
1 1 1 1 1 2014 BUDGET SALARIES BY DEPARTMENT						
POSITION NUMBER	POSITION DESCRIPTION	2013 BUDGET AMENDED	2014 BUDGET REQUESTED	2014 BUDGET RECOMMENDED	2014 BUDGET ADOPTED	
EI-6020-79 A 2664	ACC - FISCAL SERVICES FISCAL ADMINISTRATIVE OFFICER	\$65,208	\$65,208	\$60,000	\$60,000	

ACC - GENERAL ACCOUNTING

Personal Services:	AMENDED 2013	REQUESTED 2014	RECOMMENDED 2014	ADOPTED 2014
MEDICAL CODING & BILLING SPEC	1	1	1	1
SENIOR ACCOUNT CLERK	1	1	1	1
		2		2

POSITION NUMBER	POSITION DESCRIPTION	2013 BUDGET AMENDED	2014 BUDGET REQUESTED	2014 BUDGET RECOMMENDED	2014 BUDGET ADOPTED
EI-6020-80	ACC - GENERAL ACCOUNTING				
1982	SENIOR ACCOUNT CLERK	\$29,676	\$29,676	\$29,676	\$29,676
2390	MEDICAL CODING & BILLING SPEC	\$34,544	\$34,544	\$34,544	\$34,544

ACC - ADMINISTRATIVE OFFICES

Personal Services:	AMENDED 2013	REQUESTED 2014	RECOMMENDED 2014	ADOPTED 2014
ACC STAFFING SVCS PROG COORD	1	1	1	1
ADMINISTRATIVE SECRETARY	1	1	1	1
ADMINISTRATOR ADULT CARE CTR	1	1	1	1
MARKETING OUTREACH COORDINATOR	0	1	1	1
WARD CLERK	3	4	4	4
	6	8	8	8

POSITION	POSITION	2013 BUDGET	2014 BUDGET	2014 BUDGET	2014 BUDGET
NUMBER	DESCRIPTION	AMENDED	REQUESTED	RECOMMENDED	ADOPTED
EI-6020-81	ACC - ADMINISTRATIVE OFFICES				
	WARD CLERK	\$0	\$24,553	\$24,553	\$24,553
	MARKETING OUTREACH COORDINATOR	\$0	\$38,046	\$38,046	\$38,046
246	ADMINISTRATIVE SECRETARY	\$42,792	\$42,792	\$42,792	\$42,792
252	WARD CLERK	\$23,325	\$24,553	\$24,553	\$24,553
1115	WARD CLERK	\$27,281	\$27,281	\$27,281	\$27,281
1154	ADMINISTRATOR ADULT CARE CTR	\$90,000	\$90,000	\$90,000	\$90,000
2279	WARD CLERK	\$27,281	\$27,281	\$27,281	\$27,281
2659	ACC STAFFING SVCS PROG COORD	\$32,203	\$32,203	\$32,203	\$32,203

Account Number Department : EI-4989- Budgetary Appropriation	Description 98 - OTHER HEALTH - POST EMPLOYMENT BENEFITS ons	2013 AMENDED BUDGET	2014 DEPARTMENT REQUEST	2014 RECOMMENDED	2014 ADOPTED
80.8003	HLTH INSUR RETIREES	\$272,237	\$290,948	\$282,173	\$280,615
80.8008	UNEMPLOYMENT	\$0	\$0	\$0	\$0
Total: Employee Benefi	ts	\$272,237	\$290,948	\$282,173	\$280,615
	Total Budgetary Appropriations for EI-4989-98 COUNTY SHARE	\$272,237 \$272,237	\$290,948 \$290,948	\$282,173 \$282,173	\$280,615 \$280,615

Account Number	Description	2013 AMENDED BUDGET	2014 DEPARTMENT REQUEST	2014 RECOMMENDED	2014 ADOPTED
Department : EI-602 Budgetary Appropria	0-60 - ADULT CARE CENTER - ACC - NURSING ADMINISTRATION tions				
10.1011	REGULAR PAY	\$131,271	\$131,271	\$132,771	\$132,771
10.1013	LONGEVITY	\$1,600	\$1,700	\$1,700	\$1,700
Total: Personal Servi	ces	\$132,871	\$132,971	\$134,471	\$134,471
41.4105	REGISTRATION FEES	\$0	\$400	\$400	\$400
Total: Contract Servi	ces	\$0	\$400	\$400	\$400
80.8001	FICA AND MEDICARE	\$10,165	\$10,172	\$10,287	\$10,287
80.8002	HLTH INSUR ACTIVE EMPLOYEE	\$38,046	\$40,241	\$39,933	\$39,140
80.8005	RETIREMENT	\$18,493	\$18,616	\$20,574	\$20,574
80.8006	WORKERS COMPENSATION	\$6,410	\$6,649	\$6,448	\$6,448
80.8007	DISABILITY	\$168	\$226	\$226	\$226
Total: Employee Bene	efits Total Budgetary Appropriations for EI-6020-60 COUNTY SHARE	\$73,282 \$206,153 \$206,153	\$75,904 \$209,275 \$209,275	\$77,468 \$212,339 \$212,339	\$76,675 \$211,546 \$211,546

Account Number	Description	2013 AMENDED BUDGET	2014 DEPARTMENT REQUEST	2014 RECOMMENDED	2014 ADOPTED
Department : EI-602 Budgetary Appropria	0-61 - ADULT CARE CENTER - ACC - INSERVICE TRAINING tions				
10.1011	REGULAR PAY	\$57,420	\$56,573	\$57,323	\$57,323
10.1012	OVERTIME PAY	\$0	\$0	\$0	\$0
10.1013	LONGEVITY	\$1,000	\$0	\$0	\$0
10.1015	OTHER PAY	\$4,500	\$2,080	\$2,080	\$2,080
Total: Personal Servi	ices	\$62,920	\$58,653	\$59,403	\$59,403
46.4603	EMPL UNIFORM ALLOWANCE	\$775	\$775	\$775	\$775
46.4612	EMPL TRAINING	\$2,505	\$0	\$0	\$0
47.4703	DUES	\$185	\$185	\$185	\$185
Total: Contract Servi	ces	\$3,465	\$960	\$960	\$960
80.8001	FICA AND MEDICARE	\$4,872	\$4,546	\$4,604	\$4,604
80.8002	HLTH INSUR ACTIVE EMPLOYEE	\$15,597	\$15,858	\$15,858	\$15,858
80.8005	RETIREMENT	\$8,865	\$8,320	\$9,089	\$9,089
80.8006	WORKERS COMPENSATION	\$3,036	\$2,971	\$2,881	\$2,881
80.8007	DISABILITY	\$84	\$113	\$113	\$113
Total: Employee Ben	efits	\$32,454	\$31,808	\$32,545	\$32,545
	Total Budgetary Appropriations for EI-6020-61 COUNTY SHARE	\$98,839 \$98,839	\$91,421 \$91,421	\$92,908 \$92,908	\$92,908 \$92,908

Account Number	Description	2013 AMENDED BUDGET	2014 DEPARTMENT REQUEST	2014	2014 ADOPTED
	•	AMENDED BODGET	DEPARTMENT REQUEST	RECOMMENDED	ADOPTED
Department : EI-602 Budgetary Appropria	20-62 - ADULT CARE CENTER - ACC - NURSING				
10.1011	REGULAR PAY	\$3,687,340	\$3,774,500	\$3,757,008	\$3,757,008
10.1012	OVERTIME PAY	\$370,000	\$425,000	\$370,000	\$370,000
10.1013	LONGEVITY	\$74,850	\$77,500	\$77,500	\$77,500
10.1014	SHIFT DIFFERENTIAL PAY	\$211,518	\$202,810	\$186,645	\$186,645
10.1015	OTHER PAY	\$61,500	\$34,880	\$34,880	\$34,880
Total: Personal Serv	ices	\$4,405,208	\$4,514,690	\$4,426,033	\$4,426,033
20.2001	FURNITURE	\$0	\$30,450	\$30,450	\$30,450
21.2103	MACHINERY/EQUIPMENT	\$20,825	\$5,000	\$5,000	\$5,000
Total: Equipment		\$20,825	\$35,450	\$35,450	\$35,450
40.4001	AGENCIES	\$136,000	\$65,000	\$65,000	\$65,000
41.4102	LODGING	\$0	\$620	\$620	\$620
41.4103	MEALS	\$0	\$90	\$90	\$90
41.4104	MILEAGE/TOLLS	\$8	\$35	\$35	\$35
41.4105	REGISTRATION FEES	\$1,115	\$2,255	\$2,255	\$2,255
42.4205	PRINTING	\$0	\$1,750	\$1,750	\$1,750
42.4207	FURNITURE	\$3,559	\$0	\$0	\$0
45.4507	MEDICAL/CLINICAL	\$7,797	\$7,725	\$7,725	\$7,725
46.4603	EMPL UNIFORM ALLOWANCE	\$74,865	\$74,710	\$72,010	\$72,010
47.4702	EQUIP SERVICE/REPAIRS	\$6,931	\$7,000	\$7,000	\$7,000
47.4710	DEPT MISC/OTHER	\$0	\$6,000	\$6,000	\$6,000
Total: Contract Servi	ices	\$230,275	\$165,185	\$162,485	\$162,485
80.8001	FICA AND MEDICARE	\$343,529	\$351,548	\$344,559	\$344,559
80.8002	HLTH INSUR ACTIVE EMPLOYEE	\$1,375,423	\$1,561,839	\$1,478,028	\$1,451,738
80.8004	HLTH INSUR OPT OUT	\$10,500	\$6,000	\$6,000	\$6,000
80.8005	RETIREMENT	\$623,548	\$642,516	\$677,183	\$677,183
80.8006	WORKERS COMPENSATION	\$212,514	\$229,470	\$222,538	\$222,538
80.8007	DISABILITY	\$9,828	\$13,221	\$12,769	\$12,769
Total: Employee Ben	efits	\$2,575,342	\$2,804,594	\$2,741,077	\$2,714,787
	Total Budgetary Appropriations for EI-6020-62	\$7,231,650	\$7,519,919	\$7,365,045	\$7,338,755
Budgetary Revenues	5				
R1650.R342	ACC INCOME - INPATIENT CHARGES	\$(12,418,402)	\$(12,635,186)	\$(12,635,186)	\$(12,635,186)
Total: Departmental Revenue		\$(12,418,402)	\$(12,635,186)	\$(12,635,186)	\$(12,635,186)
	Total Budgetary Revenues for EI-6020-62 COUNTY SHARE	\$(12,418,402) \$(5,186,752)	\$(12,635,186) \$(5,115,267)	\$(12,635,186) \$(5,270,141)	\$(12,635,186) \$(5,296,431)

Account Number	Description	2013 AMENDED BUDGET	2014 DEPARTMENT REQUEST	2014 RECOMMENDED	2014 ADOPTED
Department : EI-602 Budgetary Appropria	0-63 - ADULT CARE CENTER - ACC - ADULT DAY CARE tions				
10.1011	REGULAR PAY	\$124,418	\$128,918	\$131,168	\$131,168
10.1011	LONGEVITY	\$3,500	\$3,600	\$3,600	\$3,600
10.1014	SHIFT DIFFERENTIAL PAY	\$3,915	\$3,900	\$3,900	\$3,900
10.1015	OTHER PAY	\$4,500	\$0	\$3,900 \$0	\$0
Total: Personal Servi		\$136,333	\$136,418	\$138,668	\$138,668
40.4014	THERAPY	\$5,000	\$2,750	\$2,750	\$2,750
41.4105	REGISTRATION FEES	\$175	\$0	\$0	\$0
42.4206	PUBLICATIONS	\$215	\$215	\$215	\$215
43.4308	MIS CHARGEBACKS	\$1,566	\$1,566	\$1,566	\$1,566
45.4501	SPEC DEPT SUPPLY MISC/OTHER	\$100	\$120	\$120	\$120
45.4503	RECREATION	\$1,350	\$1,350	\$1,350	\$1,350
45.4510	CLEANING/FOOD PREP	\$350	\$275	\$275	\$275
45.4543	FOOD	\$400	\$250	\$250	\$250
46.4603	EMPL UNIFORM ALLOWANCE	\$2,125	\$2,125	\$2,125	\$2,125
47.4703	DUES	\$800	\$800	\$800	\$800
Total: Contract Servi		\$12,081	\$9,451	\$9,45 1	\$9,451
80.8001	FICA AND MEDICARE	\$10,592	\$10,599	\$10,771	\$10,771
80.8002	HLTH INSUR ACTIVE EMPLOYEE	\$44,475	\$46,019	\$45,791	\$44,790
80.8005	RETIREMENT	\$19,271	\$19,396	\$21,216	\$21,216
80.8006	WORKERS COMPENSATION	\$6,577	\$6,927	\$6,718	\$6,718
80.8007	DISABILITY	\$252	\$339	\$339	\$339
Total: Employee Ben	efits	\$81,167	\$83,280	\$84,835	\$83,834
	Total Budgetary Appropriations for EI-6020-63	\$229,581	\$229,149	\$232,954	\$231,953
Budgetary Revenues					
R1650.R109	ACC INCOME - ADULT DAY CARE	\$(421,125)	\$(424,371)	\$(424,371)	\$(424,371)
Total: Departmental Revenue		\$(421,125)	\$(424,371)	\$(424,371)	\$(424,371)
	Total Budgetary Revenues for EI-6020-63 COUNTY SHARE	\$(421,125) \$(191,544)	\$(424,371) \$(195,222)	\$(424,371) \$(191,417)	\$(424,371) \$(192,418)

Assessed Normalism	Description	2013 AMENDED BUDGET	2014 DEPARTMENT REQUEST	2014	2014
Account Number Department : FI-602	Description 0-64 - ADULT CARE CENTER - ACC - CENTRAL MEDICAL SUPPLY	AMENDED BODGET	DEPARTMENT REQUEST	RECOMMENDED	ADOPTED
Budgetary Appropria					
10.1011	REGULAR PAY	\$59,484	\$59,484	\$60,984	\$60,984
10.1013	LONGEVITY	\$2,300	\$2,500	\$2,500	\$2,500
Total: Personal Servi	ces	\$61,784	\$61,984	\$63,484	\$63,484
45.4507	MEDICAL/CLINICAL	\$135,000	\$150,000	\$150,000	\$150,000
46.4603	EMPL UNIFORM ALLOWANCE	\$1,350	\$1,350	\$1,350	\$1,350
47.4701	RENTALS	\$8,393	\$15,700	\$15,700	\$15,700
Total: Contract Servi	ces	\$144,743	\$167,050	\$167,050	\$167,050
80.8001	FICA AND MEDICARE	\$4,830	\$4,845	\$4,960	\$4,960
80.8002	HLTH INSUR ACTIVE EMPLOYEE	\$28,878	\$30,162	\$29,933	\$28,933
80.8005	RETIREMENT	\$8,787	\$8,867	\$9,713	\$9,713
80.8006	WORKERS COMPENSATION	\$2,981	\$3,167	\$3,071	\$3,071
80.8007	DISABILITY	\$168	\$226	\$226	\$226
Total: Employee Benefits		\$45,644	\$47,267	\$47,903	\$46,903
	Total Budgetary Appropriations for EI-6020-64	\$252,171	\$276,301	\$278,437	\$277,437
	COUNTY SHARE	\$252,171	\$276,301	\$278,437	\$277,437

Account Number	Description	2013 AMENDED BUDGET	2014 DEPARTMENT REQUEST	2014 RECOMMENDED	2014 ADOPTED
Department : EI-602 Budgetary Appropris	20-65 - ADULT CARE CENTER - ACC - ACTIVITIES ations				
10.1011	REGULAR PAY	\$146,330	\$176,339	\$180,839	\$180,839
10.1012	OVERTIME PAY	\$0	\$7,500	\$7,500	\$7,500
10.1013	LONGEVITY	\$6,000	\$6,300	\$6,300	\$6,300
10.1014	SHIFT DIFFERENTIAL PAY	\$1,640	\$2,050	\$2,050	\$2,050
Total: Personal Serv	rices	\$153,970	\$192,189	\$196,689	\$196,689
42.4206	PUBLICATIONS	\$333	\$375	\$375	\$375
45.4503	RECREATION	\$2,750	\$2,750	\$2,750	\$2,750
45.4543	FOOD	\$500	\$500	\$500	\$500
46.4603	EMPL UNIFORM ALLOWANCE	\$1,900	\$2,850	\$2,850	\$2,850
46.4609	SPECIAL SERV/OTHER	\$1,100	\$1,100	\$1,100	\$1,100
47.4701	RENTALS	\$500	\$500	\$500	\$500
Total: Contract Serv	rices	\$7,083	\$8,075	\$8,075	\$8,075
80.8001	FICA AND MEDICARE	\$11,924	\$14,920	\$15,265	\$15,265
80.8002	HLTH INSUR ACTIVE EMPLOYEE	\$74,844	\$85,235	\$84,588	\$83,783
80.8005	RETIREMENT	\$21,694	\$27,305	\$30,093	\$30,093
80.8006	WORKERS COMPENSATION	\$7,428	\$9,752	\$9,457	\$9,457
80.8007	DISABILITY	\$420	\$678	\$678	\$678
Total: Employee Benefits		\$116,310	\$137,890	\$140,081	\$139,276
	Total Budgetary Appropriations for EI-6020-65	\$277,363	\$338,154	\$344,845	\$344,040
	COUNTY SHARE	\$277,363	\$338,154	\$344,845	\$344,040

Account Number Department : EI-6020 Budgetary Appropriat	Description -66 - ADULT CARE CENTER - ACC - PHARMACY ions	2013 AMENDED BUDGET	2014 DEPARTMENT REQUEST	2014 RECOMMENDED	2014 ADOPTED
40.4043	PHARMACY	\$195,000	\$164,000	\$164,000	\$164,000
45.4507	MEDICAL/CLINICAL	\$21,500	\$21,500	\$21,500	\$21,500
Total: Contract Servic	es	\$216,500	\$185,500	\$185,500	\$185,500
	Total Budgetary Appropriations for EI-6020-66 COUNTY SHARE	\$216,500 \$216,500	\$185,500 \$185,500	\$185,500 \$185,500	\$185,500 \$185,500

Account Number Department : EI-6020 Budgetary Appropriat	Description 0-67 - ADULT CARE CENTER - ACC - DENTAL SERVICES ions	2013 AMENDED BUDGET	2014 DEPARTMENT REQUEST	2014 RECOMMENDED	2014 ADOPTED
40.4018	DENTAL	\$43,500	\$42,000	\$42,000	\$42,000
45.4507	MEDICAL/CLINICAL	\$17	\$100	\$100	\$100
Total: Contract Service	es	\$43,517	\$42,100	\$42,100	\$42,100
	Total Budgetary Appropriations for EI-6020-67 COUNTY SHARE	\$43,517 \$43,517	\$42,100 \$42,100	\$42,100 \$42,100	\$42,100 \$42,100

Account Number	Description	2013 AMENDED BUDGET	2014 DEPARTMENT REQUEST	2014 RECOMMENDED	2014 ADOPTED
Department : EI-602 Budgetary Appropria	0-68 - ADULT CARE CENTER - ACC - PHYSICAL THERAPY tions				
10.1011	REGULAR PAY	\$64,989	\$64,989	\$65,739	\$65,739
10.1013	LONGEVITY	\$1,300	\$1,400	\$1,400	\$1,400
Total: Personal Servi	ces	\$66,289	\$66,389	\$67,139	\$67,139
21.2103	MACHINERY/EQUIPMENT	\$1,300	\$0	\$0	\$0
Total: Equipment		\$1,300	\$0	\$0	\$0
40.4014	THERAPY	\$190,000	\$190,000	\$190,000	\$190,000
41.4105	REGISTRATION FEES	\$0	\$400	\$400	\$400
45.4507	MEDICAL/CLINICAL	\$9,950	\$11,250	\$11,250	\$11,250
Total: Contract Servi	ces	\$199,950	\$201,650	\$201,650	\$201,650
80.8001	FICA AND MEDICARE	\$5,071	\$5,079	\$5,136	\$5,136
80.8002	HLTH INSUR ACTIVE EMPLOYEE	\$21,046	\$21,956	\$21,794	\$21,377
80.8005	RETIREMENT	\$9,226	\$9,294	\$10,272	\$10,272
80.8006	WORKERS COMPENSATION	\$3,198	\$3,319	\$3,219	\$3,219
80.8007	DISABILITY	\$84	\$113	\$113	\$113
Total: Employee Ben	efits	\$38,625	\$39,761	\$40,534	\$40,117
	Total Budgetary Appropriations for EI-6020-68	\$306,164	\$307,800	\$309,323	\$308,906
	COUNTY SHARE	\$306,164	\$307,800	\$309,323	\$308,906

	Description -69 - ADULT CARE CENTER - ACC - OCCUPATIONAL THERAPY	2013 AMENDED BUDGET	2014 DEPARTMENT REQUEST	2014 RECOMMENDED	2014 ADOPTED
Budgetary Appropriati	ons				
40.4014	THERAPY	\$125,000	\$112,250	\$112,250	\$112,250
Total: Contract Service	es	\$125,000	\$112,250	\$112,250	\$112,250
	Total Budgetary Appropriations for EI-6020-69	\$125,000	\$112,250	\$112,250	\$112,250
	COUNTY SHARE	\$125,000	\$112,250	\$112,250	\$112,250

Account Number Department : EI-6020- Budgetary Appropriati	Description -70 - ADULT CARE CENTER - ACC - SPEECH THERAPY ons	2013 AMENDED BUDGET	2014 DEPARTMENT REQUEST	2014 RECOMMENDED	2014 ADOPTED
40.4014	THERAPY	\$80,000	\$70,000	\$70,000	\$70,000
Total: Contract Service	s	\$80,000	\$70,000	\$70,000	\$70,000
	Total Budgetary Appropriations for EI-6020-70	\$80,000	\$70,000	\$70,000	\$70,000
	COUNTY SHARE	\$80,000	\$70,000	\$70,000	\$70,000

Account Number	Description	2013 AMENDED BUDGET	2014 DEPARTMENT REQUEST	2014 RECOMMENDED	2014 ADOPTED
Department : EI-602 Budgetary Appropria	0-71 - ADULT CARE CENTER - ACC - SOCIAL SERVICES tions				
10.1011	REGULAR PAY	\$125,079	\$119,730	\$121,230	\$121,230
10.1012	OVERTIME PAY	\$0	\$0	\$0	\$0
10.1013	LONGEVITY	\$800	\$0	\$0	\$0
10.1015	OTHER PAY	\$1,500	\$0	\$0	\$0
Total: Personal Servi	ces	\$127,379	\$119,730	\$121,230	\$121,230
41.4104	MILEAGE/TOLLS	\$16	\$0	\$0	\$0
41.4105	REGISTRATION FEES	\$170	\$0	\$0	\$0
Total: Contract Servi	ces	\$186	\$0	\$0	\$0
80.8001	FICA AND MEDICARE	\$9,745	\$9,159	\$9,274	\$9,274
80.8002	HLTH INSUR ACTIVE EMPLOYEE	\$44,666	\$55,276	\$54,815	\$54,211
80.8005	RETIREMENT	\$17,729	\$16,762	\$18,548	\$18,548
80.8006	WORKERS COMPENSATION	\$6,145	\$5,987	\$5,806	\$5,806
80.8007	DISABILITY	\$252	\$339	\$339	\$339
Total: Employee Ben	efits	\$78,537	\$87,523	\$88,782	\$88,178
	Total Budgetary Appropriations for EI-6020-71	\$206,102	\$207,253	\$210,012	\$209,408
	COUNTY SHARE	\$206,102	\$207,253	\$210,012	\$209,408

Account Number Department : EI-6020- Budgetary Appropriation	Description 72 - ADULT CARE CENTER - ACC - MEDICAL RECORDS ons	2013 AMENDED BUDGET	2014 DEPARTMENT REQUEST	2014 RECOMMENDED	2014 ADOPTED
47.4710	DEPT MISC/OTHER	\$1,700	\$1,700	\$1,700	\$1,700
Total: Contract Service	s	\$1,700	\$1,700	\$1,700	\$1,700
	Total Budgetary Appropriations for EI-6020-72	\$1,700	\$1,700	\$1,700	\$1,700
	COUNTY SHARE	\$1,700	\$1,700	\$1,700	\$1,700

Account Number Department : EI-6020-	Description -73 - ADULT CARE CENTER - ACC - MEDICAL DIRECTOR	2013 AMENDED BUDGET	2014 DEPARTMENT REQUEST	2014 RECOMMENDED	2014 ADOPTED
Budgetary Appropriation	ons				
40.4017	MEDICAL	\$24,000	\$24,000	\$24,000	\$24,000
Total: Contract Service	es	\$24,000	\$24,000	\$24,000	\$24,000
	Total Budgetary Appropriations for EI-6020-73	\$24,000	\$24,000	\$24,000	\$24,000
	COUNTY SHARE	\$24,000	\$24,000	\$24,000	\$24,000

Account Number	Description	2013 AMENDED BUDGET	2014 DEPARTMENT REQUEST	2014 RECOMMENDED	2014 ADOPTED
Department : EI-602 Budgetary Appropria	0-74 - ADULT CARE CENTER - ACC - DIETARY SERVICES - SUPV tions				
10.1011	REGULAR PAY	\$138,625	\$138,625	\$140,875	\$140,875
10.1012	OVERTIME PAY	\$0	\$0	\$0	\$0
10.1013	LONGEVITY	\$4,400	\$4,700	\$4,700	\$4,700
Total: Personal Servi	ces	\$143,025	\$143,325	\$145,575	\$145,575
46.4603	EMPL UNIFORM ALLOWANCE	\$1,150	\$1,150	\$1,150	\$1,150
Total: Contract Servi	ces	\$1,150	\$1,150	\$1,150	\$1,150
80.8001	FICA AND MEDICARE	\$11,029	\$11,052	\$11,224	\$11,224
80.8002	HLTH INSUR ACTIVE EMPLOYEE	\$38,058	\$39,756	\$39,454	\$38,155
80.8005	RETIREMENT	\$20,067	\$20,227	\$22,273	\$22,273
80.8006	WORKERS COMPENSATION	\$6,900	\$7,224	\$7,006	\$7,006
80.8007	DISABILITY	\$252	\$339	\$339	\$339
Total: Employee Bene	efits	\$76,306	\$78,598	\$80,296	\$78,997
	Total Budgetary Appropriations for EI-6020-74	\$220,481	\$223,073	\$227,021	\$225,722
	COUNTY SHARE	\$220,481	\$223,073	\$227,021	\$225,722

Account Number	Description	2013 AMENDED BUDGET	2014 DEPARTMENT REQUEST	2014 RECOMMENDED	2014 ADOPTED
Department : EI-602 Budgetary Appropria	20-75 - ADULT CARE CENTER - ACC - DIETARY SERVICES ations				
10.1011	REGULAR PAY	\$605,070	\$609,162	\$624,912	\$624,912
10.1012	OVERTIME PAY	\$60,000	\$55,000	\$50,000	\$50,000
10.1013	LONGEVITY	\$22,700	\$24,550	\$24,550	\$24,550
10.1014	SHIFT DIFFERENTIAL PAY	\$60,885	\$60,885	\$60,885	\$60,885
Total: Personal Servi	ices	\$748,655	\$749,597	\$760,347	\$760,347
20.2001	FURNITURE	\$(725)	\$10,500	\$10,500	\$10,500
21.2103	MACHINERY/EQUIPMENT	\$5,000	\$30,000	\$30,000	\$30,000
Total: Equipment		\$4,275	\$40,500	\$40,500	\$40,500
42.4203	OFFICE SUPPLIES	\$2,500	\$0	\$0	\$0
42.4209	OFFICE OTHER	\$0	\$2,500	\$2,500	\$2,500
45.4501	SPEC DEPT SUPPLY MISC/OTHER	\$2,000	\$2,000	\$2,000	\$2,000
45.4510	CLEANING/FOOD PREP	\$4,714	\$6,350	\$6,350	\$6,350
45.4543	FOOD	\$456,250	\$505,000	\$505,000	\$505,000
45.4544	DISPOSABLE TABLEWARE	\$46,000	\$50,000	\$50,000	\$50,000
46.4603	EMPL UNIFORM ALLOWANCE	\$14,310	\$14,310	\$14,310	\$14,310
47.4702	EQUIP SERVICE/REPAIRS	\$2,069	\$2,000	\$2,000	\$2,000
Total: Contract Servi	ices	\$527,843	\$582,160	\$582,160	\$582,160
80.8001	FICA AND MEDICARE	\$58,424	\$58,496	\$59,319	\$59,319
80.8002	HLTH INSUR ACTIVE EMPLOYEE	\$297,431	\$325,411	\$322,953	\$315,370
80.8004	HLTH INSUR OPT OUT	\$0	\$750	\$750	\$750
80.8005	RETIREMENT	\$106,191	\$106,947	\$116,333	\$116,333
80.8006	WORKERS COMPENSATION	\$36,117	\$38,195	\$37,041	\$37,041
80.8007	DISABILITY	\$1,848	\$2,486	\$2,486	\$2,486
Total: Employee Ben	efits	\$500,011	\$532,285	\$538,882	\$531,299
	Total Budgetary Appropriations for EI-6020-75 COUNTY SHARE	\$1,780,784 \$1,780,784	\$1,904,542 \$1,904,542	\$1,921,889 \$1,921,889	\$1,914,306 \$1,914,306

Account Number	Description	2013 AMENDED BUDGET	2014 DEPARTMENT REQUEST	2014 RECOMMENDED	2014 ADOPTED
Department : EI-602 Budgetary Appropria	20-76 - ADULT CARE CENTER - ACC - MEALS ON WHEELS ations				
10.1011	REGULAR PAY	\$68,768	\$68,768	\$70,268	\$70,268
10.1012	OVERTIME PAY	\$0	\$0	\$0	\$0
10.1013	LONGEVITY	\$4,800	\$5,000	\$5,000	\$5,000
10.1014	SHIFT DIFFERENTIAL PAY	\$4,890	\$4,890	\$4,890	\$4,890
Total: Personal Serv	ices	\$78,458	\$78,658	\$80,158	\$80,158
45.4543	FOOD	\$160,000	\$165,000	\$165,000	\$165,000
45.4544	DISPOSABLE TABLEWARE	\$30,000	\$30,000	\$30,000	\$30,000
46.4603	EMPL UNIFORM ALLOWANCE	\$1,350	\$1,350	\$1,350	\$1,350
Total: Contract Servi	ices	\$191,350	\$196,350	\$196,350	\$196,350
80.8001	FICA AND MEDICARE	\$6,105	\$6,121	\$6,235	\$6,235
80.8002	HLTH INSUR ACTIVE EMPLOYEE	\$29,825	\$31,151	\$30,915	\$30,200
80.8005	RETIREMENT	\$11,108	\$11,201	\$12,264	\$12,264
80.8006	WORKERS COMPENSATION	\$3,785	\$4,000	\$3,879	\$3,879
80.8007	DISABILITY	\$168	\$226	\$226	\$226
Total: Employee Ben	efits	\$50,991	\$52,699	\$53,519	\$52,804
	Total Budgetary Appropriations for EI-6020-76	\$320,799	\$327,707	\$330,027	\$329,312
Budgetary Revenues	3				
R2801.R343	INTERFND REVENUE - MEAL CHARGES	\$(309,535)	\$(309,535)	\$(309,535)	\$(309,535)
Total: Departmental	Revenue	\$(309,535)	\$(309,535)	\$(309,535)	\$(309,535)
	Total Budgetary Revenues for EI-6020-76 COUNTY SHARE	\$(309,535) \$11,264	\$(309,535) \$18,172	\$(309,535) \$20,492	\$(309,535) \$19,777

Account Number	Description	2013 AMENDED BUDGET	2014 DEPARTMENT REQUEST	2014 RECOMMENDED	2014 ADOPTED
Department : EI-602 Budgetary Appropria	20-77 - ADULT CARE CENTER - ACC - OPERATION & MAINTENANCE stions				
10.1011	REGULAR PAY	\$120,860	\$120,860	\$124,610	\$124,610
10.1012	OVERTIME PAY	\$0	\$10,000	\$5,000	\$5,000
10.1013	LONGEVITY	\$4,100	\$4,900	\$4,900	\$4,900
10.1014	SHIFT DIFFERENTIAL PAY	\$6,400	\$6,400	\$6,400	\$6,400
Total: Personal Servi	ices	\$131,360	\$142,160	\$140,910	\$140,910
20.2005	OTHER	\$0	\$0	\$0	\$0
Total: Equipment		\$0	\$0	\$0	\$0
46.4603	EMPL UNIFORM ALLOWANCE	\$3,175	\$3,038	\$3,038	\$3,038
47.4707	MAINTENANCE IN LIEU OF RENT	\$1,608,321	\$1,688,321	\$1,688,321	\$1,688,321
47.4710	DEPT MISC/OTHER	\$1,750	\$3,000	\$3,000	\$3,000
Total: Contract Servi	ices	\$1,613,246	\$1,694,359	\$1,694,359	\$1,694,359
80.8001	FICA AND MEDICARE	\$10,292	\$10,343	\$11,012	\$11,012
80.8002	HLTH INSUR ACTIVE EMPLOYEE	\$38,058	\$39,756	\$39,454	\$38,155
80.8005	RETIREMENT	\$18,725	\$20,328	\$21,559	\$21,559
80.8006	WORKERS COMPENSATION	\$6,337	\$7,260	\$7,041	\$7,041
80.8007	DISABILITY	\$588	\$678	\$678	\$678
Total: Employee Ben	efits	\$74,000	\$78,365	\$79,744	\$78,445
	Total Budgetary Appropriations for EI-6020-77 COUNTY SHARE	\$1,818,606 \$1,818,606	\$1,914,884 \$1,914,884	\$1,915,013 \$1,915,013	\$1,913,714 \$1,913,714

Account Number	Description	2013 AMENDED BUDGET	2014 DEPARTMENT REQUEST	2014 RECOMMENDED	2014 ADOPTED
Department : EI-6020 Budgetary Appropriat	0-78 - ADULT CARE CENTER - ACC - LAUNDRY & LINEN cions				
10.1011	REGULAR PAY	\$100,817	\$105,578	\$108,578	\$108,578
10.1012	OVERTIME PAY	\$0	\$2,500	\$2,500	\$2,500
10.1013	LONGEVITY	\$3,200	\$3,500	\$3,500	\$3,500
Total: Personal Service	ces	\$104,017	\$111,578	\$114,578	\$114,578
46.4603	EMPL UNIFORM ALLOWANCE	\$2,430	\$2,430	\$2,430	\$2,430
47.4710	DEPT MISC/OTHER	\$5,000	\$6,000	\$6,000	\$6,000
47.4738	LAUNDRY/LINENS	\$162,000	\$200,000	\$200,000	\$165,000
47.4739	LAUNDRY/DISPOSABLES	\$69,000	\$75,000	\$75,000	\$75,000
Total: Contract Service	res	\$238,430	\$283,430	\$283,430	\$248,430
80.8001	FICA AND MEDICARE	\$8,143	\$8,779	\$9,008	\$9,008
80.8002	HLTH INSUR ACTIVE EMPLOYEE	\$36,156	\$37,763	\$37,478	\$36,220
80.8004	HLTH INSUR OPT OUT	\$0	\$750	\$750	\$750
80.8005	RETIREMENT	\$14,815	\$15,961	\$17,530	\$17,530
80.8006	WORKERS COMPENSATION	\$5,018	\$5,700	\$5,528	\$5,528
80.8007	DISABILITY	\$336	\$452	\$452	\$452
Total: Employee Bene	fits	\$64,468	\$69,405	\$70,746	\$69,488
	Total Budgetary Appropriations for EI-6020-78	\$406,915	\$464,413	\$468,754	\$432,496
	COUNTY SHARE	\$406,915	\$464,413	\$468,754	\$432,496

Account Number	Description	2013 AMENDED BUDGET	2014 DEPARTMENT REQUEST	2014 RECOMMENDED	2014 ADOPTED
Department : EI-60 Budgetary Appropri	20-79 - ADULT CARE CENTER - ACC - FISCAL SERVICES iations				
10.1011	REGULAR PAY	\$65,208	\$65,208	\$60,750	\$60,750
10.1013	LONGEVITY	\$600	\$700	\$0	\$0
Total: Personal Serv	vices	\$65,808	\$65,908	\$60,750	\$60,750
40.4002	ACCOUNT/AUDIT/ACTUARIAL SERVICES	\$42,000	\$21,000	\$21,000	\$21,000
41.4102	LODGING	\$0	\$400	\$400	\$400
41.4103	MEALS	\$0	\$100	\$100	\$100
41.4104	MILEAGE/TOLLS	\$0	\$100	\$100	\$100
41.4105	REGISTRATION FEES	\$250	\$700	\$700	\$700
Total: Contract Serv	vices	\$42,250	\$22,300	\$22,300	\$22,300
80.8001	FICA AND MEDICARE	\$5,034	\$5,042	\$4,647	\$4,647
80.8002	HLTH INSUR ACTIVE EMPLOYEE	\$18,503	\$19,322	\$18,889	\$18,513
80.8005	RETIREMENT	\$9,160	\$9,227	\$9,295	\$9,295
80.8006	WORKERS COMPENSATION	\$3,175	\$3,295	\$3,195	\$3,195
80.8007	DISABILITY	\$84	\$113	\$113	\$113
Total: Employee Be	nefits Total Budgetary Appropriations for EI-6020-79 COUNTY SHARE	\$35,956 \$144,014 \$144,014	\$36,999 \$125,207 \$125,207	\$36,139 \$119,189 \$119,189	\$35,763 \$118,813 \$118,813

Account Number	Description	2013 AMENDED BUDGET	2014 DEPARTMENT REQUEST	2014 RECOMMENDED	2014 ADOPTED
Department : EI-602 Budgetary Appropria	20-80 - ADULT CARE CENTER - ACC - GENERAL ACCOUNTING ations				
10.1011	REGULAR PAY	\$176,662	\$176,662	\$180,412	\$180,412
10.1012	OVERTIME PAY	\$0	\$0	\$0	\$0
10.1013	LONGEVITY	\$8,000	\$8,500	\$8,500	\$8,500
Total: Personal Serv	ices	\$184,662	\$185,162	\$188,912	\$188,912
41.4105	REGISTRATION FEES	\$0	\$300	\$300	\$300
42.4203	OFFICE SUPPLIES	\$3,500	\$2,500	\$2,500	\$2,500
42.4204	POSTAGE	\$3,250	\$3,000	\$3,000	\$3,000
42.4205	PRINTING	\$5,410	\$4,235	\$4,235	\$4,235
42.4207	FURNITURE	\$750	\$0	\$0	\$0
42.4209	OFFICE OTHER	\$300	\$300	\$300	\$300
44.4405	PHONE LAND LINES	\$14,000	\$14,000	\$14,000	\$14,000
Total: Contract Serv	ices	\$27,210	\$24,335	\$24,335	\$24,335
80.8001	FICA AND MEDICARE	\$14,241	\$14,280	\$14,567	\$14,567
80.8002	HLTH INSUR ACTIVE EMPLOYEE	\$80,982	\$84,625	\$83,977	\$82,308
80.8004	HLTH INSUR OPT OUT	\$1,500	\$1,500	\$1,500	\$1,500
80.8005	RETIREMENT	\$25,701	\$25,923	\$28,904	\$28,904
80.8006	WORKERS COMPENSATION	\$8,909	\$9,258	\$8,978	\$8,978
80.8007	DISABILITY	\$420	\$565	\$565	\$565
Total: Employee Ben	efits	\$131,753	\$136,151	\$138,491	\$136,822
	Total Budgetary Appropriations for EI-6020-80	\$343,625	\$345,648	\$351,738	\$350,069
	COUNTY SHARE	\$343,625	\$345,648	\$351,738	\$350,069

Account Number	Description	2013 AMENDED BUDGET	2014 DEPARTMENT REQUEST	2014 RECOMMENDED	2014 ADOPTED
	0-81 - ADULT CARE CENTER - ACC - ADMINISTRATIVE OFFICES			RECOMMENDED	7.201.122
Budgetary Appropria					
10.1011	REGULAR PAY	\$275,443	\$306,709	\$311,209	\$311,209
10.1012	OVERTIME PAY	\$0	\$0	\$0	\$0
10.1013	LONGEVITY	\$11,000	\$5,300	\$5,300	\$5,300
Total: Personal Servi	ces	\$286,443	\$312,009	\$316,509	\$316,509
40.4013	CONTRACT OTHER	\$22,050	\$22,050	\$22,050	\$22,050
41.4102	LODGING	\$132	\$310	\$310	\$310
41.4103	MEALS	\$0	\$90	\$90	\$90
41.4104	MILEAGE/TOLLS	\$0	\$0	\$0	\$0
41.4105	REGISTRATION FEES	\$545	\$1,070	\$1,070	\$1,070
41.4106	REPAIRS/MAINTENANCE	\$2,000	\$2,000	\$2,000	\$2,000
42.4201	ADVERTISING	\$0	\$10,000	\$10,000	\$10,000
42.4204	POSTAGE	\$0	\$0	\$0	\$0
42.4206	PUBLICATIONS	\$500	\$500	\$500	\$500
43.4308	MIS CHARGEBACKS	\$59,400	\$62,000	\$62,000	\$62,000
44.4405	PHONE LAND LINES	\$0	\$0	\$0	\$0
45.4501	SPEC DEPT SUPPLY MISC/OTHER	\$966	\$3	\$3	\$3
45.4530	HARDWARE/MISC SUPPLY	\$0	\$0	\$0	\$0
46.4603	EMPL UNIFORM ALLOWANCE	\$1,900	\$1,900	\$1,900	\$1,900
46.4608	EMPL TUITION REFUNDS	\$500	\$2,500	\$2,500	\$2,500
46.4610	EMPL NOTARY/CERTIFICATION	\$1,500	\$1,500	\$1,500	\$1,500
47.4703	DUES	\$16,110	\$13,240	\$13,240	\$13,240
47.4708	INSURANCE	\$75,420	\$75,900	\$75,900	\$75,900
47.4710	DEPT MISC/OTHER	\$500	\$500	\$500	\$500
47.4733	INDIRECT COST ALLOCATION	\$540,279	\$540,279	\$540,279	\$540,279
47.4767	NYS/US REGLTRY FEES/FINES/ASSESS	\$678,000	\$720,000	\$720,000	\$720,000
Total: Contract Servi	ces	\$1,399,802	\$1,453,842	\$1,453,842	\$1,453,842
60.6002	DEBT SERV PRINCIPAL SERIAL BOND	\$17,630	\$0	\$0	\$0
70.7002	DEBT SERV INTEREST SERIAL BOND	\$3,468	\$0	\$0	\$0
Total: Debt Service		\$21,098	\$0	\$0	\$0
80.8001	FICA AND MEDICARE	\$22,058	\$24,014	\$24,358	\$24,358
30.8002	HLTH INSUR ACTIVE EMPLOYEE	\$97,582	\$128,661	\$127,632	\$124,872
80.8005	RETIREMENT	\$40,133	\$43,947	\$48,426	\$48,426
30.8006	WORKERS COMPENSATION	\$13,819	\$15,695	\$15,221	\$15,221
80.8007	DISABILITY	\$588	\$904	\$904	\$904
80.8008	UNEMPLOYMENT	\$0	\$61,000	\$61,000	\$61,000
Total: Employee Ben	efits	\$174,180	\$274,221	\$277,541	\$274,781
Budgetary Revenues	Total Budgetary Appropriations for EI-6020-81	\$1,881,523	\$2,040,072	\$2,047,892	\$2,045,132
22401 0222	INTERECT EARNED INTERECT	*/C 000\	*(C 000)	+/6 000	*/C 000
R2401.R223 R2772.R239	INTEREST EARNED - INTEREST	\$(6,000)	\$(6,000)	\$(6,000)	\$(6,000
	INTERGOVRNMTL TRANSFR - MAIN	\$(2,800,000)	\$(2,555,973)	\$(2,555,973)	\$(2,555,973
Total: Departmental R5031.R209	Revenue INTERFUND TRANSFR - GENERAL FUND	\$(2,806,000) \$(553,760)	\$(2,561,973)	\$(2,561,973)	\$(2,561,973
		\$(553,760) \$(553,760)	\$(1,340,401) \$(1,340,401)	\$(1,234,194)	\$(1,149,767 \$(1,149,767
Total: Interfund Tran	nster General Fund Total Budgetary Revenues for EI-6020-81	\$(553,760) \$(3,359,760)	\$(1,340,401) \$(3,902,374)	\$(1,234,194) \$(3,796,167)	\$(1,149,767 \$(3,711,740
	i otal buuyetaly kevenues for E1-0020-81	₽(J,JJ7,/UU)	₽(3,30∠,3/4)	a (2,/90,10/)	φ(J,/±±,/40

Account Number Department : EI-97	Description 710 - SERIAL BONDS	2013 AMENDED BUDGET	2014 DEPARTMENT REQUEST	2014 RECOMMENDED	2014 ADOPTED
Budgetary Appropr	iations				
60.6002	DEBT SERV PRINCIPAL SERIAL BOND	\$17,630	\$17,484	\$17,484	\$17,484
70.7002	DEBT SERV INTEREST SERIAL BOND	\$3,468	\$2,666	\$2,666	\$2,666
Total: Debt Service		\$21,098	\$20,150	\$20,150	\$20,150
	Total Budgetary Appropriations for EI-9710 COUNTY SHARE	\$21,098 \$21,098	\$20,150 \$20,150	\$20,150 \$20,150	\$20,150 \$20,150

A-1910 UNALLOCATED INSURANCE

Mission Statement

This appropriation line provides funding for the County's varies insurance policies as well as its insurance broker.

	2013 Amended	2014 Adopted
Budgetary Appropriations		
Contract Services	\$829,060	\$869,060
Total Budgetary Appropriations	\$829,060	\$869,060
Budgetary Revenues		
Departmental Revenue	\$360,000	\$360,000
Total Budgetary Revenues	\$360,000	\$360,000
County Share	\$469,060	\$509,060

A1910 UNALLOCATED INSURANCE

The Unallocated Insurance organization is utilized to pay for the various insurance policies of the county and for our insurance broker. Policies include:

- Property;
- Liability
- Inland marine;
- Excess property
- Boiler and machinery systems breakdown
- Commercial excess liability policy

All of the bills for these services are expensed to this organization. This organization bills back various departments for their share of the coverage. Not all of the organizations expenses are charged back to the departments.

While various departments are billed back for their share of coverage, ultimately the cost of unallocated insurance is 100% County Share

Actual County Cost of Program/Activity 2012: \$777,956

Account Number	Description	2013 AMENDED BUDGET	2014 DEPARTMENT REQUEST	2014 RECOMMENDED	2014 ADOPTED
Department : A-1910 Budgetary Appropria) - UNALLOCATED INSURANCE tions				
47.4708	INSURANCE	\$780,000	\$850,000	\$820,000	\$820,000
47.4733	INDIRECT COST ALLOCATION	\$49,060	\$49,060	\$49,060	\$49,060
Total: Contract Servi	ces	\$829,060	\$899,060	\$869,060	\$869,060
	Total Budgetary Appropriations for A-1910	\$829,060	\$899,060	\$869,060	\$869,060
Budgetary Revenues					
R1289.R247	GEN GOV DEPT INCOME - MISC FEE/REIMBURSMNT	\$(360,000)	\$(360,000)	\$(360,000)	\$(360,000)
Total: Departmental	Revenue	\$(360,000)	\$(360,000)	\$(360,000)	\$(360,000)
	Total Budgetary Revenues for A-1910	\$(360,000)	\$(360,000)	\$(360,000)	\$(360,000)
	COUNTY SHARE	\$469,060	\$539,060	\$509,060	\$509,060

A-1920 MUNICIPAL ASSOCIATION DUES

Mission Statement

This appropriation line provides funding to pay for association dues to the various organizations to which Sullivan County is a member.

	2013 Amended	2014 Adopted
Budgetary Appropriations		
Contract Services	\$34,221	\$35,000
Total Budgetary Appropriations	\$34,221	\$35,000
County Share	\$34,221	\$35,000

A1920 MUNICIPAL ASSOCIATION DUES

The Municipal Association Dues organization provides funding for municipal dues to the New York State Association of Counties, National Association of Counties, Hudson Valley Regional Council, Coalition of Watershed Towns, ICLEI Local Government for Sustainability, and Pattern for Progress. All dues are 100% County share, and none of the agency payments are a mandated service.

Program Areas and Services

Agency

New York State Association of Counties:

• The mission of NYSAC is to represent, educate, advocate for, and serve Member Counties and the thousands of elected and appointed county officials who serve the public.

National Association of Counties:

• NaCO is the only national organization that represents County governments before the Administration and Congress. NaCO provides essential services to the nation's 3,068 counties.

Hudson Valley Regional Council:

• Provides a comprehensive range of services associated with the growth and development of communities within the Hudson Valley. The Council acts as a link between local needs and federal/state funding programs. The Council creates a Comprehensive Economic Development Strategy (CEDS) for the region. The CEDS allows for Federal funding opportunities.

Coalition of Watershed Towns:

• The Coalition of Watershed Towns is an organization that represents and lobbies on behalf of towns in the NYC watershed.

ICLEI Local Governments for Sustainability

• ICLEI's mission is to build and serve a worldwide movement of local governments to achieve tangible improvements in global sustainability with special focus on environmental conditions through cumulative local actions.

Pattern for Progress

• Pattern for Progress' mission is to promote regional, balanced and sustainable solutions that enhance the growth and vitality of the Hudson Valley.

Account Number Department : A-1920	Description - MUNICIPAL ASSOCIATION DUES	2013 AMENDED BUDGET	2014 DEPARTMENT REQUEST	2014 RECOMMENDED	2014 ADOPTED
Budgetary Appropriat					
47.4703	DUES	\$34,221	\$35,000	\$35,000	\$35,000
Total: Contract Service	ces	\$34,221	\$35,000	\$35,000	\$35,000
	Total Budgetary Appropriations for A-1920 COUNTY SHARE	\$34,221 \$34,221	\$35,000 \$35,000	\$35,000 \$35,000	\$35,000 \$35,000

A-1930 JUDGEMENTS AND CLAIMS

Mission Statement

This appropriation line records expenses for judgements and settlements against the County.

	2013 Amended	2014 Adopted
Budgetary Appropriations		
Contract Services	\$150,000	\$150,000
Total Budgetary Appropriations	\$150,000	\$150,000
Budgetary Revenues		
Federal Aid	\$0	\$0
Total Budgetary Revenues	\$0	\$0
County Share	\$150,000	\$150,000

A1930 JUDGEMENTS AND CLAIMS

The Judgments and Claims organization is used to record expenses for judgments and settlements against the County.

Expenses associated with Judgments and Claims are 100% County cost with no outside funding. County law section 355 (d) requires a statement of the amount recommended as necessary to be appropriated for the payment of judgments against the county payable during the ensuing fiscal year.

Actual County Cost of Program/Activity 2012: \$142,580

Account Number Department : A-1930 - Budgetary Appropriati	Description JUDGEMENTS & CLAIMS	2013 AMENDED BUDGET	2014 DEPARTMENT REQUEST	2014 RECOMMENDED	2014 ADOPTED
		#1F0 000	#1F0 000		±150,000
46.4613 Total: Contract Service	JUDGEMENTS/CLAIMS	\$150,000 \$150,000	\$150,000 \$150,000	\$150,000 \$150,000	\$150,000 \$150,000
	Total Budgetary Appropriations for A-1930 COUNTY SHARE	\$150,000 \$150,000	\$150,000 \$150,000	\$150,000 \$150,000	\$150,000 \$150,000

A-1989-99 OTHER GENERAL GOV SUPPORT

Mission Statement

This appropriation line contains line items for the Refund of Real Property Taxes, Bond and Note Expense, and Contingency Appropriations.

	2013 Amended	2014 Adopted
Budgetary Appropriations		
Contract Services	\$1,029,088	\$1,935,000
Total Budgetary Appropriations	\$1,029,088	\$1,935,000
County Share	\$1,029,088	\$1,935,000

A1989-99 OTHER GOVERNMENT SUPPORT - MISC EXPENSE

The Miscellaneous Expense organization contains line items for the Refund of Real Property Taxes, Bond and Note Expense, and Contingency Appropriations.

This Budgetary Organization receives its funding from the County's general fund and is 100% County cost.

Program Areas and Services

Refund of Real Property Taxes:

The Refund of Real Property Taxes expense appropriation is used to record expenses associated with the cancellation of unenforceable taxes, correct errors in essential fact on tax rolls, correct clerical errors on tax rolls, and for the reduction in taxes associated with challenges to tax assessments.

Bond & Note Expense:

The Bond & Note Expense appropriation is used to record expenses associated with the issuance of debt obligations. These expenses typically include payment for bond advisors, the publication expense associated with the posting of bond notices of estoppels, the advertisement of the pending bond sale, and the printing of the bonds.

Contingency Appropriations

A contingency line item is included in the budget to provide funding for unexpected events. Statutory law provides specific limits on the amount that can be budgeted in this line item. County Law Section 365 (1) (3) authorizes contingency appropriations for Counties. Expenditures may not be charged directly to the contingency appropriation. The Legislature must first modify the budget by transferring from the contingency appropriation to the appropriation account needing funding. Using contingency appropriation does not increase the original budget, it reallocates funding.

Account Number	Description	2013 AMENDED BUDGET	2014 DEPARTMENT REQUEST	2014 RECOMMENDED	2014 ADOPTED
Department : A-1989- Budgetary Appropriati	99 - OTHER GENERAL GOV SUPPORT - MISC EXPENSE ons				
47.4731	REFUND REAL PROP TAX	\$60,000	\$60,000	\$60,000	\$60,000
47.4734	BOND/NOTE EXPENSE	\$50,000	\$50,000	\$50,000	\$50,000
47.4735	CONTINGENT - NEW INITIATIVES	\$250,000	\$500,000	\$500,000	\$500,000
47.4736	CONTINGENT	\$669,088	\$1,250,000	\$1,325,000	\$1,325,000
Total: Contract Service	es	\$1,029,088	\$1,860,000	\$1,935,000	\$1,935,000
	Total Budgetary Appropriations for A-1989-99 COUNTY SHARE	\$1,029,088 \$1,029,088	\$1,860,000 \$1,860,000	\$1,935,000 \$1,935,000	\$1,935,000 \$1,935,000

A-9730 BOND ANTICIPATION NOTES

Mission Statement

This line includes appropriations for principal and interest payments on short term borrowing or bonds.

	2013 Amended	2014 Adopted
Budgetary Appropriations		-
Debt Service	\$718,125	\$208,000
Total Budgetary Appropriations	\$718,125	\$208,000
County Share	\$718,125	\$208,000

Account Number Department : A-9730 - Budgetary Appropriati	Description BOND ANTICIPATION NOTES ons	2013 AMENDED BUDGET	2014 DEPARTMENT REQUEST	2014 RECOMMENDED	2014 ADOPTED
60.6001	DEBT SERV PRINCIPAL B.A.N.	\$700,000	\$200,000	\$200,000	\$200,000
70.7001	DEBT SERV INTEREST B.A.N.	\$18,125	\$8,000	\$8,000	\$8,000
Total: Debt Service		\$718,125	\$208,000	\$208,000	\$208,000
	Total Budgetary Appropriations for A-9730 COUNTY SHARE	\$718,125 \$718,125	\$208,000 \$208,000	\$208,000 \$208,000	\$208,000 \$208,000

A-9760 TAX ANTICIPATION NOTES

Mission Statement

This line includes short term bonds issued to provide cash flow until such time as other anticipated revenue is realized.

	2013 Amended	2014 Adopted
Budgetary Appropriations		-
Debt Service	\$125,000	\$68,875
Total Budgetary Appropriations	\$125,000	\$68,875
County Share	\$125,000	\$68,875

Account Number Department : A-9760 - Budgetary Appropriation	Description TAX ANTICIPATION NOTES ons	2013 AMENDED BUDGET	2014 DEPARTMENT REQUEST	2014 RECOMMENDED	2014 ADOPTED
70.7004	DEBT SERV INTEREST T.A.N.	\$125,000	\$68,875	\$68,875	\$68,875
Total: Debt Service		\$125,000	\$68,875	\$68,875	\$68,875
	Total Budgetary Appropriations for A-9760	\$125,000	\$68,875	\$68,875	\$68,875
	COUNTY SHARE	\$125,000	\$68,875	\$68,875	\$68,875

INTERFUND TRANSFERS

Mission Statement

This appropriation line provides subsidies from the County's General Fund to its other Operating Funds, such as the County Road Fund and Road Machinery Fund.

	2013 Amended	2014 Adopted
Budgetary Appropriations		
Interfund Transfer Debt	\$17,287,460	\$18,391,308
Total Budgetary Appropriations	\$17,287,460	\$18,391,308
County Share	\$17,287,460	\$18,391,308

Account Number	Description	2013 AMENDED BUDGET	2014 DEPARTMENT REQUEST	2014 RECOMMENDED	2014 ADOPTED
Department : A-9901 Budgetary Appropriat	- INTERFUND TRANSFERS ions				
90.9001	TRANSFERS COUNTY ROAD	\$10,657,658	\$14,407,220	\$11,636,564	\$11,605,194
90.9002	TRANSFERS ROAD MACHINERY	\$3,777,687	\$4,417,815	\$3,397,362	\$3,388,164
90.9003	TRANSFERS ADULT CARE CENTER	\$553,760	\$1,340,401	\$1,234,194	\$1,149,767
90.9006	TRANSFERS DEBT SERVICE	\$1,174,762	\$1,132,676	\$1,132,676	\$1,132,676
90.9037	TRANSFERS SOLID WASTE	\$1,123,593	\$1,122,000	\$1,122,000	\$1,115,507
Total: Interfund Tran	sfer Debt Service Total Budgetary Appropriations for A-9901 COUNTY SHARE	\$17,287,460 \$17,287,460 \$17,287,460	\$22,420,112 \$22,420,112 \$22,420,112	\$18,522,796 \$18,522,796 \$18,522,796	\$18,391,308 \$18,391,308 \$18,391,308

A-9999 GENERAL FUND REVENUES

Mission Statement

This appropriation line accounts for revenue not directly associated with any particular department, such as sales tax.

	2013 Amended	2014 Adopted
Budgetary Revenues		
Departmental Revenue	\$45,683,683	\$47,048,783
State Aid	\$4,400	\$3,500
Interfund Transfer General Fun	\$0	\$0
Total Budgetary Revenues	\$45,688,083	\$47,052,283
County Share	\$(45,688,083)	\$(47,052,283)

Account Number	Description	2013 AMENDED BUDGET	2014 DEPARTMENT REQUEST	2014	2014 ADOPTED
Account Number	Description	AMENDED BODGET	DEPARTMENT REQUEST	RECOMMENDED	ADOPTED
Department : A-9999	9 - GENERAL FUND REVENUES				
R2715.R239	PROCEEDS OF SIEZED/UNCLAIMED PROP - MAIN	\$0	\$0	\$0	\$0
Total:		\$0	\$0	\$0	\$0
		\$0	\$0	\$0	\$0
Budgetary Revenues					
R1001.R239	REAL PROPERTY TAX - MAIN	\$0	\$0	\$0	\$0
R1051.R239	GAIN FRM SALE TAX ACQ PROP - MAIN	\$(506,005)	\$(500,000)	\$(750,000)	\$(750,000)
R1081.R239	OTHR PAYMNT IN LIEU OF TAX - MAIN	\$(835,851)	\$(840,000)	\$(851,656)	\$(851,656)
R1090.R239	INT/PENALTY REAL PROP TAX - MAIN	\$(4,759,414)	\$(4,750,000)	\$(5,500,000)	\$(5,500,000)
R1110.R239	SALES AND USE TAX - MAIN	\$(34,250,000)	\$(34,000,000)	\$(34,000,000)	\$(34,000,000)
R1113.R239	ROOM OCCUPANCY TAX - MAIN	\$(550,000)	\$(550,000)	\$(550,000)	\$(550,000)
R1136.R239	AUTOMOBILE USE TAX - MAIN	\$(515,000)	\$(475,000)	\$(475,000)	\$(475,000)
R1150.R239	OFF TRACK BETTING SURTAX - MAIN	\$(279,594)	\$(250,000)	\$(250,000)	\$(250,000)
R1189.R249	NON PROPRTY TAX - MORTGAGE TAX	\$(530,000)	\$(470,000)	\$(470,000)	\$(470,000)
R1189.R311	NON PROPRTY TAX - STUMPAGE TAX	\$(2,000)	\$(2,000)	\$(2,000)	\$(2,000)
R1289.R290	GEN GOV DEPT INCOME - RETURND CHECK SERV CHARGE	\$(2,000)	\$(2,000)	\$(2,000)	\$(2,000)
R2401.R223	INTEREST EARNED - INTEREST	\$(40,000)	\$(40,000)	\$(40,000)	\$(40,000)
R2450.R150	COMMISSIONS - CONCESSIONS	\$(7,000)	\$(8,400)	\$(8,400)	\$(8,400)
R2590.R247	PERMITS - MISC FEE/REIMBURSMNT	\$(1,500)	\$(1,500)	\$(1,500)	\$(1,500)
R2610.R239	FINES/FORFEITED BAIL - MAIN	\$(2,000)	\$(2,000)	\$(2,000)	\$(2,000)
R2620.R247	FORFEITR OF DEPOSITS - MISC FEE/REIMBURSMNT	\$(10,000)	\$(10,000)	\$(10,000)	\$(10,000)
R2680.R338	INSURNCE RECOVRY - OTHER	\$(100,000)	\$(5,000)	\$(100,000)	\$(100,000)
R2690.R289	COMPENSATN FOR LOSS - RESTITUTION	\$(35,171)	\$0	\$0	\$0
R2710.R338	PREMIUM ON DEBT - OTHER	\$0	\$0	\$0	\$0
R2725.R239	VLT/TRIBAL STATE COMPACT MONEY - MAIN	\$(242,448)	\$(199,000)	\$(242,448)	\$(242,448)
R2770.R133	MISC REVENUE - CHARGBCK - INDIRECT COST	\$(3,014,779)	\$(3,043,779)	\$(3,043,779)	\$(3,043,779)
R2770.R247	MISC REVENUE - MISC FEE/REIMBURSMNT	\$(921)	\$0	\$0	\$0
R2770.R281	MISC REVENUE - JURY/SUBPOENA/WITNESS	\$0	\$0	\$0	\$0
R2770.R338	MISC REVENUE - OTHER	\$0	\$0	\$(750,000)	\$(750,000)
Total: Departmental	Revenue	\$(45,683,683)	\$(45,148,679)	\$(47,048,783)	\$(47,048,783)
R3021.R223	ST AID COURT FACILITY - INTEREST	\$(4,400)	\$(3,500)	\$(3,500)	\$(3,500)
Total: State Aid		\$(4,400)	\$(3,500)	\$(3,500)	\$(3,500)
R5031.R166	INTERFUND TRANSFR - DEBT SERVICE FUND	\$0	\$0	\$0	\$0
Total: Interfund Tran	nsfer General Fund	\$0	\$0	\$0	\$0
		\$(45,688,083)	\$(45,152,179)	\$(47,052,283)	\$(47,052,283)
	COUNTY SHARE	\$(45,688,083)	\$(45,152,179)	\$(47,052,283)	\$(47,052,283)

A-1989-98 OTHER GENERAL GOV SUPPORT

Mission Statement

This organization includes funding for post employment benefits to all eligible retired County employees who were employed within departments classified as General Government Support (appropriation lines A1XXX). It also accounts for expenses for employees who are separated from employment and are eligible for unemployment benefits.

	2013 Amended	2014 Adopted
Budgetary Appropriations		
Employee Benefits	\$752,478	\$772,919
Total Budgetary Appropriations	\$752,478	\$772,919
County Share	\$752,478	\$772,919

A-3989-98 OTHER PUBLIC SAFETY

Mission Statement

This organization includes funding for post employment benefits to all eligible retired County employees who were employed within departments classified as Public Safety (appropriation lines A3XXX). It also accounts for expenses for employees who are separated from employment and are eligible for unemployment benefits.

	2013 Amended	2014 Adopted
Budgetary Appropriations		
Employee Benefits	\$733,486	\$704,844
Total Budgetary Appropriations	\$733,486	\$704,844
County Share	\$733,486	\$704,844

A-4989-98 OTHER HEALTH

Mission Statement

This organization includes funding for post employment benefits to all eligible retired County employees who were employed within departments classified as Health organizations (appropriation lines A4XXX). It also accounts for expenses for employees who are separated from employment and are eligible for unemployment benefits.

	2013 Amended	2014 Adopted
Budgetary Appropriations		
Employee Benefits	\$352,698	\$389,582
Total Budgetary Appropriations	\$352,698	\$389,582
County Share	\$352,698	\$389,582

A-5989-98 OTHER TRANSPORTATION

Mission Statement

This organization includes funding for post employment benefits to all eligible retired County employees who were employed within departments classified as Transportation organizations (appropriation lines A5XXX). It also accounts for expenses for employees who are separated from employment and are eligible for unemployment benefits.

	2013 Amended	2014 Adopted
Budgetary Appropriations		-
Employee Benefits	\$76,197	\$77,362
Total Budgetary Appropriations	\$76,197	\$77,362
County Share	\$76,197	\$77,362

A-6990-98 OTHER ECONOMIC ASSIST AND OPPORTUN

Mission Statement

This organization includes funding for post employment benefits to all eligible retired County employees who were employed within departments classified as Economic Assistance and Opportunity (appropriation lines A6XXX). It also accounts for expenses for employees who are separated from employment and are eligible for unemployment benefits.

	2013 Amended	2014 Adopted
Budgetary Appropriations		
Employee Benefits	\$1,005,820	\$1,036,062
Total Budgetary Appropriations	\$1,005,820	\$1,036,062
County Share	\$1,005,820	\$1,036,062

A-7989-98 OTHER CULTURE AND RECREATION

Mission Statement

This organization includes funding for post employment benefits to all eligible retired County employees who were employed within departments classified as Culture and Recreation (appropriation lines A7XXX). It also accounts for expenses for employees who are separated from employment and are eligible for unemployment benefits.

	2013 Amended	2014 Adopted
Budgetary Appropriations		-
Employee Benefits	\$129,087	\$122,580
Total Budgetary Appropriations	\$129,087	\$122,580
County Share	\$129,087	\$122,580

A-8989-98 OTHER HOME AND COMMUNITY SERVICES

Mission Statement

This organization includes funding for post employment benefits to all eligible retired County employees who were employed within departments classified as Home and Community Services (appropriation lines A8XXX). It also accounts for expenses for employees who are separated from employment and are eligible for unemployment benefits.

	2013 Amended	2014 Adopted
Budgetary Appropriations		•
Employee Benefits	\$3,786	\$3,687
Total Budgetary Appropriations	\$3,786	\$3,687
County Share	\$3,786	\$3,687

Account Number Department : A-1989-9 Budgetary Appropriation	Description 18 - OTHER GENERAL GOV SUPPORT - POST EMPLOYMENT BENEFITS ons	2013 AMENDED BUDGET	2014 DEPARTMENT REQUEST	2014 RECOMMENDED	2014 ADOPTED
80.8003	HLTH INSUR RETIREES	\$752,478	\$801,376	\$777,209	\$772,919
80.8008	UNEMPLOYMENT	\$0	\$0	\$0	\$0
Total: Employee Benefi	ts	\$752,478	\$801,376	\$777,209	\$772,919
	Total Budgetary Appropriations for A-1989-98 COUNTY SHARE	\$752,478 \$752,478	\$801,376 \$801,376	\$777,209 \$777,209	\$772,919 \$772,919

Account Number Department : A-3989-9 Budgetary Appropriation	Description 08 - OTHER PUBLIC SAFETY - POST EMPLOYMENT BENEFITS ons	2013 AMENDED BUDGET	2014 DEPARTMENT REQUEST	2014 RECOMMENDED	2014 ADOPTED
80.8003	HLTH INSUR RETIREES	\$733,486	\$730,795	\$708,757	\$704,844
80.8008	UNEMPLOYMENT	\$0	\$0	\$0	\$0
Total: Employee Benef	ts	\$733,486	\$730,795	\$708,757	\$704,844
	Total Budgetary Appropriations for A-3989-98 COUNTY SHARE	\$733,486 \$733,486	\$730,795 \$730,795	\$708,757 \$708,757	\$704,844 \$704,844

Account Number Department : A-4989-9 Budgetary Appropriation	Description 18 - OTHER HEALTH - POST EMPLOYMENT BENEFITS ons	2013 AMENDED BUDGET	2014 DEPARTMENT REQUEST	2014 RECOMMENDED	2014 ADOPTED
80.8003	HLTH INSUR RETIREES	\$352,698	\$403,926	\$391,745	\$389,582
80.8008	UNEMPLOYMENT	\$0	\$0	\$0	\$0
Total: Employee Benefi	ts	\$352,698	\$403,926	\$391,745	\$389,582
	Total Budgetary Appropriations for A-4989-98 COUNTY SHARE	\$352,698 \$352,698	\$403,926 \$403,926	\$391,745 \$391,745	\$389,582 \$389,582

Account Number Department : A-5989-9 Budgetary Appropriation	Description 18 - OTHER TRANSPORTATION - POST EMPLOYMENT BENEFITS 2015	2013 AMENDED BUDGET	2014 DEPARTMENT REQUEST	2014 RECOMMENDED	2014 ADOPTED
80.8003	HLTH INSUR RETIREES	\$76,197	\$80,211	\$77,792	\$77,362
80.8008	UNEMPLOYMENT	\$0	\$0	\$0	\$0
Total: Employee Benefi	ts	\$76,197	\$80,211	\$77,792	\$77,362
	Total Budgetary Appropriations for A-5989-98 COUNTY SHARE	\$76,197 \$76,197	\$80,211 \$80,211	\$77,792 \$77,792	\$77,362 \$77,362

Account Number	Description	2013 AMENDED BUDGET	2014 DEPARTMENT REQUEST	2014 RECOMMENDED	2014 ADOPTED
Department : A-6990 Budgetary Appropriat	-98 - OTHER ECONOMIC ASSIST & OPPORTUN - POST EMPLOYMENT B cions				
80.8003	HLTH INSUR RETIREES	\$1,005,820	\$1,074,205	\$1,041,810	\$1,036,062
80.8008	UNEMPLOYMENT	\$0	\$0	\$0	\$0
Total: Employee Bene	efits	\$1,005,820	\$1,074,205	\$1,041,810	\$1,036,062
	Total Budgetary Appropriations for A-6990-98	\$1,005,820	\$1,074,205	\$1,041,810	\$1,036,062
	COUNTY SHARE	\$1,005,820	\$1,074,205	\$1,041,810	\$1,036,062

Account Number Department : A-7989-9 Budgetary Appropriation	Description 8 - OTHER CULTURE & RECREATION - POST EMPLOYMENT BENEFITS ins	2013 AMENDED BUDGET	2014 DEPARTMENT REQUEST	2014 RECOMMENDED	2014 ADOPTED
80.8003	HLTH INSUR RETIREES	\$129,087	\$127,094	\$123,261	\$122,580
80.8008	UNEMPLOYMENT	\$0	\$0	\$0	\$0
Total: Employee Benefi	ts	\$129,087	\$127,094	\$123,261	\$122,580
	Total Budgetary Appropriations for A-7989-98 COUNTY SHARE	\$129,087 \$129,087	\$127,094 \$127,094	\$123,261 \$123,261	\$122,580 \$122,580

Account Number	Description	2013 AMENDED BUDGET	2014 DEPARTMENT REQUEST	2014 RECOMMENDED	2014 ADOPTED
Department : A-8989- Budgetary Appropriati	98 - OTHER HOME & COMMUNITY SERVICES - POST EMPLOYMENT BEN ons				
80.8003	HLTH INSUR RETIREES	\$3,786	\$3,823	\$3,708	\$3,687
80.8008	UNEMPLOYMENT	\$0	\$0	\$0	\$0
Total: Employee Benef	its .	\$3,786	\$3,823	\$3,708	\$3,687
	Total Budgetary Appropriations for A-8989-98 COUNTY SHARE	\$3,786 \$3,786	\$3,823 \$3,823	\$3,708 \$3,708	\$3,687 \$3,687

Debt Service

	2013 Amended	2014 Adopted
Budgetary Appropriations		
Contract Services	\$9,332	\$22,405
Debt Service	\$9,088,366	\$8,975,104
Interfund Transfer Debt Service	\$0	\$0
Total Budgetary Appropriations	\$9,097,698	\$8,997,509
Budgetary Revenues		
Departmental Revenue	\$0	\$0
Federal Aid	\$165,063	\$165,063
Interfund Transfer General Fun	\$8,932,635	\$8,832,446
Total Budgetary Revenues	\$9,097,698	\$8,997,509
County Share	\$0	\$0_

Account Number	Description	2013 AMENDED BUDGET	2014 DEPARTMENT REQUEST	2014 RECOMMENDED	2014 ADOPTED
Department : V-1380 Budgetary Appropriat	- FISCAL AGENT FEES tions				
46.4618	DEBT ADMIN FEES	\$9,332	\$22,405	\$22,405	\$22,405
Total: Contract Service	ces	\$9,332	\$22,405	\$22,405	\$22,405
	Total Budgetary Appropriations for V-1380	\$9,332	\$22,405	\$22,405	\$22,405
	COUNTY SHARE	\$9,332	\$22,405	\$22,405	\$22,405

Account Number	Description	2013 AMENDED BUDGET	2014 DEPARTMENT REQUEST	2014 RECOMMENDED	2014 ADOPTED
Department : V-9710 - SERIAL BONDS Budgetary Appropriations					
60.6002	DEBT SERV PRINCIPAL SERIAL BOND	\$6,922,370	\$7,017,516	\$7,017,516	\$7,017,516
70.7002	DEBT SERV INTEREST SERIAL BOND	\$2,056,883	\$1,957,588	\$1,957,588	\$1,957,588
Total: Debt Service		\$8,979,253	\$8,975,104	\$8,975,104	\$8,975,104
	Total Budgetary Appropriations for V-9710	\$8,979,253	\$8,975,104	\$8,975,104	\$8,975,104
	COUNTY SHARE	\$8,979,253	\$8,975,104	\$8,975,104	\$8,975,104

Account Number Department: V-9785 Budgetary Appropriat	Description - INSTALLMNT PURCHS DEBT ions	2013 AMENDED BUDGET	2014 DEPARTMENT REQUEST	2014 RECOMMENDED	2014 ADOPTED
60.6005	DEBT SERV PRINC INSTLLMNT PURCHS	\$104,916	\$0	\$0	\$0
70.7005	DEBT SERV INT INSTLLMNT PURCHS	\$4,197	\$0	\$0	\$0
Total: Debt Service		\$109,113	\$0	\$0	\$0
	Total Budgetary Appropriations for V-9785	\$109,113	\$0	\$0	\$0
	COUNTY SHARE	\$109,113	\$0	\$0	\$0

Account Number	Description	2013 AMENDED BUDGET	2014 DEPARTMENT REQUEST	2014 RECOMMENDED	2014 ADOPTED
Department : V-9901 - INTERFUND TRANSFERS Budgetary Appropriations					
90.9001	TRANSFERS COUNTY ROAD	\$0	\$0	\$0	\$0
90.9002	TRANSFERS ROAD MACHINERY	\$0	\$0	\$0	\$0
90.9007	TRANSFERS GENERAL FUND	\$0	\$0	\$0	\$0
90.9037	TRANSFERS SOLID WASTE	\$0	\$0	\$0	\$0
Total: Interfund Trans	sfer Debt Service	\$0	\$0	\$0	\$0
	Total Budgetary Appropriations for V-9901	\$0	\$0	\$0	\$0
	COUNTY SHARE	\$0	\$0	\$0	\$0

Account Number	Description	2013 AMENDED BUDGET	2014 DEPARTMENT REQUEST	2014 RECOMMENDED	2014 ADOPTED	
Department : V-9996 Budgetary Revenues	6 - DEBT SERVICE FUND REVENUE					
R2240.R237	COMMUNITY COLLEGE CAPTL CST - MISC	\$0	\$0	\$0	\$0	
R2401.R223	INTEREST EARNED - INTEREST	\$0	\$0	\$0	\$0	
Total: Departmental	Revenue	\$0	\$0	\$0	\$0	
R4089.R402	FED AID OTHR - ARRA AID	\$(165,063)	\$(165,063)	\$(165,063)	\$(165,063)	
Total: Federal Aid		\$(165,063)	\$(165,063)	\$(165,063)	\$(165,063)	
R5050.R120	INTERFND TRANSFR FR DEBT SERV - CAPITAL FUND	\$(109,112)	\$0	\$0	\$0	
R5050.R154	INTERFND TRANSFR FR DEBT SERV - COUNTY ROAD	\$(1,840,195)	\$(1,954,317)	\$(1,954,317)	\$(1,954,317)	
R5050.R209	INTERFND TRANSFR FR DEBT SERV - GENERAL FUND	\$(1,174,762)	\$(1,132,676)	\$(1,132,676)	\$(1,132,676)	
R5050.R231	INTERFND TRANSFR FR DEBT SERV - LANDFILL/TRANSFER STATIONS	\$(5,032,891)	\$(4,940,789)	\$(4,940,789)	\$(4,940,789)	
R5050.R292	INTERFND TRANSFR FR DEBT SERV - ROAD MACHINERY	\$(775,675)	\$(804,664)	\$(804,664)	\$(804,664)	
Total: Interfund Tran	sfer General Fund	\$(8,932,635)	\$(8,832,446)	\$(8,832,446)	\$(8,832,446)	
	Total Budgetary Revenues for V-9996 COUNTY SHARE	\$(9,097,698) \$(9,097,698)	\$(8,997,509) \$(8,997,509)	\$(8,997,509) \$(8,997,509)	\$(8,997,509) \$(8,997,509)	

Bond Anticipation Notes Outstanding	Date of Issue	Rates	Amount	Due Date
ACC HEAL Grant	03/07/2013 Renewal	1.00%	\$1,130,000	03/07/2014
Landfill Closure	03/07/2013 Renewal	1.00%	\$2,200,000	03/07/2014
Road Reconstruction 2012	03/07/2013 Renewal	1.00%	\$1,600,000	03/07/2014
Computer Equipment	03/07/2013 Renewal	1.00%	\$800,000	03/07/2014
Road Reconstruction 2013	06/27/2013 New	1.00%	\$3,500,000	03/07/2014
Total Bond Anticipation Notes Outstanding o	at December 31, 2013		\$9,230,000	

The above statement is required to be included in the Budget pursuant to Section 355(1)(g) of County Law.

2014 ADOPTED BUDGET FOR SULLIVAN COUNTY

STATEMENT OF DEBT – AS OF DECEMBER 31, 2013 – TAX ANTICIPATION NOTES

Tax Anticipation Notes Outstanding	Date of Issue	Re	Cates	Amount	Due Date
Tax Anticipation Note	03/19/2013 N	New 0).75%	\$9,500,000	03/07/2014
Total Notes Outstanding at December 31, 2013				\$9,500,000	

The above statement is required to be included in the Budget pursuant to Section 355(1)(g) of County Law.

	ORIGINAL	DATE OF		TOTAL	TOTAL BALANCE	PRINCIPAL PAYABLE		
BOND OUTSTANDING	ISSUE	ISSUE	RATE %	BOND SALE	STILL DUE	2014	ANNUAL PAYMENT SCHEDULE	
PUBLIC IMPROVEMENT REFINANCING		2002	3.18094%-5.85094%	\$4,085,000	\$375,000	\$375,000	\$375,000 IN 2014	5.8509%
LANDFILL CLOSURE	\$4,085,000							
PUBLIC IMPROVEMENT		2005	3.5%-4.0%	\$9,790,000	\$735,000	\$735,000	\$735,000 IN 2014	3.625%
ROAD RECONSTRUCTION	\$1,670,000							
LANDFILL CLOSURE CELLS 1&2	\$2,863,000							
ROAD RECONSTRUCTION	\$1,940,000							
LANDFILL CLOSURE CELLS 1&2	\$1,560,000							
DPW ROAD MACHINERY	\$752,000							
DPW ROAD MACHINERY	\$25,000							
LANDFILL CLOSURE CELLS 1&2	\$100,000							
DPW ROAD MACHINERY	\$880,000							
PUBLIC IMPROVEMENT REFINANCING		2005	3.60291%-4.59291%	\$1,890,000	\$180,000	\$180,000	\$180,000 IN 2014	4.592910%
LANDFILL CONSTRUCTION	\$1,540,000							
TOE DRAIN	\$350,000							
PUBLIC IMPROVEMENT		2006	4.125%-4.250%	\$5,055,000	\$720,000	\$720,000	\$720,000 IN 2014	4.250%
SCCC PAVING	\$249,000				. ,		. ,	
DPW FACILITY	\$25,000							
NEW DPW FACILITY	\$485,000							
NEW DPW FACILITY	\$402,800							
ROAD RECONSTRUCTION	\$1,893,200							
ROAD RECONSTRUCTION	\$2,000,000							
PUBLIC IMPROVEMENT REFINANCING		2007	4.250%-5.0%	\$6,900,000	\$2,120,000	\$580,000	\$580,000 IN 2014	4.125%
ADULT CARE CENTER	\$615,073.91		250/5 510/5	φοισσοίσσο	<i>42,120,000</i>	φοσοίσσο	\$560,000 IN 2015	4.000%
JAIL MODULAR	\$195,519.96						\$495,000 IN 2016	5.000%
ADULT CARE CENTER	\$178,018.43						\$485,000 IN 2017	5.000%
COUNTY BRIDGES	\$117,222.34						\$ 105,000 HV 2017	3.00070
SPECIAL BRIDGES	\$111,900.07							
MAMAKATING TRANSFER STATION	\$444,323.06							
LANDFILL EQUIPMENT	\$100,177.10							
JAIL IMPROVEMENTS	\$142,178.45							
LANDFILL CONSTRUCTION	\$4,995,586.68							
ENIVERSE CONSTRUCTION	φ+,000,000.00							

BOND OUTSTANDING	ORIGINAL ISSUE	DATE OF ISSUE	RATE %	TOTAL BOND SALE	TOTAL BALANCE STILL DUE	PRINCIPAL PAYABLE 2014	ANNUAL PAYMENT SCHE	DULE
PUBLIC IMPROVEMENT LANDFILL CELL 6 LANDFILL PHASE II LANDFILL CELL 6 LANDFILL GAS SYSTEM LANDFILL GAS SYSTEM LANDFILL CELL 6 LANDFILL CELL 6 LANDFILL CELL 6 LANDFILL CLOSURE 3-5 FIRE TRAINING CENTER	\$2,859,000 \$1,360,000 \$2,740,000 \$575,000 \$841,000 \$1,265,000 \$4,900,000 \$975,000	2007	4.250%-4.300%	\$15,515,000	\$3,050,000	\$975,000	\$975,000 IN 2014 \$1,015,000 IN 2015 \$1,060,000 IN 2016	4.25% 4.25% 4.25%
PUBLIC IMPROVEMENT REFINANCING LANDFILL PRETREATMENT LANDFILL CONSTRUCTION LANDFILL VILLAGE CLOSURE	\$1,175,000 \$3,380,000 \$400,000	2010	.872% - 3.382%	\$4,955,000	\$3,215,000	\$545,000	\$545,000 IN 2014 \$550,000 IN 2015 \$565,000 IN 2016 \$570,000 IN 2017 \$580,000 IN 2018 \$405,000 IN 2019	1.942% & 2.012% 2.282% & 2.352% 2.662% & 2.732% 2.942% & 3.012% 3.132% & 3.182% 3.382%
PUBLIC IMPROVEMENT SCCC RENOVATION 08 ROAD & BRIDGE RECONSTRUCTION DPW EQUIPMENT DPW EQUIPMENT DPW EQUIPMENT SCCC RENOVATION LANDFILL PHASE II 10 ROAD PAVING 10 BRIDGE RECONSRUCTION LANDFILL EQUIPMENT 10 DPW EQUIPMENT 10 DPW EQUIPMENT	\$544,338 \$2,765,577 \$1,897,407 \$167,967 \$72,951 \$583,219 \$388,813 \$7,406,649 \$777,626 \$758,185 \$1,773,959 \$48,310	2010	3.110% - 5.932%	\$17,185,000	\$14,245,000	\$1,045,000	\$1,045,000 IN 2014 \$1,085,000 IN 2015 \$1,130,000 IN 2016 \$1,190,000 IN 2017 \$1,250,000 IN 2018 \$1,290,000 IN 2019 \$1,335,000 IN 2020 \$1,385,000 IN 2021 \$1,455,000 IN 2022 \$1,510,000 IN 2023 \$1,570,000 IN 2024	4.110% 4.110% 5.110% 5.110% 4.932% 5.132% 5.282% 5.110% 5.932% 5.932% 5.932%
PUBLIC IMPROVEMENT CO. JAIL LAND PURCHASE CO. JAIL LAND PURCHASE(2) TRANSFER STATION & MRF	\$1,175,000 \$820,000 \$7,500,000	2012	1.5% - 3.0%	\$9,495,000	\$8,335,000	\$550,000	\$550,000 IN 2014 \$560,000 IN 2015 \$575,000 IN 2016 \$585,000 IN 2017 \$595,000 IN 2018 \$615,000 IN 2019 \$640,000 IN 2020 \$660,000 IN 2021 \$680,000 IN 2022	2.000% 2.000% 2.000% 2.000% 2.000% 2.000% 2.000% 2.125% 2.250%

BOND OUTSTANDING		ORIGINAL ISSUE	DATE OF ISSUE	RATE %	TOTAL BOND SALE	TOTAL BALANCE STILL DUE	PRINCIPAL PAYABLE 2014	ANNUAL PAYMENT SCHEDULE	
								\$695,000 IN 2023	2.250%
								\$710,000 IN 2024	2.500%
								\$725,000 IN 2025	2.750%
								\$745,000 IN 2026	3.000%
PUBLIC IMPROVEMENT REFINANCING			2013	1% - 5%	\$17,880,000	\$16,425,000	\$1,330,000	\$1,330,000 IN 2014	3.000%
2001 BUILDING RECONSTRUCTION	\$	613,464	20.0	170 070	Ψ17,000,000	ψ10,123,000	Ψ1,550,000	\$2,075,000 IN 2015	4.000%
2001 DPW BUILDING	\$	121,266						\$2,165,000 IN 2016	4.000%
2001 LANDFILL CLOSURE	\$	248,388						\$2,515,000 IN 2017	4.000%
2001 LANDFILL CLOSURE	\$	146,773						\$2,625,000 IN 2018	5.000%
2001 LANDFILL EXPANSION	\$	533,869						\$1,960,000 IN 2019	5.000%
2001 PARKING AREAS	\$	219,355						\$1,185,000 IN 2020	5.000%
2001 SCCC CLASSROOM MODIFICATION	\$	80,645						\$1,250,000 IN 2021	5.000%
2001 SCCC ELEVATORS	\$	193,548						\$1,320,000 IN 2022	5.000%
2001 SCCC HEAT PUMP SYSTEM	\$	283,872						ψ1,515,600 1011	3.00075
2001 SCCC MECHANICAL PLUMBING	\$	258,065							
2001 SCCC TECHNOLOGY IMPROVE	\$	59,678							
2001 SIDEWALKS	\$	41,077							
2003 BUILDING RENOVATIONS	\$	365,218							
2003 BUILDING RENOVATIONS	\$	67,188							
2003 BUILDING RENOVATIONS	\$	186,268							
2003 DPW FACILITY	\$	40,359							
2003 LANDFILL LAND PURCHASE	\$	1,552,239							
2003 LANDFILL MATERIALS FACILITY	\$	607,148							
2003 PARKING LOTS	\$	259,447							
2003 POLE BARN	\$	69,187							
2003 RADIO TOWER	\$	55,436							
2003 RECONSTRUCT DPW FACILITY	\$	334,397							
2003 ROAD MACHINERY EQUIPMENT	\$	279,402							
2003 ROAD MACHINERY EQUIPMENT	\$	11,087							
2003 SCCC FACILITY RECONSTRUCT	\$	332,624							
2005 DPW EQUIPMENT	\$	296,881							
2005 DPW EQUIPMENT	\$	9,871							
2005 LANDFILL CLOSURE 02-02 & 02-03	\$	1,130,285							
2005 LANDFILL CLOSURE! & 2	\$	615,874							
2005 LANDFILL CLOSURE! & 2	\$	39,478							
2005 ROAD EQUIPMENT	\$	347,417							
2005 ROAD RECONSTRUCT	\$	659,300							
2005 ROAD RECONSTRUCT	\$	765,894							
2007 NEW FIRE TRAINING SYSTEM	\$	443,352							
2007 NEW LANDFILL CELL 6	\$	1,245,938							
	4	.,2 10,000							

	ORIGINAL	DATE OF		TOTAL	TOTAL BALANCE	PRINCIPAL PAYABLE	
BOND OUTSTANDING	ISSUE	ISSUE	RATE %	BOND SALE	STILL DUE	2014	ANNUAL PAYMENT SCHEDULE
2007 NEW LANDFILL CELL 6 \$	575,228						
2007 NEW LANDFILL CELL 6-02, 6-03 & 6/05 \$	1,300,047						
2007 NEW LANDFILL CLOSURE 3-5 \$	2,228,132						
2007 NEW LANDFILL EXPANSION PHASE II \$	618,418						
2007 NEW LANDFILL GAS SYSTEM \$	261,463						
2007 NEW LANDFILL GAS SYSTEM \$	382,422						
TOTAL BONDS				\$92,750,000	\$49,400,000	\$7,035,00	00

Capital Project Plans Authorized but Unissued

Project	Amount	Resolution
Lell Diametra	¢500,000	177,00
Jail Planning Radio Tower Construction	\$500,000 \$200,000	176-08 176-08
Landfill Closure/Capping	\$1,500,000	160-09
Public Safety Communications Upgrade	\$8,798,960	74-13
Total Notes Outstanding at December 1, 2013	\$10,998,960	

The above statement is required to be included in the Budget pursuant to Section 355(1)(g) of County Law.

2014 ADOPTED BUDGET FOR SULLIVAN COUNTY

ESTIMATED FUND BALANCE

AT END OF PRESENT FISCAL YEAR

Estimated Committed, Assigned, and Unassigned, Fund Balance at end of present year:

General Fund Unassigned	\$12,837,110
General Fund Assigned	\$1,116,190
General Fund Committed – Landfill Closure	\$9,694,504
County Road Fund	\$1,264,354
Road Machinery Fund	\$425,000
Enterprise Fund	\$-12,063,222
Refuse and Garbage	\$1,235,613
Debt Service Fund	\$0

The above statement is required to be included in the Budget pursuant to Section 355(1)(g) of County Law.

Assessor's Report - 2013 - Current Year File S495 Exemption Impact Report County Summary

RPS221/V04/L001
Date/Time - 9/20/2013 16:05:25
Total Assessed Value 6,204,406,535

Equalized Total Assessed Value

9,333,448,336

1910	Exemption Code	Exemption Name	Statutory Authority	Number of Exemptions	Total Equalized Value of Exemptions	Percent of Value Exempted
12100 NYS - GENERALLY RPTL 404(1) 107 288,678,027 3.99 12350 PUBLIC AUTHORITY - STATE RPTL 412 8 253,860 0.00 131100 CO - GENERALLY RPTL 406(1) 81 81,498,30 0.87 13240 CO - OS LIMITS - SEWER OR WATER RPTL 406(3) 1 151,512 0.00 13350 CITY - GENERALLY RPTL 406(1) 1 3,815,349 0.04 13350 CITY - GENERALLY RPTL 406(1) 319 79,623,057 0.85 13610 TOWN - CEMETERY LAND RPTL 406(1) 319 79,623,057 0.85 13610 TOWN - CEMETERY LAND RPTL 406(2) 4 7.77 0.00 13570 TOWN - OS LIMITS - SPECIFIED USES RPTL 406(2) 4 7.77 0.00 13550 VG - GENERALLY RPTL 406(2) 3 227,791 0.00 13740 VG - OS LIMITS - SPECIFIED USES RPTL 406(2) 3 227,791 0.00 13741 VG - OS LIMITS - SEWER OR WATER RPTL 406(3) 2 412,896 0.00 13741 VG - OS LIMITS - SEWER OR WATER RPTL 406(3) 2 412,896 0.00 13742 VG - OS LIMITS - SEWER OR WATER RPTL 406(3) 2 412,896 0.00 13742 VG - OS LIMITS - SEWER OR WATER RPTL 406(3) 2 412,896 0.00 13742 VG - OS LIMITS - SEWER OR WATER RPTL 406(3) 2 412,896 0.00 13742 VG - OS LIMITS - SEWER OR WATER RPTL 406(3) 2 412,896 0.00 13742 VG - OS LIMITS - SEWER OR WATER RPTL 406(3) 2 412,896 0.00 13742 VG - OS LIMITS - SEWER OR WATER RPTL 406(3) 2 412,896 0.00 13742 VG - OS LIMITS - SEWER OR WATER RPTL 406(3) 2 412,896 0.00 13742 VG - OS LIMITS - SEWER OR WATER RPTL 406(3) 2 412,896 0.00 13742 VG - OS LIMITS - SEWER OR WATER RPTL 406(3) 2 412,896 0.00 13742 VG - OS LIMITS - SEWER OR WATER RPTL 406(3) 2 412,896 0.00 13742 VG - OS LIMITS - SEWER OR WATER RPTL 406(3) 2 412,896 0.00 13742 VG - OS LIMITS - SEWER OR WATER RPTL 406(3) 2 412,896 0.00 13742 VG - OS LIMITS - SEWER OR WATER RPTL 406(3) 2 412,896 0.00 13742 412,896 0.00 13742 412,896 0.00 13742 412,896 0.00 13742 412,896 0.00 13742 412,896 0.00 13742 412	10100	SPEC DIST USED FOR PURPOSE ESTAB	RPTL 410	73	23,016,653	0.25
12350 PUBLIC AUTHORITY - STATE RPTL 412 8 253,860 0.00 13100 CO - GENERALLY RPTL 406(3) 1 151,512 0.00 13240 CO - O/S LIMITS - SEWER OR WATER RPTL 406(3) 1 151,512 0.00 13350 CITY - GENERALLY RPTL 406(1) 1 3,815,349 0.04 13500 TOWN - GENERALLY RPTL 406(1) 319 79,622,057 0.85 13510 TOWN - GENERALLY RPTL 406(1) 319 79,622,057 0.85 13570 TOWN - GENERALLY RPTL 406(2) 4 717 0.00 13570 TOWN O/S LIMITS - SPECIFIED USES RPTL 406(2) 4 717 0.00 13650 VG - GENERALLY RPTL 406(1) 88 13,562,014 0.15 13730 VG O/S LIMITS - SPECIFIED USES RPTL 406(2) 3 227,791 0.00 13740 VG O/S LIMITS - SEWER OR WATER RPTL 406(3) 25 5,39,059 0.06 13741 VG O/S LIMITS - SEWER OR WATER RPTL 406(3) 2 412,896 0.00 13742 VG O/S LIMITS - SEWER OR WATER RPTL 406(3) 2 2,031,883 0.02 13800 SCHOOL DISTRICT RPTL 408 39 170,069,264 1.82 13800 SCHOOL DISTRICT RPTL 408 39 170,069,264 1.82 13850 BOCES RPTL 408 1 5,40,888 0.06 13870 SPEC DIST USED FOR PURPOSE ESTAB RPTL 401 61 18,603,162 0.20 13880 PUBLIC AUTHORITY - LOCAL RPTL 412 2 3,065,116 0.03 14110 USA - GENERALLY RPTL 402(1) 9 8,812,143 0.09 14110 USA - SPECIFIED USES STATE L 54 9 2,289,898 0.02 17660 FACILITIES DEVELOPMENT CORP MC KUCON L 4413 1 18,955 0.00 18000 MUNICIPAL INDUSTRIAL DEV AGENCY RPTL 412-9 14 4 6,045,630 0.06 18000 MUNICIPAL INDUSTRIAL DEV AGENCY RPTL 42-9 18 2,606,625 0.03 18000 MUNICIPAL INDUSTRIAL DEV AGENCY RPTL 420-9 495 245,013,599 2.63 25110 NONPROF CORP - EULG(CONST PROT) RPTL 420-9 495 245,013,599 2.63 25110 NONPROF CORP - EULG(CONST PROT) RPTL 420-9 4 4 47,215,072 0.51 25220 NONPROF CORP - HORALIMENTAL IMP RPTL 420-9 4 4 47,215,072 0.51 25220 NONPROF CORP - HORALIMENTAL IMP RPTL 420-9 4 4	10110	O/S SPEC DIST - SEWER OR WATER	RPTL 410-a	8	418,067	0.00
13100 CO - GENERALLY RPTL 406(1) 81 81,498,630 0.57 13240 CO O/S LIMITS - SEWER OR WATER RPTL 406(3) 1 151,512 0.00 13350 CITY - GENERALLY RPTL 406(1) 1 3,815,349 0.04 13500 TOWN - GENERALLY RPTL 406(1) 319 79,623,057 0.85 13510 TOWN - CEMETERY LAND RPTL 406(1) 319 79,623,057 0.85 13510 TOWN - CEMETERY LAND RPTL 406(2) 4 717 0.00 13650 VG - GENERALLY RPTL 406(2) 4 717 0.00 13650 VG - GENERALLY RPTL 406(1) 88 13,562,014 0.15 13730 VG O/S LIMITS - SPECIFIED USES RPTL 406(2) 3 22,7791 0.00 13740 VG O/S LIMITS - SEWER OR WATER RPTL 406(3) 2 412,896 0.00 13741 VG O/S LIMITS - SEWER OR WATER RPTL 406(3) 2 412,896 0.00 13742 VG O/S LIMITS - SEWER OR WATER RPTL 406(3) 2 2,031,883 0.02 13800 SCHOOL DISTRICT RPTL 408 3 170,069,264 1.82 13850 BOCES RPTL 408 3 170,069,264 1.82 13850 BOCES RPTL 408 1 5,400,898 0.06 13870 SPEC DIST USED FOR PURPOSE ESTAB RPTL 410 61 18,603,162 0.20 13980 PUBLICA UTHORITY - LOCAL RPTL 412 2 3,065,116 0.03 14110 USA - GENERALLY RPTL 400(1) 9 8,812,143 0.09 14110 USA - SPECIFIED USES STATE L 54 9 2,299,898 0.02 14110 USA - SPECIFIED USES STATE L 54 9 2,299,898 0.02 14110 USA - SPECIFIED USES STATE L 54 9 2,299,898 0.02 14110 USA - SPECIFIED USES STATE L 54 9 2,299,898 0.02 14110 USA - SPECIFIED USES STATE L 54 9 2,299,898 0.02 14110 USA - SPECIFIED USES STATE L 54 9 2,299,898 0.02 14110 USA - SPECIFIED USES STATE L 54 9 2,299,898 0.02 14110 USA - SPECIFIED USES STATE L 54 9 2,299,898 0.02 14110 USA - SPECIFIED USES STATE L 54 9 2,299,898 0.02 14110 USA - SPECIFIED USES STATE L 54 9 2,299,898 0.02 14110 USA - SPECIFIED USES STATE L 54 9 2,299,898 0.02 14110 USA - SPECIFIED USES STATE L 54	12100	NYS - GENERALLY	RPTL 404(1)	107	288,678,027	3.09
13240 CO O/S LIMITS - SEWER OR WATER RPTL 406(3) 1 151,512 0.00 13350 CITY - GENERALLY RPTL 406(1) 1 3,816,349 0.04 13500 TOWN - OENERALLY RPTL 406(1) 319 79,623,057 0.85 13510 TOWN - CEMETERY LAND RPTL 446 9 149,898 0.00 13570 TOWN O/S LIMITS - SPECIFIED USES RPTL 406(2) 4 717 0.00 13650 VG - GENERALLY RPTL 406(1) 88 13,582,014 0.15 13730 VG O/S LIMITS - SPECIFIED USES RPTL 406(2) 3 227,791 0.00 13740 VG O/S LIMITS - SEWER OR WATER RPTL 406(3) 25 5,339,059 0.06 13741 VG O/S LIMITS - SEWER OR WATER RPTL 406(3) 2 412,896 0.00 13742 VG O/S LIMITS - SEWER OR WATER RPTL 406(3) 2 2,031,883 0.02 13800 SCHOOL DISTRICT RPTL 408 39 170,069,264 1.82 13800 SCHOOL DISTRICT RPTL 408 39 170,069,264 1.82 13870 SPEC DIST USED FOR PURPOSE ESTAB RPTL 408 1 5,400,898 0.06 13870 SPEC DIST USED FOR PURPOSE ESTAB RPTL 410 61 18,603,162 0.20 13890 PUBLIC AUTHORITY - LOCAL RPTL 401 61 18,603,162 0.20 14110 USA - GENERALLY RPTL 400(1) 9 8,612,143 0.09 14110 USA - SPECIFIED USES STATE L 54 9 2,289,898 0.02 17650 FACILITIES DEVELOPMENT CORP MC K UCON L 4413 1 158,955 0.00 18000 MUNICIPAL INDUSTRIAL DEV AGENCY RPTL 412-a 114 297,226,799 3,18 18000 URBAN REN: COWNER-MUNU OR AGENCY RPTL 412-a 114 297,226,799 3,18 18000 URBAN REN: COWNER-MUNU OR AGENCY RPTL 420-a 45 45,013,599 2,63 25110 NONPROF CORP - RELIGICONST PROT) RPTL 420-a 45 45,013,599 2,63 25210 NONPROF CORP - HOSPITAL RPTL 420-a 44 47,215,072 0.51 25220 NONPROF CORP - HOSPITAL RPTL 420-a 44 47,215,072 0.51 25220 NONPROF CORP - MORAL/MENTAL IMP RPTL 420-a 46 47,215,072 0.51 25220 NONPROF CORP - MORAL/MENTAL IMP RPTL 420-a 47 47,000,000 25220 NONPROF CORP - MORAL/MENTAL IMP RPTL 420-a 67 47,500,000 25220 NONPROF	12350	PUBLIC AUTHORITY - STATE	RPTL 412	8	253,860	0.00
13350 CITY - GENERALLY RPTL 406(1) 1 3,815,349 0.04 13550 TOWN - GENERALLY RPTL 406(1) 319 75,623,057 0.56 13570 TOWN - CEMETERY LAND RPTL 406(1) 319 149,898 0.00 13570 TOWN - OS LIMITS - SPECIFIED USES RPTL 406(2) 4 717 0.00 13560 VG - GENERALLY RPTL 406(1) 88 13,562,014 0.15 13730 VG O/S LIMITS - SPECIFIED USES RPTL 406(2) 3 227,791 0.00 13740 VG O/S LIMITS - SEWER OR WATER RPTL 406(3) 25 5,339,059 0.06 13741 VG O/S LIMITS - SEWER OR WATER RPTL 406(3) 2 412,896 0.00 13742 VG O/S LIMITS - SEWER OR WATER RPTL 406(3) 2 2,031,883 0.02 13800 SCHOOL DISTRICT RPTL 408 39 170,069,264 1.92 13850 BOCES RPTL 408 1 5,400,898 0.06 13870 SPEC DIST USED FOR PURPOSE ESTAB RPTL 410 61 18,603,162 0.20 13880 PUBLIC AUTHORITY - LOCAL RPTL 412 2 3,055,116 0.03 14110 USA - GENERALLY RPTL 400(1) 9 8,612,143 0.09 14110 USA - SPECIFIED USES STATE L 54 9 2,289,698 0.02 18020 MUNICIPAL INDUSTRIAL DEV AGENCY RPTL 412 114 297,226,799 3,18 18030 MUNICIPAL INDUSTRIAL DEV AGENCY RPTL 412 114 297,226,799 3,18 18060 URBAN REN: OWNER-MUN U R AGENCY RPTL 420 114 297,226,799 3,18 18060 WIRSH AR REN: OWNER-MUN U R AGENCY RPTL 420 114 6,045,630 0.06 21600 RES OF CLERGY - RELIG CORP OWNER RPTL 420 163 153,055,536 1.64 25110 NONPROF CORP - CHAR (CONST PROT) RPTL 420-8 163 153,055,536 1.64 25220 NONPROF CORP - HORALMENTAL IMP RPTL 420-8 4 47,215,072 0.51 25220 NONPROF CORP - HORALMENTAL IMP RPTL 420-8 4 47,215,072 0.51 25220 NONPROF CORP - MORALMENTAL IMP RPTL 420-8 4 47,215,072 0.51 25220 NONPROF CORP - MORALMENTAL IMP RPTL 420-8 4 47,215,072 0.51 25220 NONPROF CORP - MORALMENTAL IMP RPTL 420-8 4 47,215,072 0.51 25220 NONPROF CORP - MORALMENTAL IMP RPTL 420-8 4 47,215,072 0.51	13100	CO - GENERALLY	RPTL 406(1)	81	81,498,830	0.87
13500 TOWN - GENERALLY RPTL 406(1) 319 79,622,057 0.85 13510 TOWN - CEMETERY LAND RPTL 446 9 149,898 0.00 13670 TOWN O/S LIMITS - SPECIFIED USES RPTL 406(2) 4 7.17 0.00 13650 VG - GENERALLY RPTL 406(1) 88 13,562,014 0.15 13730 VG O/S LIMITS - SPECIFIED USES RPTL 406(2) 3 227,791 0.00 13740 VG O/S LIMITS - SEWER OR WATER RPTL 406(3) 25 5,339,059 0.06 13741 VG O/S LIMITS - SEWER OR WATER RPTL 406(3) 2 412,896 0.00 13742 VG O/S LIMITS - SEWER OR WATER RPTL 406(3) 2 2 2,031,883 0.02 13800 SCHOOL DISTRICT RPTL 408 39 170,689,264 1.82 13850 SOCIO BISTRICT RPTL 408 39 170,689,264 1.82 13850 SOCIO BISTRICT RPTL 408 1 5,400,898 0.06 13870 SPEC DIST USED FOR PURPOSE ESTAB RPTL 410 61 18,603,162 0.20 13880 PUBLIC AUTHORITY - LOCAL RPTL 412 2 2 3,055,116 0.03 14110 USA - SENERALLY RPTL 400(1) 9 8,612,143 0.09 14110 USA - SENERICI RPTL 404 9 2,289,898 0.02 17650 FACILITIES DEVELOPMENT CORP MC K UCON L 4413 1 158,955 0.00 18020 MUNICIPAL INDUSTRIAL DEV AGENCY RPTL 412 114 297,226,799 3,18 18060 MURAN REN: OWNER-MUN U R AGENCY RPTL 412-a 114 297,226,799 3,18 18060 URBAN REN: OWNER-MUN U R AGENCY RPTL 412-a 114 297,226,799 3,18 18060 WIRBAN REN: OWNER-MUN U R AGENCY RPTL 42-a 163 153,055,336 1.64 25110 NONPROF CORP - RELIG CORP OWNER RPTL 420-a 495 245,013,599 2.63 25120 NONPROF CORP - CHAR (CONST PROT) RPTL 420-a 495 245,013,599 2.63 25220 NONPROF CORP - HOSPITAL RPTL 420-a 495 35,487,868 0.38 25220 NONPROF CORP - HOSPITAL RPTL 420-a 495 445,013,599 2.65 25220 NONPROF CORP - HOSPITAL RPTL 420-a 61 47,215,072 0.51 25220 NONPROF CORP - HOSPITAL RPTL 420-a 67 47,515,072 0.51 25220 NONPROF CORP - HOSPITAL RPTL 420-a 67 47,515,072 0.51 25220 NONPROF CO	13240	CO O/S LIMITS - SEWER OR WATER	RPTL 406(3)	1	151,512	0.00
13510 TOWN - CEMETERY LAND RPTL 4486 9 149,898 0.00 13570 TOWN O/S LIMITS - SPECIFIED USES RPTL 406(2) 4 717 0.00 13650 VG - GENERALLY RPTL 406(1) 88 13,562,014 0.15 13730 VG O/S LIMITS - SPECIFIED USES RPTL 406(2) 3 227,791 0.00 13740 VG O/S LIMITS - SEWER OR WATER RPTL 406(3) 25 5,339,059 0.06 13741 VG O/S LIMITS - SEWER OR WATER RPTL 406(3) 2 412,896 0.00 13742 VG O/S LIMITS - SEWER OR WATER RPTL 408(3) 2 2,031,883 0.02 13800 SCHOOL DISTRICT RPTL 408 39 170,069,264 1.82 13850 SOCES RPTL 408 1 5,400,898 0.06 13870 SPEC DIST USED FOR PURPOSE ESTAB RPTL 4108 1 5,400,898 0.06 13890 PUBLIC AUTHORITY - LOCAL RPTL 412 2 2 3,055,116 0.03 14100 USA - GENERALLY RPTL 400(1) 9 8,612,143 0.09 14110 USA - SPECIFIED USES STATE 1.54 9 2,289,898 0.02 17650 FACILITIES DEVELOPMENT CORP MC K UCON L 4413 1 158,955 0.00 18060 MUNICIPAL INDUSTRIAL DEV AGENCY RPTL 412-8 114 297,226,799 3.18 18060 MURSAN REN: OWNER-MUN U R AGENCY RPTL 412-8 114 297,226,799 3.18 18060 MURSAN REN: OWNER-MUN U R AGENCY RPTL 412-8 114 6,045,630 0.06 1600 RES OF CLERCY - RELIG CORP OWNER RPTL 420-8 163 153,055,536 1.64 25110 NONPROF CORP - EBLUCL(CONST PROT) RPTL 420-8 163 153,055,536 1.64 25220 NONPROF CORP - HOSPITAL RPTL 420-8 67 24,541,067 0.52 25220 NONPROF CORP - HOSPITAL RPTL 420-8 67 24,541,067 0.52 25220 NONPROF CORP - HOSPITAL RPTL 420-8 67 24,541,067 0.26 25220 NONPROF CORP - HOSPITAL RPTL 420-8 67 24,541,067 0.26 25220 NONPROF CORP - HOSPITAL RPTL 420-8 67 24,541,067 0.26 25220 NONPROF CORP - HOSPITAL RPTL 420-8 67 24,541,067 0.26 25220 NONPROF CORP - HOSPITAL RPTL 420-8 67 24,541,067 0.26 25220 NONPROF CORP - MORALIMENTAL IMP	13350	CITY - GENERALLY	RPTL 406(1)	1	3,815,349	0.04
13570 TOWN O/S LIMITS - SPECIFIED USES RPTL 408(2)	13500	TOWN - GENERALLY	RPTL 406(1)	319	79,623,057	0.85
13650 VG - GENERALLY RPTL 406(1) 88 13,662,014 0.15 13730 VG O/S LIMITS - SPECIFIED USES RPTL 406(2) 3 227,791 0.00 13740 VG O/S LIMITS - SEWER OR WATER RPTL 406(3) 25 5,339,059 0.06 13741 VG O/S LIMITS - SEWER OR WATER RPTL 406(3) 2 412,896 0.00 13742 VG O/S LIMITS - SEWER OR WATER RPTL 406(3) 2 2,031,883 0.02 13800 SCHOLD DISTRICT RPTL 408 39 170,069,264 1.82 13850 BOCES RPTL 408 1 5,400,888 0.06 13870 SPEC DIST USED FOR PURPOSE ESTAB RPTL 410 61 18,603,162 0.20 13880 PUBLIC AUTHORITY - LOCAL RPTL 412 2 3,055,116 0.03 14110 USA - SPECIFIED USES STATE L 54 9 2,289,898 0.02 17650 FACILITIES DEVLOPMENT CORP MC K UCON L 4413 1 18,895 0.00 18020 MUNICIPAL INDUSTRIAL DEV	13510	TOWN - CEMETERY LAND	RPTL 446	9	149,898	0.00
13730 VG O/S LIMITS - SPECIFIED USES RPTL 406(2) 3 227,791 0.00 13740 VG O/S LIMITS - SEWER OR WATER RPTL 406(3) 25 5,339,059 0.06 13741 VG O/S LIMITS - SEWER OR WATER RPTL 406(3) 2 412,896 0.00 13742 VG O/S LIMITS - SEWER OR WATER RPTL 406(3) 2 2,031,883 0.02 13800 SCHOOL DISTRICT RPTL 408 39 170,069,264 1.82 13850 BOCES RPTL 408 1 5,400,898 0.06 13870 SPEC DIST USED FOR PURPOSE ESTAB RPTL 410 61 18,603,162 0.20 13880 PUBLIC AUTHORITY - LOCAL RPTL 412 2 3,055,116 0.03 14110 USA - GENERALLY RPTL 400(1) 9 8,612,143 0.09 14110 USA - SPECIFIED USES STATE L 54 9 2,289,898 0.02 17650 FACILITIES DEVELOPMENT CORP MC K UCON L 4413 1 158,955 0.00 18020 MUNICIPAL INDUSTRIAL DE	13570	TOWN O/S LIMITS - SPECIFIED USES	RPTL 406(2)	4 ,	717	0.00
13740 VG O/S LIMITS - SEWER OR WATER RPTL 406(3) 25 5,339,059 0.06 13741 VG O/S LIMITS - SEWER OR WATER RPTL 406(3) 2 412,896 0.00 13742 VG O/S LIMITS - SEWER OR WATER RPTL 406(3) 2 2,031,883 0.02 13800 SCHOOL DISTRICT RPTL 408 39 170,069,264 1.82 13850 BOCES RPTL 408 1 5,400,898 0.06 13870 SPEC DIST USED FOR PURPOSE ESTAB RPTL 410 61 18,603,162 0.20 13890 PUBLIC AUTHORITY - LOCAL RPTL 412 2 3,055,116 0.03 14110 USA - GENERALLY RPTL 400(1) 9 8,612,143 0.09 14110 USA - SPECIFIED USES STATE L 54 9 2,289,898 0.02 17650 FACILITIES DEVELOPMENT CORP MC K UCON L 4413 1 158,955 0.00 18020 MUNICIPAL INDUSTRIAL DEV AGENCY RPTL 412-a 114 297,226,799 3,18 18060 URBAN REN: COWNER	13650	VG - GENERALLY	RPTL 406(1)	88	13,562,014	0.15
13741 VG O/S LIMITS - SEWER OR WATER RPTL 406(3) 2 412.996 0.00 13742 VG O/S LIMITS - SEWER OR WATER RPTL 406(3) 2 2,031,883 0.02 13800 SCHOOL DISTRICT RPTL 408 39 170,069.264 1.82 13850 BOCES RPTL 408 1 1 5,400,898 0.06 13870 SPEC DIST USED FOR PURPOSE ESTAB RPTL 410 61 18,603,162 0.20 13890 PUBLIC AUTHORITY - LOCAL RPTL 412 2 2 3,055,116 0.03 14100 USA - GENERALLY RPTL 400(1) 9 8,612,143 0.09 14110 USA - SPECIFIED USES STATE L 54 9 2.289,898 0.02 17650 FACILITIES DEVELOPMENT CORP MC K UCON L 4413 1 158,955 0.00 18020 MUNICIPAL INDUSTRIAL DEV AGENCY RPTL 412-a 114 297,226,799 3.18 18060 URBAN REN: OWNER-MUN U R AGENCY GEN MUNY 555 & 560 1 30,984 0.00 18080 MUN HSNG AUTH-FEDERALMUN AIDED PUB HSNG L 52(3)&(5) 4 6,045,630 0.06 18080 RES OF CLERGY - RELIG CORP OWNER RPTL 420-a 163 153,055,536 1.64 2510 NONPROF CORP - RELIG(CONST PROT) RPTL 420-a 163 153,055,536 1.64 2520 NONPROF CORP - HORSPITAL RPTL 420-a 4 47,215,072 0.51 2520 NONPROF CORP - CHAR (CONST PROT) RPTL 420-a 4 47,215,072 0.51 2520 NONPROF CORP - HORSPITAL RPTL 420-a 6 84,673 0.00 25230 NONPROF CORP - MORAL/MENTAL IMP RPTL 420-a 6 6 84,673 0.00 25230 NONPROF CORP - MORAL/MENTAL IMP RPTL 420-a 6 7 24,541,067 0.26	13730	VG O/S LIMITS - SPECIFIED USES	RPTL 406(2)	3	227,791	0.00
13742 VG O/S LIMITS - SEWER OR WATER RPTL 406(3) 2 2,031,883 0.02 13800 SCHOOL DISTRICT RPTL 408 39 170,069,264 1.82 13850 BOCES RPTL 408 1 5,400,898 0.06 13870 SPEC DIST USED FOR PURPOSE ESTAB RPTL 410 61 18,603,162 0.20 13890 PUBLIC AUTHORITY - LOCAL RPTL 412 2 2 3,055,116 0.03 14100 USA - GENERALLY RPTL 400(1) 9 8,612,143 0.09 14110 USA - SPECIFIED USES STATE L 54 9 2,289,898 0.02 17650 FACILITIES DEVELOPMENT CORP MC K UCON L 4413 1 158,955 0.00 18020 MUNICIPAL INDUSTRIAL DEV AGENCY RPTL 412-a 114 297,226,799 3.18 18060 URBAN REN: OWNER-MUN U R AGENCY GEN MUNY 555 & 560 1 3 30,984 0.00 18080 MUN HSNG AUTH-FEDERAL/MUN AIDED PUB HSNG L 52(3)&(5) 4 6,045,630 0.06 18080 MUN HSNG AUTH-FEDERAL/MUN AIDED PUB HSNG L 52(3)&(5) 4 6,045,630 0.06 12610 RES OF CLERGY - RELIG CORP OWNER RPTL 420-a 495 245,013,599 2.63 126120 NONPROF CORP - EDUCL(CONST PROT) RPTL 420-a 163 153,055,536 1.64 126120 NONPROF CORP - HOSPITAL RPTL 420-a 4 495 3245,013,599 2.63 18090 NONPROF CORP - CHAR (CONST PROT) RPTL 420-a 51 35,487,868 0.38 12610 NONPROF CORP - HOSPITAL RPTL 420-a 4 4 47,215,072 0.51 18090 NONPROF CORP - HOSPITAL RPTL 420-a 4 4 47,215,072 0.51 18090 NONPROF CORP - HOSPITAL RPTL 420-a 4 4 47,215,072 0.51 18090 NONPROF CORP - MORAL/MENTAL IMP RPTL 420-a 6 6 84,673 0.00 18090 NONPROF CORP - MORAL/MENTAL IMP RPTL 420-a 6 6 84,673 0.00 18090 NONPROF CORP - MORAL/MENTAL IMP RPTL 420-a 6 6 84,673 0.00	13740	VG O/S LIMITS - SEWER OR WATER	RPTL 406(3)	25	5,339,059	0.06
13800 SCHOOL DISTRICT RPTL 408 39 170,069,264 1,82 13850 BOCES RPTL 408 1 5,400,898 0,06 13870 SPEC DIST USED FOR PURPOSE ESTAB RPTL 410 61 18,603,162 0,20 13890 PUBLIC AUTHORITY - LOCAL RPTL 412 2 3,055,116 0,03 14100 USA - GENERALLY RPTL 400(1) 9 8,612,143 0,09 14110 USA - SPECIFIED USES STATE L 54 9 2,289,898 0,02 17650 FACILITIES DEVELOPMENT CORP MC K UCON L 4413 1 155,955 0,00 18020 MUNICIPAL INDUSTRIAL DEV AGENCY RPTL 412-a 114 297,226,799 3,18 18060 URBAN REN: OWNER-MUN U R AGENCY GEN MUNY 555 & 560 1 30,984 0,00 18080 MUN HSNG AUTH-FEDERAL/MUN AIDED PUB HSNG L 52(3)&(5) 4 6,045,630 0.06 25110 NONPROF CORP - RELIG CONST PROT) RPTL 420-a 495 245,013,599 2,63 25120	13741	VG O/S LIMITS - SEWER OR WATER	RPTL 406(3)	2	412,896	0.00
13850 BOCES RPTL 408 1 5,400,898 0.06 13870 SPEC DIST USED FOR PURPOSE ESTAB RPTL 410 61 18,603,162 0.20 13890 PUBLIC AUTHORITY - LOCAL RPTL 412 2 3,055,116 0.03 14100 USA - GENERALLY RPTL 400(1) 9 8,612,143 0.09 14110 USA - SPECIFIED USES STATE L 54 9 2,289,898 0.02 17650 FACILITIES DEVELOPMENT CORP MC K UCON L 4413 1 158,955 0.00 18020 MUNICIPAL INDUSTRIAL DEV AGENCY RPTL 412-a 114 297,226,799 3.18 18060 URBAN REN: OWNER-MUN U R AGENCY GEN MUNY 555 & 560 1 30,984 0.00 18080 MUN HSNG AUTH-FEDERAL/MUN AIDED PUB HSNG L 52(3)&(5) 4 6,045,630 0.06 21600 RES OF CLERGY - RELIG CORP OWNER RPTL 462 18 2,606,625 0.03 25110 NONPROF CORP - RELIG(CONST PROT) RPTL 420-a 495 245,013,599 2,63 25120 NONPROF CORP - EDUCL(CONST PROT) RPTL 420-a 163 153,055,536 1.64 25130 NONPROF CORP - HOSPITAL RPTL 420-a 4 47,215,072 0.51 25220 NONPROF CORP - HOSPITAL RPTL 420-a 4 47,215,072 0.51 25220 NONPROF CORP - HOSPITAL RPTL 420-a 4 47,215,072 0.51 25230 NONPROF CORP - MORAL/MENTAL IMP RPTL 420-a 6 84,673 0.00 25230 NONPROF CORP - MORAL/MENTAL IMP RPTL 420-a 6 84,673 0.00 25230 NONPROF CORP - MORAL/MENTAL IMP RPTL 420-a 6 6 84,673 0.00 25230 NONPROF CORP - MORAL/MENTAL IMP RPTL 420-a 6 6 84,673 0.00 25230 NONPROF CORP - MORAL/MENTAL IMP RPTL 420-a 6 6 84,673 0.00 25230 NONPROF CORP - MORAL/MENTAL IMP RPTL 420-a 6 6 84,673 0.00 25230 NONPROF CORP - MORAL/MENTAL IMP RPTL 420-a 6 6 64,541,667 0.26 25230 NONPROF CORP - MORAL/MENTAL IMP RPTL 420-a 6 6 64,673 0.00 25230 NONPROF CORP - MORAL/MENTAL IMP RPTL 420-a 6 6 64,673 0.00 25230 NONPROF CORP - MORAL/MENTAL IMP RPTL 420-a 6 6 64,673 0.00 25230 NONPROF CORP - MORAL/MENTAL IMP RPTL 420-a 6 6 64,673 0.00 25230 NON	13742	VG O/S LIMITS - SEWER OR WATER	RPTL 406(3)	2	2,031,883	0.02
13870 SPEC DIST USED FOR PURPOSE ESTAB RPTL 410 61 18,603,162 0.20 13890 PUBLIC AUTHORITY - LOCAL RPTL 412 2 3,055,116 0.03 14100 USA - GENERALLY RPTL 400(1) 9 8,612,143 0.09 14110 USA - SPECIFIED USES STATE L 54 9 2,289,898 0.02 17660 FACILITIES DEVELOPMENT CORP MC K UCON L 4413 1 158,955 0.00 18020 MUNICIPAL INDUSTRIAL DEV AGENCY RPTL 412-a 114 297,226,799 3.18 18060 URBAN REN: OWNER-MUN U R AGENCY GEN MUNY 555 & 560 1 30,984 0.00 18080 MUN HSNG AUTH-FEDERAL/MUN AIDED PUB HSNG L 52(3)&(5) 4 6,045,630 0.06 21600 RES OF CLERGY - RELIG CORP OWNER RPTL 462 18 2,606,625 0.03 25110 NONPROF CORP - RELIG(CONST PROT) RPTL 420-a 495 245,013,599 2.63 25120 NONPROF CORP - EDUCL(CONST PROT) RPTL 420-a 163 153,055,536 1.64 25130 NONPROF CORP - CHAR (CONST PROT) RPTL 420-a 4 47,215,072 0.51 25220 NONPROF CORP - HOSPITAL RPTL 420-a 4 47,215,072 0.51 25230 NONPROF CORP - MORAL/MENTAL IMP RPTL 420-a 67 24,541,067 0.26	13800	SCHOOL DISTRICT	RPTL 408	39	170,069,264	1.82
13890 PUBLIC AUTHORITY - LOCAL RPTL 412 2 3,055,116 0.03 14100 USA - GENERALLY RPTL 400(1) 9 8,612,143 0.09 14110 USA - SPECIFIED USES STATE L 54 9 2,289,898 0.02 17650 FACILITIES DEVELOPMENT CORP MC K UCON L 4413 1 158,955 0.00 18020 MUNICIPAL INDUSTRIAL DEV AGENCY RPTL 412-a 114 297,226,799 3.18 18060 URBAN REN: OWNER-MUN U R AGENCY GEN MUNY 555 & 560 1 30,984 0.00 18080 MUN HSNG AUTH-FEDERAL/MUN AIDED PUB HSNG L 52(3)&(5) 4 6,045,630 0.06 21600 RES OF CLERGY - RELIG CORP OWNER RPTL 462 18 2,606,625 0.03 25110 NONPROF CORP - RELIG(CONST PROT) RPTL 420-a 495 245,013,599 2.63 25120 NONPROF CORP - EDUCL(CONST PROT) RPTL 420-a 163 153,055,536 1.64 25130 NONPROF CORP - CHAR (CONST PROT) RPTL 420-a 51 35,487,868 0.38 25210 NONPROF CORP - HOSPITAL RPTL 420-a 4 47,215,072 0.51 25220 NONPROF CORP - MORAL/MENTAL IMP RPTL 420-a 67 24,541,067 0.26 26233 NONPROF CORP - MORAL/MENTAL IMP RPTL 420-a 67 24,541,067 0.26 26230 NONPROF CORP - MORAL/MENTAL IMP RPTL 420-a 67 24,541,067 0.26 26230 NONPROF CORP - MORAL/MENTAL IMP RPTL 420-a 67 24,541,067 0.26 2630 NONPROF CORP - MORAL/MENTAL IMP RPTL 420-a 67 24,541,067 0.26 2630 NONPROF CORP - MORAL/MENTAL IMP RPTL 420-a 67 24,541,067 0.26 2630 NONPROF CORP - MORAL/MENTAL IMP RPTL 420-a 67 24,541,067 0.26 2630 NONPROF CORP - MORAL/MENTAL IMP RPTL 420-a 67 24,541,067 0.26 2630 NONPROF CORP - MORAL/MENTAL IMP RPTL 420-a 67 24,541,067 0.26 2630 NONPROF CORP - MORAL/MENTAL IMP RPTL 420-a 67 24,541,067 0.26 2630 NONPROF CORP - MORAL/MENTAL IMP RPTL 420-a 67 24,541,067 0.26 2630 NONPROF CORP - MORAL/MENTAL IMP RPTL 420-a 67 24,541,067 0.26 2630 NONPROF CORP - MORAL/MENTAL IMP RPTL 420-a 67 24,541,067 0.26 2630 NONPROF CORP - MORAL/MENTAL IM	13850	BOCES	RPTL 408	1	5,400,898	0.06
14100 USA - GENERALLY RPTL 400(1) 9 8,612,143 0.09 14110 USA - SPECIFIED USES STATE L 54 9 2,289,898 0.02 17650 FACILITIES DEVELOPMENT CORP MC K UCON L 4413 1 158,955 0.00 18020 MUNICIPAL INDUSTRIAL DEV AGENCY RPTL 412-a 114 297,226,799 3.18 18060 URBAN REN: OWNER-MUN U R AGENCY GEN MUNY 555 & 560 1 30,984 0.00 18080 MUN HSNG AUTH-FEDERAL/MUN AIDED PUB HSNG L 52(3)&(5) 4 6,045,630 0.06 21600 RES OF CLERGY - RELIG CORP OWNER RPTL 462 18 2,606,625 0.03 25110 NONPROF CORP - RELIG(CONST PROT) RPTL 420-a 495 245,013,599 2.63 25120 NONPROF CORP - EDUCL(CONST PROT) RPTL 420-a 163 153,055,536 1.64 25130 NONPROF CORP - HOSPITAL RPTL 420-a 4 47,215,072 0.51 25220 NONPROF CORP - MORAL/MENTAL IMP RPTL 420-a 6 84,673 0.00 25230 NONPROF CORP - MORAL/MENTAL IMP RPTL 420-a 67<	13870	SPEC DIST USED FOR PURPOSE ESTAB	RPTL 410	61	18,603,162	0.20
14110 USA - SPECIFIED USES STATE L 54 9 2,289,898 0.02 17650 FACILITIES DEVELOPMENT CORP MC K UCON L 4413 1 1 158,955 0.00 18020 MUNICIPAL INDUSTRIAL DEV AGENCY RPTL 412-a 114 297,226,799 3.18 18060 URBAN REN: OWNER-MUN U R AGENCY GEN MUNY 555 & 560 1 30,984 0.00 18080 MUN HSNG AUTH-FEDERAL/MUN AIDED PUB HSNG L 52(3)&(5) 4 6,045,630 0.06 21600 RES OF CLERGY - RELIG CORP OWNER RPTL 462 18 2,606,625 0.03 25110 NONPROF CORP - RELIG(CONST PROT) RPTL 420-a 495 245,013,599 2.63 25120 NONPROF CORP - EDUCL(CONST PROT) RPTL 420-a 163 153,055,536 1.64 25130 NONPROF CORP - CHAR (CONST PROT) RPTL 420-a 51 35,487,868 0.38 25210 NONPROF CORP - HOSPITAL RPTL 420-a 4 47,215,072 0.51 25220 NONPROF CORP - HOSPITAL RPTL 420-a 67 24,541,067 0.26	13890	PUBLIC AUTHORITY - LOCAL	RPTL 412	2	3,055,116	0.03
17650 FACILITIES DEVELOPMENT CORP MC K UCON L 4413 1 158,955 0.00 18020 MUNICIPAL INDUSTRIAL DEV AGENCY RPTL 412-a 114 297,226,799 3.18 18060 URBAN REN: OWNER-MUN U R AGENCY GEN MUNY 555 & 560 1 30,984 0.00 18080 MUN HSNG AUTH-FEDERAL/MUN AIDED PUB HSNG L 52(3)&(5) 4 6,045,630 0.06 21600 RES OF CLERGY - RELIG CORP OWNER RPTL 462 18 2,606,625 0.03 25110 NONPROF CORP - RELIG(CONST PROT) RPTL 420-a 495 245,013,599 2.63 25120 NONPROF CORP - EDUCL(CONST PROT) RPTL 420-a 163 153,055,536 1.64 25130 NONPROF CORP - CHAR (CONST PROT) RPTL 420-a 51 35,487,868 0.38 25210 NONPROF CORP - HOSPITAL RPTL 420-a 4 47,215,072 0.51 25220 NONPROF CORP - CEMETERY RPTL 420-a 67 24,541,067 0.26	14100	USA - GENERALLY	RPTL 400(1)	9	8,612,143	0.09
18020 MUNICIPAL INDUSTRIAL DEV AGENCY RPTL 412-a 114 297,226,799 3.18 18060 URBAN REN: OWNER-MUN U R AGENCY GEN MUNY 555 & 560 1 30,984 0.00 18080 MUN HSNG AUTH-FEDERAL/MUN AIDED PUB HSNG L 52(3)&(5) 4 6,045,630 0.06 21600 RES OF CLERGY - RELIG CORP OWNER RPTL 462 18 2,606,625 0.03 25110 NONPROF CORP - RELIG(CONST PROT) RPTL 420-a 495 245,013,599 2.63 25120 NONPROF CORP - EDUCL(CONST PROT) RPTL 420-a 163 153,055,536 1.64 25130 NONPROF CORP - CHAR (CONST PROT) RPTL 420-a 51 35,487,868 0.38 25210 NONPROF CORP - HOSPITAL RPTL 420-a 4 47,215,072 0.51 25220 NONPROF CORP-CEMETERY RPTL 420(1)(a) 6 84,673 0.00 25230 NONPROF CORP - MORAL/MENTAL IMP RPTL 420-a 67 24,541,067 0.26	14110	USA - SPECIFIED USES	STATE L 54	9	2,289,898	0.02
18060 URBAN REN: OWNER-MUN U R AGENCY GEN MUNY 555 & 560 1 30,984 0.00 18080 MUN HSNG AUTH-FEDERAL/MUN AIDED PUB HSNG L 52(3)&(5) 4 6,045,630 0.06 21600 RES OF CLERGY - RELIG CORP OWNER RPTL 462 18 2,606,625 0.03 25110 NONPROF CORP - RELIG(CONST PROT) RPTL 420-a 495 245,013,599 2.63 25120 NONPROF CORP - EDUCL(CONST PROT) RPTL 420-a 163 153,055,536 1.64 25130 NONPROF CORP - CHAR (CONST PROT) RPTL 420-a 51 35,487,868 0.38 25210 NONPROF CORP - HOSPITAL RPTL 420-a 4 47,215,072 0.51 25220 NONPROF CORP-CEMETERY RPTL 420(1)(a) 6 84,673 0.00 25230 NONPROF CORP - MORAL/MENTAL IMP RPTL 420-a 67 24,541,067 0.26	17650	FACILITIES DEVELOPMENT CORP	MC K UCON L 4413	1	158,955	0.00
18080 MUN HSNG AUTH-FEDERAL/MUN AIDED PUB HSNG L 52(3)&(5) 4 6,045,630 0.06 21600 RES OF CLERGY - RELIG CORP OWNER RPTL 462 18 2,606,625 0.03 25110 NONPROF CORP - RELIG(CONST PROT) RPTL 420-a 495 245,013,599 2.63 25120 NONPROF CORP - EDUCL(CONST PROT) RPTL 420-a 163 153,055,536 1.64 25130 NONPROF CORP - CHAR (CONST PROT) RPTL 420-a 51 35,487,868 0.38 25210 NONPROF CORP - HOSPITAL RPTL 420-a 4 47,215,072 0.51 25220 NONPROF CORP-CEMETERY RPTL 420(1)(a) 6 84,673 0.00 25230 NONPROF CORP - MORAL/MENTAL IMP RPTL 420-a 67 24,541,067 0.26	18020	MUNICIPAL INDUSTRIAL DEV AGENCY	RPTL 412-a	114	297,226,799	3.18
21600 RES OF CLERGY - RELIG CORP OWNER RPTL 462 18 2,606,625 0.03 25110 NONPROF CORP - RELIG(CONST PROT) RPTL 420-a 495 245,013,599 2.63 25120 NONPROF CORP - EDUCL(CONST PROT) RPTL 420-a 163 153,055,536 1.64 25130 NONPROF CORP - CHAR (CONST PROT) RPTL 420-a 51 35,487,868 0.38 25210 NONPROF CORP - HOSPITAL RPTL 420-a 4 47,215,072 0.51 25220 NONPROF CORP-CEMETERY RPTL 420(1)(a) 6 84,673 0.00 25230 NONPROF CORP - MORAL/MENTAL IMP RPTL 420-a 67 24,541,067 0.26	18060	URBAN REN: OWNER-MUN U R AGENCY	GEN MUNY 555 & 560	1	30,984	0.00
25110 NONPROF CORP - RELIG(CONST PROT) RPTL 420-a 495 245,013,599 2.63 25120 NONPROF CORP - EDUCL(CONST PROT) RPTL 420-a 163 153,055,536 1.64 25130 NONPROF CORP - CHAR (CONST PROT) RPTL 420-a 51 35,487,868 0.38 25210 NONPROF CORP - HOSPITAL RPTL 420-a 4 47,215,072 0.51 25220 NONPROF CORP-CEMETERY RPTL 420(1)(a) 6 84,673 0.00 25230 NONPROF CORP - MORAL/MENTAL IMP RPTL 420-a 67 24,541,067 0.26	18080	MUN HSNG AUTH-FEDERAL/MUN AIDED	PUB HSNG L 52(3)&(5)	4	6,045,630	0.06
25120 NONPROF CORP - EDUCL(CONST PROT) RPTL 420-a 163 153,055,536 1.64 25130 NONPROF CORP - CHAR (CONST PROT) RPTL 420-a 51 35,487,868 0.38 25210 NONPROF CORP - HOSPITAL RPTL 420-a 4 47,215,072 0.51 25220 NONPROF CORP-CEMETERY RPTL 420(1)(a) 6 84,673 0.00 25230 NONPROF CORP - MORAL/MENTAL IMP RPTL 420-a 67 24,541,067 0.26	21600	RES OF CLERGY - RELIG CORP OWNER	RPTL 462	18	2,606,625	0.03
25130 NONPROF CORP - CHAR (CONST PROT) RPTL 420-a 51 35,487,868 0.38 25210 NONPROF CORP - HOSPITAL RPTL 420-a 4 47,215,072 0.51 25220 NONPROF CORP-CEMETERY RPTL 420(1)(a) 6 84,673 0.00 25230 NONPROF CORP - MORAL/MENTAL IMP RPTL 420-a 67 24,541,067 0.26	25110	NONPROF CORP - RELIG(CONST PROT)	RPTL 420-a	495	245,013,599	2.63
25210 NONPROF CORP - HOSPITAL RPTL 420-a 4 47,215,072 0.51 25220 NONPROF CORP-CEMETERY RPTL 420(1)(a) 6 84,673 0.00 25230 NONPROF CORP - MORAL/MENTAL IMP RPTL 420-a 67 24,541,067 0.26	25120	NONPROF CORP - EDUCL(CONST PROT)	RPTL 420-a	163	153,055,536	1.64
25220 NONPROF CORP-CEMETERY RPTL 420(1)(a) 6 84,673 0.00 25230 NONPROF CORP - MORAL/MENTAL IMP RPTL 420-a 67 24,541,067 0.26	25130	NONPROF CORP - CHAR (CONST PROT)	RPTL 420-a	51	35,487,868	0.38
25230 NONPROF CORP - MORAL/MENTAL IMP RPTL 420-a 67 24,541,067 0.26	25210	NONPROF CORP - HOSPITAL	RPTL 420-a	4	47,215,072	0.51
5.25	25220	NONPROF CORP-CEMETERY	RPTL 420(1)(a)	6	84,673	0.00
25300 NONPROF CORP - SPECIFIED USES RPTL 420-b 52 19,485,546 0.21	25230	NONPROF CORP - MORAL/MENTAL IMP	RPTL 420-a	67	24,541,067	0.26
	25300	NONPROF CORP - SPECIFIED USES	RPTL 420-b	52	19,485,546	0.21

Assessor's Report - 2013 - Current Year File S495 Exemption Impact Report County Summary

RPS221/V04/L001
Date/Time - 9/20/2013 16:05:25
Total Assessed Value 6,204,406,535

Equalized Total Assessed Value

9,333,448,336

Exemption Code	Exemption Name	Statutory Authority	Number of Exemptions	Total Equalized Value of Exemptions	Percent of Value Exempted
25600	NONPROFIT HEALTH MAINTENANCE ORG	RPTL 486-a	2	539,672	0.01
26050	AGRICULTURAL SOCIETY	RPTL 450	1	352,564	0.00
26100	VETERANS ORGANIZATION	RPTL 452	9	870,718	0.01
26250	HISTORICAL SOCIETY	RPTL 444	1	85,250	0.00
26400	INC VOLUNTEER FIRE CO OR DEPT	RPTL 464(2)	21	6,136,147	0.07
26600	CORP/ASSN DEV GOOD SPORTSMANSHIP	RPTL 476	2	472,210	0.01
27350	PRIVATELY OWNED CEMETERY LAND	RPTL 446	187	3,849,931	0.04
28100	NOT-FOR-PROFIT HOUSING CO	RPTL 422	1	3,975,814	0.04
28120	NOT-FOR-PROFIT HOUSING CO	RPTL 422	1	589,070	0.01
29700	PROP WITHDRAWN FROM FORECLOSURE	RPTL 1138	9	458,781	0.00
32252	NYS OWNED REFORESTATION LAND	RPTL 534	7	981,448	0.01
32301	NYS LAND TAXABLE FOR SCHOOL ONLY	RPTL 536	13	1,559,858	0.02
33200	TAX SALE - COUNTY OWNED	RPTL 406(5)	4	252,111	0.00
33201	TAX SALE - COUNTY OWNED	RPTL 406(5)	278	16,299,471	0.17
41101	VETS EX BASED ON ELIGIBLE FUNDS	RPTL 458(1)	141	3,202,593	0.03
41121	ALT VET EX-WAR PERIOD-NON-COMBAT	RPTL 458-a	1,469	27,382,316	0.29
41122	ALT VET EX-WAR PERIOD-NON-COMBAT	RPTL 458-a	23	576,854	0.01
41131	ALT VET EX-WAR PERIOD-COMBAT	RPTL 458-a	1,250	37,616,480	0.40
41132	ALT VET EX-WAR PERIOD-COMBAT	RPTL 458-a	19	765,811	0.01
41141	ALT VET EX-WAR PERIOD-DISABILITY	RPTL 458-a	414	12,174,676	0.13
41142	ALT VET EX-WAR PERIOD-DISABILITY	RPTL 458-a	4	64,311	0.00
41161	COLD WAR VETERANS (15%)	RPTL 458-b	217	2,429,216	0.03
41162	COLD WAR VETERANS (15%)	RPTL 458-b	83	914,387	0.01
41171	COLD WAR VETERANS (DISABLED)	RPTL 458-b	20	299,628	0.00
41172	COLD WAR VETERANS (DISABLED)	RPTL 458-b	2	34,963	0.00
41300	PARAPLEGIC VETS	RPTL 458(3)	1	196,047	0.00
41400	CLERGY	RPTL 460	20	43,322	0.00
41690	VOLUNTEER FIREFIGHTERS AND AMBULANCE	RPTL 466-c,d,e,f,g,h&i	227	664,606	0.01
41691	VOLUNTEER FIREFIGHTERS AND AMBULANCE	RPTL 466-c,d,e,f,g,h&i	72	197,334	0.00
41692	VOLUNTEER FIREFIGHTERS AND AMBULANCE	RPTL 466-c,d,e,f,g,h&i	9	25,599	0.00
41700	AGRICULTURAL BUILDING	RPTL 483	90	5,710,020	0.06
41720	AGRICULTURAL DISTRICT	AG-MKTS L 305	958	43,766,865	0.47
41730	AGRIC LAND-INDIV NOT IN AG DIST	AG MKTS L 306	36	1,275,469	0.01

Assessor's Report - 2013 - Current Year File S495 Exemption Impact Report County Summary

RPS221/V04/L001
Date/Time - 9/20/2013 16:05:25
Total Assessed Value 6,204,406,535

Equalized Total Assessed Value

9,333,448,336

Exemption Code	Exemption Name	Statutory Authority	Number of Exemptions	Total Equalized Value of Exemptions	Percent of Value Exempted
41800	PERSONS AGE 65 OR OVER	RPTL 467	854	36,527,129	0.39
41801	PERSONS AGE 65 OR OVER	RPTL 467	28	1,272,437	0.01
41805	PERSONS AGE 65 OR OVER	RPTL 467	5	335,107	0.00
42100	SILOS, MANURE STORAGE TANKS,	RPTL 483-a	50	611,367	0.01
42120	TEMPORARY GREENHOUSES	RPTL 483-c	9	295,750	0.00
44210	HOME IMPROVEMENTS	RPTL 421-f	84	1,543,026	0.02
44211	HOME IMPROVEMENTS	RPTL 421-f	75	2,032,629	0.02
46450	INC ASSN OF VOLUNTEER FIREMEN	RPTL 464(1)	1	6,637	0.00
47450	FOREST/REF LAND - FISHER ACT	RPTL 480	26	1,970,791	0.02
47460	FOREST LAND CERTD AFTER 8/74	RPTL 480-a	811	78,496,634	0.84
47610	BUSINESS INVESTMENT PROPERTY POST 8/5	RPTL 485-b	99	5,566,749	0.06
47611	BUSINESS INVESTMENT PROPERTY POST 8/5	RPTL 485-b	5	135,565	0.00
48100	URB DEV ACTION AREA PROJECT	GEN MUNY L 696	1	3,513,122	0.04
48650	LTD PROF HOUSING CO	P H FI L 33,556,654-a	1	6,798,686	0.07
48670	REDEVELOPMENT HOUSING CO	P H FI L 125 & 127	3	4,638,639	0.05
49500	SOLAR OR WIND ENERGY SYSTEM	RPTL 487	25	737,719	0.01
50000	SYSTEM CODE	STATUTORY AUTH NOT DEFINED	10	353,611	0.00
50001	SYSTEM CODE	STATUTORY AUTH NOT DEFINED	13	14,510	0.00
50005	SYSTEM CODE	STATUTORY AUTH NOT DEFINED	4	14,374	0.00
Total Exempt System Exem	ions Exclusive of options:		0.400	4 000 400 000	
Total System	Evenntions:		9,496	1,856,407,977	19.89
Totals:	Exemptions.		27	382,495	0.00
i Otais.			9,523	1,856,790,472	19.89

Values have been equalized using the Uniform Percentage of Value. The Exempt amounts do not take into consideration, payments in lieu of taxes or other payments for municipal services.

Amount, if any, attributable to payments in lieu of taxes:

\$4,103,452.79

NYS - Real Property System County of Sullivan Town of Bethel SWIS Code - 482000

Assessor's Report - 2013 - Current Year File S495 Exemption Impact Report County Detail Report

RPS221/V04/L001
Date/Time - 9/20/2013 16:05:25
Total Assessed Value 541,407,720
Uniform Percentage 69.00

Equalized Total Assessed Value 784,648,870

Exemption Code	Exemption Name	Statutory Authority	Number of Exemptions	Total Equalized Value of Exemptions	Percent of Value Exempted
10100	SPEC DIST USED FOR PURPOSE EST	RPTL 410	4	1,487,681	0.19
12100	NYS - GENERALLY	RPTL 404(1)	1	209,130	0.03
13100	CO - GENERALLY	RPTL 406(1)	13	5,526,667	0.70
13500	TOWN - GENERALLY	RPTL 406(1)	96	4,462,029	0.57
13740	VG O/S LIMITS - SEWER OR WATER	RPTL 406(3)	2	23,623	0.00
13800	SCHOOL DISTRICT	RPTL 408	1	2,130,290	0.27
13870	SPEC DIST USED FOR PURPOSE EST	RPTL 410	1	281,449	0.04
18020	MUNICIPAL INDUSTRIAL DEV AGENC	RPTL 412-a	24	38,011,532	4.84
25110	NONPROF CORP - RELIG(CONST PRO	RPTL 420-a	61	24,645,178	3.14
25120	NONPROF CORP - EDUCL(CONST PRO	RPTL 420-a	7	8,107,623	1.03
25130	NONPROF CORP - CHAR (CONST PRO	RPTL 420-a	6	8,397,884	1.07
25230	NONPROF CORP - MORAL/MENTAL IM	RPTL 420-a	5	1,396,087	0.18
25300	NONPROF CORP - SPECIFIED USES	RPTL 420-b	5	857,826	0.11
27350	PRIVATELY OWNED CEMETERY LAND	RPTL 446	13	203,333	0.03
33201	TAX SALE - COUNTY OWNED	RPTL 406(5)	55	1,785,797	0.23
41101	VETS EX BASED ON ELIGIBLE FUND	RPTL 458(1)	16	48,551	0.01
41121	ALT VET EX-WAR PERIOD-NON-COMB	RPTL 458-a	115	2,110,343	0.27
41131	ALT VET EX-WAR PERIOD-COMBAT	RPTL 458-a	90	2,508,125	0.32
41141	ALT VET EX-WAR PERIOD-DISABILI	RPTL 458-a	30	989,219	0.13
41161	COLD WAR VETERANS (15%)	RPTL 458-b	25	261,913	0.03
41171	COLD WAR VETERANS (DISABLED)	RPTL 458-b	3	26,312	0.00
41400	CLERGY	RPTL 460	3	6,522	0.00
41691	VOLUNTEER FIREFIGHTERS AND AMB	RPTL 466-c,d,e,f,g,h&i	3	8,087	0.00
41700	AGRICULTURAL BUILDING	RPTL 483	28	2,595,942	0.33
41720	AGRICULTURAL DISTRICT	AG-MKTS L 305	158	6,182,461	0.79
41730	AGRIC LAND-INDIV NOT IN AG DIS	AG MKTS L 306	2	208,530	0.03
41800	PERSONS AGE 65 OR OVER	RPTL 467	82	3,579,874	0.46
42100	SILOS, MANURE STORAGE TANKS,	RPTL 483-a	10	231,046	0.03
42120	TEMPORARY GREENHOUSES	RPTL 483-c	6	168,696	0.02
44211	HOME IMPROVEMENTS	RPTL 421-f	44	1,329,543	0.17

NYS - Real Property System County of Sullivan Town of Bethel SWIS Code - 482000

Amount, if any, attributable to payments in lieu of taxes:

Assessor's Report - 2013 - Current Year File S495 Exemption Impact Report County Detail Report

RPS221/V04/L001
Date/Time - 9/20/2013 16:05:25
Total Assessed Value 541,407,720
Uniform Percentage 69.00

Equalized Total Assessed Value 784,648,870

Exemption Code	Exemption Name	Statutory Authority	Number of Exemptions	Total Equalized Value of Exemptions	Percent of Valu Exempted
47460	FOREST LAND CERTD AFTER 8/74	RPTL 480-a	66	7,565,214	0.9
47610	BUSINESS INVESTMENT PROPERTY P	RPTL 485-b	26	1,796,649	0.2
50001	SYSTEM CODE	STATUTORY AUTH NOT DEFINED	2	0	0.0
50005	SYSTEM CODE	STATUTORY AUTH NOT DEFINED	1	0	0.0
System Exem	•		1,001	127,143,158	16.2
Total System	Exemptions:		3	0	0.0
Totals:	·		1,004	127,143,158	16.2
	Description of the Huife was Descriptions of	Value. The Evenut engunts do not take i	nto consideration, nav	ments in lieu of taxes or other paymen	

NYS - Real Property System County of Sullivan Town of Callicoon - 4822 Village of Jeffersonville SWIS Code - 482201

Amount, if any, attributable to payments in lieu of taxes:

Assessor's Report - 2013 - Current Year File S495 Exemption Impact Report County Detail Report

RPS221/V04/L001
Date/Time - 9/20/2013 16:05:25
Total Assessed Value 29,215,067
Uniform Percentage 69.00

Equalized Total Assessed Value 42,340,677

Code	Exemption Name	Statutory Authority	Number of Exemptions	Total Equalized Value of Exemptions	Percent of Value Exempted
13100	CO - GENERALLY	RPTL 406(1)	1	1,449	0.00
13500	TOWN - GENERALLY	RPTL 406(1)	2	528,986	1.25
13650	VG - GENERALLY	RPTL 406(1)	3	26,087	0.06
13800	SCHOOL DISTRICT	RPTL 408	3	13,080,000	30.89
13870	SPEC DIST USED FOR PURPOSE EST	RPTL 410	1	695,652	1.64
18020	MUNICIPAL INDUSTRIAL DEV AGENC	RPTL 412-a	1	753,623	1.78
25110	NONPROF CORP - RELIG(CONST PRO	RPTL 420-a	5	1,791,304	4.23
25120	NONPROF CORP - EDUCL(CONST PRO	RPTL 420-a	1	88,696	0.21
25300	NONPROF CORP - SPECIFIED USES	RPTL 420-b	1	340,580	0.80
27350	PRIVATELY OWNED CEMETERY LAND	RPTL 446	1	9,420	0.02
33201	TAX SALE - COUNTY OWNED	RPTL 406(5)	1	23,188	0.05
41121	ALT VET EX-WAR PERIOD-NON-COMB	RPTL 458-a	7	113,700	0.27
41131	ALT VET EX-WAR PERIOD-COMBAT	RPTL 458-a	3	92,012	0.22
41161	COLD WAR VETERANS (15%)	RPTL 458-b	2	21,652	0.05
41172	COLD WAR VETERANS (DISABLED)	RPTL 458-b	1	28,406	0.07
41690	VOLUNTEER FIREFIGHTERS AND AMB	RPTL 466-c,d,e,f,g,h&i	3	8,122	0.02
41720	AGRICULTURAL DISTRICT	AG-MKTS L 305	2	24,565	0.06
41800	PERSONS AGE 65 OR OVER	RPTL 467	5	193,845	0.46
47610	BUSINESS INVESTMENT PROPERTY P	RPTL 485-b	3	24,855	0.06
Total Exemptio System Exempt	ns Exclusive of tions:		46	17,846,142	42.15
Total System E	xemptions:		0	0	0.00
*			46	17,846,142	42.15

NYS - Real Property System County of Sullivan Town of Callicoon SWIS Code - 482289

Assessor's Report - 2013 - Current Year File S495 Exemption Impact Report County Detail Report

RPS221/V04/L001
Date/Time - 9/20/2013 16:05:25
Total Assessed Value 207,145,399
Uniform Percentage 69.00

Equalized Total Assessed Value 300,210,723

Exemption Code	Exemption Name	Statutory Authority	Number of Exemptions	Total Equalized Value of Exemptions	Percent of Value Exempted
10100	SPEC DIST USED FOR PURPOSE EST	RPTL 410	2	37,681	0.01
12100	NYS - GENERALLY	RPTL 404(1)	3	32,029	0.01
13100	CO - GENERALLY	RPTL 406(1)	1	9,420	0.00
13500	TOWN - GENERALLY	RPTL 406(1)	6	1,428,261	0.48
13740	VG O/S LIMITS - SEWER OR WATER	RPTL 406(3)	8	415,217	0.14
13800	SCHOOL DISTRICT	RPTL 408	2	604,348	0.20
13870	SPEC DIST USED FOR PURPOSE EST	RPTL 410	4	991,304	0.33
25110	NONPROF CORP - RELIG(CONST PRO	RPTL 420-a	9	1,633,333	0.54
25120	NONPROF CORP - EDUCL(CONST PRO	RPTL 420-a	9	4,329,710	1.44
25130	NONPROF CORP - CHAR (CONST PRO	RPTL 420-a	1	471,014	0.16
26400	INC VOLUNTEER FIRE CO OR DEPT	RPTL 464(2)	3	496,232	0.17
27350	PRIVATELY OWNED CEMETERY LAND	RPTL 446	14	267,391	0.09
33201	TAX SALE - COUNTY OWNED	RPTL 406(5)	2	391,304	0.13
41121	ALT VET EX-WAR PERIOD-NON-COMB	RPTL 458-a	87	1,698,106	0.57
41131	ALT VET EX-WAR PERIOD-COMBAT	RPTL 458-a	86	2,606,910	0.87
41141	ALT VET EX-WAR PERIOD-DISABILI	RPTL 458-a	29	781,290	0.26
41161	COLD WAR VETERANS (15%)	RPTL 458-b	10	108,261	0.04
41690	VOLUNTEER FIREFIGHTERS AND AMB	RPTL 466-c,d,e,f,g,h&i	38	102,875	0.03
41691	VOLUNTEER FIREFIGHTERS AND AMB	RPTL 466-c,d,e,f,g,h&i	1	2,707	0.00
41700	AGRICULTURAL BUILDING	RPTL 483	10	530,435	0.18
41720	AGRICULTURAL DISTRICT	AG-MKTS L 305	162	8,613,304	2.87
41800	PERSONS AGE 65 OR OVER	RPTL 467	59	2,601,101	0.87
42100	SILOS, MANURE STORAGE TANKS,	RPTL 483-a	14	191,159	0.06
42120	TEMPORARY GREENHOUSES	RPTL 483-c	1	14,203	0.00
44210	HOME IMPROVEMENTS	RPTL 421-f	16	260,968	0.09
44211	HOME IMPROVEMENTS	RPTL 421-f	8	172,104	0.06
47460	FOREST LAND CERTD AFTER 8/74	RPTL 480-a	16	1,256,671	0.42
47610	BUSINESS INVESTMENT PROPERTY P	RPTL 485-b	7	141,522	0.05

NYS - Real Property System County of Sullivan Town of Callicoon SWIS Code - 482289

Assessor's Report - 2013 - Current Year File S495 Exemption Impact Report County Detail Report

RPS221/V04/L001
Date/Time - 9/20/2013 16:05:25
Total Assessed Value 207,145,399
Uniform Percentage 69.00

Equalized Total Assessed Value 300,210,723

Exemption Code	Exemption Name	Statutory Authority	Number of Exemptions	Total Equalized Value of Exemptions	Percent of Value Exempted
49500	SOLAR OR WIND ENERGY SYSTEM	RPTL 487	16	464,167	0.15
Total Exemption	ns Exclusive of				
System Exemptions:			624	30,653,030	10.21
Total System Ex	Exemptions:		0	0	0.00
Totals:			624	30,653,030	10.21
Values have bee	en equalized using the Uniform Percentage of	of Value. The Exempt amounts	do not take into consideration, pay	ments in lieu of taxes or other paymen	nts

NYS - Real Property System County of Sullivan Town of Cochecton SWIS Code - 482400

Assessor's Report - 2013 - Current Year File S495 Exemption Impact Report County Detail Report

RPS221/V04/L001
Date/Time - 9/20/2013 16:05:25
Total Assessed Value 182,104,762
Uniform Percentage 80.00

Equalized Total Assessed Value 227,630,953

Exemption Code	Exemption Name	Statutory Authority	Number of Exemptions	Total Equalized Value of Exemptions	Percent of Value Exempted
10100	SPEC DIST USED FOR PURPOSE EST	RPTL 410	2	32,250	0.01
12100	NYS - GENERALLY	RPTL 404(1)	3	148,750	0.07
13500	TOWN - GENERALLY	RPTL 406(1)	5	350,250	0.15
13800	SCHOOL DISTRICT	RPTL 408	1	50,000	0.02
18020	MUNICIPAL INDUSTRIAL DEV AGENC	RPTL 412-a	8	22,536,416	9.90
25110	NONPROF CORP - RELIG(CONST PRO	RPTL 420-a	8	800,081	0.35
25120	NONPROF CORP - EDUCL(CONST PRO	RPTL 420-a	1	13,279,125	5.83
25220	NONPROF CORP-CEMETERY	RPTL 420(1)(a)	1	1,250	0.00
25230	NONPROF CORP - MORAL/MENTAL IM	RPTL 420-a	5	1,643,125	0.72
25300	NONPROF CORP - SPECIFIED USES	RPTL 420-b	4	562,875	0.25
26400	INC VOLUNTEER FIRE CO OR DEPT	RPTL 464(2)	1	1,062,500	0.47
26600	CORP/ASSN DEV GOOD SPORTSMANSH	RPTL 476	1	1,000	0.00
27350	PRIVATELY OWNED CEMETERY LAND	RPTL 446	9	104,125	0.05
41121	ALT VET EX-WAR PERIOD-NON-COMB	RPTL 458-a	42	786,765	0.35
41131	ALT VET EX-WAR PERIOD-COMBAT	RPTL 458-a	38	1,151,709	0.51
41141	ALT VET EX-WAR PERIOD-DISABILI	RPTL 458-a	14	349,565	0.15
41162	COLD WAR VETERANS (15%)	RPTL 458-b	9	91,729	0.04
41700	AGRICULTURAL BUILDING	RPTL 483	12	373,163	0.16
41720	AGRICULTURAL DISTRICT	AG-MKTS L 305	122	6,397,288	2.81
41730	AGRIC LAND-INDIV NOT IN AG DIS	AG MKTS L 306	1	31,593	0.01
41800	PERSONS AGE 65 OR OVER	RPTL 467	24	905,701	0.40
41801	PERSONS AGE 65 OR OVER	RPTL 467	1	51,500	0.02
44210	HOME IMPROVEMENTS	RPTL 421-f	1	31,250	0.01
47460	FOREST LAND CERTD AFTER 8/74	RPTL 480-a	49	3,720,101	1.63
47611	BUSINESS INVESTMENT PROPERTY P	RPTL 485-b	1	31,250	0.01

NYS - Real Property System County of Sullivan Town of Cochecton SWIS Code - 482400

Assessor's Report - 2013 - Current Year File S495 Exemption Impact Report County Detail Report

RPS221/V04/L001
Date/Time - 9/20/2013 16:05:25
Total Assessed Value 182,104,762
Uniform Percentage 80.00

Equalized Total Assessed Value 227,630,953

Exemption Code	Exemption Name	Statutory Authority	Number of Exemptions	Total Equalized Value of Exemptions	Percent of Value Exempted
49500	SOLAR OR WIND ENERGY SYSTEM	RPTL 487	1	31,250	0.01
Total Exemption					
System Exemptions:			364	54,524,610	23.95
Total System Ex	cemptions:		0	0	0.00
Totals:			364	54,524,610	23.95
Values have bee	en equalized using the Uniform Percentage of	of Value. The Exempt amounts	do not take into consideration, pay	ments in lieu of taxes or other paymer	nts

NYS - Real Property System County of Sullivan Town of Delaware SWIS Code - 482600

Assessor's Report - 2013 - Current Year File S495 Exemption Impact Report County Detail Report

RPS221/V04/L001
Date/Time - 9/20/2013 16:05:25
Total Assessed Value 209,440,252
Uniform Percentage 67.00

Equalized Total Assessed Value 312,597,391

Exemption Code	Exemption Name	Statutory Authority	Number of Exemptions	Total Equalized Value of Exemptions	Percent of Value Exempted
12100	NYS - GENERALLY	RPTL 404(1)	6	171,791	0.05
13100	CO - GENERALLY	RPTL 406(1)	3	318,806	0.10
13500	TOWN - GENERALLY	RPTL 406(1)	9	2,658,366	0.85
13800	SCHOOL DISTRICT	RPTL 408	· 1	4,183,881	1.34
13870	SPEC DIST USED FOR PURPOSE EST	RPTL 410	4	1,787,425	0.57
14100	USA - GENERALLY	RPTL 400(1)	1	6,115,373	1.96
18020	MUNICIPAL INDUSTRIAL DEV AGENC	RPTL 412-a	9	31,414,618	10.05
25110	NONPROF CORP - RELIG(CONST PRO	RPTL 420-a	18	2,998,955	0.96
25210	NONPROF CORP - HOSPITAL	RPTL 420-a	1	6,181,194	1.98
25300	NONPROF CORP - SPECIFIED USES	RPTL 420-b	5	1,508,597	0.48
27350	PRIVATELY OWNED CEMETERY LAND	RPTL 446	6	148,134	0.05
33200	TAX SALE - COUNTY OWNED	RPTL 406(5)	1	106,716	0.03
33201	TAX SALE - COUNTY OWNED	RPTL 406(5)	4	235,970	0.08
41121	ALT VET EX-WAR PERIOD-NON-COMB	RPTL 458-a	69	1,266,688	0.41
41131	ALT VET EX-WAR PERIOD-COMBAT	RPTL 458-a	56	1,707,804	0.55
41141	ALT VET EX-WAR PERIOD-DISABILI	RPTL 458-a	16	352,204	0.11
41161	COLD WAR VETERANS (15%)	RPTL 458-b	14	156,633	0.05
41171	COLD WAR VETERANS (DISABLED)	RPTL 458-b	4	34,737	0.01
41691	VOLUNTEER FIREFIGHTERS AND AMB	RPTL 466-c,d,e,f,g,h&i	19	55,299	0.02
41700	AGRICULTURAL BUILDING	RPTL 483	10	751,358	0.24
41720	AGRICULTURAL DISTRICT	AG-MKTS L 305	169	7,329,801	2.34
41800	PERSONS AGE 65 OR OVER	RPTL 467	40	1,506,485	0.48
41801	PERSONS AGE 65 OR OVER	RPTL 467	1	61,791	0.02
42100	SILOS, MANURE STORAGE TANKS,	RPTL 483-a	13	139,254	0.04
42120	TEMPORARY GREENHOUSES	RPTL 483-c	2	112,851	0.04
44211	HOME IMPROVEMENTS	RPTL 421-f	23	530,982	0.17
47460	FOREST LAND CERTD AFTER 8/74	RPTL 480-a	14	960,354	0.31
47610	BUSINESS INVESTMENT PROPERTY P	RPTL 485-b	22	410,167	0.13

NYS - Real Property System County of Sullivan Town of Delaware SWIS Code - 482600

Assessor's Report - 2013 - Current Year File S495 Exemption Impact Report County Detail Report

RPS221/V04/L001
Date/Time - 9/20/2013 16:05:25
Total Assessed Value 209,440,252
Uniform Percentage 67.00

Equalized Total Assessed Value 312,597,391

Exemption Code	Exemption Name	Statutory Authority		Number of Exemptions	Total Equalized Value of Exemptions	Percent of Value Exempted
49500	SOLAR OR WIND ENERGY SYSTEM	RPTL 487		2	100,809	0.03
•	ns Exclusive of					
System Exempt	dons:		542	542	73,307,045	23.45 0.00
Total System E:	xemptions:			0	0	
Totals:				542	73,307,045	23.45
Values have be	en equalized using the Uniform Percentage of	of Value. The Exempt amour	nts do not take in	co consideration, pay	ments in lieu of taxes or other payments	_

NYS - Real Property System County of Sullivan Town of Fallsburg - 4828 Village of Woodridge SWIS Code - 482801

Assessor's Report - 2013 - Current Year File S495 Exemption Impact Report County Detail Report

RPS221/V04/L001
Date/Time - 9/20/2013 16:05:25
Total Assessed Value 56,074,224
Uniform Percentage 61.00

Equalized Total Assessed Value 91,924,957

Exemption Code	Exemption Name	Statutory Authority	Number of Exemptions	Total Equalized Value of Exemptions	Percent of Valu Exempted
13650	VG - GENERALLY	RPTL 406(1)	12	4,492,459	4.8
13870	SPEC DIST USED FOR PURPOSE EST	RPTL 410	1	27,541	0.0
18020	MUNICIPAL INDUSTRIAL DEV AGENC	RPTL 412-a	2	696,721	0.7
18060	URBAN REN: OWNER-MUN U R AGENC	GEN MUNY 555 & 560	1	30,984	0.0
18080	MUN HSNG AUTH-FEDERAL/MUN AIDE	PUB HSNG L 52(3)&(5)	2	2,991,148	3.2
25110	NONPROF CORP - RELIG(CONST PRO	RPTL 420-a	17	9,096,066	9.9
25120	NONPROF CORP - EDUCL(CONST PRO	RPTL 420-a	2	426,230	0.4
25600	NONPROFIT HEALTH MAINTENANCE O	RPTL 486-a	1	211,803	0.2
33201	TAX SALE - COUNTY OWNED	RPTL 406(5)	1	14,426	0.0
41101	VETS EX BASED ON ELIGIBLE FUND	RPTL 458(1)	1	8,197	0.0
41121	ALT VET EX-WAR PERIOD-NON-COMB	RPTL 458-a	9	180,049	0.2
41131	ALT VET EX-WAR PERIOD-COMBAT	RPTL 458-a	7	219,057	0.2
41141	ALT VET EX-WAR PERIOD-DISABILI	RPTL 458-a	5	139,230	0.1
41162	COLD WAR VETERANS (15%)	RPTL 458-b	1	10,451	0.0
41400	CLERGY	RPTL 460	2	4,918	0.0
41690	VOLUNTEER FIREFIGHTERS AND AMB	RPTL 466-c,d,e,f,g,h&i	5	15,000	0.0
41800	PERSONS AGE 65 OR OVER	RPTL 467	6	258,597	0.2
Total Exemp System Exen	tions Exclusive of nptions:		75	18,822,875	20.4
Total System Exemptions:		0	10,322,073	0.00	
Totals:			75	18,822,875	20.4
Values have for municipa	been equalized using the Uniform Percentage of	Value. The Exempt amounts do not	take into consideration, pay	ments in lieu of taxes or other payme	nts

NYS - Real Property System County of Sullivan Town of Fallsburg SWIS Code - 482889

Assessor's Report - 2013 - Current Year File S495 Exemption Impact Report County Detail Report

RPS221/V04/L001
Date/Time - 9/20/2013 16:05:25
Total Assessed Value 794,246,516
Uniform Percentage 61.00

Equalized Total Assessed Value 1,302,043,469

Exemption Code	Exemption Name	Statutory Authority	Number of Exemptions	Total Equalized Value of Exemptions	Percent of Value Exempted
10100	SPEC DIST USED FOR PURPOSE EST	RPTL 410	27	11,023,607	0.85
10110	O/S SPEC DIST - SEWER OR WATER	RPTL 410-a	4	107,869	0.01
12100	NYS - GENERALLY	RPTL 404(1)	10	267,753,770	20.56
13100	CO - GENERALLY	RPTL 406(1)	3	34,689,836	2.66
13500	TOWN - GENERALLY	RPTL 406(1)	49	7,134,262	0.55
13741	VG O/S LIMITS - SEWER OR WATER	RPTL 406(3)	1	203,115	0.02
13800	SCHOOL DISTRICT	RPTL 408	4	14,412,787	1.11
13870	SPEC DIST USED FOR PURPOSE EST	RPTL 410	34	12,109,180	0.93
14110	USA - SPECIFIED USES	STATE L 54	1	634,754	0.05
18020	MUNICIPAL INDUSTRIAL DEV AGENC	RPTL 412-a	6	5,211,803	0.40
18080	MUN HSNG AUTH-FEDERAL/MUN AIDE	PUB HSNG L 52(3)&(5)	1	2,234,754	0.17
21600	RES OF CLERGY - RELIG CORP OWN	RPTL 462	3	471,311	0.04
25110	NONPROF CORP - RELIG(CONST PRO	RPTL 420-a	134	92,337,541	7.09
25120	NONPROF CORP - EDUCL(CONST PRO	RPTL 420-a	37	56,706,475	4.36
25130	NONPROF CORP - CHAR (CONST PRO	RPTL 420-a	7	1,838,033	0.14
25230	NONPROF CORP - MORAL/MENTAL IM	RPTL 420-a	1	233,279	0.02
25300	NONPROF CORP - SPECIFIED USES	RPTL 420-b	3	2,032,295	0.16
25600	NONPROFIT HEALTH MAINTENANCE O	RPTL 486-a	1	327,869	0.03
26400	INC VOLUNTEER FIRE CO OR DEPT	RPTL 464(2)	2	283,115	0.02
27350	PRIVATELY OWNED CEMETERY LAND	RPTL 446	23	263,115	0.02
29700	PROP WITHDRAWN FROM FORECLOSUR	RPTL 1138	2	78,689	0.01
32301	NYS LAND TAXABLE FOR SCHOOL ON	RPTL 536	12	1,541,148	0.12
33200	TAX SALE - COUNTY OWNED	RPTL 406(5)	2	144,754	0.01
33201	TAX SALE - COUNTY OWNED	RPTL 406(5)	35	1,881,967	0.14
41101	VETS EX BASED ON ELIGIBLE FUND	RPTL 458(1)	15	52,213	0.00
41121	ALT VET EX-WAR PERIOD-NON-COMB	RPTL 458-a	147	2,584,621	0.20
41131	ALT VET EX-WAR PERIOD-COMBAT	RPTL 458-a	132	3,846,549	0.30
41141	ALT VET EX-WAR PERIOD-DISABILI	RPTL 458-a	49	1,304,497	0.10
41162	COLD WAR VETERANS (15%)	RPTL 458-b	38	438,959	0.03
41172	COLD WAR VETERANS (DISABLED)	RPTL 458-b	1	6,557	0.00

NYS - Real Property System County of Sullivan Town of Fallsburg SWIS Code - 482889

Assessor's Report - 2013 - Current Year File S495 Exemption Impact Report **County Detail Report**

RPS221/V04/L001 Date/Time - 9/20/2013 16:05:25 **Total Assessed Value** 794,246,516 Uniform Percentage 61.00

Equalized Total Assessed Value 1,302,043,469

Exemption Code	Exemption Name	Statutory Authority	Number of Exemptions	Total Equalized Value of Exemptions	Percent of Valu Exempted
11400	CLERGY	RPTL 460	8	19,672	0.
11690	VOLUNTEER FIREFIGHTERS AND AMB	RPTL 466-c,d,e,f,g,h&i	85	253,397	0
1700	AGRICULTURAL BUILDING	RPTL 483	4	352,459	0
11720	AGRICULTURAL DISTRICT	AG-MKTS L 305	37	1,558,220	0
1800	PERSONS AGE 65 OR OVER	RPTL 467	92	3,672,734	0
12100	SILOS, MANURE STORAGE TANKS,	RPTL 483-a	1	38,033	0
14210	HOME IMPROVEMENTS	RPTL 421-f	1	8,197	0
17460	FOREST LAND CERTD AFTER 8/74	RPTL 480-a	20	1,432,205	0.
50000	SYSTEM CODE	STATUTORY AUTH NOT DEFINED	1	8,197	0.
Γotal Exemptio System Exemp	ons Exclusive of otions:		1,032	529,223,641	40.
Total System Exemptions: Totals:			1,032	529,223, 04 1 8,197	0.00
		1,033	529,231,838	40	

NYS - Real Property System County of Sullivan Town of Forestburgh SWIS Code - 483000

Amount, if any, attributable to payments in lieu of taxes:

Assessor's Report - 2013 - Current Year File S495 Exemption Impact Report County Detail Report

RPS221/V04/L001
Date/Time - 9/20/2013 16:05:25
Total Assessed Value 20,790,393
Uniform Percentage 9.00

Equalized Total Assessed Value 231,004,367

Exemption Code	Exemption Name	Statutory Authority	Number of Exemptions	Total Equalized Value of Exemptions	Percent of Value Exempted
10100	SPEC DIST USED FOR PURPOSE EST	RPTL 410	1	905,022	0.39
12100	NYS - GENERALLY	RPTL 404(1)	7	5,371,111	2.3
13500	TOWN - GENERALLY	RPTL 406(1)	4	376,811	0.10
18020	MUNICIPAL INDUSTRIAL DEV AGENC	RPTL 412-a	5	6,055,989	2.6
25110	NONPROF CORP - RELIG(CONST PRO	RPTL 420-a	3	509,967	0.23
25120	NONPROF CORP - EDUCL(CONST PRO	RPTL 420-a	11	7,625,000	3.3
27350	PRIVATELY OWNED CEMETERY LAND	RPTL 446	3	60,000	0.0
29700	PROP WITHDRAWN FROM FORECLOSUR	RPTL 1138	1	366,667	0.1
41101	VETS EX BASED ON ELIGIBLE FUND	RPTL 458(1)	11	440,789	0.1
41122	ALT VET EX-WAR PERIOD-NON-COMB	RPTL 458-a	21	529,022	0.2
41132	ALT VET EX-WAR PERIOD-COMBAT	RPTL 458-a	19	765,811	0.3
41142	ALT VET EX-WAR PERIOD-DISABILI	RPTL 458-a	4	64,311	0.0
41161	COLD WAR VETERANS (15%)	RPTL 458-b	5	59,056	0.0
41700	AGRICULTURAL BUILDING	RPTL 483	2	165,711	0.0
41720	AGRICULTURAL DISTRICT	AG-MKTS L 305	7	369,789	0.1
41730	AGRIC LAND-INDIV NOT IN AG DIS	AG MKTS L 306	1	29,956	0.0
41800	PERSONS AGE 65 OR OVER	RPTL 467	11	473,633	0.2
47460	FOREST LAND CERTD AFTER 8/74	RPTL 480-a	110	14,816,022	6.4
50001	SYSTEM CODE	STATUTORY AUTH NOT DEFINED	2	0	0.0
Total Exemption	ons Exclusive of otions:		226	38,984,667	16.8
Total System E			2	38,984,667	0.0
Totals:			228	38,984,667	16.8

NYS - Real Property System County of Sullivan Town of Fremont SWIS Code - 483200

Assessor's Report - 2013 - Current Year File S495 Exemption Impact Report County Detail Report

RPS221/V04/L001
Date/Time - 9/20/2013 16:05:25
Total Assessed Value 182,677,609
Uniform Percentage 80.00

Equalized Total Assessed Value 228,347,011

Exemption Code	Exemption Name	Statutory Authority	Number of Exemptions	Total Equalized Value of Exemptions	Percent of Value Exempted
10100	SPEC DIST USED FOR PURPOSE EST	RPTL 410	2	123,375	0.05
12100	NYS - GENERALLY	RPTL 404(1)	1	8,500	0.00
13500	TOWN - GENERALLY	RPTL 406(1)	5	217,375	0.10
13800	SCHOOL DISTRICT	RPTL 408	1	3,375,000	1.48
14110	USA - SPECIFIED USES	STATE L 54	2	126,250	0.06
18020	MUNICIPAL INDUSTRIAL DEV AGENC	RPTL 412-a	5	15,446,029	6.76
25110	NONPROF CORP - RELIG(CONST PRO	RPTL 420-a	11	5,143,000	2.25
25220	NONPROF CORP-CEMETERY	RPTL 420(1)(a)	1	14,000	0.01
25300	NONPROF CORP - SPECIFIED USES	RPTL 420-b	2	88,250	0.04
26250	HISTORICAL SOCIETY	RPTL 444	1	85,250	0.04
26400	INC VOLUNTEER FIRE CO OR DEPT	RPTL 464(2)	1	125,000	0.05
27350	PRIVATELY OWNED CEMETERY LAND	RPTL 446	9	162,875	0.07
33201	TAX SALE - COUNTY OWNED	RPTL 406(5)	7	743,000	0.33
41101	VETS EX BASED ON ELIGIBLE FUND	RPTL 458(1)	2	11,219	0.00
41121	ALT VET EX-WAR PERIOD-NON-COMB	RPTL 458-a	36	614,706	0.27
41122	ALT VET EX-WAR PERIOD-NON-COMB	RPTL 458-a	1	24,300	0.01
41131	ALT VET EX-WAR PERIOD-COMBAT	RPTL 458-a	42	1,170,074	0.51
41141	ALT VET EX-WAR PERIOD-DISABILI	RPTL 458-a	13	476,961	0.21
41161	COLD WAR VETERANS (15%)	RPTL 458-b	13	140,400	0.06
41171	COLD WAR VETERANS (DISABLED)	RPTL 458-b	1	6,875	0.00
41692	VOLUNTEER FIREFIGHTERS AND AMB	RPTL 466-c,d,e,f,g,h&i	2	5,400	0.00
41700	AGRICULTURAL BUILDING	RPTL 483	1	93,750	0.04
41720	AGRICULTURAL DISTRICT	AG-MKTS L 305	122	6,490,156	2.84
41800	PERSONS AGE 65 OR OVER	RPTL 467	28	982,786	0.43
42100	SILOS, MANURE STORAGE TANKS,	RPTL 483-a	12	11,875	0.01
47450	FOREST/REF LAND - FISHER ACT	RPTL 480	1	15,663	0.01
47460	FOREST LAND CERTD AFTER 8/74	RPTL 480-a	29	2,007,931	0.88
47611	BUSINESS INVESTMENT PROPERTY P	RPTL 485-b	1	10,000	0.00
49500	SOLAR OR WIND ENERGY SYSTEM	RPTL 487	1	50,000	0.02
50001	SYSTEM CODE	STATUTORY AUTH NOT DEFINED	2	0	0.00

NYS - Real Property System County of Sullivan Town of Fremont SWIS Code - 483200

Assessor's Report - 2013 - Current Year File S495 Exemption Impact Report County Detail Report

RPS221/V04/L001
Date/Time - 9/20/2013 16:05:25
Total Assessed Value 182,677,609
Uniform Percentage 80.00

Equalized Total Assessed Value 228,347,011

Exemption Code	Exemption Name	Statutory Authority	Number of Exemptions	Total Equalized Value of Exemptions	Percent of Value Exempted
50005	SYSTEM CODE	STATUTORY AUTH NOT DEFINED	1	³ 0	0.00
Total Exemptio	ns Exclusive of				
System Exemp			353	37,770,000	16.54
Total System E	xemptions:		3	0	0.00
Totals:			356	37,770,000	16.54
Values have be for municipal s		entage of Value. The Exempt amounts do not take i	nto consideration, pay	ments in lieu of taxes or other paymer	its
Non-track autocommunication and unique the annual African Autocommunication and autocommunication autocommunication and autocommunication					
Amount, if any,	attributable to payments in lieu of tax	(es:			

NYS - Real Property System County of Sullivan Town of Highland SWIS Code - 483400

Assessor's Report - 2013 - Current Year File S495 Exemption Impact Report County Detail Report

RPS221/V04/L001
Date/Time - 9/20/2013 16:05:25
Total Assessed Value 371,813,744
Uniform Percentage 93.00

Equalized Total Assessed Value 399,799,725

Exemption Code	Exemption Name	Statutory Authority	Number of Exemptions	Total Equalized Value of Exemptions	Percent of Value Exempted
10100	SPEC DIST USED FOR PURPOSE EST	RPTL 410	5	1,102,849	0.28
12100	NYS - GENERALLY	RPTL 404(1)	9	1,526,935	0.38
13100	CO - GENERALLY	RPTL 406(1)	13	1,801,129	0.45
13500	TOWN - GENERALLY	RPTL 406(1)	10	1,203,387	0.30
13800	SCHOOL DISTRICT	RPTL 408	2	6,759,543	1.69
14100	USA - GENERALLY	RPTL 400(1)	2	420,726	0.11
18020	MUNICIPAL INDUSTRIAL DEV AGENC	RPTL 412-a	2	10,170,366	2.54
25110	NONPROF CORP - RELIG(CONST PRO	RPTL 420-a	17	9,004,059	2.25
25230	NONPROF CORP - MORAL/MENTAL IM	RPTL 420-a	1	3,255,591	0.81
25300	NONPROF CORP - SPECIFIED USES	RPTL 420-b	5	505,000	0.13
26600	CORP/ASSN DEV GOOD SPORTSMANSH	RPTL 476	1	471,210	0.12
27350	PRIVATELY OWNED CEMETERY LAND	RPTL 446	6	82,661	0.02
32301	NYS LAND TAXABLE FOR SCHOOL ON	RPTL 536	1	18,710	0.00
33201	TAX SALE - COUNTY OWNED	RPTL 406(5)	7	356,371	0.09
41121	ALT VET EX-WAR PERIOD-NON-COMB	RPTL 458-a	77	1,721,027	0.43
41131	ALT VET EX-WAR PERIOD-COMBAT	RPTL 458-a	53	1,941,469	0.49
41141	ALT VET EX-WAR PERIOD-DISABILI	RPTL 458-a	19	652,247	0.16
41161	COLD WAR VETERANS (15%)	RPTL 458-b	19	218,988	0.05
41171	COLD WAR VETERANS (DISABLED)	RPTL 458-b	4	98,999	0.02
41690	VOLUNTEER FIREFIGHTERS AND AMB	RPTL 466-c,d,e,f,g,h&i	13	38,161	0.01
41800	PERSONS AGE 65 OR OVER	RPTL 467	42	2,271,619	0.57
44210	HOME IMPROVEMENTS	RPTL 421-f	13	299,984	0.08
47460	FOREST LAND CERTD AFTER 8/74	RPTL 480-a	58	9,410,029	2.35
47610	BUSINESS INVESTMENT PROPERTY P	RPTL 485-b	10	97,608	0.02
47611	BUSINESS INVESTMENT PROPERTY P	RPTL 485-b	2	39,570	0.01

NYS - Real Property System County of Sullivan Town of Highland SWIS Code - 483400

Assessor's Report - 2013 - Current Year File S495 Exemption Impact Report County Detail Report

RPS221/V04/L001 Date/Time - 9/20/2013 16:05:25

Total Assessed Value

Uniform Percentage

371,813,744 93.00

Equalized Total Assessed Value 399,799,725

Exemption Code	Exemption Name	Statutory Authority	Number of Exemptions	Total Equalized Value of Exemptions	Percent of Value Exempted
49500	SOLAR OR WIND ENERGY SYSTEM	RPTL 487	2	24,828	0.01
	ns Exclusive of				42.20
System Exemptions: Total System Exemptions: Totals:			393 0	53,493,067 0 53,493,067	13.38 0.00 13.38
			en equalized using the Uniform Percentage of		

NYS - Real Property System County of Sullivan Town of Liberty - 4836 Village of Liberty SWIS Code - 483601

Assessor's Report - 2013 - Current Year File S495 Exemption Impact Report County Detail Report

RPS221/V04/L001
Date/Time - 9/20/2013 16:05:25
Total Assessed Value 185,310,275
Uniform Percentage 86.88

Equalized Total Assessed Value 213,294,515

Exemption Code	Exemption Name	Statutory Authority	Number of Exemptions	Total Equalized Value of Exemptions	Percent of Value Exempted
12100	NYS - GENERALLY	RPTL 404(1)	1	373,389	0.18
12350	PUBLIC AUTHORITY - STATE	RPTL 412	1	82,297	0.04
13500	TOWN - GENERALLY	RPTL 406(1)	5	464,203	0.22
13650	VG - GENERALLY	RPTL 406(1)	41	1,525,437	0.72
13800	SCHOOL DISTRICT	RPTL 408	3	22,211,441	10.41
14100	USA - GENERALLY	RPTL 400(1)	1	224,217	0.11
14110	USA - SPECIFIED USES	STATE L 54	1	13,812	0.01
17650	FACILITIES DEVELOPMENT CORP	MC K UCON L 4413	1	158,955	0.07
18020	MUNICIPAL INDUSTRIAL DEV AGENC	RPTL 412-a	9	10,788,789	5.06
18080	MUN HSNG AUTH-FEDERAL/MUN AIDE	PUB HSNG L 52(3)&(5)	1	819,728	0.38
21600	RES OF CLERGY - RELIG CORP OWN	RPTL 462	7	567,910	0.27
25110	NONPROF CORP - RELIG(CONST PRO	RPTL 420-a	13	5,104,627	2.39
25120	NONPROF CORP - EDUCL(CONST PRO	RPTL 420-a	3	873,273	0.41
25130	NONPROF CORP - CHAR (CONST PRO	RPTL 420-a	1	366,137	0.17
25230	NONPROF CORP - MORAL/MENTAL IM	RPTL 420-a	5	1,710,981	0.80
25300	NONPROF CORP - SPECIFIED USES	RPTL 420-b	2	171,961	0.08
26400	INC VOLUNTEER FIRE CO OR DEPT	RPTL 464(2)	2	2,330,110	1.09
27350	PRIVATELY OWNED CEMETERY LAND	RPTL 446	6	223,987	0.11
41101	VETS EX BASED ON ELIGIBLE FUND	RPTL 458(1)	1	5,755	0.00
41121	ALT VET EX-WAR PERIOD-NON-COMB	RPTL 458-a	50	622,396	0.29
41131	ALT VET EX-WAR PERIOD-COMBAT	RPTL 458-a	44	988,027	0.46
41141	ALT VET EX-WAR PERIOD-DISABILI	RPTL 458-a	20	375,965	0.18
41162	COLD WAR VETERANS (15%)	RPTL 458-b	7	71,535	0.03
41691	VOLUNTEER FIREFIGHTERS AND AMB	RPTL 466-c,d,e,f,g,h&i	17	44,770	0.02
41800	PERSONS AGE 65 OR OVER	RPTL 467	25	764,586	0.36
41801	PERSONS AGE 65 OR OVER	RPTL 467	2	63,306	0.03
44210	HOME IMPROVEMENTS	RPTL 421-f	3	26,776	0.01
47610	BUSINESS INVESTMENT PROPERTY P	RPTL 485-b	4	88,087	0.04

NYS - Real Property System County of Sullivan Town of Liberty - 4836 Village of Liberty SWIS Code - 483601

Assessor's Report - 2013 - Current Year File S495 Exemption Impact Report County Detail Report

RPS221/V04/L001 Date/Time - 9/20/2013 16:05:25

Total Assessed Value

Uniform Percentage

185,310,275

86.88

Equalized Total Assessed Value 213,294,515

Exemption Code	Exemption Name	Statutory Authority	Number of Exemptions	Total Equalized Value of Exemptions	Percent of Value Exempted
48100	URB DEV ACTION AREA PROJECT	GEN MUNY L 696	1	3,513,122	1.65
Total Exemption	ns Exclusive of				
System Exemptions:			277	54,575,581	25.59
Total System Ex	cemptions:		0	0	0.00
Totals:			277 54,575,581		25.59
Values have bee	en equalized using the Uniform Percentage	of Value. The Exempt amounts do r	ot take into consideration, pay	ments in lieu of taxes or other paymen	nts

NYS - Real Property System County of Sullivan Town of Liberty SWIS Code - 483689

Assessor's Report - 2013 - Current Year File S495 Exemption Impact Report County Detail Report

RPS221/V04/L001
Date/Time - 9/20/2013 16:05:25
Total Assessed Value 415,157,024
Uniform Percentage 86.88

Equalized Total Assessed Value 477,851,087

Exemption Code	Exemption Name	Statutory Authority	Number of Exemptions	Total Equalized Value of Exemptions	Percent of Value Exempted
10100	SPEC DIST USED FOR PURPOSE EST	RPTL 410	6	800,529	0.17
10110	O/S SPEC DIST - SEWER OR WATER	RPTL 410-a	4	310,198	0.06
12350	PUBLIC AUTHORITY - STATE	RPTL 412	5	51,796	0.01
13100	CO - GENERALLY	RPTL 406(1)	7	16,091,851	3.37
13500	TOWN - GENERALLY	RPTL 406(1)	19	5,351,980	1.12
13510	TOWN - CEMETERY LAND	RPTL 446	1	5,180	0.00
13742	VG O/S LIMITS - SEWER OR WATER	RPTL 406(3)	2	2,031,883	0.43
13800	SCHOOL DISTRICT	RPTL 408	1	784,300	0.16
13850	BOCES	RPTL 408	1	5,400,898	1.13
18020	MUNICIPAL INDUSTRIAL DEV AGENC	RPTL 412-a	8	4,184,507	0.88
21600	RES OF CLERGY - RELIG CORP OWN	RPTL 462	1	88,628	0.02
25110	NONPROF CORP - RELIG(CONST PRO	RPTL 420-a	55	27,706,031	5.80
25120	NONPROF CORP - EDUCL(CONST PRO	RPTL 420-a	2	5,055,249	1.06
25130	NONPROF CORP - CHAR (CONST PRO	RPTL 420-a	6	3,989,180	0.83
25220	NONPROF CORP-CEMETERY	RPTL 420(1)(a)	1	9,669	0.00
25230	NONPROF CORP - MORAL/MENTAL IM	RPTL 420-a	8	1,003,223	0.21
26100	VETERANS ORGANIZATION	RPTL 452	1	133,287	0.03
26400	INC VOLUNTEER FIRE CO OR DEPT	RPTL 464(2)	5	557,090	0.12
27350	PRIVATELY OWNED CEMETERY LAND	RPTL 446	13	214,549	0.04
41101	VETS EX BASED ON ELIGIBLE FUND	RPTL 458(1)	6	15,481	0.00
41121	ALT VET EX-WAR PERIOD-NON-COMB	RPTL 458-a	105	1,606,622	0.34
41122	ALT VET EX-WAR PERIOD-NON-COMB	RPTL 458-a	1	23,532	0.00
41131	ALT VET EX-WAR PERIOD-COMBAT	RPTL 458-a	87	2,053,149	0.43
41141	ALT VET EX-WAR PERIOD-DISABILI	RPTL 458-a	26	588,101	0.12
41162	COLD WAR VETERANS (15%)	RPTL 458-b	16	168,508	0.04
41691	VOLUNTEER FIREFIGHTERS AND AMB	RPTL 466-c,d,e,f,g,h&i	14	36,869	0.01
41700	AGRICULTURAL BUILDING	RPTL 483	4	264,733	0.06
41720	AGRICULTURAL DISTRICT	AG-MKTS L 305	68	2,122,064	0.44
41730	AGRIC LAND-INDIV NOT IN AG DIS	AG MKTS L 306	16	154,046	0.03
41800	PERSONS AGE 65 OR OVER	RPTL 467	60	1,969,633	0.41

NYS - Real Property System County of Sullivan Town of Liberty SWIS Code - 483689

Amount, if any, attributable to payments in lieu of taxes:

Assessor's Report - 2013 - Current Year File S495 Exemption Impact Report County Detail Report

RPS221/V04/L001 Date/Time - 9/20/2013 16:05:25

Total Assessed Value Uniform Percentage 415,157,024 86.88

Equalized Total Assessed Value 477,851,087

Exemption Code	Exemption Name	Statutory Authority	Number of Exemptions	Total Equalized Value of Exemptions	Percent of Value Exempted
41801	PERSONS AGE 65 OR OVER	RPTL 467	1	28,706	0.01
44210	HOME IMPROVEMENTS	RPTL 421-f	21	171,533	0.04
47460	FOREST LAND CERTD AFTER 8/74	RPTL 480-a	41	1,867,543	0.39
47610	BUSINESS INVESTMENT PROPERTY P	RPTL 485-b	2	21,812	0.00
49500	SOLAR OR WIND ENERGY SYSTEM	RPTL 487	2	17,495	0.00
50000	SYSTEM CODE	STATUTORY AUTH NOT DEFINED	1	1,496	0.00
Total Exemp System Exem	tions Exclusive of nptions:		616	84,879,855	17.76
Total System	n Exemptions:		1	1,496	0.00
Totals:			617	84,881,351	17.76
Values have for municipa	been equalized using the Uniform Percentage of	Value. The Exempt amounts do not take i	nto consideration, pay	ments in lieu of taxes or other payme	nts

NYS - Real Property System County of Sullivan Town of Lumberland SWIS Code - 483800

Assessor's Report - 2013 - Current Year File S495 Exemption Impact Report County Detail Report

RPS221/V04/L001
Date/Time - 9/20/2013 16:05:25
Total Assessed Value 391,350,762
Uniform Percentage 100.00

Equalized Total Assessed Value 391,350,762

Exemption Code	Exemption Name	Statutory Authority	Number of Exemptions	Total Equalized Value of Exemptions	Percent of Value Exempted
10100	SPEC DIST USED FOR PURPOSE EST	RPTL 410	3	484,462	0.12
12100	NYS - GENERALLY	RPTL 404(1)	14	8,046,400	2.06
13100	CO - GENERALLY	RPTL 406(1)	2	23,900	0.01
13500	TOWN - GENERALLY	RPTL 406(1)	7	1,770,947	0.45
13510	TOWN - CEMETERY LAND	RPTL 446	5	141,551	0.04
13800	SCHOOL DISTRICT	RPTL 408	1	4,503,994	1.15
14100	USA - GENERALLY	RPTL 400(1)	1	360,500	0.09
18020	MUNICIPAL INDUSTRIAL DEV AGENC	RPTL 412-a	2	24,403,189	6.24
21600	RES OF CLERGY - RELIG CORP OWN	RPTL 462	3	686,200	0.18
25110	NONPROF CORP - RELIG(CONST PRO	RPTL 420-a	24	16,258,000	4.15
25120	NONPROF CORP - EDUCL(CONST PRO	RPTL 420-a	3	3,212,600	0.82
25130	NONPROF CORP - CHAR (CONST PRO	RPTL 420-a	3	2,284,100	0.58
25230	NONPROF CORP - MORAL/MENTAL IM	RPTL 420-a	3	865,400	0.22
27350	PRIVATELY OWNED CEMETERY LAND	RPTL 446	2	42,622	0.01
41101	VETS EX BASED ON ELIGIBLE FUND	RPTL 458(1)	1	200	0.00
41121	ALT VET EX-WAR PERIOD-NON-COMB	RPTL 458-a	50	1,156,995	0.30
41131	ALT VET EX-WAR PERIOD-COMBAT	RPTL 458-a	44	1,617,225	0.41
41141	ALT VET EX-WAR PERIOD-DISABILI	RPTL 458-a	10	403,203	0.10
41161	COLD WAR VETERANS (15%)	RPTL 458-b	14	168,000	0.04
41171	COLD WAR VETERANS (DISABLED)	RPTL 458-b	1	20,528	0.01
41690	VOLUNTEER FIREFIGHTERS AND AMB	RPTL 466-c,d,e,f,g,h&i	9	27,000	0.01
41800	PERSONS AGE 65 OR OVER	RPTL 467	53	3,219,282	0.82

NYS - Real Property System County of Sullivan Town of Lumberland SWIS Code - 483800

Assessor's Report - 2013 - Current Year File S495 Exemption Impact Report County Detail Report

RPS221/V04/L001
Date/Time - 9/20/2013 16:05:25
Total Assessed Value 391,350,762
Uniform Percentage 100.00

Equalized Total Assessed Value 391,350,762

Exemption Code	Exemption Name	Statutory Authority	Number of Exemptions	Total Equalized Value of Exemptions	Percent of Value Exempted
47460	FOREST LAND CERTD AFTER 8/74	RPTL 480-a	88	10,300,170	2.63
					
System Exemption	ns Exclusive of tions:		343	79,996,468	20.44
Total System E	xemptions:		0	73,330,400	0.00
Totals:			343	79,996,468	20.44
Values have be	en equalized using the Uniform Percentage ervices.	of Value. The Exempt amounts o	lo not take into consideration, pay	ments in lieu of taxes or other paymen	nts

NYS - Real Property System County of Sullivan Town of Mamakating - 4840 Village of Bloomingburg SWIS Code - 484001

Assessor's Report - 2013 - Current Year File S495 Exemption Impact Report County Detail Report

RPS221/V04/L001
Date/Time - 9/20/2013 16:05:25
Total Assessed Value 20,810,599
Uniform Percentage 66.30

Equalized Total Assessed Value 31,388,535

Exemption Code	Exemption Name	Statutory Authority	Number of Exemptions	Total Equalized Value of Exemptions	Percent of Valu Exempted
10100	SPEC DIST USED FOR PURPOSE EST	RPTL 410	4	1,356,561	4.3
13500	TOWN - GENERALLY	RPTL 406(1)	2	129,110	0.4
13650	VG - GENERALLY	RPTL 406(1)	2	7,994	0.0
13740	VG O/S LIMITS - SEWER OR WATER	RPTL 406(3)	3	6,033	0.0
13800	SCHOOL DISTRICT	RPTL 408	1	271,493	3.0
18020	MUNICIPAL INDUSTRIAL DEV AGENC	RPTL 412-a	2	1,007,994	3.2
25110	NONPROF CORP - RELIG(CONST PRO	RPTL 420-a	8	849,774	2.7
25120	NONPROF CORP - EDUCL(CONST PRO	RPTL 420-a	1	435,897	1.3
25130	NONPROF CORP - CHAR (CONST PRO	RPTL 420-a	3	254,902	3.0
41121	ALT VET EX-WAR PERIOD-NON-COMB	RPTL 458-a	3	57,670	0.4
41131	ALT VET EX-WAR PERIOD-COMBAT	RPTL 458-a	2	62,828	0.2
41141	ALT VET EX-WAR PERIOD-DISABILI	RPTL 458-a	2	25,754	0.0
41161	COLD WAR VETERANS (15%)	RPTL 458-b	1	11,023	0.0
41691	VOLUNTEER FIREFIGHTERS AND AMB	RPTL 466-c,d,e,f,g,h&i	3	8,267	0.0
41720	AGRICULTURAL DISTRICT	AG-MKTS L 305	1	147,023	0.4
41800	PERSONS AGE 65 OR OVER	RPTL 467	2	143,665	0.4
41801	PERSONS AGE 65 OR OVER	RPTL 467	3	127,017	0.4
Total Exempt System Exem	tions Exclusive of nptions:		43	4,903,005	15.(
Total System	Exemptions:		0	0	0.0
Totals:			43	4,903,005	15.0
Values have for municipa	been equalized using the Uniform Percentage of	Value. The Exempt amounts do not	take into consideration, pay	ments in lieu of taxes or other payme	nts

NYS - Real Property System County of Sullivan Town of Mamakating - 4840 Village of Wurtsboro SWIS Code - 484003

Assessor's Report - 2013 - Current Year File S495 Exemption Impact Report County Detail Report

RPS221/V04/L001
Date/Time - 9/20/2013 16:05:25
Total Assessed Value 52,179,585
Uniform Percentage 66.30

Equalized Total Assessed Value 78,702,240

Exemption Code	Exemption Name	Statutory Authority	Number of Exemptions	Total Equalized Value of Exemptions	Percent of Value Exempted
10100	SPEC DIST USED FOR PURPOSE EST	RPTL 410	2	276,471	0.35
13100	CO - GENERALLY	RPTL 406(1)	1	15,083	0.02
13500	TOWN - GENERALLY	RPTL 406(1)	6	172,097	0.22
13650	VG - GENERALLY	RPTL 406(1)	7	883,409	1.12
13800	SCHOOL DISTRICT	RPTL 408	1	3,701,961	4.70
14110	USA - SPECIFIED USES	STATE L 54	1	478,281	0.61
25110	NONPROF CORP - RELIG(CONST PRO	RPTL 420-a	1	173,454	0.22
25120	NONPROF CORP - EDUCL(CONST PRO	RPTL 420-a	7	1,210,709	1.54
25230	NONPROF CORP - MORAL/MENTAL IM	RPTL 420-a	2	185,822	0.24
25300	NONPROF CORP - SPECIFIED USES	RPTL 420-b	1	136,501	0.17
26100	VETERANS ORGANIZATION	RPTL 452	1	181,750	0.23
27350	PRIVATELY OWNED CEMETERY LAND	RPTL 446	4	15,083	0.02
33201	TAX SALE - COUNTY OWNED	RPTL 406(5)	3	27,903	0.04
41101	VETS EX BASED ON ELIGIBLE FUND	RPTL 458(1)	4	24,887	0.03
41121	ALT VET EX-WAR PERIOD-NON-COMB	RPTL 458-a	15	295,958	0.38
41131	ALT VET EX-WAR PERIOD-COMBAT	RPTL 458-a	28	880,590	1.12
41141	ALT VET EX-WAR PERIOD-DISABILI	RPTL 458-a	8	191,357	0.24
41161	COLD WAR VETERANS (15%)	RPTL 458-b	4	44,090	0.06
41691	VOLUNTEER FIREFIGHTERS AND AMB	RPTL 466-c,d,e,f,g,h&i	8	22,045	0.03
41720	AGRICULTURAL DISTRICT	AG-MKTS L 305	1	30,745	0.04
41730	AGRIC LAND-INDIV NOT IN AG DIS	AG MKTS L 306	1	62,391	0.08
41800	PERSONS AGE 65 OR OVER	RPTL 467	6	217,540	0.28
47610	BUSINESS INVESTMENT PROPERTY P	RPTL 485-b	1	47,134	0.06
48670	REDEVELOPMENT HOUSING CO	P H FI L 125 & 127	1	1,365,158	1.73

NYS - Real Property System County of Sullivan Town of Mamakating - 4840 Village of Wurtsboro SWIS Code - 484003

Assessor's Report - 2013 - Current Year File S495 Exemption Impact Report County Detail Report

RPS221/V04/L001 Date/Time - 9/20/2013 16:05:25 Total Assessed Value 52,179,585

66.30

Uniform Percentage

Equalized Total Assessed Value 78,702,240

Exemption Name	Statutory Authority	Number of Exemptions	Total Equalized Value of Exemptions	Percent of Value Exempted
SYSTEM CODE	STATUTORY AUTH NOT DEFINED	1	121	0.00
s Exclusive of ons:		114	10.640.418	13.52
mptions:		1	121	0.00
		115	10,640,538	13.52
equalized using the Uniform Perd vices.	centage of Value. The Exempt amounts do not take in	nto consideration, pay	ments in lieu of taxes or other paymer	nts
i	Name SYSTEM CODE Exclusive of ns: mptions: equalized using the Uniform Percentage 1.1.	Name Authority SYSTEM CODE STATUTORY AUTH NOT DEFINED Exclusive of ns: mptions: equalized using the Uniform Percentage of Value. The Exempt amounts do not take in	Name Authority Exemptions SYSTEM CODE STATUTORY AUTH NOT DEFINED 1 Exclusive of ns: 114 nptions: 1 1 115 equalized using the Uniform Percentage of Value. The Exempt amounts do not take into consideration, pay	Name Authority Exemptions of Exemptions SYSTEM CODE STATUTORY AUTH NOT DEFINED 1 121 Exclusive of ns: 114 10,640,418 nptions: 1 1 121 equalized using the Uniform Percentage of Value. The Exempt amounts do not take into consideration, payments in lieu of taxes or other payments.

NYS - Real Property System County of Sullivan Town of Mamakating SWIS Code - 484089

Assessor's Report - 2013 - Current Year File S495 Exemption Impact Report County Detail Report

RPS221/V04/L001
Date/Time - 9/20/2013 16:05:25
Total Assessed Value 602,807,037
Uniform Percentage 66.30

Equalized Total Assessed Value 909,211,217

Exemption Code	Exemption Name	Statutory Authority	Number of Exemptions	Total Equalized Value of Exemptions	Percent of Value Exempted
10100	SPEC DIST USED FOR PURPOSE EST	RPTL 410	4	521,569	0.06
12100	NYS - GENERALLY	RPTL 404(1)	30	1,783,409	0.20
13100	CO - GENERALLY	RPTL 406(1)	15	514,329	0.06
13500	TOWN - GENERALLY	RPTL 406(1)	7	880,694	0.10
13510	TOWN - CEMETERY LAND	RPTL 446	3	3,167	0.00
13800	SCHOOL DISTRICT	RPTL 408	1	151	0.00
13870	SPEC DIST USED FOR PURPOSE EST	RPTL 410	13	1,765,611	0.19
14100	USA - GENERALLY	RPTL 400(1)	3	113,122	0.01
18020	MUNICIPAL INDUSTRIAL DEV AGENC	RPTL 412-a	4	38,158,371	4.20
25110	NONPROF CORP - RELIG(CONST PRO	RPTL 420-a	19	5,326,244	0.59
25120	NONPROF CORP - EDUCL(CONST PRO	RPTL 420-a	30	1,480,845	0.16
25130	NONPROF CORP - CHAR (CONST PRO	RPTL 420-a	1	132,127	0.01
25220	NONPROF CORP-CEMETERY	RPTL 420(1)(a)	1	58,824	0.01
25230	NONPROF CORP - MORAL/MENTAL IM	RPTL 420-a	7	3,006,335	0.33
25300	NONPROF CORP - SPECIFIED USES	RPTL 420-b	1	115,083	0.01
26100	VETERANS ORGANIZATION	RPTL 452	3	301,357	0.03
27350	PRIVATELY OWNED CEMETERY LAND	RPTL 446	6	20,362	0.00
29700	PROP WITHDRAWN FROM FORECLOSUR	RPTL 1138	1	151	0.00
32252	NYS OWNED REFORESTATION LAND	RPTL 534	7	981,448	0.11
33201	TAX SALE - COUNTY OWNED	RPTL 406(5)	59	1,697,436	0.19
41101	VETS EX BASED ON ELIGIBLE FUND	RPTL 458(1)	12	55,042	0.01
41121	ALT VET EX-WAR PERIOD-NON-COMB	RPTL 458-a	186	3,825,603	0.42
41131	ALT VET EX-WAR PERIOD-COMBAT	RPTL 458-a	198	6,694,621	0.74
41141	ALT VET EX-WAR PERIOD-DISABILI	RPTL 458-a	63	2,367,961	0.26
41161	COLD WAR VETERANS (15%)	RPTL 458-b	29	318,747	0.04
41171	COLD WAR VETERANS (DISABLED)	RPTL 458-b	1	7,926	0.00
41690	VOLUNTEER FIREFIGHTERS AND AMB	RPTL 466-c,d,e,f,g,h&i	1	2,756	0.00
41691	VOLUNTEER FIREFIGHTERS AND AMB	RPTL 466-c,d,e,f,g,h&i	7	19,290	0.00
41700	AGRICULTURAL BUILDING	RPTL 483	4	99,698	0.01
41720	AGRICULTURAL DISTRICT	AG-MKTS L 305	25	1,085,727	0.12

NYS - Real Property System County of Sullivan Town of Mamakating SWIS Code - 484089

Amount, if any, attributable to payments in lieu of taxes:

Assessor's Report - 2013 - Current Year File S495 Exemption Impact Report County Detail Report

RPS221/V04/L001
Date/Time - 9/20/2013 16:05:25
Total Assessed Value 602,807,037
Uniform Percentage 66.30

Equalized Total Assessed Value 909,211,217

Exemption Code	Exemption Name	Statutory Authority	Number of Exemptions	Total Equalized Value of Exemptions	Percent of Valu Exempted
41730	AGRIC LAND-INDIV NOT IN AG DIS	AG MKTS L 306	5	95,484	0.0
41800	PERSONS AGE 65 OR OVER	RPTL 467	75	3,924,198	0.4
41801	PERSONS AGE 65 OR OVER	RPTL 467	18	830,867	0.0
47460	FOREST LAND CERTD AFTER 8/74	RPTL 480-a	115	7,792,810	3.0
49500	SOLAR OR WIND ENERGY SYSTEM	RPTL 487	1	49,170	0.0
50000	SYSTEM CODE	STATUTORY AUTH NOT DEFINED	1	151	0.0
50001	SYSTEM CODE	STATUTORY AUTH NOT DEFINED	4	14,510	0.0
50005	SYSTEM CODE	STATUTORY AUTH NOT DEFINED	1	14,374	0.0
Total Exemptic System Exemp	ons Exclusive of otions:		955	84.030.534	9.2
Total System E	Exemptions:		6	29,035	0.0
Totals:			961	84,059,569	9.2

NYS - Real Property System County of Sullivan **Town of Neversink** SWIS Code - 484200

Assessor's Report - 2013 - Current Year File S495 Exemption Impact Report **County Detail Report**

RPS221/V04/L001 Date/Time - 9/20/2013 16:05:25 35,598,250 **Total Assessed Value**

3.90

Uniform Percentage

Equalized Total Assessed Value 912,775,641

Exemption Code	Exemption Name	Statutory Authority	Number of Exemptions	Total Equalized Value of Exemptions	Percent of Value Exempted
10100	SPEC DIST USED FOR PURPOSE EST	RPTL 410	3	2,248,718	0.25
13500	TOWN - GENERALLY	RPTL 406(1)	13	3,884,615	0.43
13800	SCHOOL DISTRICT	RPTL 408	6	54,923,077	6.02
14100	USA - GENERALLY	RPTL 400(1)	1	1,378,205	0.15
14110	USA - SPECIFIED USES	STATE L 54	1	25,641	0.00
18020	MUNICIPAL INDUSTRIAL DEV AGENC	RPTL 412-a	2	29,153,846	3.19
25110	NONPROF CORP - RELIG(CONST PRO	RPTL 420-a	10	2,044,872	0.22
25230	NONPROF CORP - MORAL/MENTAL IM	RPTL 420-a	1	205,128	0.02
25300	NONPROF CORP - SPECIFIED USES	RPTL 420-b	1	1,282,051	0.14
26050	AGRICULTURAL SOCIETY	RPTL 450	1	352,564	0.04
27350	PRIVATELY OWNED CEMETERY LAND	RPTL 446	11	692,949	0.08
33200	TAX SALE - COUNTY OWNED	RPTL 406(5)	1	641	0.00
41101	VETS EX BASED ON ELIGIBLE FUND	RPTL 458(1)	40	2,440,000	0.27
41121	ALT VET EX-WAR PERIOD-NON-COMB	RPTL 458-a	77	1,188,590	0.13
41131	ALT VET EX-WAR PERIOD-COMBAT	RPTL 458-a	58	1,403,615	0.15
41141	ALT VET EX-WAR PERIOD-DISABILI	RPTL 458-a	18	305,282	0.03
41161	COLD WAR VETERANS (15%)	RPTL 458-b	16	182,590	0.02
41162	COLD WAR VETERANS (15%)	RPTL 458-b	12	133,205	0.01
41690	VOLUNTEER FIREFIGHTERS AND AMB	RPTL 466-c,d,e,f,g,h&i	41	116,026	0.01
41700	AGRICULTURAL BUILDING	RPTL 483	5	56,410	0.01
41720	AGRICULTURAL DISTRICT	AG-MKTS L 305	53	1,439,590	0.16
41800	PERSONS AGE 65 OR OVER	RPTL 467	31	986,667	0.11
47450	FOREST/REF LAND - FISHER ACT	RPTL 480	25	1,955,128	0.21
47460	FOREST LAND CERTD AFTER 8/74	RPTL 480-a	41	941,974	0.10

NYS - Real Property System County of Sullivan Town of Neversink SWIS Code - 484200

Assessor's Report - 2013 - Current Year File S495 Exemption Impact Report County Detail Report

RPS221/V04/L001 Date/Time - 9/20/2013 16:05:25

Total Assessed Value

35,598,250 3.90

Uniform Percentage

Equalized Total Assessed Value 912,775,641

Code Name	tion	Statutory Authority	Number of Exemptions	Total Equalized Value of Exemptions	Percent of Value Exempted
50000 SYSTE	M CODE	STATUTORY AUTH NOT DEFINED	1	17,949	0.00
Total Exemptions Exclus System Exemptions:	vive of				11.76
,			468 1	107,341,385 17,949	0.00
Total System Exemptions	s:				
Totals:			469	107,359,333	11.76
Values have been equality for municipal services.	zed using the Uniform Percentage of	Value. The Exempt amounts do not take i	nto consideration, pay	ments in lieu of taxes or other payment	s

NYS - Real Property System County of Sullivan Town of Rockland SWIS Code - 484400

Assessor's Report - 2013 - Current Year File S495 Exemption Impact Report County Detail Report

RPS221/V04/L001
Date/Time - 9/20/2013 16:05:25
Total Assessed Value 307,322,269
Uniform Percentage 68.50

Equalized Total Assessed Value 448,645,648

Exemption Code	Exemption Name	Statutory Authority	Number of Exemptions	Total Equalized Value of Exemptions	Percent of Value Exempted
10100	SPEC DIST USED FOR PURPOSE EST	RPTL 410	5	2,068,613	0.46
12100	NYS - GENERALLY	RPTL 404(1)	16	1,855,620	0.41
13100	CO - GENERALLY	RPTL 406(1)	7	322,044	0.07
13500	TOWN - GENERALLY	RPTL 406(1)	33	2,541,022	0.57
13741	VG O/S LIMITS - SEWER OR WATER	RPTL 406(3)	1	209,781	0.05
13800	SCHOOL DISTRICT	RPTL 408	3	18,705,547	4.17
14110	USA - SPECIFIED USES	STATE L 54	2	432,555	0.10
18020	MUNICIPAL INDUSTRIAL DEV AGENC	RPTL 412-a	2	890,949	0.20
21600	RES OF CLERGY - RELIG CORP OWN	RPTL 462	1	137,518	0.03
25110	NONPROF CORP - RELIG(CONST PRO	RPTL 420-a	18	9,982,920	2.23
25120	NONPROF CORP - EDUCL(CONST PRO	RPTL 420-a	6	1,134,307	0.25
25210	NONPROF CORP - HOSPITAL	RPTL 420-a	2	336,204	0.07
25230	NONPROF CORP - MORAL/MENTAL IM	RPTL 420-a	1	2,275,912	0.51
25300	NONPROF CORP - SPECIFIED USES	RPTL 420-b	12	2,946,263	0.66
26100	VETERANS ORGANIZATION	RPTL 452	2	91,533	0.02
26400	INC VOLUNTEER FIRE CO OR DEPT	RPTL 464(2)	3	467,299	0.10
27350	PRIVATELY OWNED CEMETERY LAND	RPTL 446	25	375,036	0.08
33201	TAX SALE - COUNTY OWNED	RPTL 406(5)	8	323,504	0.07
41101	VETS EX BASED ON ELIGIBLE FUND	RPTL 458(1)	5	12,905	0.00
41121	ALT VET EX-WAR PERIOD-NON-COMB	RPTL 458-a	97	1,663,531	0.37
41131	ALT VET EX-WAR PERIOD-COMBAT	RPTL 458-a	81	2,257,771	0.50
41141	ALT VET EX-WAR PERIOD-DISABILI	RPTL 458-a	20	464,945	0.10
41161	COLD WAR VETERANS (15%)	RPTL 458-b	14	158,715	0.04
41171	COLD WAR VETERANS (DISABLED)	RPTL 458-b	1	7,285	0.00
41690	VOLUNTEER FIREFIGHTERS AND AMB	RPTL 466-c,d,e,f,g,h&i	1	2,847	0.00
41700	AGRICULTURAL BUILDING	RPTL 483	4	216,058	0.05
41720	AGRICULTURAL DISTRICT	AG-MKTS L 305	21	1,449,377	0.32
41730	AGRIC LAND-INDIV NOT IN AG DIS	AG MKTS L 306	4	228,641	0.05
41800	PERSONS AGE 65 OR OVER	RPTL 467	63	2,154,985	0.48
44210	HOME IMPROVEMENTS	RPTL 421-f	25	625,622	0.14

NYS - Real Property System County of Sullivan Town of Rockland SWIS Code - 484400

Assessor's Report - 2013 - Current Year File S495 Exemption Impact Report County Detail Report

RPS221/V04/L001
Date/Time - 9/20/2013 16:05:25
Total Assessed Value 307,322,269
Uniform Percentage 68.50

Equalized Total Assessed Value 448,645,648

Exemption Code	Exemption Name	Statutory Authority	Number of Exemptions	Total Equalized Value of Exemptions	Percent of Value Exempted
47460	FOREST LAND CERTD AFTER 8/74	RPTL 480-a	91	6,268,620	1.4
47610	BUSINESS INVESTMENT PROPERTY P	RPTL 485-b	6	97,577	0.03
47611	BUSINESS INVESTMENT PROPERTY P	RPTL 485-b	1	54,745	0.0
48650	LTD PROF HOUSING CO	P H FI L 33,556,654-a	1	6,798,686	1.5
48670	REDEVELOPMENT HOUSING CO	P H FI L 125 & 127	1	2,065,109	0.4
50001	SYSTEM CODE	STATUTORY AUTH NOT DEFINED	3	0	0.0
50005	SYSTEM CODE	STATUTORY AUTH NOT DEFINED	1	0	0.00
Total Exempt System Exem	cions Exclusive of options:		583	69,624,047	15.5
Total System	Exemptions:		4	0	0.0
Totals:			587	69,624,047	15.5
Values have l	been equalized using the Uniform Percentage of	Value. The Exempt amounts do not take i	nto consideration, pay	ments in lieu of taxes or other payme	nts

NYS - Real Property System County of Sullivan Town of Thompson - 4846 Village of Monticello SWIS Code - 484601

Assessor's Report - 2013 - Current Year File S495 Exemption Impact Report County Detail Report

RPS221/V04/L001
Date/Time - 9/20/2013 16:05:25
Total Assessed Value 296,625,362
Uniform Percentage 86.00

Equalized Total Assessed Value 344,913,212

Exemption Code	Exemption Name	Statutory Authority	Number of Exemptions	Total Equalized Value of Exemptions	Percent of Value Exempted
12100	NYS - GENERALLY	RPTL 404(1)	3	1,338,721	0.39
13100	CO - GENERALLY	RPTL 406(1)	6	21,612,907	6.27
13500	TOWN - GENERALLY	RPTL 406(1)	1	232,558	0.07
13650	VG - GENERALLY	RPTL 406(1)	23	6,626,628	1.92
13740	VG O/S LIMITS - SEWER OR WATER	RPTL 406(3)	3	3,280,233	0.95
13800	SCHOOL DISTRICT	RPTL 408	5	18,984,186	5.50
13890	PUBLIC AUTHORITY - LOCAL	RPTL 412	2	3,055,116	0.89
14110	USA - SPECIFIED USES	STATE L 54	1	578,605	0.17
18020	MUNICIPAL INDUSTRIAL DEV AGENC	RPTL 412-a	8	7,488,372	2.17
21600	RES OF CLERGY - RELIG CORP OWN	RPTL 462	1	50,814	0.01
25110	NONPROF CORP - RELIG(CONST PRO	RPTL 420-a	28	9,105,116	2.64
25120	NONPROF CORP - EDUCL(CONST PRO	RPTL 420-a	5	2,756,512	0.80
25130	NONPROF CORP - CHAR (CONST PRO	RPTL 420-a	5	2,860,000	0.83
25230	NONPROF CORP - MORAL/MENTAL IM	RPTL 420-a	12	3,093,721	0.90
25300	NONPROF CORP - SPECIFIED USES	RPTL 420-b	2	413,372	0.12
26100	VETERANS ORGANIZATION	RPTL 452	2	162,791	0.05
27350	PRIVATELY OWNED CEMETERY LAND	RPTL 446	4	197,442	0.06
28100	NOT-FOR-PROFIT HOUSING CO	RPTL 422	1	3,975,814	1.15
28120	NOT-FOR-PROFIT HOUSING CO	RPTL 422	1	589,070	0.17
33201	TAX SALE - COUNTY OWNED	RPTL 406(5)	40	4,660,465	1.35
41101	VETS EX BASED ON ELIGIBLE FUND	RPTL 458(1)	8	32,209	0.01
41121	ALT VET EX-WAR PERIOD-NON-COMB	RPTL 458-a	54	811,222	0.24
41131	ALT VET EX-WAR PERIOD-COMBAT	RPTL 458-a	40	1,008,942	0.29
41141	ALT VET EX-WAR PERIOD-DISABILI	RPTL 458-a	11	440,240	0.13
41161	COLD WAR VETERANS (15%)	RPTL 458-b	4	44,312	0.01
41171	COLD WAR VETERANS (DISABLED)	RPTL 458-b	1	27,035	0.01
41400	CLERGY	RPTL 460	3	5,233	0.00
41692	VOLUNTEER FIREFIGHTERS AND AMB	RPTL 466-c,d,e,f,g,h&i	1	2,770	0.00
41800	PERSONS AGE 65 OR OVER	RPTL 467	42	1,483,199	0.43
41801	PERSONS AGE 65 OR OVER	RPTL 467	1	35,733	0.01

NYS - Real Property System County of Sullivan Town of Thompson - 4846 Village of Monticello SWIS Code - 484601

Assessor's Report - 2013 - Current Year File S495 Exemption Impact Report County Detail Report

RPS221/V04/L001
Date/Time - 9/20/2013 16:05:25
Total Assessed Value 296,625,362
Uniform Percentage 86.00

Equalized Total Assessed Value 344,913,212

Exemption Code	Exemption Name	Statutory Authority	Number of Exemptions	Total Equalized Value of Exemptions	Percent of Value Exempted
47610	BUSINESS INVESTMENT PROPERTY P	RPTL 485-b	6	787,958	0.2
48670	REDEVELOPMENT HOUSING CO	P H FI L 125 & 127	1	1,208,372	0.3
50000	SYSTEM CODE	STATUTORY AUTH NOT DEFINED	2	293,953	0.0
System Exemp			325	96,949,665	28.1 0.0
Total System I	exemptions:		2	293,953	
Totals:			327	97,243,619	28.1
	een equalized using the Uniform Percentage of services.	Value. The Exempt amounts do not take i	nto consideration, pay	ments in lieu of taxes or other paymer	nts

Page 34 of 38

NYS - Real Property System County of Sullivan Town of Thompson SWIS Code - 484689

Assessor's Report - 2013 - Current Year File S495 Exemption Impact Report County Detail Report

RPS221/V04/L001
Date/Time - 9/20/2013 16:05:25
Total Assessed Value 1,159,001,093
Uniform Percentage 86.00

Equalized Total Assessed Value 1,347,675,690

Exemption Code	Exemption Name	Statutory Authority	Number of Exemptions	Total Equalized Value of Exemptions	Percent of Value Exempted
12100	NYS - GENERALLY	RPTL 404(1)	2	21,163	0.00
12350	PUBLIC AUTHORITY - STATE	RPTL 412	2	119,767	0.01
13100	CO - GENERALLY	RPTL 406(1)	8	373,023	0.03
13240	CO O/S LIMITS - SEWER OR WATER	RPTL 406(3)	1	151,512	0.01
13350	CITY - GENERALLY	RPTL 406(1)	1	3,815,349	0.28
13500	TOWN - GENERALLY	RPTL 406(1)	22	42,958,256	3.19
13730	VG O/S LIMITS - SPECIFIED USES	RPTL 406(2)	3	227,791	0.02
13740	VG O/S LIMITS - SEWER OR WATER	RPTL 406(3)	9	1,613,953	0.12
13870	SPEC DIST USED FOR PURPOSE EST	RPTL 410	3	945,000	0.07
18020	MUNICIPAL INDUSTRIAL DEV AGENC	RPTL 412-a	11	37,257,093	2.76
21600	RES OF CLERGY - RELIG CORP OWN	RPTL 462	2	604,244	0.04
25110	NONPROF CORP - RELIG(CONST PRO	RPTL 420-a	31	19,143,256	1.42
25120	NONPROF CORP - EDUCL(CONST PRO	RPTL 420-a	37	46,109,070	3.42
25130	NONPROF CORP - CHAR (CONST PRO	RPTL 420-a	3	3,310,814	0.25
25210	NONPROF CORP - HOSPITAL	RPTL 420-a	1	40,697,674	3.02
25220	NONPROF CORP-CEMETERY	RPTL 420(1)(a)	2	930	0.00
25230	NONPROF CORP - MORAL/MENTAL IM	RPTL 420-a	11	3,537,674	0.26
25300	NONPROF CORP - SPECIFIED USES	RPTL 420-b	7	8,135,116	0.60
26400	INC VOLUNTEER FIRE CO OR DEPT	RPTL 464(2)	2	175,698	0.01
27350	PRIVATELY OWNED CEMETERY LAND	RPTL 446	24	508,372	0.04
33201	TAX SALE - COUNTY OWNED	RPTL 406(5)	56	4,158,140	0.31
41101	VETS EX BASED ON ELIGIBLE FUND	RPTL 458(1)	19	55,145	0.00
41121	ALT VET EX-WAR PERIOD-NON-COMB	RPTL 458-a	192	3,886,547	0.29
41131	ALT VET EX-WAR PERIOD-COMBAT	RPTL 458-a	114	3,684,473	0.27
41141	ALT VET EX-WAR PERIOD-DISABILI	RPTL 458-a	50	1,604,538	0.12
41161	COLD WAR VETERANS (15%)	RPTL 458-b	36	395,867	0.03
41171	COLD WAR VETERANS (DISABLED)	RPTL 458-b	2	45,007	0.00
41300	PARAPLEGIC VETS	RPTL 458(3)	1	196,047	0.01
41400	CLERGY	RPTL 460	4	6,977	0.00
41692	VOLUNTEER FIREFIGHTERS AND AMB	RPTL 466-c,d,e,f,g,h&i	4	11,079	0.00

NYS - Real Property System County of Sullivan Town of Thompson SWIS Code - 484689

Amount, if any, attributable to payments in lieu of taxes:

Assessor's Report - 2013 - Current Year File S495 Exemption Impact Report **County Detail Report**

RPS221/V04/L001 Date/Time - 9/20/2013 16:05:25 **Total Assessed Value** 1,159,001,093

Uniform Percentage

86.00

Equalized Total Assessed Value 1,347,675,690

Exemption Code	Exemption Name	Statutory Authority	Number of Exemptions	Total Equalized Value of Exemptions	Percent of Value Exempted
41700	AGRICULTURAL BUILDING	RPTL 483	1	37,209	0.0
41730	AGRIC LAND-INDIV NOT IN AG DIS	AG MKTS L 306	6	464,828	0.03
41800	PERSONS AGE 65 OR OVER	RPTL 467	74	3,085,128	0.23
41801	PERSONS AGE 65 OR OVER	RPTL 467	1	73,517	0.01
44210	HOME IMPROVEMENTS	RPTL 421-f	1	2,283	0.00
47460	FOREST LAND CERTD AFTER 8/74	RPTL 480-a	29	2,668,271	0.20
47610	BUSINESS INVESTMENT PROPERTY P	RPTL 485-b	10	2,038,291	0.15
50000	SYSTEM CODE	STATUTORY AUTH NOT DEFINED	3	31,744	0.00
Total Exempti System Exem	ions Exclusive of ptions:		782	232,119,102	17.22
Total System	Exemptions:		3	31,744	0.00
Totals:	·		785	232,150,847	17.23
Values have b	peen equalized using the Uniform Percentage of services.	Value. The Exempt amounts do not take i	nto consideration, pay	ments in lieu of taxes or other payme	nts

NYS - Real Property System County of Sullivan Town of Tusten SWIS Code - 484800

Assessor's Report - 2013 - Current Year File S495 Exemption Impact Report County Detail Report

RPS221/V04/L001
Date/Time - 9/20/2013 16:05:25
Total Assessed Value 143,328,593
Uniform Percentage 55.75

Equalized Total Assessed Value 257,091,647

Exemption Code	Exemption Name	Statutory Authority	Number of Exemptions	Total Equalized Value of Exemptions	Percent of Value Exempted
10100	SPEC DIST USED FOR PURPOSE EST	RPTL 410	3	547,265	0.21
12100	NYS - GENERALLY	RPTL 404(1)	1	37,309	0.01
13100	CO - GENERALLY	RPTL 406(1)	1	198,386	0.08
13500	TOWN - GENERALLY	RPTL 406(1)	18	2,877,848	1.12
13570	TOWN O/S LIMITS - SPECIFIED US	RPTL 406(2)	4	717	0.00
13800	SCHOOL DISTRICT	RPTL 408	2	1,387,265	0.54
18020	MUNICIPAL INDUSTRIAL DEV AGENC	RPTL 412-a	4	13,596,592	5.29
25110	NONPROF CORP - RELIG(CONST PRO	RPTL 420-a	5	1,359,821	0.53
25120	NONPROF CORP - EDUCL(CONST PRO	RPTL 420-a	1	224,215	0.09
25130	NONPROF CORP - CHAR (CONST PRO	RPTL 420-a	15	11,583,677	4.51
25230	NONPROF CORP - MORAL/MENTAL IM	RPTL 420-a	5	2,128,789	0.83
25300	NONPROF CORP - SPECIFIED USES	RPTL 420-b	1	389,776	0.15
26400	INC VOLUNTEER FIRE CO OR DEPT	RPTL 464(2)	2	639,103	0.25
27350	PRIVATELY OWNED CEMETERY LAND	RPTL 446	8	258,475	0.10
29700	PROP WITHDRAWN FROM FORECLOSUR	RPTL 1138	5	13,274	0.01
41121	ALT VET EX-WAR PERIOD-NON-COMB	RPTL 458-a	51	1,191,177	0.46
41131	ALT VET EX-WAR PERIOD-COMBAT	RPTL 458-a	47	1,721,530	0.67
41141	ALT VET EX-WAR PERIOD-DISABILI	RPTL 458-a	11	362,117	0.14
41161	COLD WAR VETERANS (15%)	RPTL 458-b	11	138,969	0.05
41171	COLD WAR VETERANS (DISABLED)	RPTL 458-b	2	24,924	0.01
41690	VOLUNTEER FIREFIGHTERS AND AMB	RPTL 466-c,d,e,f,g,h&i	31	98,422	0.04
41692	VOLUNTEER FIREFIGHTERS AND AMB	RPTL 466-c,d,e,f,g,h&i	2	6,350	0.00
41700	AGRICULTURAL BUILDING	RPTL 483	5	173,094	0.07
41720	AGRICULTURAL DISTRICT	AG-MKTS L 305	10	526,755	0.20
41800	PERSONS AGE 65 OR OVER	RPTL 467	34	2,131,871	0.83
41805	PERSONS AGE 65 OR OVER	RPTL 467	5	335,107	0.13
44210	HOME IMPROVEMENTS	RPTL 421-f	3	116,413	0.05
46450	INC ASSN OF VOLUNTEER FIREMEN	RPTL 464(1)	1	6,637	0.00
47460	FOREST LAND CERTD AFTER 8/74	RPTL 480-a	44	7,488,719	2.91

NYS - Real Property System County of Sullivan Town of Tusten SWIS Code - 484800

Assessor's Report - 2013 - Current Year File S495 Exemption Impact Report County Detail Report

RPS221/V04/L001
Date/Time - 9/20/2013 16:05:25
Total Assessed Value 143,328,593
Uniform Percentage 55.75

Uniform Percentage

Equalized Total Assessed Value 257,091,647

Exemption Code	Exemption Name	Statutory Authority	Number of Exemptions	Total Equalized Value of Exemptions	Percent of Value Exempted
47610	BUSINESS INVESTMENT PROPERTY P	RPTL 485-b	2	15,089	0.01
Total Exemption System Exempt			201	40.570.000	19.28
			334	49,579,683	0.00
Total System E:	cemptions:		0	0	
Totals:			334	49,579,683	19.28
Values have be	en equalized using the Uniform Percentage of	Value. The Exempt amounts of	lo not take into consideration, pay	rments in lieu of taxes or other paymen	nts

THIS PAGE INTENTIONALLY LEFT BLANK



County of Sullivan 2014-2019Adopted Capital Budget Plan

Joshua A. Potosek

County Manager

Janet Young

Deputy Commissioner of Management & Budget

2014 Adopted Capital Budget - Summary

	Tota	I Acquisition				County Ap	pro	priation				State		Federal		
		Cost		Operating		Short Term		Long Term		Existing	R	eimbursement	R	eimbursement		Other
Equipment Adult Care Center	Φ	67.050	ф	67.050	Φ		Φ		Φ		Φ		Φ		Φ	
Division of Public Works	\$	67,950 875,500		67,950 7,500		-	\$		\$ \$	-	\$ \$	-	\$		\$ \$	-
Division of Public Works Division of Public Works - Solid Waste	Φ	768,000		81,000	\$ \$	-	\$ \$	868,000 687,000	\$ \$	-	Ф \$	-	Ф \$		Ф \$	-
MIS	Φ	800,000		61,000	φ \$	-	φ \$	007,000	φ \$	-	φ \$		φ \$		φ \$	800,000
Sheriff's Dept.	Φ	175,000		-	φ \$	-	φ \$	-	φ \$	-	φ \$	-	φ \$		Τ.	600,000
Siletili s Dept.	φ				·	-	φ	-	φ	-	φ	-	φ			-
Total Equipment	\$	2,686,450	\$	156,450	\$	•	\$	1,555,000	\$	-	\$	-	\$	175,000	\$	800,000
Vehicles																
Community Services	\$	16,480	\$	16,480	\$	-	\$	-	\$	-	\$	-	\$	- ;	\$	-
Department of Family Services	\$	61,000	\$	15,494	\$	-	\$	-	\$	-	\$	25,173	\$	20,333	\$	-
Division of Public Works	\$	777,000	\$	-	\$	-	\$	777,000	\$	-	\$	-	\$	-	\$	-
Division of Public Works - Solid Waste	\$	130,000		-	\$	-	\$	130,000	\$	-	\$	-	\$	-	\$	-
Sheriff's Dept.	\$	112,000		112,000	\$	-	\$	-	\$	-	\$	-	\$	-	\$	-
Transportation	\$	80,000	\$	-	\$	-	\$	80,000	\$	-	\$	-	\$	-	\$	-
Total Vehicles	\$	1,176,480	\$	143,974	\$	-	\$	987,000	\$	-	\$	25,173	\$	20,333	\$	-
Buildings																
Adult Care Center	\$	610,000	\$	-	\$	-	\$	-	\$	610,000	\$	-	\$	-	\$	-
Division of Public Works	\$	2,065,000	\$	-	\$	-	\$	439,000	\$	-	\$	150,000	\$			1,140,000
Division of Public Works - Airport	\$	1,138,000	\$	-	\$	-	\$	97,000	\$	-	\$	498,000	\$	543,000	\$	-
Division of Public Works - Parks	\$	250,000	\$	-	\$	-	\$	215,000	\$	-	\$	-	\$	- ;	\$	35,000
Division of Public Works - Solid Waste	\$	125,000	\$	125,000	\$	-	\$	-	\$	-	\$	-	\$	- ;	\$	-
E-911	\$	9,451,220	\$	-	\$	-	\$	8,071,220	\$	-	\$	1,200,000	\$	- ;	\$	180,000
Emergency Mgmt	\$	77,000	\$	-	\$	-	\$	-	\$	77,000	\$	-	\$	-	\$	-
Total Buildings	\$	13,716,220	\$	125,000	\$	-	\$	8,822,220	\$	687,000	\$	1,848,000	\$	879,000	\$	1,355,000
Highways and Bridges																
DPW	\$	13,511,200	\$	-	\$	-	\$	6,264,750	\$	-	\$	3,210,000	\$	3,556,450	\$	480,000
Total Highways and Bridges	\$	13,511,200	\$	-	\$	•	\$	6,264,750	\$	-	\$	3,210,000	\$	3,556,450	\$	480,000
Flood Remediation & Stream Maintenance	\$	100,000	\$	100,000	\$	-	\$	-	\$	-	\$	-	\$	- :	\$	-
2014 Grand Total	\$	31,190,350	\$	525,424	\$	-	\$	17,628,970	\$	687,000	\$	5,083,173	\$	4,630,783	\$	2,635,000

2015 Adopted Capital Budget - Summary

	Tota	I Acquisition				County App	rop	riation				State		Federal	
		Cost		Operating		Short Term	Ĺ	₋ong Term		Existing	R	eimbursement	R	eimbursement	Other
Equipment	•	04.050		04.050	•	,	•		Φ.		•		•	Φ.	
Adult Care Center	\$	81,950	\$	81,950			\$	-	\$	-	\$	-	\$	- \$	-
DFS	\$	-	\$	-	\$		\$	-	\$	-	\$	-	\$	- \$	-
Division of Public Works	\$	367,000	\$	12,500	\$ \$		\$	354,500	\$	-	\$ \$	-	\$ \$	- \$ - \$	-
Division of Public Works - Airport Division of Public Works - Solid Waste	\$ \$	238,000	Ф	58,000	\$		\$ \$	100.000	\$ \$	-	\$	-	\$	- \$ - \$	-
Public Health	\$ \$		\$	7,197			ֆ \$	180,000	*	-		4,048		- 5 - \$	-
Public Health	Ф	11,245	\$	7,197	Ф	- ;	Ф	-	\$	-	\$	4,048	Ф	- ф	-
Total Equipment	\$	698,195	\$	159,647	\$	- ;	\$	534,500	\$	-	\$	4,048	\$	- \$	-
Vehicles															
County Clerk - DMV	\$	18,500	\$	18,500	\$	- ;	\$	-	\$	-	\$	-	\$	- \$	-
Department of Family Services	\$	82,403	\$	20,930	\$	- (\$	-	\$	-	\$	34,008	\$	27,465 \$	-
Division of Public Works	\$	937,500	\$	-	\$	- (\$	937,500	\$	-	\$	-	\$	- \$	-
Division of Public Works - Airport	\$	67,000	\$	-	\$	- (\$	67,000	\$	-	\$	-	\$	- \$	-
Public Health Nursing	\$	112,920	\$	112,920	\$	- :	\$	-	\$	-	\$	-	\$	- \$	-
Sheriff's Dept.	\$	168,000	\$	168,000	\$	- :	\$	-	\$	-	\$	-	\$	- \$	-
Transportation	\$	75,000	\$	-	\$	- ;	\$	75,000	\$	-	\$	-	\$	- \$	-
Total Vehicles	\$	1,461,323	\$	320,350	\$	- ;	\$	1,079,500	\$	-	\$	34,008	\$	27,465 \$	-
Buildings															
Adult Care Center	\$	195,000	\$	65,000	\$	- :	\$	130,000	\$	-	\$	-	\$	- \$	-
Department of Family Services	\$	3,000,000	\$	-	\$	- :	\$	-	\$	-	\$	-	\$	- \$	3,000,000
Division of Public Works	\$	1,590,000	\$	30,000	\$	50,000	\$	1,250,800	\$	-	\$	80,000	\$	179,200 \$	-
Division of Public Works - Airport	\$	450,000	\$	79,500		- :	\$	-	\$	-	\$	19,500	\$	351,000 \$	-
Division of Public Works - Parks	\$	100,000	\$	100,000		- (\$	-	\$	-	\$	-	\$	- \$	-
Division of Public Works - Solid Waste	\$	540,000	\$	125,000			\$	415,000	\$	-	\$	-	\$	- \$	-
E-911	\$	1,052,740	\$	-	\$		\$	1,052,740	\$	-	\$	-	\$		-
Emergency Mgmt	\$	50,000	\$	50,000	\$	- :	\$	-	\$	-	\$	-	\$	- \$	-
Total Buildings	\$	6,977,740	\$	449,500	\$	50,000	\$	2,848,540	\$		\$	99,500	\$	530,200 \$	3,000,000
Highways and Bridges															
DPW	\$	13,215,000	\$	-	\$	- :	\$	8,252,000	\$	-	\$	2,545,000	\$	1,350,000 \$	1,068,000
Total Highways and Bridges	\$	13,215,000	\$	-	\$	- (\$	8,252,000	\$	-	\$	2,545,000	\$	1,350,000 \$	1,068,000
Flood Remediation & Stream Maintenance	\$	200,000	\$	200,000	\$	- !	\$	-	\$	-	\$	-	\$	- \$	-
2015 Grand Total	\$	22,552,258	\$	1,129,497	\$	50,000	\$	12,714,540	\$		\$	2,682,556	\$	1,907,665 \$	 4,068,000

2016 Adopted Capital Budget - Summary

Cost Operating Short Term Long Term Existing Relimbursement Relimbursement Other		Tota	I Acquisition				County Appr	ropr	riation				State		Federal	
Adult Care Center \$ 74,450 \$ 74,450 \$ -\$ \$ -\$ \$ -\$ \$ -\$ \$ \$ \$			Cost		Operating		Short Term	Ĺ	ong Term		Existing		Reimbursement	I	Reimbursement	Other
Adult Care Center \$ 74,450 \$ 74,450 \$ -\$ \$ -\$ \$ -\$ \$ -\$ \$ \$ \$	- · · · · · ·															
Division of Public Works - Solid Waste \$ 840,200 \$ 8,200 \$ - \$ 822,000 \$ - \$ - \$ - \$ - \$ - \$ \$ - \$		Ф	74.450	φ.	74.450	Φ		Φ		Φ		đ			Φ.	
Total Equipment		ф	,		,					*	-			,	,	
Total Equipment		Φ			,				,							
Vehicles Department of Family Services \$ 83.896 \$ 21,310 \$ - \$ - \$ - \$ 34,623 \$ 27,963 \$ - \$ - \$ 5 1,000 \$ - \$ 1,000 \$ 1,000 \$ - \$ 1,000 \$ - \$ 1,000 \$ - \$ 1,000 \$ - \$ 1,000 \$ - \$ 1,000 \$ - \$ 1,000 \$ - \$ 1,000 \$ 1,000 \$ 1,000 \$ 1,000 \$ 1,000 \$ 1,000 \$ 1,000 \$ 1,000 \$ 1,000 \$ 1,000 \$ 1,000 \$ 1,000 \$ 1,000 \$ 1,000 \$ 1,000 \$	Division of Lubiic Works - Solid Waste	Ψ	372,000	Ψ		Ψ	- `	Ψ	372,000	Ψ		4	, -	4	- ψ	
Department of Family Services \$ 83,896 \$ 21,310 \$ - \$ - \$ - \$ \$ 34,623 \$ 27,963 \$ \$	Total Equipment	\$	1,286,650	\$	82,650	\$	- (\$	1,204,000	\$	-	\$	-	,	- \$	
Department of Family Services \$ 83,896 \$ 21,310 \$ - \$ - \$ - \$ \$ 34,623 \$ 27,963 \$ \$	Vehicles															
Division of Public Works		\$	83,896	\$	21,310	\$	- (\$	-	\$	-	9	34,623	9	27,963 \$	-
Division of Public Works - Airport	•	\$,		-				917,000	\$	-		*			
Public Health Nursing	Division of Public Works - Airport	\$			-	\$	- (\$			-	\$	-	9	- \$	-
Sheriff's Dept: \$ 336,000 \$ 336,000 \$ - \$ - \$ - \$ - \$ - \$ \$ - \$ \$ - \$ \$ - \$ \$	E911	\$	100,000	\$	100,000	\$	- 9	\$	-	\$	-	\$	-	9	- \$	-
Total Vehicles	Public Health Nursing	\$	118,560	\$	111,446	\$	- 9	\$	-	\$	-	\$	7,114	9	- \$	-
Buildings Adult Care Center \$ 95,000 \$ 45,000 \$ - \$ 50,000 \$ - \$ - \$ - \$ - \$ - \$ - \$	Sheriff's Dept.	\$	336,000	\$	336,000	\$	- 3	\$	-	\$	-	\$	-	9	- \$	-
Adult Care Center \$ 95,000 \$ 45,000 \$ - \$ 50,000 \$ - \$ - \$ - \$ - \$ - \$ - \$ - \$ - \$ -	Total Vehicles	\$	1,595,456	\$	568,756	\$	- (\$	957,000	\$	-	\$	41,737	\$	27,963 \$	-
Adult Care Center \$ 95,000 \$ 45,000 \$ - \$ 50,000 \$ - \$ - \$ - \$ - \$ - \$ - \$ - \$ - \$ -	Buildings															
Division of Public Works		\$	95.000	\$	45.000	\$	- 9	\$	50.000	\$	-	9	-	9	- \$	_
Division of Public Works - Airport \$ 410,000 \$ 125,000 \$ - \$ - \$ - \$ 15,000 \$ 270,000 \$ - \$ Division of Public Works - Parks \$ 1,500,000 \$ - \$ 1,500,000 \$ - \$ - \$ 1,500,000 \$ - \$ - \$ - \$ - \$ - \$ - \$ - \$ - \$ - \$ -		\$,		-					-
Division of Public Works - Solid Waste \$ 395,000 \$ 95,000 \$ - \$ 300,000 \$ - \$ - \$ - \$ - \$ - \$ - \$ - \$ - \$ - \$ -	Division of Public Works - Airport	\$			125,000	\$	- (\$	-	\$	-	\$	15,000	9	270,000 \$	-
E-911 \$ 100,000 \$ 100,000 \$ - \$ - \$ - \$ - \$ - \$ - \$ - \$ - \$ -	Division of Public Works - Parks	\$	1,500,000	\$	-	\$	- 9	\$	1,500,000	\$	-	\$	-	9	- \$	-
Emergency Mgmt \$ 50,000 \$ 50,000 \$ - \$ - \$ - \$ - \$ - \$ - \$ - \$ - \$ -	Division of Public Works - Solid Waste	\$	395,000	\$	95,000	\$	- 9	\$	300,000	\$	-	\$	-	9	- \$	-
Total Buildings \$ 4,654,000 \$ 450,000 \$ - \$ 3,919,000 \$ - \$ 15,000 \$ 270,000 \$ - Highways and Bridges \$ 12,950,000 \$ - \$ 7,232,000 \$ - \$ 2,980,000 \$ 1,350,000 \$ 1,388,000 Total Highways and Bridges \$ 12,950,000 \$ - \$ 7,232,000 \$ - \$ 2,980,000 \$ 1,350,000 \$ 1,388,000 Flood Remediation & Stream Maintenance \$ 200,000 \$ 200,000 \$ - \$ - \$ - \$ - \$ - \$ - \$ - \$ - \$ - \$ -	E-911	\$	100,000	\$	100,000	\$	- (\$	-	\$	-	\$	-	9	- \$	-
Highways and Bridges DPW \$ 12,950,000 \$ - \$ - \$ 7,232,000 \$ - \$ 2,980,000 \$ 1,350,000 \$ 1,388,000 Total Highways and Bridges \$ 12,950,000 \$ - \$ - \$ 7,232,000 \$ - \$ 2,980,000 \$ 1,350,000 \$ 1,388,000 Flood Remediation & Stream Maintenance \$ 200,000 \$ 200,000 \$ - \$ - \$ - \$ - \$ - \$ - \$ - \$ - \$	Emergency Mgmt	\$	50,000	\$	50,000	\$	- 5	\$	-	\$	-	\$	-	9	- \$	-
DPW \$ 12,950,000 \$ - \$ - \$ 7,232,000 \$ - \$ 2,980,000 \$ 1,350,000 \$ 1,388,000 Total Highways and Bridges \$ 12,950,000 \$ - \$ - \$ 7,232,000 \$ - \$ 2,980,000 \$ 1,350,000 \$ 1,350,000 \$ 1,388,000 Flood Remediation & Stream Maintenance \$ 200,000 \$ 200,000 \$ - \$ - \$ - \$ - \$ - \$ - \$ - \$ - \$ - \$	Total Buildings	\$	4,654,000	\$	450,000	\$	- (\$	3,919,000	\$	-	\$	15,000	\$	270,000 \$	-
DPW \$ 12,950,000 \$ - \$ - \$ 7,232,000 \$ - \$ 2,980,000 \$ 1,350,000 \$ 1,388,000 Total Highways and Bridges \$ 12,950,000 \$ - \$ - \$ 7,232,000 \$ - \$ 2,980,000 \$ 1,350,000 \$ 1,350,000 \$ 1,388,000 Flood Remediation & Stream Maintenance \$ 200,000 \$ 200,000 \$ - \$ - \$ - \$ - \$ - \$ - \$ - \$ - \$ - \$	Highways and Bridges															
Flood Remediation & Stream Maintenance \$ 200,000 \$ 200,000 \$ - \$ - \$ - \$ - \$ - \$ -		\$	12,950,000	\$	-	\$	- 3	\$	7,232,000	\$	-	\$	2,980,000	9	1,350,000 \$	1,388,000
	Total Highways and Bridges	\$	12,950,000	\$	-	\$	- (\$	7,232,000	\$	-	\$	2,980,000	\$	1,350,000 \$	1,388,000
	Flood Remediation & Stream Maintenance	\$	200,000	\$	200,000	\$	- ;	\$	-	\$	-	\$		5	- \$	
2016 Grand Total \$ 20,686,106 \$ 1,301,406 \$ - \$ 13,312,000 \$ - \$ 3,036,737 \$ 1,647,963 \$ 1,388,000	2016 Grand Total	\$	20,686,106	\$	1,301,406	\$	- (\$	13,312,000	\$	-	\$	3,036,737	9	1,647,963 \$	1,388,000

2017 Adopted Capital Budget - Summary

	Tota	I Acquisition				County Ap						State		Federal		
		Cost		Operating		Short Term		Long Term		Existing	Re	eimbursement	F	Reimbursement		Other
Equipment	Φ.	07.050		07.050	Φ.		Φ.		Φ.		Φ.		4	Δ.		
Adult Care Center DFS	\$	37,250	\$	37,250	\$	-	\$ \$	-	\$ \$	-	\$ \$	-	\$			-
Division of Public Works	φ \$	20,500	\$	20,500	φ \$	-	φ \$	-	φ \$	-	φ \$	-	9		;	-
Division of Public Works - Airport	\$	-	\$	-	\$	_	\$	_	\$	-	\$	_	\$;	-
Division of Public Works - Solid Waste	\$	381,000	\$	-	\$	-	\$	381,000	\$	-	\$	-	\$	- \$;	-
Total Equipment	\$	438,750	\$	57,750	\$	-	\$	381,000	\$	-	\$	-	\$	- \$;	-
Vehicles																
Department of Family Services	\$,	\$	14,682		-	\$	-	\$	-	\$	23,853		, ,	;	-
Division of Public Works	\$	1,053,500		-	\$	-	\$	1,053,500	\$	-	\$	-	\$;	-
Public Health Nursing	\$	124,500	\$	109,560		-	\$	-	\$	-	\$	14,940			5	-
Sheriff's Dept.	\$	168,000	\$	168,000	\$	-	\$	-	\$	-	\$	-	\$	- \$	5	-
Total Vehicles	\$	1,403,800	\$	292,242	\$	-	\$	1,053,500	\$	-	\$	38,793	\$	19,265 \$	}	-
Buildings																
Division of Public Works	\$	1,261,000	\$	-	\$	-	\$	1,261,000	\$	-	\$	-	\$	- \$;	-
Division of Public Works - Airport	\$	630,000	\$	155,000	\$	-	\$	-	\$	-	\$	25,000	\$	450,000 \$;	-
Division of Public Works - Parks	\$	80,000	\$	-	\$	-	\$	80,000	\$	-	\$	-	\$	Ψ	;	-
Emergency Mgmt	\$	50,000	\$	50,000	\$	-	\$	-	\$	-	\$	-	\$	- \$	5	-
Total Buildings	\$	2,021,000	\$	205,000	\$	-	\$	1,341,000	\$	-	\$	25,000	\$	450,000 \$;	-
Highways and Bridges DPW	\$	11,730,000	\$	_	\$	_	\$	8,164,000	\$	_	\$	2,290,000	9	s - \$;	1,276,000
Total Highways and Bridges	\$	11,730,000	\$		\$		\$	8,164,000				2,290,000		<u> </u>		1,276,000
Total Fighways and Bridges	<u> </u>	11,730,000	Þ	-	Ф		Ф	6,164,000	Ф	-	Ф	2,290,000	4	· •)	1,276,000
Flood Remediation & Stream Maintenance	\$	200,000	\$	200,000	\$	-	\$	-	\$	-	\$	-	\$	- \$;	-
2017 Grand Total	\$	15,793,550	\$	754,992	\$	-	\$	10,939,500	\$	-	\$	2,353,793	\$	469,265 \$)	1,276,000

2018 Adopted Capital Budget - Summary

	Tota	I Acquisition		County App	_				State		Federal	
		Cost	 Operating	Short Term		Long Term	Existing	Re	eimbursement	F	Reimbursement	Other
Equipment												
Adult Care Center	\$	41,150	\$ 41,150	\$ -	\$	-	\$ -	\$	-	\$	-	\$ -
Division of Public Works	\$	503,900	\$ 8,400	\$ -	\$	495,500	\$ -	\$	-	\$	-	\$ -
Division of Public Works - Airport	\$	80,000	\$ 80,000	\$ -	\$	-	\$ -	\$	-	\$	-	\$ -
Division of Public Works - Solid Waste	\$	110,000	\$ 35,000	\$ -	\$	75,000	\$ -	\$	-	\$	-	\$ -
Total Equipment	\$	735,050	\$ 164,550	\$ -	\$	570,500	\$ -	\$	-	\$	-	\$ -
Vehicles												
Department of Family Services	\$	68,811	\$ 17,478	\$ _	\$	_	\$ _	\$	28,396	\$	22,937	\$ _
Division of Public Works	\$	979,000	\$ -	\$ -	\$	979,000	\$ _	\$,	\$,,	\$ -
Public Health Nursing	\$	130,800	\$ 122,952	\$ -	\$	-	\$ -	\$	7,848	\$	_	\$ -
Sheriff's Dept.	\$	392,000	\$ 392,000	\$ -	\$	-	\$ -	\$	-	\$	-	\$ -
Total Vehicles	\$	1,570,611	\$ 532,430	\$ -	\$	979,000	\$ -	\$	36,244	\$	22,937	\$ -
Buildings												
Division of Public Works	\$	425,000	\$ 25,000	\$ 150,000	\$	250,000	\$ _	\$	_	\$	_	\$ -
Division of Public Works - Airport	\$	320,000	\$ 35,000	-	\$	-	\$ -	\$	15,000	\$	270,000	\$ -
Division of Public Works - Parks	\$	420,000	\$ 20,000	\$ -	\$	400,000	\$ -	\$	-	\$	· -	\$ -
Emergency Mgmt	\$	50,000	\$ 50,000	\$ -	\$	-	\$ -	\$	-	\$	-	\$ -
Total Buildings	\$	1,215,000	\$ 130,000	\$ 150,000	\$	650,000	\$ -	\$	15,000	\$	270,000	\$ -
Highways and Bridges												
DPW	\$	13,320,000	\$ -	\$ -	\$	9,720,000	\$ -	\$	2,620,000	\$	-	\$ 980,000
Total Highways and Bridges	\$	13,320,000	\$ -	\$ -	\$	9,720,000	\$ -	\$	2,620,000	\$	-	\$ 980,000
Flood Remediation & Stream Maintenance			\$ 200,000	\$ -	\$	-	\$ -	\$	-	\$	-	\$ -
2018 Grand Total	\$	36,840,661	\$ 1,026,980	\$ 150,000	\$	21,919,500	\$ -	\$	12,671,244	\$	292,937	\$ 980,000

2019 Adopted Capital Budget - Summary

	Tota	I Acquisition				County Ap	prop	oriation			_	State		Federal		
		Cost		Operating		Short Term		Long Term		Existing	F	eimbursement	R	eimbursement		Other
Equipment Adult Care Center	\$	54,955	\$	54,955	\$	-	\$	-	\$	-	\$	-	\$	-	\$	-
Total Equipment	\$	54,955	\$	54,955	\$	-	\$	-	\$	-	\$		\$	-	\$	•
Vehicles Department of Family Services Division of Public Works Public Health Nursing	\$ \$	57,000 604,500 137,340	\$	14,478 - 137,340	\$ \$	- - -	\$ \$	604,500 -	\$ \$	- - -	\$ \$	23,522 - -	\$	19,000 - -	\$ \$	- - -
Sheriff's Dept.	\$,	\$	140,000		-	\$		\$	-	\$	-	\$	-	\$	-
Total Vehicles	\$	938,840	\$	291,818	\$	-	\$	604,500	\$	-	\$	23,522	\$	19,000	\$	-
Buildings/Infrastucture Division of Public Works Division of Public Works - Airport Emergency Mgmt	\$ \$ \$	100,000 9,500,000 50,000	\$ \$	50,000 475,000 50,000	\$	- - -	\$ \$ \$	-	\$ \$ \$	- - -	\$ \$	475,000	\$ \$ \$		\$ \$ \$	- - -
Total Buildings/Infrastructure	\$	9,650,000	\$	575,000	\$	-	\$	50,000	\$	-	\$	475,000	\$	8,550,000	\$	-
Highways and Bridges DPW	\$	15,360,000	\$	-	\$	-	\$	10,136,000	\$	-	\$	1,400,000	\$	2,660,000	\$	1,164,000
Total Highways and Bridges	\$	15,360,000	\$	-	\$	-	\$	10,136,000	\$	-	\$	1,400,000	\$	2,660,000	\$	1,164,000
Flood Remediation & Stream Maintenance	\$	200,000	\$	200,000	\$	-	\$	-	\$	-	\$	-	\$	-	\$	-
2019 Grand Total	\$	26,203,795	\$	1,121,773	\$	-	\$	10,790,500	\$	-	\$	1,898,522	\$	11,229,000	\$	1,164,000

	Tota	al Acquisition			County App	rop	riation			State		Federal	
		Cost	(Operating	Short Term		ong Term	E	xisting	Reimbursement	Rei	mbursement	Other
Equipment													
Equipment Adult Care Center	\$	357,705	\$	357,705	\$ _ :	\$	- 5	\$	- 9	.	\$	- :	
Division of Public Works	\$		\$	57,100	\$	\$	2,550,000		- 9	•	\$	-	
Division of Public Works - Airport	\$		\$	80,000	\$	\$	- 5		,	-	\$	-	
Division of Public Works - Solid Waste	\$	1,869,000		174,000	\$	\$	1,695,000	\$	- 9	•	\$	- ;	-
MIS	\$	800,000	\$	-	\$ -	\$	- 5	\$	- \$	\$ -	\$	- ;	800,000
Public Health	\$	11,245	\$	7,197	\$ - :	\$	- 9	\$	- \$	\$ 4,048	\$	- ;	-
Sheriff	\$	175,000	\$	-	\$ - :	\$	- 9	\$	- \$	-	\$	175,000	-
Total Equipment	\$	5,900,050	\$	676,002	\$ - :	\$	4,245,000	\$	- \$	\$ 4,048	\$	175,000	800,000
Vehicles													
Community Services	\$	16,480	\$	16,480	\$ - :	\$	- (\$	- 9	\$ -	\$	- ;	-
County Clerk - DMV	\$	18,500	\$	18,500	\$ -	\$	- 9	\$	- \$	-	\$	- ;	-
Department of Family Services	\$	410,910	\$	104,372	\$ - :	\$	- 9	\$	- \$	\$ 169,575	\$	136,963	-
Division of Public Works	\$	5,268,500	\$	-	\$ -	\$	5,268,500	\$	- \$	\$ -	\$	- ;	-
Division of Public Works - Airport	\$	107,000	\$	-	\$	\$	107,000			\$ -	\$	- ;	•
Division of Public Works - Solid Waste	\$	130,000	\$		\$	\$	130,000		- 9	•	\$	- ;	•
Public Health Nursing	\$	624,120	-	594,218	\$	\$		\$	- 9			-	•
Sheriff's Dept.	\$, ,	\$	1,316,000	\$	\$		\$	- 9		\$	-	
Transportation	\$		\$		\$	\$	155,000		- \$	-	\$	- ;	
Total Vehicles	\$	8,046,510	\$	2,049,570	\$ -	\$	5,660,500	\$	- \$	\$ 199,477	\$	136,963	-
Buildings													
Adult Care Center	\$	900,000	\$	110,000	\$ -	\$	180,000	\$	610,000	.	\$	- ;	-
Department of Family Services	\$,	\$	-	\$	\$	- (- 9	•	- :	- :	
Division of Public Works	\$	6,425,000	\$	-	\$	\$	4,489,800	\$	- 9		\$	515,200	
Division of Public Works - Airport	\$	12,448,000	\$	869,500	\$ - :	\$	97,000	\$	- \$	\$ 1,047,500	\$	10,434,000	-
Division of Public Works - Parks	\$	2,350,000	\$	120,000	\$	\$		\$	- \$	•	\$	- ;	,
Division of Public Works - Solid Waste	\$, ,	\$	345,000	\$	\$	715,000		- \$		\$	- ;	
E-911	\$	11,503,960	\$	1,000,000	\$	\$	9,123,960		- \$		\$	- ;	,
Emergency Mgmt	\$,	\$	250,000		\$	- (77,000		\$	- :	-
Total Buildings	\$	38,013,960	\$	2,694,500	\$ 50,000	\$	16,800,760	\$	687,000	\$ 2,477,500	\$	10,949,200	4,355,000
Highways and Bridges													
DPW	\$	80,086,200	\$	-	\$ - :	\$	49,768,750	\$	- \$	\$ 15,045,000	\$	8,916,450	6,356,000
Total Highways and Bridges	\$	80,086,200	\$	-	\$ -	\$	49,768,750	\$	- \$	\$ 15,045,000	\$	8,916,450	6,356,000
Flood Remediation & Stream Maintenance	\$	1,100,000	\$	1,100,000	\$ - :	\$	- \$	\$	- \$	-	\$	- :	-
Sullivan County Community College													
Building/Infrastructure	\$	20,000,000	\$	-	\$ - :	\$	10,000,000	\$	- \$	\$ 10,000,000	\$	- :	-
Total SCCC	\$	20,000,000	\$	-	\$ - :	\$	10,000,000	\$	- \$	\$ 10,000,000	\$	- ;	3 -
2014 - 2019 Grand Total	\$	153,146,720	\$	6,520,072	\$ 50,000	\$	86,475,010	\$	687,000	\$ 27,726,025	\$	20,177,613	11,511,000

			AMENDEI	CAPITAL					2014-	-2019 Adopt	ted CAI	PITAL PI	AN				
·	Project Description		2013- 2018	Funding Source		2014	20	015	2016	2017	2	018	2019		2014- 2019	Funding Source	Increase Decreas
are Center	-																
ent																	
Kitchen Equip	pment																
Floor Mixer																	
Replace Floor I	Mounted Mixer			Operating									\$ 8,00	0 \$	8,000	Operating	\$
				- ST Debt - LT Debt										\$ \$	-	ST Debt LT Debt	\$ \$
				- Existing										\$	-	Existing	\$
			\$ -	- St Reimb										\$	-	St Reimb	\$
				Fed Reimb										\$	-		\$
		Project Total		Other TOTAL	-\$		\$	- \$		\$ -	- \$	_	\$ 8,00	\$ 0 \$	8,000	Other TOTAL	<u>\$</u>
Kitchen Equip	oment	·											•		•	_	
Oven & Steam	ner																
	ss Steam \$13k 2016			Operating				\$	13,000		\$	9,000		\$		Operating	\$
Gas Double Do	Deck Convention Oven 9k 2018			ST Debt LT Debt										\$ \$		ST Debt LT Debt	\$ \$
				· Existing										\$	-	Existing	\$
				St Reimb										\$	-	St Reimb	\$
				Fed Reimb										\$	-	Fed Reimb	\$
		Project Total		Other TOTAL	-\$	-	¢	- \$	13,000	¢	- \$	9,000	¢	- \$	22,000	Other TOTAL	<u>\$</u>
		Froject rotai	\$ 22,000	OTAL			J	- p	13,000	φ -	- Þ	9,000	Φ	- J	22,000	IOIAL	Φ
Kitchen Equip Potwasher	pment																
Replace Potwas	sher		\$ 30,000	Operating	\$	30,000								\$	30,000	Operating	\$
				· ST Debt										\$	-	ST Debt	\$
				LT Debt										\$	-	LT Debt	\$
				Existing St Reimb										\$	-	Existing St Reimb	\$ \$
				Fed Reimb										\$		Fed Reimb	\$
		7. 1. 1. 7. 1.		Other	_	20.000	•			Φ.				\$	-	-	\$
		Project Total	\$ 30,000	_ TOTAL		30,000	\$	- \$	-	\$ -	- \$	-	\$	- \$	30,000	TOTAL	\$
Dining Equipm Chairs	ment																
	ng Room Chairs 1st Floor		\$ 13,000	Operating	\$	6,500	\$	6,500						\$	13,000	Operating	\$
2015 - 35 Dinir	ng Room Chairs 2nd Floor			· ST Debt										\$	-	ST Debt	\$
				LT Debt										\$	-	El Beet	\$
				Existing St Reimb										\$ \$	-	Existing St Reimb	\$ \$
				Fed Reimb										\$	-	Fed Reimb	\$
			\$ -	Other										\$	-	Other	\$
		Project Total	\$ 13,000	_ TOTAL	_\$_	6,500	\$	6,500 \$	-	\$ -	- \$	-	\$	- \$	13,000	TOTAL	\$
Nursing Equip	pment																
Replace Nusing	g Call System		\$ 105,000	Operating			\$ 4	40,000 \$	35,000					\$	75,000	Operating	\$ (30,0
1 unit in 2015 a	and 2016.			ST Debt					,					\$		ST Debt	\$
				- LT Debt										\$		LT Debt	\$
				- Existing										\$		Existing	\$
				St Reimb Fed Reimb										\$ \$		St Reimb Fed Reimb	\$ \$
				Other										\$	-		\$ \$
		Project Total		TOTAL	\$	-	\$ 4	40,000 \$	35,000	\$ -	- \$	-	\$	- \$		TOTAL	\$ (30,0
		•														-	

			DED CAPITAL			2014	-2019 Adopted	CAPITAL P	LAN			
	Project Description	2013- 2018		2014	2015	2016	2017	2018	2019	2014- 2019	Funding Source	Increase/ Decrease
re Center	•											
Laundry Equip	pment											
Washer and D												
Large Capacity	Washer and Dryer	\$ 9,	,000 Operating	\$	9,000						Operating	\$
		\$	- ST Debt								ST Debt	\$
		\$	LT DebtExisting								LT Debt	\$
		\$	- St Reimb							» - \$ -	Existing St Reimb	\$ \$
		\$	- Fed Reimb							₩	Fed Reimb	\$
		\$	- Other							\$ -	Other	\$
	Project Total	\$ 9,	000 TOTAL	\$ - \$	9,000	\$ -	\$ - 5	-	\$ -	\$ 9,000	TOTAL	\$
Furniture												
Beds/Mattresse	es											
Replace Beds &	k Mattresses	\$ 76,	500 Operating	\$ 12,750 \$	12,750	\$ 12,750	\$ 12,750 \$	12,750			Operating	\$
		\$	- ST Debt							\$ -	ST Debt	\$
		\$ \$	LT DebtExisting								LT Debt Existing	\$ \$
		\$	- St Reimb								St Reimb	\$
		\$	- Fed Reimb							\$ -		\$
		\$	- Other						:	\$ -		\$
	Project Total	\$ 76,	500 TOTAL	\$ 12,750 \$	12,750	\$ 12,750	\$ 12,750 \$	12,750	\$ 12,750	\$ 76,500	TOTAL	\$
Furniture												
	ghtstands/Overbed Tables/Dressers											
	obes, Nightstands, Overbed Tables and Dressers	\$ 111,	,600 Operating	\$ 13,700 \$	13,700	\$ 13,700	\$ 13,700 \$	13,700	\$ 13,700	\$ 82,200	Operating	\$ (29,40
1		\$	- ST Debt						:	\$ -	ST Debt	\$
		\$	- LT Debt							\$ -	LT Debt	\$
		\$	- Existing							\$ -	Existing	\$ \$
		\$	St ReimbFed Reimb							\$ - \$ -	or recinio	\$ \$
		\$	- Other							\$ -	Other	\$
	Project Total	\$ 111,	600 TOTAL	\$ 13,700 \$	13,700	\$ 13,700	\$ 13,700 \$	13,700	\$ 13,700	\$ 82,200	TOTAL	\$ (29,40
Madical Fauin												
Medical Equip Physical Thera	nnent py Equipment & Wound Vacs											
_	by equipment includes:	\$	- Operating				\$ 5,800 \$	5,700	:	\$ 11,500	Operating	\$ 11,50
Scifit Recumbe	nt Stepper (\$5,800, 2017)	\$	- ST Debt						:	\$ -	ST Debt	\$
Pro-Gym Weigl	ht System ((\$5,700, 2018)	\$	- LT Debt						:		LT Debt	\$
		\$	- Existing							\$ -	Existing	\$ \$
		\$	St ReimbFed Reimb							» - \$ -	St Reimb Fed Reimb	\$ \$
		\$	- Other							\$ -		\$
	Project Total	\$	- TOTAL	\$ - \$	-	\$ -	\$ 5,800 \$	5,700	\$ - :	\$ 11,500	TOTAL	\$ 11,50
B 11 1 5 5												
Residents Equi Patient Bath	pment											
	eed to be replaced due to inability to obtain some parts	\$ 61	515 Operating						\$ 20,505	\$ 20.505	Operating	\$ (41,0)
which have bee		\$	- ST Debt						20,505		ST Debt	\$
1		\$	- LT Debt						;	\$ -	LT Debt	\$
		\$	- Existing						;	\$ -	Existing	\$
		\$	- St Reimb								St Reimb	\$
		\$	Fed ReimbOther						,	\$ - \$ -	Fed Reimb Other	\$ \$
	Project Total	\$ 61.	515 TOTAL	\$ - \$		\$ -	\$ - 5	S -	\$ 20,505	\$ 20.505	TOTAL	\$ (41,0)
	,,,,,,,,,,,,,,,,,,,,,,,,,,,,,,,,,,,,	,		 Ψ					,			. (,0

		AMENDED	CAPITAL				2014-2	019 Adopted C	APITAL PLA	N			
	Project Description	2013- 2018	Funding Source		2014	2015	2016	2017	2018	2019	2014- 2019	Funding Source	Increase Decrease
re C	enter												
Μ	isc Equipment												
	e Machine and Heater	¢ 10.000	0		5 000		ф	5 000		¢.	10.000	0	¢
	e Machine 5k 2013 Vax Base Heater/Pellet Warmer 5k 2017		Operating ST Debt	\$	5,000		\$	5,000		\$ \$,	Operating ST Debt	\$ \$
''	ax Base Heater/1 ener Wallief Sk 2017		LT Debt							\$		LT Debt	\$
			Existing							\$		Existing	\$
			St Reimb							\$		St Reimb	\$
			Fed Reimb							\$		Fed Reimb	\$
L	Project Total		Other TOTAL	-\$	5,000 \$	- \$	- \$	5,000 \$	- \$	- \$		Other TOTAL	\$
A	CC - EQUIPMENT ROLLUP	, ,,,,,,,,,,,,,,,,,,,,,,,,,,,,,,,,,,,,,	_					.,	·	·	.,	_	
			Operating	\$	67,950 \$	81,950 \$	74,450 \$	37,250 \$	41,150 \$	54,955 \$		Operating	\$ (78,9
			ST Debt LT Debt	\$ \$	- \$ - \$	- \$ - \$	- \$ - \$	- \$ - \$	- \$ - \$	- \$ - \$		ST Debt LT Debt	\$ \$
			Existing	\$	- \$	- \$	- \$ - \$	- \$	- \$	- \$		Existing	\$
			St Reimb	\$	- \$	- \$	- \$	- \$	- \$	- \$		St Reimb	\$
		\$ -	Fed Reimb	\$	- \$	- \$	- \$	- \$	- \$	- \$	-	Fed Reimb	\$
			_Other	\$	- \$	- \$	- \$	- \$	- \$	- \$		Other	\$
	Project Total	\$ 436,615	_TOTAL	\$	67,950 \$	81,950 \$	74,450 \$	37,250 \$	41,150 \$	54,955 \$	357,705	TOTAL	\$ (78,9
H Fi	dult Care Center EAL Grant rst Floor renovation/update of the facilities physical plant. ne creation of a secured (34) bed secured Alzheimer unit. ne creation of (10) single bed short term rehabilitation resident rooms.	\$ - \$ - \$	Operating ST Debt LT Debt Existing St Reimb							\$ \$ \$ \$ \$	- - -	Operating ST Debt LT Debt Existing St Reimb	\$ \$ \$ \$ \$(1,130,0
			Fed Reimb							\$		Fed Reimb	\$
L	Project Total	\$ 1,130,000	Other TOTAL	-\$	- \$	- \$	- \$	- \$	- \$	- \$		Other TOTAL	\$ \$(1,130,0
A	dult Care Center	+ -,,				T			*				_+(-,,-
	all Station Replacement eplace 1 call station in each year 2014, 2015, 2016.	\$ -	Operating		\$	40,000 \$	45,000			\$	85 000	Operating	\$ 85,0
``	place I can station in each year 2011, 2013, 2010.		ST Debt			,	,			\$		ST Debt	\$
		\$ -	LT Debt							\$	-	LT Debt	\$
			Existing	\$	35,000					\$		Existing	\$ 35,0
			St Reimb							\$		St Reimb	\$
			Fed Reimb Other							\$ \$		Fed Reimb Other	\$ \$
	Project Total		TOTAL	\$	35,000 \$	40,000 \$	45,000 \$	- \$	- \$	- \$		TOTAL	\$ 120,0
	dult Care Center - Exterior												
	leaning and Sealing lean and seal existing masonry walls. Existing masonry walls absorb	\$ -	Operating							\$	_	Operating	\$
- C			ST Debt							\$		ST Debt	\$
	ater causing mortar to deteriorate and water damage to the interior and												
W		\$ 145,000	LT Debt	_	200.000					\$		LT Debt	
w	ater causing mortar to deteriorate and water damage to the interior and	\$ 145,000 \$ -	LT Debt Existing	\$	200,000					\$	200,000	Existing	\$ (145,00 \$ 200,00
w	ater causing mortar to deteriorate and water damage to the interior and	\$ 145,000 \$ - \$ -	LT Debt Existing St Reimb	\$	200,000					\$	200,000	Existing St Reimb	\$ 200,00 \$
W	ater causing mortar to deteriorate and water damage to the interior and	\$ 145,000 \$ - \$ - \$ -	LT Debt Existing	\$	200,000					\$	200,000	Existing	\$ 200,0

		AMENDE	CD CAPITAL			2	2014-2019 A	dopted CAPI	TAL PLAN				
	Project Description	2013- 2018	Funding Source	2014	2015	2016	201	7 20	18 20	19	2014- 2019	Funding Source	Increase Decrease
re Center	2.000-		200200										
Adult Care Cent	er - Shower												
Renovation	er - Shower												
Renovate the exis	sting showers. The current tile floor and wall surfaces	\$	- Operating							\$		 Operating 	\$
have deteriorated	causing damage to wall construction due to water.	\$	- ST Debt							\$		- ST Debt	\$
			00 LT Debt		\$ 130,000					\$) LT Debt	\$
		\$ \$	ExistingSt Reimb							\$ \$		ExistingSt Reimb	\$ \$
		\$	- Fed Reimb							\$		- St Keilild - Fed Reimb	\$
		\$	- Other							\$		- Other	\$
	Project Total	\$ 130,00	00 TOTAL	\$ -	\$ 130,000	\$	- \$	- \$	- \$	- \$	130,000	TOTAL	\$
Adult Care Cente	er												
ReRoof													
	cisting EPDM roofing with new energy efficient roofing	\$	- Operating							\$		 Operating 	\$
system. The exist	ting EPDM roof is out of warranty and prone to leaks.	\$ 120.00	- ST Debt							\$		- ST Debt	\$ (120.0
		\$ 120,00 \$	00 LT Debt - Existing	\$ 375,000						\$ \$		- LT Debt) Existing	\$ (120,0 \$ 375,0
		\$	- St Reimb	\$ 575,000						\$		- St Reimb	\$ 373,0
		\$	- Fed Reimb							\$		- Fed Reimb	\$
		\$	- Other							\$		- Other	\$
	Project Total	\$ 120,00	00 TOTAL	\$ 375,000	\$ -	\$	- \$	- \$	- \$	- \$	375,000	<u>TOTAL</u>	\$ 255,0
Adult Care Cente													
Drape Replacem		Ф 25.00			d 25.000					ф.	25.000		Φ.
Replace one unit's and are beyond th	s drapes. The existing drapes are original to the building	\$ 25,00 \$	00 Operating - ST Debt		\$ 25,000					\$ \$		Operating ST Debt	\$ \$
and are beyond in	ch useful inc.	\$	- LT Debt							\$		- LT Debt	\$
		\$	- Existing							\$		- Existing	\$
		\$	- St Reimb							\$		- St Reimb	\$
		\$	- Fed Reimb							\$		 Fed Reimb 	\$
	Project Total		Other TOTAL	<u> </u>	\$ 25,000	\$	- \$	- \$	- \$	- \$		Other TOTAL	\$
	•	\$ 25,00	TOTAL	<u> </u>	φ 23,000	Ψ	- ψ	- ψ	- ψ	- ψ	23,000	OTAL	<u> </u>
Adult Care Cente Oxygen Refilling	er Station Upgrade												
Existing system is		\$	- Operating							\$		- Operating	\$
		\$ 50.00	- ST Debt 00 LT Debt			\$ 50.0	00			\$ \$		- ST Debt) LT Debt	\$ \$
		\$ 50,00 \$	- Existing			\$ 50,0	00			\$ \$,	- Existing	\$ \$
		\$	- St Reimb							\$		- St Reimb	\$
		\$	- Fed Reimb							\$		- Fed Reimb	\$
		\$	- Other							\$		- Other	\$
	Project Total	\$ 50,00	00 TOTAL	\$ -	\$ -	\$ 50,0	00 \$	- \$	- \$	- \$	50,000	TOTAL	\$
ACC - BUILDIN	IGS ROLLUP												
		\$ 25.00	00 Operating	\$ -	\$ 65,000	\$ 45,0	00 \$	- \$	- \$	- \$	110.000	Operating	\$ 85,0
		\$ 25,00	- ST Debt		\$ 05,000	\$ 45,0	- \$	- \$	- \$	- \$		- ST Debt	\$ 05,0
			00 LT Debt	\$ -			00 \$	- \$	- \$	- \$	180,000		\$ (265,0
		\$	- Existing	\$ 610,000		\$	- \$	- \$	- \$	- \$	610,000		\$ 610,
			00 St Reimb		\$ -	Ψ	- \$	- \$	- \$	- \$		- St Reimb	\$(1,130,
		\$	- Fed Reimb		\$ - \$ -	\$ \$	- \$ - \$	- \$ - \$	- \$ - \$	- \$ - \$		- Fed Reimb	\$ \$
	Project Total	\$ 1,600,00	Other TOTAL	\$ 610,000	Ψ	Ψ	- \$ 00 \$	- \$ - \$	- \$ - \$	- \$ - \$		Other TOTAL	\$ (700,0
	Froject Total	\$ 1,000,00	TOTAL	\$ 010,000	φ 173,000	φ 93,0	оо э	- 3	- 5	- \$	900,000	OTAL	φ (700,t

			AMENDE	D CAPITAL			2	2014-2019 Ado	pted CAPIT	AL PLAN				
Project	Project		2013-	Funding								2014-	Funding	Increase/
Number	Description		2018	Source	2014	2015	2016	2017	2018	3 2	019	2019	Source	Decrease
Communi	ty Services													
Vehicles														
	Cars													
	2014 - 3 Ford Focus (Replacements) \$16,480 ea													
	50% of cost reimbursed from CM revenue Recommend 1		\$ 103,49	4 Operating	\$ 16,480						\$	16,480	Operating	\$ (87,014)
			\$ -	ST Debt							\$	-	ST Debt	\$ -
			\$ -	LT Debt							\$	-	LT Debt	\$ -
			\$ -	Existing							\$	-	Existing	\$ -
			\$ -	St Reimb							\$	-	St Reimb	\$ -
			\$ -	Fed Reimb							\$	-	Fed Reimb	\$ -
		D : (T) ()		4 Other	ф. 16.400	Φ.	Φ.	Φ.	Φ.		\$	16 400	Other	\$ (103,494)
		Project Total	\$ 206,98	8 TOTAL	\$ 16,480	\$	- \$	- \$	- \$	- \$	- \$	16,480	TOTAL	\$ (190,508)
	COMMUNITY SERVICES - VEHICLE ROLLUP													
			\$ 103,49	4 Operating	\$ 16,480	\$	- \$	- \$	- \$	- \$	- \$	16,480	Operating	\$ (87,014)
			\$ -	ST Debt	\$ -	\$	- \$	- \$	- \$	- \$	- \$	-	ST Debt	\$ -
			\$ -	LT Debt	\$ -	\$	- \$	- \$	- \$	- \$	- \$	-	LT Debt	\$ -
			\$ -	Existing	\$ -		- \$	- \$	- \$	- \$	- \$	-	Existing	\$ -
			\$ -	St Reimb	\$ -		- \$	- \$	- \$	- \$	- \$	-	St Reimb	\$ -
			\$ -	Fed Reimb			- \$	- \$	- \$	- \$	- \$	-	Fed Reimb	\$ -
				4 Other			- \$	- \$	- \$	- \$	- \$	-	Other	\$ (103,494)
		Project Total	\$ 206,98	8 TOTAL	\$ 16,480	\$	- \$	- \$	- \$	- \$	- \$	16,480	_TOTAL	\$ (190,508)

		AMENDI	ED CAPITAL				2014-2019	Adopted CAP	ITAL PLAN	I		
Project Number	Project Description	2013- 2018	Funding Source	2014	2015	201	16 20)17 20	018 2	2014- 2019 2019	Funding Source	Increase/ Decrease
	Cooperative Extension	2010	Bource	2011	2012	201	10 20	,1, 2	2	2015	Source	Beereuse
Buildings	Paving											
	Taving											
	Completely repave the entire parking lot. The existing paving has	\$	- Operating							\$	- Operating	\$ -
	deterioriated beyond its useful life and is no longer able to be patched.	\$	- ST Debt							\$	- ST Debt	\$ -
	Recommended: Transfer title of building to SCFC for Cornell.	\$ 140,0 \$	00 LT Debt - Existing							\$	LT DebtExisting	\$ (140,000) \$ -
		\$	- St Reimb							\$	- St Reimb	\$ -
		\$	- Fed Reimb							\$	- Fed Reimb	\$ -
		\$	- Other							\$	- Other	\$ -
	Project Total	\$ 140,0	00 TOTAL	\$ -	\$	- \$	- \$	- \$	- \$	- \$	TOTAL	\$ (140,000)
	Roof											
	Remove existing roof and isntall a new roof and flashing. The existing	\$	- Operating							\$	- Operating	\$ -
	roof is original to the building and the fiberglass shingles have exceeded their useful life.	\$ \$ 65,0	- ST Debt 00 LT Debt							\$ \$	ST DebtLT Debt	\$ - \$ (65,000)
	Recommended: Transfer title of building to SCFC for Cornell.	\$ 05,0	- Existing							\$	- Existing	\$ (65,000)
		\$	- St Reimb							\$	- St Reimb	\$ -
		\$	- Fed Reimb							\$	- Fed Reimb	\$ -
		\$	- Other							\$	- Other	\$ -
	Project Total	\$ 65,0	00 TOTAL	\$ -	\$	- \$	- \$	- \$	- \$	- \$	- TOTAL	\$ (65,000)
	CORNELL COOP - BUILDINGS ROLLUP											
		\$	OperatingST Debt	\$ - \$ -	\$ \$	- \$ - \$	- \$ - \$	- \$ - \$	- \$ - \$	- \$ - \$	OperatingST Debt	\$ - \$ -
		\$ 205.0	00 LT Debt		\$ \$	- \$ - \$	- \$ - \$	- \$ - \$	- \$ - \$	- \$ - \$	- ST Debt	\$ (205,000)
		\$	- Existing		\$	- \$	- \$	- \$	- \$	- \$	- Existing	\$ (203,000)
		\$	- St Reimb		\$	- \$	- \$	- \$	- \$	- \$	- St Reimb	\$ -
		\$	- Fed Reimb		\$	- \$	- \$	- \$	- \$	- \$	- Fed Reimb	\$ -
	Project Total	\$ 205.0	Other TOTAL		\$ \$	- \$ - \$	<u>- \$</u> - \$	- \$ - \$	- \$ - \$	- \$ - \$	- Other - TOTAL	\$ (205,000)
	Project Iotal	\$ 205,0	OUTOTAL	<u> </u>	Ф	- Þ	- ֆ	- 3	- 3	- Þ	- IUIAL	\$ (203,000)

		AMENI	DED CAPITAL				20	14-2019 Adoj	ted CAPITA	L PLAN					
Project	Project	2013-	Funding									2014-	Funding		crease/
Number	Description	2018	Source	2014		2015	2016	2017	2018	201	9	2019	Source	De	ecrease
County Cl	erk - DMV														
Vehicles															
	Passenger Van														
	Per Maplewood and Barryville shops, van underbody is rusting and		Operating		\$	18,500					\$	18,500	Operating	\$	18,500
	would not be cost efficient to repair and should be replaced with		ST Debt								\$	-	ST Debt	\$	-
	in 1 year. Van is needed to continue our mobile services to areas		LT Debt								\$	-	LT Debt	\$	-
	outside the Monticello DMV office to accomdate seniors, those		Existing								\$	-	Existing	\$	-
	within agricultural communities and others unable to make the		St Reimb								\$	-	St Reimb	\$	-
	trip to Monticello. 2015		Fed Reimb								\$	-	Fed Reimb	\$	-
		_	Other								\$		Other	\$	
	Project Total	\$	_ TOTAL	\$	- \$	18,500	5	- \$	- \$	- \$	- \$	18,500	_TOTAL	\$	18,500
	COUNTY CLERK DMV - VEHICLE ROLLUP														
		\$ 18,	500 Operating	\$	- \$	18,500	\$	- \$	- \$	- \$	- \$	18,500	Operating	\$	_
		\$	- ST Debt	\$	- \$	- 5	5	- \$	- \$	- \$	- \$	-	ST Debt	\$	-
		\$	- LT Debt	\$	- \$	- \$	\$	- \$	- \$	- \$	- \$	-	LT Debt	\$	-
		\$	- Existing	\$	- \$	- \$	5	- \$	- \$	- \$	- \$	-	Existing	\$	-
		\$	- St Reimb	\$	- \$	- \$			- \$	- \$	- \$	-	St Reimb	\$	-
		\$	 Fed Reimb 	\$	- \$	- 5			- \$	- \$	- \$	-	Fed Reimb	\$	-
		\$	- Other	\$	- \$	- 9			- \$	- \$	- \$	-	Other	\$	
	Project Total	\$ 18,	500 TOTAL	\$	- \$	18,500	5	- \$	- \$	- \$	- \$	18,500	TOTAL	\$	

		AMENDE	D CAPITAL				2014-2019	Adopted C	APITAL F	LAN					
Project	Project	2013-	Funding									2014-	Funding	Inc	crease/
Number	Description	2018	Source	2014		2015	2016	2017	201	8 2	019	2019	Source	De	crease
Center for	r Workforce Development														
Buildings															
	New Building - One Stop Center: Land/Design/Construction														
	Relocating One Stop Center. Will be issuing an RFP for 4500 - 5500 sq ft														
	space. Looking at exisitng space that is reasonably priced may need	\$	- Operating								\$		 Operating 	\$	-
	some rennovations	\$	- ST Debt								\$		- ST Debt	\$	-
		\$ 200,00	0 LT Debt								\$		- LT Debt	\$	(200,000)
		\$	- Existing								\$		- Existing	\$	-
		\$	- St Reimb								\$		- St Reimb	\$	-
		\$	- Fed Reimb								\$		 Fed Reimb 	\$	-
		\$	- Other								\$		- Other	\$	-
	Project Total	\$ 200,00	0 TOTAL	\$	- \$	- \$	-	\$	- \$	- \$	- \$		- TOTAL	\$	(200,000)
	CWD - BUILDINGS ROLLUP														
		\$	- Operating	\$	- \$	- \$	-	\$	- \$	- \$	- \$		- Operating	\$	_
		\$	- ST Debt	\$	- \$	- \$	-	\$	- \$	- \$	- \$		- ST Debt	\$	-
		\$ 200,00	0 LT Debt	\$	- \$	- \$	_	\$	- \$	- \$	- \$		- LT Debt	\$	(200,000)
		\$	- Existing	\$	- \$	- \$	-	\$	- \$	- \$	- \$		- Existing	\$	_
		\$	- St Reimb	\$	- \$	- \$	-	\$	- \$	- \$	- \$		- St Reimb	\$	_
		\$	- Fed Reimb	\$	- \$	- \$	-	\$	- \$	- \$	- \$		- Fed Reimb	\$	_
		\$	- Other	\$	- \$	- \$	-	\$	- \$	- \$	- \$		- Other	\$	-
	Project Total	\$ 200,00	0 TOTAL	\$	- \$	- \$	_	\$	- \$	- \$	- \$		- TOTAL	\$	(200,000)

			AMENDED	CAPITAL					2014-	2019 Adopted C	APITAL PLAN					
Project Number	Project Description		2013- 2018	Funding Source		2014	2015		2016	2017	2018	2019	2014- 2019	Funding Source		crease/
			2018	Source		2014	2015		2010	2017	2018	2019	2019	Source	De	ecrease
	2014 - 5 Ford Focus Recommend 3 2015 - 2 Ford Focus, 1 EconoVan, 1 Chevy Impala 2016 - 1 Ford Focus, 3 Chevy Impala 2017 - 1 Ford Focus, 1 Chevy Impala 2018 - 2 Ford Focus, 1 EconoVan 2019 - 3 Ford Focus The vehicles are subject to State and Federal funding	oject Total	\$ 121,858 \$ - \$ - \$ - \$ 121,858 \$ 243,716 \$ -	Operating ST Debt LT Debt Existing St Reimb Fed Reimb Other	\$ \$ \$	15,494 S 25,173 S 20,333 S 61,000 S	\$ 20,93 \$ 34,00 \$ 27,40	30 \$ 08 \$ 55 \$	21,310 34,623 27,963 83,896	\$ 14,682 : \$ 23,853 : \$ 19,265 :	\$ 17,478 \$ \$ 28,396 \$ \$ 22,937 \$	14,478 \$ \$ \$ \$ \$ 23,522 \$ 19,000 \$	104,372 - - 169,575 136,963	Operating ST Debt LT Debt Existing St Reimb Fed Reimb Other	\$ \$ \$ \$	(17,486)
	DEPT of FAMILY SERVICES - VEHICLE ROLLUP	oject Total	\$ - \$ - \$ - \$ 121,858 \$ 243,716 \$ -	Operating ST Debt LT Debt Existing St Reimb Fed Reimb Other	\$ \$ \$ \$ \$ \$	15,494 S S S S S S S S S S S S S S S S S S	\$ 34,00 \$ 27,40	80 \$ - \$ - \$ - \$ 80 \$ - \$ - \$ 30 \$	21,310 - - 34,623 27,963 - 83,896	\$ - \$ - \$ 23,853 \$ 19,265 \$ -	\$ - \$ \$ - \$ \$ - \$ \$ 28,396 \$ \$ 22,937 \$ \$ - \$	- \$ - \$ - \$ 23,522 \$ 19,000 \$ - \$	169,575 136,963	Operating ST Debt LT Debt Existing St Reimb Fed Reimb Other TOTAL	\$ \$ \$ \$ \$	(17,486) 47,717 (106,753) - (76,521)
Buildings	Building Purchase Building Purchase or renovation, 25,000 square feet @ \$120/sq taken from the reserve fund	ft; to be	\$ - \$ - \$ - \$ - \$ - \$ - \$ -	Operating ST Debt LT Debt Existing St Reimb Fed Reimb Other		S	\$ 3,000,0	00				\$ \$ \$ \$ \$ \$ \$	- - - - 3,000,000	Operating ST Debt LT Debt Existing St Reimb Fed Reimb Other	\$ \$ \$ \$ \$	- - - - - - 3,000,000
	DEPT of FAMILY SERVICES - BUILDINGS ROLLUP	oject Total	\$ - \$ - \$ - \$ - \$ - \$ - \$ -	Operating ST Debt LT Debt Existing St Reimb Fed Reimb Other TOTAL	\$ \$ \$ \$ \$ \$ \$	- S	5 5 5 5 5 5 5 5 5 5 5 5 5 5 5 5 5 5 5	- \$ - \$ - \$ - \$ - \$		S - : : : : : : : : : : : : : : : : : :	5 - S 5 - S 5 - S 5 - S 5 - S 5 - S	- \$ - \$ - \$ - \$ - \$ - \$	- - - - - - 3,000,000	Operating ST Debt LT Debt Existing St Reimb Fed Reimb Other	\$ \$ \$ \$ \$	3,000,000 - - - - - 3,000,000 3,000,000

		AM	ENDED CAPITAL				2014	-2019 Adopted CAI	PITAL PLAN					
:	Project		013- Funding		2014	2015	2016	2017	2010	2010	2014-	Funding		Increase/
r nent of l	Description Public Works		018 Source	-	2014	2015	2016	2017	2018	2019	2019	Source	(Decrease)
icht of i	Tubic Works													
ent														
Exca	avators													
	4 - Replace 2001 gradall #122. Gradall has over 9100 hours and the	\$ \$	- Operating							\$		- Operating	\$ \$	
	thine is becoming expensive to maintain and unreliable. 6 - Replace gradall #123.	\$	- ST Debt 825,000 LT Debt	\$	400,000	\$	425,000			\$ \$		- ST Debt 000 LT Debt	\$	
201	o replace gradar #125.	\$	- Existing	Ψ	400,000	Ą	423,000			\$	623,	- Existing	\$	
		\$	- St Reimb							\$		- St Reimb	\$	
		\$	- Fed Reimb							\$		- Fed Reimb	\$	
		\$	- Other							\$		- Other	\$	
	Project Total	\$	825,000 TOTAL	\$	400,000 \$	- \$	425,000 \$	- \$	- \$	- \$	825,	000 TOTAL	\$	
Bac	khoes													
2014	4 - Replace 2 Backhoes. Recommend 1	\$	- Operating							\$		- Operating	\$	
2015	5 - Replace 1 Backhoe. Recommend 2 6 - Replace 1 Backhoe	\$ \$	- ST Debt		125 000 ¢	200,000 €	00.000	.	105 000	\$ \$	(10	- ST Debt	\$ \$	20.00
	8 - Replace 2 Backhoes	\$	580,000 LT Debt - Existing	\$	125,000 \$	200,000 \$	90,000	\$	195,000	\$ \$	610,	000 LT Debt - Existing	\$ \$	30,000
		\$	- St Reimb							\$		- St Reimb	\$	
		\$	- Fed Reimb							\$		- Fed Reimb	\$	
		\$	- Other	_						\$		- Other	\$	
	Project Total	\$	580,000 TOTAL	\$	125,000 \$	200,000 \$	90,000 \$	- \$	195,000 \$	- \$	610,	000 TOTAL	\$	30,000
Loa	ders													
201	4, 2016, and 2018 replace 1 loader per year.	\$	- Operating							s		- Operating	\$	
Loa	ders are used in a variety of Construction, Snow Removal, and Flood	\$	- ST Debt							\$		- ST Debt	\$	
oper	rations and are essential pieces of DPW equipment.	\$	750,000 LT Debt	\$	240,000	\$	250,000	\$	260,000	\$	750,	000 LT Debt	\$	
		\$	- Existing							\$		- Existing	\$	
		\$	- St Reimb							\$		- St Reimb	\$	
		\$	- Fed Reimb - Other							\$ \$		Fed ReimbOther	\$ \$	
	Project Total	\$	750,000 TOTAL	\$	240,000 \$	- \$	250,000 \$	- \$	260,000 \$	- \$	750.	000 TOTAL	\$	
	•				.,	·	,	·	,		,			
Swo	epers													
Swe	epers													
201	4 - Replace 1 sweeper	\$	- Operating							\$		- Operating	\$	
201	6 - Replace 1 sweeper	\$	- ST Debt							\$		- ST Debt	\$	
		\$	85,000 LT Debt	\$	40,000	\$	45,000			\$	85,	000 LT Debt	\$	
		\$	ExistingSt Reimb							\$ \$		ExistingSt Reimb	\$ \$	
		\$	- St Reimb - Fed Reimb							\$ \$		 St Reimb Fed Reimb 	\$	-
		\$	- Other							\$		- Other	\$	
	Project Total	\$	85,000 TOTAL	\$	40,000 \$	- \$	45,000 \$	- \$	- \$	- \$	85	000 TOTAL	\$	

			IENDED CAPITAL					2014-20	019 Adopted CAP	ITAL PLAN				_	
; r	Project Description		2013- Funding 2018 Source		2014	2015		2016	2017	2018	2019	2014- 2019	Funding Source		Increase/ Decrease)
nent of Public			2010 Source	_	2014	2013		2010	2017	2010	2017	201)	Source		Decrease)
Mowers															
									44.000 4						
2016, 201	7, & 2018 - Replace 1 mower per year.	\$	17,600 Operating - ST Debt				\$	3,200 \$	11,000 \$	3,400		\$ 1°	7,600 Operating - ST Debt	\$ \$	
		\$	- LT Debt									\$	- LT Debt	\$	
		\$	- Existing									\$	- Existing	\$	
		\$	- St Reimb									\$	- St Reimb	\$	
		\$	- Fed Reimb									\$	- Fed Reimb	\$	
	Project Total	\$	- Other 17,600 TOTAL	\$	- \$		\$	3,200 \$	11,000 \$	3,400 \$		\$ 1	- Other 7,600 TOTAL	\$	-
	110,000 10	Ψ	17,000	-	Ψ		Ψ	2,200 0	11,000 ψ	5,100 φ		Ψ .	7,000_	4	
Chippers															
2014, 2010	5, 2018 - Replace 1 chipper	\$	- Operating									\$	- Operating	\$	
Brush chip	opers are used for routine road maintenance activities such as	\$	- ST Debt									\$	- ST Debt	\$	
	rush clearing as well as during storm events to help clear	\$	63,000 LT Debt	\$	21,000		\$	22,000	\$	23,000		\$ 6	6,000 LT Debt	\$	3,00
downed tr	ees.	\$	- Existing									\$	- Existing	\$	
		\$	- St Reimb									\$	- St Reimb	\$	
		\$	- Fed Reimb - Other									\$ \$	Fed ReimbOther	\$ \$	
	Project Total	\$	63,000 TOTAL	\$	21,000 \$	-	\$	22,000 \$	- \$	23,000 \$		Ψ	6,000 TOTAL	\$	3,000
		-			,		-		-					-	-,
ъ. п															
Rollers															
2015 & 20	018 Replace 1 Roller	\$	- Operating									\$	- Operating	\$	
The roller	s to be replaced are extremely old and hard to get parts for. The	\$	- ST Debt									\$	- ST Debt	\$	
new style	rollers are more versatile.	\$	34,000 LT Debt		\$	16,500			\$	17,500		\$ 3	4,000 LT Debt	\$	
		\$	- Existing									\$	 Existing 	\$	
		\$	- St Reimb									\$	- St Reimb	\$	
		\$	- Fed Reimb - Other									\$	Fed ReimbOther	\$ \$	
	Project Total	\$	34,000 TOTAL	\$	- \$	16,500	\$	- \$	- \$	17,500 \$	-	Ψ	4,000 TOTAL	\$	
				_											
Welders															
** cluct's															
	n Worker: New Item. Make welding shop more productive.	\$	- Operating									\$	- Operating	\$	
The iron v	worker punches holes rather than drill and plates of steel are	\$	- ST Debt									\$	- ST Debt	\$	
	opposed to cut.	\$	42,000 LT Debt	\$	42,000								2,000 LT Debt	\$	
2014 - Th	e Mig Welder is becoming obsolete and hard to get parts for	\$	- Existing									\$	- Existing	\$	
		\$	- St Reimb									\$	- St Reimb	\$	
		\$	- Fed Reimb - Other									\$	Fed ReimbOther	\$	-
	Project Total	\$	42,000 TOTAL	\$	42,000 \$		\$	- \$	- \$	- \$	-	\$ 4	2,000 TOTAL	\$	
	Troject rotar	Ψ	.2,000 101711	Ψ	12,000 W		Ψ	Ψ	Ψ	Ψ		у т	-,000 IOIII	Ψ	

			AMENDED CAPI					2014	2019 Adopted CA	PITAL PLAN				
ject nber	Project Description			unding Source	:	2014	2015	2016	2017	2018	2019	2014- 2019	Funding Source	Increase/ (Decrease)
rtment of Public V	Vorks													
Hoists and I	lifts													
	stem would be added on to the current one to allow cove.	rage \$	- Ope	rating							\$		- Operating	\$
to the rest of	the bays.	\$	- ST I	Debt			440.000				\$	400.0	- ST Debt	\$
2014 - Portal 2014 - Overl	ble Lift System (\$38,000) head Hoist System (\$100,000)	\$ \$	- LT l - Exis			\$	138,000				\$ \$	138,0	00 LT Debt - Existing	\$ 138,00 \$
Recommend	1 2015	\$	- St R	teimb							\$		- St Reimb	\$
		\$	- Fed - Othe	Reimb er							\$ \$		Fed ReimbOther	\$ \$
	Project	Total \$			\$	- \$	138,000 \$	- \$	- \$	- \$	- \$	138,0	00 TOTAL	\$ 138,00
Misc Equip														
	ipment such as water pumps, pavement breakers, vibrato		78,000 Ope		\$	7,500 \$	12,500 \$	5,000 \$	9,500 \$	5,000	\$	39,5	00 Operating	\$ (38,50
tampers, mo	wer, string trimmers, generators, etc.	\$	- ST I - LT I								\$ \$		ST DebtLT Debt	\$ \$
		\$	- Exis	sting							\$		- Existing	\$
		\$	- St R	Reimb Reimb							\$ \$		St ReimbFed Reimb	\$ \$
		\$	- Oth								\$		- Other	\$
	Project	Total \$	78,000 TO	TAL	\$	7,500 \$	12,500 \$	5,000 \$	9,500 \$	5,000 \$	- \$	39,5	00 TOTAL	\$ (38,50
DPW - EQU	JIPMENT ROLLUP													
		\$	95,600 Ope	rating	\$	7,500 \$	12,500 \$	8,200 \$	20,500 \$	8,400 \$	- \$	57,1	00 Operating	\$ (38,50
		\$	- ST I		\$	- \$	- \$	- \$		- \$	- \$		- ST Debt	\$
		\$	6,628,000 LT l - Exis		\$ \$	868,000 \$ - \$	354,500 \$ - \$	832,000 \$ - \$		495,500 \$ - \$	- \$ - \$	2,550,0	00 LT Debt - Existing	\$ (4,078,00 \$
		\$	- St R	teimb	\$	- \$	- \$	- \$	- \$	- \$	- \$		- St Reimb	\$
		\$	- Fed - Othe	Reimb	\$ \$	- \$ - \$	- \$ - \$	- \$ - \$		- \$ - \$	- \$ - \$		Fed ReimbOther	\$ \$
	Project	Total \$	6,723,600 TO		\$	875,500 \$	367,000 \$	840,200 \$	20,500 \$	503,900 \$	- \$	2,607,1	00 TOTAL	\$ (4,116,50
cles														
Cars														
2014 - 2019	Replace one vehicle per year	\$	115,500 Ope	_							\$		- Operating	\$ (115,50
		\$	- ST I - LT I		\$	18,000 \$	18,500 \$	19,000 \$	19,500 \$	20,000 \$	\$ 20,500 \$	115.5	- ST Debt 00 LT Debt	\$ \$ 115,50
		\$	- Exis		Ψ	10,000 φ	10,500 ψ	15,000 ψ	12,500 ψ	20,000 φ	\$	113,3	- Existing	\$
		\$	- St R								\$		- St Reimb	\$
		\$	- Fed - Othe	Reimb er							\$ \$		Fed ReimbOther	\$ \$
	Project	Total \$	115,500 TO		\$	18,000 \$	18,500 \$	19,000 \$	19,500 \$	20,000 \$	20,500 \$	115,5	00 TOTAL	\$
Vans														
	placement van	\$	60,000 Ope								\$		- Operating	\$ (60,00
2015 - 1 Rep	placement van	\$ \$	- ST I - LT I		\$	25,000 \$	35,000				\$ \$	60.0	- ST Debt 00 LT Debt	\$ \$ 60,00
		\$	- Exis	sting	*	20,000 φ	23,000				\$	55,0	- Existing	\$
		\$	- St R								\$		- St Reimb	\$
		\$	- Fed - Othe	Reimb er							\$ \$		Fed ReimbOther	\$ \$
	Project	Total \$			\$	25,000 \$	35,000 \$	- \$	- \$	- \$	- \$	60,0	00 TOTAL	\$

			AMENDED	CAPITAL				2014	-2019 Adopted CA	PITAL PLAN				
t	Project	Ī	2013-	Funding		2014	2015	2016	2015	2010	2010	2014-	Funding	Increase/
r nent of Public Wo	Description		2018	Source	-	2014	2015	2016	2017	2018	2019	2019	Source	 Decrease)
nent of Public wo	rks													
Pickup Trucks	s													
	e 12 pickup trucks. Recommend 4.		\$ 899,00	0 Operating							\$		- Operating	\$ (899,0
	e 4 pickup trucks.			- ST Debt							\$		- ST Debt	\$
	e 4 pickup trucks.			- LT Debt	\$	144,000 \$	144,000	144,000	144,000 \$	144,000 \$	144,000 \$	864,0	00 LT Debt	\$ 864,
	e 3 pickup trucks. Recommend 4.			- Existing							\$		 Existing 	\$
	e 2 pickup trucks. Recommend 4.			- St Reimb							\$		- St Reimb	\$
2019 - Replace	e 2 pickup trucks. Recommend 4.			- Fed Reimb							\$		- Fed Reimb	\$
				Other	_	111000 0	444.000			111.000 4	\$	0.440	- Other	\$
		Project Total	\$ 899,00	TOTAL	\$	144,000 \$	144,000	\$ 144,000 \$	144,000 \$	144,000 \$	144,000 \$	864,0	00 TOTAL	\$ (35
Medium Duty	Trucks													
2014 - Replace	e 1 trucks		\$	- Operating							\$		- Operating	\$
2015 - Replace			\$	- ST Debt							\$		 ST Debt 	\$
2016 - Replace			\$ 1,601,00	0 LT Debt	\$	150,000 \$	300,000	\$ 310,000 \$	450,000 \$	375,000	\$	1,585,0	00 LT Debt	\$ (16
2017 - Replace				- Existing							\$		 Existing 	\$
2018 - Replace	e 4 trucks			- St Reimb							\$		 St Reimb 	\$
				- Fed Reimb							\$		 Fed Reimb 	\$
				- Other							\$		- Other	\$
		Project Total	\$ 1,601,00	TOTAL	\$	150,000 \$	300,000	310,000	450,000 \$	375,000 \$	- \$	1,585,0	00 TOTAL	\$ (16,
Heavy Duty T	rucks													
2014 - Replace	e 4 trucks. Recommend 2.		\$	- Operating							\$		- Operating	\$
2015 - Replace			\$	- ST Debt							\$		- ST Debt	\$
2016 - Replace			\$ 2,648,00	0 LT Debt	\$	440,000 \$	440,000	\$ 444,000 \$	440,000 \$	440,000 \$	440,000 \$	2,644,0	00 LT Debt	\$ (4
2017 - Replace			\$	- Existing							\$		 Existing 	\$
2018 - Replace			\$	- St Reimb							\$		 St Reimb 	\$
2019 - Replace	e 2 trucks			- Fed Reimb							\$		 Fed Reimb 	\$
				- Other							\$		- Other	\$
		Project Total	\$ 2,648,00	TOTAL	\$	440,000 \$	440,000	\$ 444,000 \$	440,000 \$	440,000 \$	440,000 \$	2,644,0	00 TOTAL	\$ (4
DPW - VEHIC	CLE ROLLUP													
				0 Operating	\$	- \$	- :			- \$	- \$		- Operating	\$ (1,074
				- ST Debt	\$	- \$	- :			- \$	- \$		- ST Debt	\$
		90750		- LT Debt	\$	777,000 \$	937,500			979,000 \$	604,500 \$	5,268,5	00 LT Debt	\$ 5,268
				- Existing	\$	- \$	- :			- \$	- \$		- Existing	\$
				- St Reimb	\$	- \$	- :			- \$	- \$		- St Reimb	\$
				- Fed Reimb	\$	- \$	- :			- \$	- \$		- Fed Reimb	\$
		D		Other	\$	- \$	- 3	,	· · · · ·	- \$	- \$	5.040.5	- Other	\$ 4.16.
		Project Total	\$ 1,074,50	O_TOTAL	\$	777,000 \$	937,500	\$ 917,000 \$	1,053,500 \$	979,000 \$	604,500 \$	5,268,5	00 TOTAL	\$ 4,194,

		AMENDE	D CAPITAL				20	14-2019 Ado	pted CAPI	TAL PLAN					
t	Project	2013-	Funding									2014-			Increase/
r	Description	2018	Source	201	4	2015	2016	2017		2018	2019	2019	Source	(Decrease)
nent of	Public Works														
gs A:	port - Terminal Bldg														
	sonry and Flashing														
	point, Repair and replace exterior masonry, flashing and trim. Existing	\$	- Operating									\$	- Operating	\$	
	sonry work has failed and is permitting water to enter and damage the	\$	- ST Debt									\$	- ST Debt	\$	
	erior of the terminal.	\$ 290.0	00 LT Debt									s	- LT Debt	\$	(290,000
		\$	- Existing									s	- Existing	\$	(270,000
		\$	- St Reimb									s	- St Reimb	\$	_
		\$	- Fed Reimb									s	- Fed Reimb	\$	_
		\$	- Other									\$	- Other	\$	-
	Project Total	\$ 290,0	00 TOTAL	\$	- \$	- \$	-	\$	- \$	- 5	;	- \$	- TOTAL	\$	(290,000)
	·		_												
Ma	plewood Facility -														
De	sign & Construction														
Co	nstruct building and Relocate DPW Administrative and Engineering	\$	- Operating									\$	 Operating 	\$	-
	ff to Maplewood Facility. This will provide for proficiency of	\$	- ST Debt									\$	 ST Debt 	\$	-
op	eration as well as provide additional space within the Gov't Center.	\$ 940,0	00 LT Debt			\$	564,000	\$ 376,	,000			\$ 94	0,000 LT Debt	\$	-
		\$	- Existing									\$	 Existing 	\$	-
		\$	- St Reimb									\$	 St Reimb 	\$	-
		\$	- Fed Reimb									\$	 Fed Reimb 	\$	-
		\$	- Other									\$	- Other	\$	-
	Project Total	\$ 940,0	00 TOTAL	\$	- \$	- \$	564,000	\$ 376,	,000 \$	- 5		- \$ 94	0,000 TOTAL	\$	
	rryville														
	rryville/Maplewood Consolidation	A													
	nsolidate Barryville equipment and vehicle maintenance operations to	\$	- Operating									\$	- Operating	\$	-
Ma	plewood to remove duplication and improve efficiency.	0 1450	- ST Debt		¢.	405.000 🌣	055.000					\$ 1.15	- ST Debt	\$	-
	14 Phase II	\$ 1,450,0	00 LT Debt		\$	495,000 \$	955,000					\$ 1,45	0,000 LT Debt	\$	-
	commended: Moved to 2015 and 2016.	Φ	 Existing St Reimb 									5	 Existing St Reimb 	\$ \$	-
1	Commended National to Moto till Motor	Φ	- St Reimb									5	 St Reimb Fed Reimb 	\$ \$	-
		Φ	- Fed Reimb									5		\$ \$	-
L	Project Total	¢ 1.450.0	Other TOTAL	<u> </u>	- \$	495,000 \$	955,000	d ^a	- \$	- 5	,	- \$ 1.45	Other TOTAL	\$	
	Project Total	\$ 1,450,0	00 IOIAL	\$	- \$	495,000 \$	955,000	3	- \$	- 3	•	- \$ 1,45	U,UUU TOTAL	\$	

			CAPITAL			2014-	2019 Adopted CA	PITAL PLAN					
	Project Description	2013- 2018	Funding Source	2014	2015	2016	2017	2018	2019	2014- 2019	Funding Source		Increase/ Decrease)
ent of Public Wor	rks												
Barryville - Di													
Remove and re	Place existing underground diesel fuel and fuel oil storage	\$ 25.00	0 Operating							s	- Operating	\$	(25,00
tanks. Remova	al and replacement will provide full compliance with	\$	- ST Debt							\$	- ST Debt	\$	(20,0
NYSDEC regul	lations.	\$	- LT Debt							\$	- LT Debt	\$	
		\$	- Existing							\$	- Existing	\$	
		\$ \$	St ReimbFed Reimb							\$ \$	St ReimbFed Reimb	\$	
		\$	- Other	\$ 40,000						Ψ	0.000 Other	\$	40,00
	Project Total	\$ 25,00	0 TOTAL	\$ 40,000	\$ - 5	- \$	- \$	- \$	-	\$ 4	0,000 TOTAL	\$	15,00
	ior Pre-Cast Panel												
Crack Analysi		•	Operating							\$	Operating	¢	
	cracking of exterior pre-cast concrete window panels.	\$ 25.00	 Operating ST Debt 		\$ 50,000						- Operating 0,000 ST Debt	\$ \$	25,00
panel failure.	cast paners showing fust indicative of possible pending	\$	- LT Debt		Ψ 20,000					\$	- LT Debt	\$	25,00
		\$	- Existing							\$	- Existing	\$	
		\$	- St Reimb							\$	- St Reimb	\$	
		\$	Fed ReimbOther							\$ \$	Fed ReimbOther	\$ \$	
	Project Total	\$ 25,00	0 TOTAL	<u>\$</u> -	\$ 50,000 5	- \$	- \$	- 5		Ψ	0,000 TOTAL	\$	25,0
	·		_		· ·	·							
SCGC - Exteri Sealing	ior Pre-Cast Panel												
	nd seal Government Center exterior walls and pre-cast	\$	- Operating							\$	- Operating	\$	
panels, that wil	Il provide preservation and appearance.	\$ \$ 150.00	- ST Debt 0 LT Debt		5	150,000				\$ \$ 15	- ST Debt 0,000 LT Debt	\$ \$	
		\$ 150,00	- Existing			130,000				\$ 13 \$	- Existing	\$	
		\$	- St Reimb							\$	- St Reimb	\$	
		\$	- Fed Reimb							\$	- Fed Reimb	\$	
	Project Total	\$ 150,00	Other TOTAL	\$ -	\$ - 5	5 150,000 \$	- \$	- \$		\$ \$ 15	- Other 0,000 TOTAL	\$	
SCGC Atrium Skylite	e Replacement & Re-Roof												
2015 - Remove	e and replace existing Government Center atrium skylites	\$	- Operating							\$	- Operating	\$	
	ficient glazing system. Existing skylites leak and are not	\$ \$ 435.00	- ST Debt		¢ (00.000					\$ \$	- ST Debt	\$	165.00
energy efficien 2015 - Existing	g EPDM roof is out of warranty and prone to leaking	\$ 435,00	0 LT Debt - Existing		\$ 600,000					\$ 60 \$	0,000 LT Debt - Existing	\$ \$	165,0
(\$500,000).	5 == = 1.1 Sol to out of waitanty and profic to feating	\$	- St Reimb							\$ \$	- St Reimb	\$	
		\$	- Fed Reimb							\$	- Fed Reimb	\$	
		\$	- Other							\$	- Other	\$	
	Project Total	\$ 435,00	0 TOTAL	\$ -	\$ 600,000	- \$	- \$	- \$	-	\$ 60	0,000 TOTAL	\$	165,00
SCGC - Stand	Bv Power												
		¢	O							\$	O	\$	
	rical system and provide stand-by power generation for the porting Gov't functions.	\$	OperatingST Debt							\$ \$	OperatingST Debt	\$	
parpose or sup	porting Governmentons.	\$ 800,00	0 LT Debt			\$	800,000				0,000 LT Debt	\$	
		\$	- Existing				,			\$	- Existing	\$	
		\$	- St Reimb							\$	- St Reimb	\$	
		\$	- Fed Reimb							\$ \$	- Fed Reimb	\$	
	Project Total	\$ 800.00	Other TOTAL	\$	\$ - 5	· - \$	800,000 \$	- 9		Ψ	Other O,000 TOTAL	\$	
	110ject 10tai	Ψ 000,00	OIOIAL	Ψ -	Ψ - 0	, - ⊅	555,000 \$	- 4		ψ 60	0,000 IOIAL	φ	

	D		NDED CAPITAL	! —				2014-20	019 Adopted CA	PITAL PL	AN		2011	n		
	Project Description	201 201			2014	2015	2	2016	2017	2018		2019	2014 2019	U		Increase/ (Decrease)
nt of Public Wo		20.	<u> </u>	_	2011	2010			2017	2010		2015	2015	Source		(Deer ease)
	C System Upgrade op HVAC Units															
	ged replacement of existing rooftop HVAC units. Existing	\$	195,000 Operating										\$	- Operating	\$	(195,
units are ineffic	cient, aged, and require excessive	\$	- ST Debt										\$	- ST Debt	\$	
	Operating costs will be reduced \$100,000. Recommended: NYPA	\$ \$	LT DebtExisting										\$ \$	LT DebtExisting	\$ \$	
	staged) - 2014: \$150,000; 2015: \$200,000; 2016: \$150,000	\$	- St Reimb										\$	- St Reimb	\$	
		\$	- Fed Reimb										\$	- Fed Reimb	\$	
	Project Total	\$	- Other 195,000 TOTAL	\$	600,000 \$		•	- \$	- \$		- \$			00,000 Other 00,000 TOTAL	\$	600,0 405,0
	Troject Total	φ	193,000 TOTAL	<u> </u>	000,000 \$		J.	- φ	- 9		- v		ў 0	101AL	Φ.	405,0
	valks, curbs, steps, catch basins rbs, steps, catch basins															
	lace existing concrete sidewalks, curbs, steps, and catch	\$	- Operating										\$	- Operating	\$	
	out the Government Center Complex. Existing concrete is	\$	- ST Debt 150,000 LT Debt	\$	200,000								\$ \$ 20	- ST Debt 00,000 LT Debt	\$ \$	50,0
failing.	rapidly and is becoming hazardous. Catch basins are	\$	- Existing	Ф	200,000								\$ 20 \$	- Existing	\$ \$	30,0
		\$	- St Reimb										\$	- St Reimb	\$	
		\$	- Fed Reimb										\$	- Fed Reimb	\$	
	Project Total	\$	- Other 150,000 TOTAL	-	200,000 \$		•	- \$	- \$		- \$		\$ 20	- Other 00,000 TOTAL	<u>\$</u>	50,0
	1 Toject Total	φ .	150,000 TOTAL	<u>\$</u>	200,000 \$		J.	- y	- 9		- y		φ 20	101AL	ф	30,0
SCGC Annex Cleaning & Se	ealing															
	exterior masonry walls. Prevent existing masonry walls	\$	- Operating										\$	- Operating	\$	
from absorbing	g water thereby causing masonry mortar joints to	\$	- ST Debt										\$	- ST Debt	\$	
deteriorate and	l expose interior to moisture damage.	\$	45,000 LT Debt				\$	75,000						75,000 LT Debt	\$	30,0
		\$ \$	 Existing St Reimb 										\$ \$	 Existing St Reimb 	\$ \$	
		\$	- Fed Reimb										\$	- Fed Reimb	\$	
		\$	- Other	_									\$	- Other	\$	
	Project Total	\$	45,000 TOTAL	\$	- \$	-	\$	75,000 \$	- \$		- \$	-	\$	75,000 TOTAL	\$	30,0
SCGC Annex Reroofing																
	ng EPDM roofing with new energy efficient roofing	\$	- Operating										\$	- Operating	\$	
system. Existing	ng EPDM roof is out of warranty and prone to leaks. Will	\$	- ST Debt										\$	- ST Debt	\$	
provide improv	ved energy efficiency.	\$ \$	90,000 LT Debt				\$	125,000						25,000 LT Debt	\$	35,0
		\$	ExistingSt Reimb										\$ \$	ExistingSt Reimb	\$ \$	
		\$	- Fed Reimb										\$	- Fed Reimb	\$	
		\$	- Other										\$	- Other	\$	
	Project Total	\$	90,000 TOTAL	\$	- \$	-	\$	125,000 \$	- \$		- \$	-	\$ 12	25,000 TOTAL	\$	35,0
Human Servic	res Complex - Site Paving															
	repair of site drainage, pavement repairs and parking lot	\$	- Operating										\$	- Operating	\$	
expansion. Ex	isting drainage system has collapsed, pavement has	\$	- ST Debt		111.000								\$	- ST Debt	\$	
deteriorated an	nd additional parking is required.	\$ \$	95,000 LT Debt	\$	114,000								\$ 1	14,000 LT Debt	\$ \$	19,0
			- Existing 125,000 St Reimb	s	150,000								φ \$ 1	- Existing 50,000 St Reimb	\$	25,0
		-	280,000 Fed Reimb	\$	336,000									36,000 Fed Reimb	\$	56,0
		\$	- Other	_	·								\$	- Other	\$	
	Project Total	\$	500,000 TOTAL	\$	600,000 \$	-	\$	- \$	- \$		- \$	-	\$ 60	00,000 TOTAL	\$	100,0

			DED CAPITAL				2014-2	2019 Adopted CAl	PITAL PLAN					
	Project	2013-		_	****	-01-	-04-5		****	*040	2014			ncrease
ent of Public Worl	Description	2018	Source	-	2014	2015	2016	2017	2018	2019	201	Source Source	()	Decreas
ent of Public Work	KS													
Community Ser														
Roof Repair an	d Re-Roof													
2015 - Replace e	existing EPDM roofing with new energy efficient roofing	\$	- Operating								\$	- Operating	\$	
system. The exi	isting EPDM roof is out of warranty and prone to leaks.	\$ \$ 5	- ST Debt			s	50,000				\$	- ST Debt	\$ \$	
		\$ 5	60,000 LT Debt - Existing			\$	50,000				\$	50,000 LT Debt - Existing	\$	
		\$	- St Reimb								\$	- St Reimb	\$	
		\$	- Fed Reimb								\$	- Fed Reimb	\$	
		\$	- Other								\$	- Other	\$	
	Project Total	\$ 5	60,000 TOTAL	\$	- \$	- \$	50,000 \$	- \$	- ;	\$ -	. \$	50,000 TOTAL	\$	
DEG														
DFS Roof Repair and	d Do Doof													
	existing EPDM roofing with new energy efficient roofing	\$	- Operating								\$	- Operating	\$	
system. The exi	isting EPDM roof is out of warranty and prone to leaks.	\$	- ST Debt								\$	- ST Debt	\$	
		\$ 7	75,000 LT Debt			\$	150,000				\$ 1	50,000 LT Debt	\$	
		\$	- Existing								\$	- Existing	\$	
		\$	- St Reimb								\$	- St Reimb	\$	
		\$	- Fed Reimb								\$	- Fed Reimb	\$	
	Project Total	\$ 7	- Other 75,000 TOTAL	\$	- \$	- \$	150,000 \$	- \$	_	d ¹	\$ · \$ 1	- Other 50,000 TOTAL	\$	-
	Froject Total	\$ /	101AL	<u> </u>	- 5	- 3	130,000 \$	- J		J -	• \$ 1	30,000 IOIAL	<u>.</u>	
DFS														
Travis Bldg. Fe	enestration													
	place existing storefront style walls with EIFS wall system	\$	- Operating								\$	- Operating	\$	
including therma	ally efficient windows.	\$	- ST Debt		¢.	CO 000					\$	- ST Debt	\$	
		\$ 6 \$	60,800 LT Debt - Existing		\$	60,800					\$	60,800 LT Debt - Existing	\$ \$	
			30,000 St Reimb		\$	80,000					\$	80,000 St Reimb	\$	
		-	9,200 Fed Reimb		\$	179,200						79,200 Fed Reimb	\$	
		\$	- Other			ŕ					\$	- Other	\$	
	Project Total	\$ 32	0,000 TOTAL	\$	- \$	320,000 \$	- \$	- \$	-	\$ -	\$ 3	20,000 TOTAL	\$	
Shared Clinic	Exterior Cleaning													
and Sealing	Date for Creating													
	exterior masonry walls. Existing masonry walls absorb	\$ 4	5,000 Operating								\$	- Operating	\$	(-
water causing m		\$	- ST Debt								\$	- ST Debt	\$	`
structure.		\$	- LT Debt	\$	100,000						\$ 1	00,000 LT Debt	\$	10
		\$	- Existing								\$	- Existing	\$	
		\$	- St Reimb								\$	- St Reimb	\$	
		\$	- Fed Reimb								\$	- Fed Reimb	\$	
	P: -4 T-4-1	\$	- Other	\$	100,000 \$	- \$	- \$	¢.	- :	¢	\$ 1	Other	\$	5
	Project Total	3 4	5,000 TOTAL	3	100,000 \$	- 3	- 3	- \$	- 1	,	\$ 1	00,000 TOTAL	Э	

			ED CAPITAL					2014-2019	Adopted CA	PITAL PLAN					
	Project Description	2013- 2018	Funding Source	20	014	2015	2016	20	017	2018	2019		14- Funding 019 Source		Increase/ Decrease)
nt of Public Wo															-
Shared Clinic															
EPDM Roof	ting failed EPDM roofing with a new EPDM roof, to prevent	\$ 75	,000 Operating									\$	- Operating	\$	(75,
further leaks.		\$	- ST Debt									\$	- ST Debt	\$	(75,
		\$	- LT Debt	\$	25,000 \$	50,000						\$	75,000 LT Debt	\$	75,
		\$	- Existing									\$	- Existing	\$	
		\$	- St Reimb									\$	- St Reimb	\$	
		\$	Fed ReimbOther									\$	Fed ReimbOther	\$ \$	
	Project Total	\$ 75	,000 TOTAL	\$	25,000 \$	50,000 \$	\$	- \$	- \$	-	\$	- \$	75,000 TOTAL	\$	
Shared Clinic	c - Mezzanine Design/Const.														
	anine for additional office space. Public Health would like														
	WIC building demolition until the new mezzanine is built. Iding currently houses the Healthy Families Program and	\$	- Operating									\$	- Operating	\$	
	ding is demolished they will reside at the Shared Clinic and		- ST Debt ,860 LT Debt									\$	ST DebtLT Debt	\$ \$	(321,
they do not ha	ave room until the mezzanine is built.	\$ 321	- Existing									\$	- Existing	\$	(321,
Recommende	ed: Moved to 2018	\$	- St Reimb									\$	- St Reimb	\$	
		\$	- Fed Reimb									\$	- Fed Reimb	\$	
		\$	- Other	I								\$	- Other	\$	
	Project Total	\$ 321	,860_TOTAL	\$	- \$	- \$	5	- \$	- \$	-	\$	- \$	TOTAL	\$	(321,
Jail Misc Renairs	s and Maintenance														
	epairs, Bushnell roof, and Bushnell exterior painting	\$ 260	,000 Operating									\$	- Operating	\$	(260,0
	nd roof repairs	\$	- ST Debt									\$	- ST Debt	\$	
	nd roof repairs	\$	- LT Debt									\$	- LT Debt	\$	
2017 - Cell re	epairs and roof repairs	\$	- Existing									\$	- Existing	\$	
	nd roof repairs	\$	St ReimbFed Reimb									\$ \$	- St Reimb	\$ \$	
	ntenance is not a capital item.	\$	- Other									\$	Fed ReimbOther	\$	
	Project Total	\$ 260	,000 TOTAL	\$	- \$	- \$	8	- \$	- \$	-	\$	- \$	- TOTAL	\$	(260,
Jail															
Dormitory R	enovation														
	Office desires to renoveat a dormitory in the Jail to create a	\$	- Operating									\$	- Operating	\$	
law library an	nd programatic space.	\$ \$ 100	- ST Debt ,000 LT Debt									\$	ST DebtLT Debt	\$ \$	(100,
Need to deter	mine actual cost.	\$ 100	- Existing									\$	- Existing	\$	(100,0
Treed to deter	mine detail esse.	\$	- St Reimb									\$	- St Reimb	\$	
		\$	- Fed Reimb									\$	- Fed Reimb	\$	
		\$	- Other	ļ								\$	- Other	\$	
	Project Total	\$ 100	,000_TOTAL	\$	- \$	- \$	5	- \$	- \$	-	\$	- \$	TOTAL	\$	(100,0
Sheriff Relocate Pati	rol Offices														
	sting Plaza Drive building for Sheriff's Road Patrol offices,	\$	- Operating									\$	- Operating	\$	
	isting Bushnell Facility being inadequate.	\$	- ST Debt									\$	- ST Debt	\$	
	nested to move to 2014 at \$500,000		,000 LT Debt									\$	- LT Debt	\$	(425,0
		\$	- Existing									\$	- Existing	\$	
		\$	St ReimbFed Reimb									\$	St ReimbFed Reimb	\$ \$	
		\$	- Ped Reimb	\$	500,000							\$ \$	- Fed Reimb 500,000 Other	\$ \$	500,0
	Project Total	7	,000 TOTAL		500,000 \$	- \$		- \$	- \$		\$	Ψ	500,000 TOTAL	Ψ	75,0

			ED CAPITAL				2	2014-2019 Adop	ted CAP	ITAL PLAN					
	Project Description	2013- 2018	Funding Source	2014		2015	2016	2017		2018	2019	2014- 2019	Funding Source		ncrease/ Decrease
nt of Public Wo	•	2010	Source	2014		2013	2010	2017		2010	2017	2017	Source	(D	ccicasc
Court House Paint Dome E	Préculos														
	kterior of the Sullivan County Courthouse Dome.	\$	- Operating								\$		- Operating	\$	
Repaint the ex	denot of the sumvan county courthouse Bonie.	\$	- ST Debt								\$		- ST Debt	\$	
			000 LT Debt						\$	250,000	\$	250,	000 LT Debt	\$	
		\$	- Existing								\$		- Existing	\$	
		\$	St ReimbFed Reimb								\$		St ReimbFed Reimb	\$ \$	
		\$	- Other								\$		- Other	\$	
	Project Total	\$ 250,0	000 TOTAL	\$	- \$	- \$		- \$	- \$	250,000 \$	- \$	250,	000 TOTAL	\$	
U	Facility for Records Storage PW Storage Building in Liberty														
	on onto the DPW storage building at the Human Services	\$	- Operating								\$		- Operating	\$	
	additional records retention.	\$ 200,0	000 ST Debt						\$	150,000	\$	150,	000 ST Debt	\$	(50,
		\$	- LT Debt								\$		- LT Debt	\$	
		\$	- Existing								\$		- Existing	\$	
		\$	St ReimbFed Reimb								\$		- St Reimb	\$ \$	
		\$	- Other								\$		Fed ReimbOther	\$	
	Project Total	\$ 200.0	000 TOTAL	\$	- \$	- \$		- \$	- \$	150,000 \$	- \$	150.	000 TOTAL	\$	(50,
Livingston Ma	anor Storm Station	φ 200,	101112	-	Ψ	Ψ_		Ψ	Ψ	150,000 φ	Ψ_	120,	101112	Ψ	(50,
Salt Shed Roo	of Repair & Equipment Building Re-Roof	A 25.4				15.000					27.000 #	40	000 0 4		_
	ned Roof Repair		000 Operating		\$	15,000				\$	25,000 \$ \$	40,	000 Operating	\$	5,0
Replace a por Shed.	tion of the existing roof on the Livingston Manor Salt	\$ \$	ST DebtLT Debt								\$ \$		ST DebtLT Debt	\$ \$	
	nent Building Re-Roof.	\$	- Existing								\$		- Existing	\$	
2019 Equipi	nom 2 unumg re room	\$	- St Reimb								\$		- St Reimb	\$	
		\$	- Fed Reimb								\$		- Fed Reimb	\$	
		\$	- Other								\$		- Other	\$	
	Project Total	\$ 35,0	000 TOTAL	\$	- \$	15,000 \$		- \$	- \$	- \$	25,000 \$	40,	000 TOTAL	\$	5,0
Landfill Site															
Salt Shed and	Scale House Re-Roof														
2014 - Salt Sh		\$ 20,0	000 Operating		\$	15,000 \$	15,000	0			\$	30,	000 Operating	\$	10,0
2015 - Scale I	House Re-Roof	\$	- ST Debt								\$		- ST Debt	\$	
		\$	 LT Debt Existing 								\$ \$		 LT Debt Existing 	\$ \$	
		\$	- St Reimb								\$		- St Reimb	\$	
		\$	- Fed Reimb								\$		- Fed Reimb	\$	
		\$	- Other								\$		- Other	\$	
	Project Total	\$ 20,0	TOTAL	\$	- \$	15,000 \$	15,000	0 \$	- \$	- \$	- \$	30,	000 TOTAL	\$	10,0
Plaza Drive B	suilding														
	k Replacement														
The propane t	anks a the Plaza Drive facility are currently leased from a	\$	- Operating								\$		- Operating	\$	
propane suppl	lier. The County as a policy owns its' own tanks as propand	\$	- ST Debt								\$		- ST Debt	\$	
	chased through a competitive bid process and if the tanks		000 LT Debt		\$	45,000					\$	45,	000 LT Debt	\$	
	County is required to purchase propane from the tank ter the cost of the propane.	\$	ExistingSt Reimb								\$		ExistingSt Reimb	\$ \$	
owner no mot	ter the cost of the propane.)									\$			\$	
owner no mat	• •	•	- Fed Daimh												
owner no mat		\$	Fed ReimbOther								\$ \$		Fed ReimbOther	\$ \$	

			NDED CAPITAL				2014	-2019 Adopted CAI	PITAL PLAN					
	Project Description	201 201	U	2014	20	015	2016	2017	2018	2019	2014- 2019	Funding Source		crease/ ecrease
nt of Public Wor														
Transfer Statio	on Re-Roofing													
Re-Roof	in Ke-Kooning													
2016 - Mamaka	ating (\$20,000)	\$	15,000 Operating			\$	20,000			\$	20,00	00 Operating	\$	5
2019 - Ferndale	& Highland - \$25k each	\$	- ST Debt 50,000 LT Debt						\$	50,000 \$	50.00	- ST Debt 00 LT Debt	\$ \$	
Existing roofs h	have outlasted their expected life and need to be replaced.	\$	- Existing						•	50,000 \$ \$	30,00	- Existing	\$	
Extisting roots i	and continued their expected fire and need to be replaced.	\$	- St Reimb							\$		- St Reimb	\$	
		\$	- Fed Reimb							\$		- Fed Reimb	\$	
	Project Tota	\$	- Other 65,000 TOTAL	•	- \$	- \$	20,000	5 - \$	- \$	50,000 \$	70.00	Other TOTAL	\$	5
Callicoon Storm		J 3	05,000 TOTAL	<u> </u>	- 3	- 3	20,000	- 9	- Þ	30,000 \$	70,00	OIAL	э	J
Fuel Master														
The Fuel Maste	er system maintains logs of fuel usage by	\$	- Operating							\$		- Operating	\$	
	ent. This will be a more efficient way to track fuel and	\$	- ST Debt					55,000		\$	55.00	- ST Debt	\$	
prevent theft.		\$ \$	55,000 LT Debt - Existing				5	55,000		\$ \$	55,00	00 LT Debt - Existing	\$ \$	
		\$	- St Reimb							\$		- St Reimb	\$	
		\$	- Fed Reimb							\$		- Fed Reimb	\$	
		\$	- Other							\$		- Other	\$	
	Project Tota	\$	55,000 TOTAL	\$	- \$	- \$	- 5	55,000 \$	- \$	- \$	55,00	00_TOTAL	\$	
DPW Maintena Re-Roof	ance and Storage Facility													
	roof has outlasted its expected life and needs to be	\$	- Operating							\$		- Operating	\$	
replaced	•	\$	- ST Debt							\$		- ST Debt	\$	
			30,000 LT Debt				5	30,000		\$	30,00	00 LT Debt	\$	
		\$ \$	ExistingSt Reimb							\$		ExistingSt Reimb	\$ \$	
		\$	- Fed Reimb							\$		- Fed Reimb	\$	
		\$	- Other							\$		- Other	\$	
	Project Tota	\$	30,000 TOTAL	\$	- \$	- \$	- 9	30,000 \$	- \$	- \$	30,00	TOTAL	\$	
Civil Defense Re-Roof														
	as outlasted its expected life and needs to be replaced.	\$	25,000 Operating					\$	25,000	\$	25,00	0 Operating	\$	
		\$	- ST Debt							\$		- ST Debt	\$	
		\$	- LT Debt							\$		- LT Debt	\$	
		\$ \$	- Existing							\$		- Existing	\$	
		\$	St ReimbFed Reimb							\$ \$		St ReimbFed Reimb	\$ \$	
		\$	- Other							\$		- Other	\$	
	Project Tota	\$	25,000 TOTAL	\$	- \$	- \$	- 5	- \$	25,000 \$	- \$	25,00	TOTAL	\$	
E911 Re-Roof														
	as outlasted its expected life and needs to be replaced.	\$	25,000 Operating						\$	25,000 \$	25,00	0 Operating	\$	
		\$	- ST Debt							\$		- ST Debt	\$	
		\$	- LT Debt							\$		- LT Debt	\$	
1		\$	ExistingSt Reimb							\$		ExistingSt Reimb	\$ \$	
1		\$	- St Reimb - Fed Reimb							\$		- St Reimb	\$	
		\$	- Other							\$		- Other	\$	
•	Project Tota	\$	25,000 TOTAL	\$	- \$	- \$	- 5	- \$	- \$	25,000 \$	25,00	0 TOTAL	\$	

			ENDED CAPITAL				2014-2	2019 Adopted CA	PITAL PLAN				
Project	Project		013- Funding								2014- Funding		Increase/
Number	Description	2	2018 Source		2014	2015	2016	2017	2018	2019	2019 Source		(Decrease)
epartment of P	Public Works												
DPW	V BUILDINGS - ROLLUP												
		\$	600,000 Operating	\$	- \$	30,000 \$	35,000 \$	- \$	25,000 \$	50,000 \$	- Operating	\$	(600,0
		\$	25,000 ST Debt 5,102,660 LT Debt	\$ \$	- \$ 439,000 \$	50,000 \$ 1,250,800 \$	- \$ 2.069.000 \$	- \$ 1,261,000 \$	150,000 \$ 250,000 \$	- \$ 50,000 \$	50,000 ST Debt 4,489,800 LT Debt	\$ \$	25,
		\$	5,102,000 L1 Debt - Existing	\$	439,000 \$	1,230,800 \$	2,069,000 \$	1,261,000 \$	230,000 \$	- \$	4,489,800 L1 Debt - Existing	\$ \$	(612,
		\$	205,000 St Reimb	\$	150,000 \$	80,000 \$	- \$	- \$	- \$	- \$	230,000 St Reimb	\$	25.
		\$	459,200 Fed Reimb	\$	336,000 \$	179,200 \$	- \$	- \$	- \$	- \$	515,200 Fed Reimb	\$	56,
		\$	- Other	\$	1,140,000 \$	- \$	- \$	- \$	- \$	- \$	1,140,000 Other	\$	1,140,
	Project Total	\$ 6	6,391,860 TOTAL	\$	2,065,000 \$	1,590,000 \$	2,104,000 \$	1,261,000 \$	425,000 \$	100,000 \$	6,425,000 TOTAL	\$	33,
frastructure													
	hway Program												
	udes various highway and road projects, which include contract	\$	- Operating							\$	- Operating	\$	
	ng, in-house paving, surface treating, guide rail projects, slope		0,551,250 ST Debt	•	C 000 000	5.750.000 A	C 050 000 d	7 220 000 Ф	0.000.000 #	\$	- ST Debt	\$	(10,551
	ilization projects, drainage and rehab. er funding is inhouse labor and equipment.	\$ 22	2,800,000 LT Debt - Existing	\$	6,000,000 \$	5,750,000 \$	6,050,000 \$	7,330,000 \$	9,000,000 \$	9,000,000 \$ \$	43,130,000 LT Debt - Existing	\$ \$	20,330
	ommend \$2 million in debt financing		2,730,000 St Reimb	\$	800,000 \$	1,295,000 \$	1,110,000 \$	960,000 \$	670,000 \$	1,400,000 \$	6,235,000 St Reimb	\$	(6,495
			5,646,875 Fed Reimb	\$	806,200 \$	1,350,000 \$	1,350,000	, σοσ, σσσ · φ	στο,σσσ φ	\$	3,506,200 Fed Reimb	\$	(2,140,
		\$	- Other	\$	400,000 \$	400,000 \$	600,000 \$	720,000 \$	500,000 \$	500,000 \$	3,120,000 Other	\$	3,120,
	Project Total	\$ 51	1,728,125 TOTAL	\$	8,006,200 \$	8,795,000 \$	9,110,000 \$	9,010,000 \$	10,170,000 \$	10,900,000 \$	55,991,200 TOTAL	\$	4,263,
D!.1	las Dassaus												
Dria	lge Program												
Inclu	udes various County Bridge projects which include bridge	\$	454,000 Operating							\$	- Operating	\$	(454.
	acements, deck replacements, repairs and rehab work, in-house and	\$ 5	5,145,000 ST Debt							\$	- ST Debt	\$	(5,145
contr		\$	- LT Debt	\$	264,750 \$	2,502,000 \$	1,182,000 \$	834,000 \$	720,000 \$	1,136,000 \$	6,638,750 LT Debt	\$	6,638
Othe	er funding is inhouse labor and equipment	\$	- Existing							\$	- Existing	\$	
			7,670,000 St Reimb	\$	2,410,000 \$	1,250,000 \$	1,870,000 \$	1,330,000 \$	1,950,000	\$	8,810,000 St Reimb	\$	1,140
			5,419,000 Fed Reimb 3,332,000 Other	\$ \$	2,750,250 80,000 \$	668,000 \$	788,000 \$	556,000 \$	\$ 480,000 \$	2,660,000 \$ 664,000 \$	5,410,250 Fed Reimb 3,236,000 Other	\$	(8 (96
	Project Total		2,020,000 TOTAL	\$	5,505,000 \$	4,420,000 \$	3,840,000 \$	2,720,000 \$	3,150,000 \$	4,460,000 \$	24,095,000 TOTAL	\$	2,075
	110,000 1000	Ψ 22	101112		υ,υου,οσο φ	1,120,000 \$	Σ,010,000 ψ	2,720,000 \$	5,120,000 φ	ι, του,σσσ ψ	21,070,000 101112		2,072
DPW	V INFRASTRUCTURE - ROLLUP												
		\$	457,750 Operating	\$	- \$	- \$	- \$	- \$	- \$	- \$	- Operating	\$	(457,
			3,875,000 ST Debt	\$	- \$	- \$	- \$	- \$	- \$	- \$	- ST Debt	\$	(13,875,
		\$ 2. \$	7,450,000 LT Debt - Existing	\$ \$	6,264,750 \$ - \$	8,252,000 \$ - \$	7,232,000 \$ - \$	8,164,000 \$ - \$	9,720,000 \$	10,136,000 \$	49,768,750 LT Debt - Existing	\$ \$	22,318,
		-	4,100,000 St Reimb	\$	3,210,000 \$	2,545,000 \$	2,980,000 \$	2.290.000 \$	2.620.000 \$	1,400,000 \$	15,045,000 St Reimb	\$ \$	945,
			8,415,250 Fed Reimb	\$	3,556,450 \$	1,350,000 \$	1,350,000 \$	- \$	- \$	2,660,000 \$	8,916,450 Fed Reimb	\$	501,
			6,002,000 Other	\$	480,000 \$	1,068,000 \$	1,388,000 \$	1,276,000 \$	980,000 \$	1,164,000 \$	6,356,000 Other	\$	354,
	Project Total	\$ 70	0,300,000 TOTAL	\$	13,511,200 \$	13,215,000 \$	12,950,000 \$	11,730,000 \$	13,320,000 \$	15,360,000 \$	80,086,200 TOTAL	\$	9,786,

S			ITAL PLAN	Adopted CAP	2014-2019 A				D CAPITAL	AMENDEL		
Equipment Equipment Forest Fore		2019	2018	017	2016 20		2015	2014	U			
The aging tractor / mover No. 274 has reached it's servicable life and acide typhocurond. S	2017 Source Decrease	2019	2010	117	2010 201		2013	2014	Source	2010		
The aging transer / mover No. 274 has reached it's servicable life and needs replacement.											nt	Equipment
											Commercial Mower	Cor
S	ST Debt \$ - LT Debt \$ - Existing \$ - St Reimb \$ - Fed Reimb \$ -		80,000	\$					ST DebtLT DebtExistingSt ReimbFed Reimb	\$ \$ \$ \$ \$		
S	\$ - TOTAL \$ -	- \$	80,000 \$	- \$	- \$	- \$	\$	\$ -	- TOTAL	\$	Project Total	
S											AIRPORT - EQUIPMENT ROLLUP	AIF
Maintenance Vehicle 2 434 Maintenance vehicles & 434 ATV type vehicle	\$ - ST Debt \$ - \$ \$ \$ \$ \$ \$ \$ \$ \$ \$ \$ \$ \$ \$ \$ \$ \$	- \$ - \$ - \$ - \$ - \$	- \$ - \$ - \$ - \$ - \$	- \$ - \$ - \$ - \$ - \$	- \$ - \$ - \$ - \$ - \$	- \$ - \$ - \$ - \$ - \$	\$ \$ \$ \$ \$ \$	\$ - \$ - \$ - \$ - \$ -	- ST Debt - LT Debt - Existing - St Reimb - Fed Reimb - Other	\$ \$ \$ \$ \$ \$	Project Total	
Removal plow truck. With the development and aprons there is more square footage of area for snow removal. The 4x4 Maintenance battery operated vehicle would be an ATV type vehicle would be used to reach areas unaccessable currently. 2014 - \$45k for Maint Vehicle & \$22k for ATV. 2015 - \$40k for Maint Vehicle & \$22k for ATV. 2015 - \$40k for Maint Vehicle & \$115,000 TOTAL												Mai
AIRPORT - VEHICLE ROLLUP \$ 115,000 Operating S - S	\$ - ST Debt \$ - \$ 107,000 LT Debt \$ 107,000 \$ - Existing \$ - \$ St Reimb \$ - \$ Fed Reimb \$ - \$ \$ - \$ \$ \$ \$ - \$ \$ \$ \$ \$ \$ \$ \$ \$	\$ \$ \$ \$			40,000	,000 \$	\$ 67,		ST DebtLT DebtExistingSt ReimbFed Reimb	\$ \$ \$ \$ \$	removal plow truck. With the development and aprons there is more square footage of area for snow removal. The 4x4 Maintenance battery operated vehicle would be an ATV type vehicle would be used to reach areas unaccessable currently. 2014 - \$45k for Maint Vehicle & \$22k for ATV. 2015 - \$40k for Maint	rem squa The vehi 201
\$ 115,000 Operating \$ - \$ - \$ - \$ - \$ - \$ - \$ - \$ - \$ - \$	<u> </u>		- \$	- \$	40,000 \$,000 \$	\$ 67,	\$ -			Project Total	
\$ - Fed Reimb \$ - Other \$ - \$ - \$ - \$ - \$ - \$ - Fed Reimb \$ - Other \$ - \$ - \$ - \$ - \$ - \$ - Other	\$ - ST Debt \$ - \$	- \$ - \$ - \$	- \$ - \$ - \$	- \$ - \$ - \$	- \$ 40,000 \$ - \$	- \$ 7,000 \$ - \$	\$ \$ 67,	\$ - \$ - \$ -	ST DebtLT DebtExisting	\$ \$ \$	AIRPORT - VEHICLE ROLLUP	AIF
	\$ - Fed Reimb \$ -	- \$	- \$	- \$	- \$	- \$	\$	\$ -	- Fed Reimb	\$		
Project Total \$ 115,000 TOTAL \$ - \$ 67,000 \$ 40,000 \$ - \$ - \$ - \$ 107,000 TOTAL	·										Project Total	

		AMENDE	D CAPITAL					2014-20	19 Adopted CAI	PITAL PLA	N				
	Project Description	2013- 2018	Funding Source		2014	2015	2	016	2017	2018	2019	2014- 2019	Funding Source		ncrease/ Decrease
rport	-														
Infrastructure	e														
Improve Rui	nway Safety Area														
-	d Acquisition & Construction														
	project which extends the overrun area beyond the north and	\$	- Operating						\$	15,000			0 Operating	\$	480,0
	f the runway. The FAA mandates the construction of the of the Part 139 requirements. The South RSA requires the	\$ \$ 480.0	- ST Debt								\$ \$		- ST Debt	\$	(400.6
acquisition of	f	\$ 480,0	00 LT Debt - Existing								\$ \$		LT DebtExisting	\$ \$	(480,0
Property for p	proper construction.		00 St Reimb						\$	15,000	-		O St Reimb	\$	
	k for Land Acquisition million for Construction	\$ 8,640,0	00 Fed Reimb						\$	270,000	\$ 8,370,000 \$	8,640,00	Fed Reimb	\$	
		\$ 0.000.0	- Other	_	•		ď.	.	ф.	200.000	\$ 0.200,000 €		Other	\$	
	Project Total	\$ 9,600,0	00 TOTAL	\$	- \$		\$	- \$	- \$	300,000	9,300,000 \$	9,600,00	O_TOTAL	\$	
Drainge Imp Repair and I															
	infrastructure throughout the airport is in need of repair and	\$ 30,0	00 Operating								\$		- Operating	\$	(30,0
replacement.	Drainange structures are failing, water backs up in drainage	\$	- ST Debt								\$		- ST Debt	\$	
piping, areas drainage.	hold water, ditches need to be excavated to allow for proper	\$	- LT Debt	\$	27,000						\$		0 LT Debt	\$	27,0
dramage.		\$ 30,0	- Existing 00 St Reimb	\$	27,000						\$ \$		- Existing O St Reimb	\$ \$	(3,0
			00 Fed Reimb	\$	486,000						\$		Fed Reimb	\$	(54,0
		\$	- Other		,						\$,	- Other	\$	(-)
	Project Total	\$ 600,0	00 TOTAL	\$	540,000 \$	-	\$	- \$	- \$		- \$ - \$	540,000	TOTAL	\$	(60,0
Terminal Bu	nildilng														
General Mai	9														
	xisting roof on the Terminal Building needs repair. The		00 Operating				\$	110,000			\$		0 Operating	\$	50,0
	noom fixtures are in need of replacement due to age. (\$60,000) erminal building heating unit has reached the end of its	\$ \$	- ST Debt								\$ \$		- ST Debt	\$ \$	
	ife and needs to be replaced. (\$50,000)	\$	LT DebtExisting								\$		LT DebtExisting	\$	
	-	\$	- St Reimb								\$		- St Reimb	\$	
		\$	- Fed Reimb								\$		- Fed Reimb	\$	
	D : (T)	\$	- Other		Φ.		Ф	110,000 Ф	Φ.		\$		Other	\$	50.
	Project Total	\$ 60,0	00 TOTAL	\$	- \$	-	\$	110,000 \$	- \$		- \$ - \$	110,000	TOTAL	\$	50,0
15 Bay T Ha															
Acquire & P		\$ 25.0	00 Operating								\$		Operating	\$	(25.0
	vas built in 2003/04 by a private investor for the purpose of le. Leases would be signed with the County after sale. Due	\$ 35,0	00 Operating - ST Debt								\$		OperatingST Debt	\$ \$	(35,0
to the cost of	the individual bays, none have sold at this time. If	\$	- LT Debt	\$	32,000						\$		0 LT Debt	\$	32,0
purchased by see immediate	the County, leases could be signed and the Airport would	\$	- Existing								\$		- Existing	\$	
see mineurar	le revenues.		00 St Reimb	\$	288,000						\$		0 St Reimb	\$	(27,0
		\$ \$	Fed ReimbOther								\$ \$		Fed ReimbOther	\$ \$	
	Project Total		00 TOTAL	\$	320,000 \$	-	\$	- \$	- \$		- \$ - \$		TOTAL	\$	(30,0
													_		
County 5-Ba															
The hangar w	vas built in 1970. The County received a grant to replace the	s	- Operating								\$		- Operating	\$	
hangar	I source the county received a grant to replace the	\$	- ST Debt								\$		- ST Debt	\$	
1		\$	- LT Debt	\$	20,000						\$		0 LT Debt	\$	20,0
		\$	- Existing		400.000						\$		- Existing O St Reimb	\$	100
											\$	180 00		\$	180,0
		\$	- St Reimb	\$	180,000							,			100,0
		\$ \$ \$	St ReimbFed ReimbOther	\$	180,000						\$ \$ \$	ŕ	- Fed Reimb - Other	\$ \$	180,0

		AMEN	NDED CAPITAL				20	14-2019	Adopted CAPIT	'AL PLAN					
	Project	2013	U		2014	2015	2016	,	2017	2010	2010	2014-	Funding		crease/
rport	Description	201	8 Source	_	2014	2015	2016	-	2017	2018	2019	2019	Source	De	ecrease
	Taintenance The project Total Taintenance in numerous ather and fallen trees.	\$ \$ \$ \$ \$ \$	- Operating - ST Debt - LT Debt - Existing - St Reimb - Fed Reimb - Other - TOTAL	\$	15,000 15,000 \$	· - 9		- \$	- S	- \$	\$ \$ \$ \$ \$ \$		- Operating - ST Debt 00 LT Debt - Existing - St Reimb - Fed Reimb - Other 00 TOTAL	\$ \$ \$ \$ \$	15,00
	Froject rotal	ý.	- IOIAL	3	13,000 \$	- 4		- J	- y	- Þ	- p	13,00	IOIAL	ф	13,00
Airport Access Construction						40.700						40.50			(2.00
	n of Airport Access Roadway, traffick circle, interior parking area. The existing roadway, traffic circle, interior	\$ \$	22,500 Operating - ST Debt		\$	19,500					\$ \$	19,50	00 Operating - ST Debt	\$ \$	(3,00
	parking lot are in need of repair due to cracking and	\$	- LT Debt	\$	3,000						\$ \$	3.00	- ST Debt	\$ \$	3,00
spalling.		\$	- Existing	Ψ	5,000						\$	5,00	- Existing	\$	3,00
			22,500 St Reimb	\$	3,000 \$	19,500					\$	22,50	00 St Reimb	\$	
			05,000 Fed Reimb	\$	57,000 \$	351,000					\$	408,00	00 Fed Reimb	\$	3,00
		\$	- Other								\$		- Other	\$	
	Project Total	\$ 4	50,000 TOTAL	\$	63,000 \$	390,000 \$		- \$	- \$	- \$	- \$	453,00	TOTAL	\$	3,00
removal of obst	uctions structions (trees) per FAA guidelines. FAA requires the tructions which project into the "air space" on airport ljacent property owners.	\$ \$ \$ \$	10,000 Operating - ST Debt - LT Debt - Existing 10,000 St Reimb 80,000 Fed Reimb - Other							\$ \$ \$	10,000 \$ \$ \$ \$ \$ 10,000 \$ \$ 180,000 \$	10,00	00 Operating - ST Debt - LT Debt - Existing 00 St Reimb 00 Fed Reimb - Other	\$ \$ \$ \$ \$ \$	
	Project Total	\$ 2	00,000 TOTAL	\$	- \$	- \$		- \$	- \$	- \$	200,000 \$	200,00	TOTAL	\$	
State Reimburs	a new Taxilane and Apron, 95% Federal and 2.5% ement.	\$	50,000 Operating - ST Debt - LT Debt					\$	25,000		\$ \$ \$		00 Operating - ST Debt - LT Debt - Existing	\$ \$ \$ \$	(25,00)
of large corpora	s signed an agreement with a developer for the construction ate hangers.	\$	- Existing 50,000 St Reimb 00,000 Fed Reimb					\$ \$	25,000 450,000		\$ \$ \$	25,00	00 St Reimb 00 Fed Reimb	\$ \$ \$	(25,00 (450,00
		\$ \$ \$ \$ \$	50,000 St Reimb	<u></u>	- \$; - \$				- \$	\$	25,00 450,00	00 St Reimb	\$	

			AMENDEI	CAPITAL				2014-2	019 Adopted CA	PITAL PLAN					
	Project Description		2013- 2018	Funding Source	2014		2015	2016	2017	2018	2019	2014- 2019	Funding Source		ecrease
rport	Description		2010	Bource			2010	2010	2017	2010	2015	2015	Source		cereuse
Taxiway and Ter															
	ntenance for Taxiways and Termina	al Apron													
2014 - Crack repa				0 Operating		\$	60,000	\$	100,000		\$		0 Operating	\$	(20,000
2017 - Striping &	Crack repair.		\$	- ST Debt							\$		- ST Debt	\$	
			\$ \$	- LT Debt - Existing							\$ \$		LT DebtExisting	\$ \$	
			Ф С	- Existing - St Reimb							\$ \$		- Existing - St Reimb	\$ \$	
			\$	- Fed Reimb							\$		- Fed Reimb	\$	
			\$	- Other							\$		- Other	\$	
		Project Total	\$ 180,00	0 TOTAL	\$	- \$	60,000 \$	- \$	100,000 \$	- \$	- \$		TOTAL	\$	(20,000
	quipment Building			_									_		
Door Repair									_		_				
	verhead door on the Snow Removal Eq	quipment	\$ 18,00	0 Operating					\$	20,000	\$		0 Operating	\$	2,000
Building.			\$	- ST Debt							\$ \$		- ST Debt	\$ \$	
			\$	- LT Debt - Existing							\$ \$		LT DebtExisting	\$ \$	
			\$ \$	- St Reimb							\$		- St Reimb	\$	
			\$	- Fed Reimb							\$		- Fed Reimb	\$	
			\$	- Other							\$		- Other	\$	
		Project Total	\$ 18,00	0 TOTAL	\$	- \$	- \$	- \$	- \$	20,000 \$	- \$		TOTAL	\$	2,000
Maintenance Bui Roof Replacemen	-														
Replace the roof of	on the Maintenance Building.		\$ 30,00	0 Operating				\$	30,000		\$		0 Operating	\$	
			\$	- ST Debt							\$		- ST Debt	\$	
			\$	- LT Debt							\$		- LT Debt	\$	
			\$	- Existing							\$		- Existing	\$	
			\$	St ReimbFed Reimb							\$ \$		St ReimbFed Reimb	\$ \$,
			\$ \$	- Other							\$		- Other	\$ \$	
		Project Total	\$ 30,00	0 TOTAL	\$	- \$	- \$	- \$	30,000 \$	- \$			0 TOTAL	\$	
Electrical Vault a	and Back-up generator	·											_		
Replace the electri	ical vault, equipment and wiring.		\$ 12.50	0 Operating			\$	15,000			\$	15.00	0 Operating	\$	2,500
Purchase a back-u			\$	- ST Debt				.,			\$		- ST Debt	\$,
			\$	- LT Debt							\$		- LT Debt	\$	
			\$	- Existing							\$		- Existing	\$	
				0 St Reimb			\$	15,000			\$,	0 St Reimb	\$	2,500
			\$ 225,00	0 Fed Reimb			\$	270,000			\$,	0 Fed Reimb	\$	45,000
		Project Total	\$ 250.00	Other TOTAL	-	- \$	- \$	300,000 \$	- \$	- \$	\$ 5 - \$		Other TOTAL	<u>\$</u> \$	50,000
		Project Total	\$ 250,00	OTAL	_\$	- 3	- 3	300,000 \$	- 3	- 3	- 5	300,00	OTAL	<u> </u>	30,000
AIRPORT - BUI	LDINGS/INFRASTRUCTURE RO	LLUP													
			\$ 448,00	0 Operating	\$	- \$	79,500 \$	125,000 \$	155,000 \$	35,000 \$	475,000 \$	869,50	0 Operating	\$	421,500
			\$	- ST Debt	\$	- \$	- \$	- \$		- \$			- ST Debt	\$	
				0 LT Debt		,000 \$	- \$	- \$		- \$,	0 LT Debt	\$	(383,000
			\$	- Existing	\$	- \$	- \$	- \$		- \$			- Existing	\$	105.5-
				0 St Reimb		,000 \$	19,500 \$	15,000 \$		15,000 \$			0 St Reimb	\$	127,500
			\$ 10,890,00	0 Fed Reimb - Other	\$ 543 \$,000 \$	351,000 \$ - \$	270,000 \$ - \$		270,000 \$ - \$			0 Fed Reimb - Other	\$	(456,000
		Project Total	\$ 12.738.00	Other TOTAL		- \$	450,000 \$	410,000 \$	· ·		9,500,000 \$		Otner TOTAL	\$	(290,000
		rroject rotal	\$ 12,738,00	OTAL	φ 1,138	,000 \$	450,000 \$	410,000 \$	050,000 \$	320,000 \$	5,500,000 \$	12,448,00	OIOIAL	Φ	(290,00

		AMENDE	D CAPITAL				20	014-2019 A	dopted CAPI	FAL PLAN						
	Project	2013-	Funding						•				2014-	Funding		ncrease/
	Description	2018	Source	20	014	2015	2016	20:	17	2018	2019		2019	Source	D	ecrease
rks & Recreation																
SC Museum																
Roof & Gutter re	nlacement															
	of, roof and gutters and repair the open eaves. The	\$	- Operating									\$	- 1	Operating	\$	
	Museum roof is leaking even after multiple patches and	\$	- ST Debt									\$		ST Debt	\$	
the gutters have sig	gnificant holes through their bottoms preventing them	\$ 215,0	00 LT Debt	\$	215,000							\$	215,000	LT Debt	\$	
	properly. The dripping water is a hazard on the	\$	- Existing									\$	-	Existing	\$	
	leaking water has the potential to destroy antiques in	\$	- St Reimb									\$	- 1	St Reimb	\$	
the museum.		\$	- Fed Reimb									\$		Fed Reimb	\$	
		\$	- Other									\$		Other	\$	
	Project Total	\$ 215,0	OO_TOTAL	\$	215,000 \$	- \$		- \$	- \$	- \$		- \$	215,000	TOTAL	\$	
Lake Superior																
Access Project																
	access road at the beach/boat launch area, contruct	\$ 50,0	00 Operating		\$	75,000						\$	75 000	Operating	\$	25
	area for playground and construct access road to picnic		- ST Debt		Ψ	75,000						\$		ST Debt	\$	_
	ea. The current access road to the beach area is in	\$	- LT Debt									\$		LT Debt	\$	
	he playground is a handicap accessible structure with no	\$	- Existing									\$	- 1	Existing	\$	
	and the picnic pavilion is on a hill and not accessible.	\$	- St Reimb									\$		St Reimb	\$	
TThe new access ro	ad would allow better access to the pavilion and															
		\$	- Fed Reimb									\$	- 1	Fed Reimb	\$	
increase its ability		\$ \$	- Fed Reimb - Other									\$ \$		Fed Reimb Other	\$	
		\$		\$	- \$	75,000 \$		- \$	- \$	- \$		Ψ	-			25
	to be rented.	\$	- Other	\$	- \$	75,000 \$		- \$	- \$	- \$		\$	-	Other	\$	25
increase its ability	to be rented.	\$	- Other	\$	- \$	75,000 \$		- \$	- \$	- \$		\$	-	Other	\$	25
increase its ability Lake Superior	to be rented.	\$	- Other	\$	- \$	75,000 \$		- \$	- \$	- \$		\$	-	Other	\$	25
Lake Superior Trail Project	to be rented. Project Total	\$	- Other 00 TOTAL	\$	- \$	75,000 \$		- \$	- \$	- \$		- \$	75,000	Other TOTAL	\$	2.
Lake Superior Trail Project Design and constru	to be rented. Project Total act an accessible trail with interpretation around Lake	\$	- Other OO TOTAL - Operating	\$	- \$	75,000 \$		- \$	- \$	- \$		\$ - \$	75,000	Other TOTAL Operating	\$ \$	2
Lake Superior Trail Project Design and construsuperior, within La	to be rented. Project Total act an accessible trail with interpretation around Lake ake Superior St Park. The request most often from	\$ \$ 50,00	- Other TOTAL - Operating - ST Debt	\$	- \$	75,000 \$		- \$				\$ - \$	75,000	Other TOTAL Operating ST Debt	\$ \$ \$	
Lake Superior Trail Project Design and construsuperior, within Lapatrons at Lake Supatrons at Lake Supatrons are Superior Superio	to be rented. Project Total uct an accessible trail with interpretation around Lake ake Superior St Park. The request most often from perior is for a trail around the Lake. An accessible trail g, biking, rollerblading and jogging would be a well	\$ 50,00 \$ 50,00 \$ \$ \$ \$	Other TOTAL Operating ST Debt Ut Debt	\$	- \$	75,000 \$		- \$	- \$	- \$		\$ - \$	75,000 400,000	Other TOTAL Operating ST Debt LT Debt	\$ \$ \$	
Lake Superior Trail Project Design and construs Superior, within Lapatrons at Lake Sujutable for walking received addition to	to be rented. Project Total act an accessible trail with interpretation around Lake ake Superior St Park. The request most often from perior is for a trail around the Lake. An accessible trail g, biking, rollerblading and jogging would be a well o an already beautiful and heavily used park.	\$ \$ 50,00	- Other TOTAL - Operating - ST Debt	\$	- \$	75,000 \$		- \$				\$ - \$	75,000	Other TOTAL Operating ST Debt	\$ \$ \$	
Lake Superior Trail Project Design and construst Superior, within Lapatrons at Lake Sujuitable for walking received addition to Interpretive signage	to be rented. Project Total act an accessible trail with interpretation around Lake ake Superior St Park. The request most often from perior is for a trail around the Lake. An accessible trail g, biking, rollerblading and jogging would be a well o an already beautiful and heavily used park. e would enhance the trail experience. Grants may be	\$ 50,00 \$ 50,00 \$ \$ \$ \$	- Other TOTAL - Operating - ST Debt 00 LT Debt - Existing	\$	- \$	75,000 \$		- \$				\$ - \$	75,000	Other TOTAL Operating ST Debt LT Debt Existing	\$ \$ \$	
Lake Superior Trail Project Design and construs Superior, within Lapatrons at Lake Sujutable for walking received addition to	to be rented. Project Total act an accessible trail with interpretation around Lake ake Superior St Park. The request most often from perior is for a trail around the Lake. An accessible trail g, biking, rollerblading and jogging would be a well o an already beautiful and heavily used park. e would enhance the trail experience. Grants may be	\$ 50,00 \$ 50,00 \$ \$ 300,00 \$ \$	Operating ST Debt LT Debt Existing St Reimb	\$	- \$	75,000 \$		- \$				\$ - \$ \$ \$ \$ \$ \$	75,000	Other TOTAL Operating ST Debt LT Debt Existing St Reimb	\$ \$ \$ \$ \$ \$ \$ \$ \$ \$ \$ \$	
Lake Superior Trail Project Design and construst Superior, within Lapatrons at Lake Sujuitable for walking received addition to Interpretive signage	to be rented. Project Total act an accessible trail with interpretation around Lake ake Superior St Park. The request most often from perior is for a trail around the Lake. An accessible trail g, biking, rollerblading and jogging would be a well o an already beautiful and heavily used park. e would enhance the trail experience. Grants may be	\$ 50,00 \$ 50,00 \$ \$ \$ 300,00 \$ \$ \$ \$	Operating ST Debt LT Debt Existing St Reimb Fed Reimb	\$	- \$	75,000 \$		- \$ - \$				\$ - \$ - \$ - \$ - \$ - \$ - \$ - \$ - \$ - \$ -	75,000	Other TOTAL Operating ST Debt LT Debt Existing St Reimb Fed Reimb Other	\$ \$ \$ \$ \$ \$ \$ \$	100
Lake Superior Trail Project Design and construe Superior, within Lapatrons at Lake Suguitable for walking received addition to Interpretive signaga available for this	to be rented. Project Total act an accessible trail with interpretation around Lake ake Superior St Park. The request most often from perior is for a trail around the Lake. An accessible trail g, biking, rollerblading and jogging would be a well o an already beautiful and heavily used park. we would enhance the trail experience. Grants may be project.	\$ 50,00 \$ 50,00 \$ \$ \$ 300,00 \$ \$ \$ \$	- Other O TOTAL - Operating - ST Debt O LT Debt - Existing - St Reimb - Fed Reimb - Other						\$	400,000		\$ - \$ - \$ - \$ - \$ - \$ - \$ - \$ - \$ - \$ -	75,000 400,000	Other TOTAL Operating ST Debt LT Debt Existing St Reimb Fed Reimb Other	\$ \$ \$ \$ \$ \$ \$ \$ \$ \$ \$ \$	10
Lake Superior Trail Project Design and constrt Superior, within La patrons at Lake Su suitable for walkin received addition te Interpretive signage available for this Lake Superior	to be rented. Project Total act an accessible trail with interpretation around Lake ake Superior St Park. The request most often from perior is for a trail around the Lake. An accessible trail g, biking, rollerblading and jogging would be a well o an already beautiful and heavily used park. e would enhance the trail experience. Grants may be project. Project Total	\$ 50,00 \$ 50,00 \$ \$ \$ 300,00 \$ \$ \$ \$	- Other O TOTAL - Operating - ST Debt O LT Debt - Existing - St Reimb - Fed Reimb - Other						\$	400,000		\$ - \$ - \$ - \$ - \$ - \$ - \$ - \$ - \$ - \$ -	75,000 400,000	Other TOTAL Operating ST Debt LT Debt Existing St Reimb Fed Reimb Other	\$ \$ \$ \$ \$ \$ \$ \$ \$ \$ \$ \$	10
Lake Superior Trail Project Design and construstion of the patrons at Lake Suguitable for walking received addition to Interpretive signaga available for this patrons at Lake Superior Bathhouse Re-Ro	to be rented. Project Total act an accessible trail with interpretation around Lake ake Superior St Park. The request most often from perior is for a trail around the Lake. An accessible trail g, biking, rollerblading and jogging would be a well o an already beautiful and heavily used park. e would enhance the trail experience. Grants may be project. Project Total	\$ 50,00 \$ 50,00 \$ \$ 300,00 \$ \$ \$ \$ \$ 300,00	Other TOTAL Operating ST Debt DEVICE Debt Existing St Reimb Fed Reimb Other OTTAL		- \$	- \$			\$	400,000		\$ S S S S S S S S S S S S S S S S S S S	75,000 400,000 400,000	Other TOTAL Operating ST Debt LT Debt Existing St Reimb Fed Reimb Other TOTAL	\$ \$ \$ \$ \$ \$ \$ \$ \$ \$ \$ \$ \$ \$ \$ \$ \$ \$ \$ \$	10
Lake Superior Trail Project Design and construs Superior, within Lapatrons at Lake Suy suitable for walking received addition to Interpretive signage available for this public Lake Superior Bathhouse Re-Ro-Re-roof the bathhouse Re-roof the bathhouse Re-roof the bathhouse Re-roof th	to be rented. Project Total act an accessible trail with interpretation around Lake ake Superior St Park. The request most often from perior is for a trail around the Lake. An accessible trail g, biking, rollerblading and jogging would be a well on an already beautiful and heavily used park. We would enhance the trail experience. Grants may be project. Project Total of ouse at Lake Superior. The roof at the bathhouse is past	\$ 50,00 \$ 50,00 \$ \$ \$ 300,00 \$ \$ \$ \$ \$ 300,00	Operating ST Debt Existing St Reimb Other Other TOTAL						\$	400,000		\$ \$ \$ \$ \$ \$ \$ \$ \$ \$ \$ \$ \$ \$ \$ \$ \$ \$ \$	75,000 400,000 400,000 25,000	Other TOTAL Operating ST Debt LT Debt Existing St Reimb Fed Reimb Other TOTAL	\$ \$ \$ \$ \$ \$ \$ \$ \$ \$	100
Lake Superior Trail Project Design and construs Superior, within Lapatrons at Lake Suy suitable for walking received addition to Interpretive signage available for this public Lake Superior Bathhouse Re-Ro-Re-roof the bathhouse Re-roof the bathhouse Re-roof the bathhouse Re-roof th	to be rented. Project Total act an accessible trail with interpretation around Lake ake Superior St Park. The request most often from perior is for a trail around the Lake. An accessible trail g, biking, rollerblading and jogging would be a well o an already beautiful and heavily used park. e would enhance the trail experience. Grants may be project. Project Total	\$ 50,00 \$ 300,00 \$ \$ 300,00 \$ \$ 20,00 \$ \$	- Other O TOTAL - Operating - ST Debt O LT Debt - Existing - St Reimb - Fed Reimb - Other O TOTAL O Operating - ST Debt		- \$	- \$			\$	400,000		- S - S - S - S - S	75,000 400,000 400,000 25,000	Other TOTAL Operating ST Debt LT Debt Existing St Reimb Fed Reimb Other TOTAL Operating ST Debt	\$ \$ \$ \$ \$ \$ \$ \$ \$ \$ \$ \$ \$ \$ \$ \$ \$ \$ \$	100
Lake Superior Trail Project Design and construs Superior, within Lapatrons at Lake Suy suitable for walking received addition to Interpretive signage available for this public Lake Superior Bathhouse Re-Ro-Re-roof the bathhouse Re-roof the bathhouse Re-roof the bathhouse Re-roof th	to be rented. Project Total act an accessible trail with interpretation around Lake ake Superior St Park. The request most often from perior is for a trail around the Lake. An accessible trail g, biking, rollerblading and jogging would be a well on an already beautiful and heavily used park. We would enhance the trail experience. Grants may be project. Project Total of ouse at Lake Superior. The roof at the bathhouse is past	\$ 50,00 \$ 50,00 \$ \$ 300,00 \$ \$ \$ \$ \$ \$ \$ \$ \$ \$ \$ \$ \$ \$ \$ \$ \$ \$ \$	- Other O TOTAL - Operating - ST Debt O LT Debt - Existing - St Reimb - Fed Reimb - Other TOTAL O Operating - ST Debt - LT Debt		- \$	- \$			\$	400,000		- S - S - S - S - S	75,000 400,000 400,000 25,000	Other TOTAL Operating ST Debt LT Debt Existing St Reimb Fed Reimb Other TOTAL Operating ST Debt LT Debt	\$ \$ \$ \$ \$ \$ \$ \$ \$ \$ \$ \$ \$ \$ \$ \$ \$ \$ \$	10
Lake Superior Trail Project Design and construs Superior, within Lapatrons at Lake Suy suitable for walking received addition to Interpretive signage available for this public Lake Superior Bathhouse Re-Ro-Re-roof the bathhouse Re-roof the bathhouse Re-roof the bathhouse Re-roof th	to be rented. Project Total act an accessible trail with interpretation around Lake ake Superior St Park. The request most often from perior is for a trail around the Lake. An accessible trail g, biking, rollerblading and jogging would be a well on an already beautiful and heavily used park. We would enhance the trail experience. Grants may be project. Project Total of ouse at Lake Superior. The roof at the bathhouse is past	\$ 50,00 \$ 300,00 \$ \$ 300,00 \$ \$ 20,00 \$ \$	- Other OD TOTAL - Operating - ST Debt OD LT Debt - Existing - St Reimb - Fed Reimb - Other OD TOTAL OO Operating - ST Debt - LT Debt - LT Debt - Existing		- \$	- \$			\$	400,000		- S - S - S - S - S	75,000 400,000 400,000 25,000	Other TOTAL Operating ST Debt LT Debt Existing St Reimb Other TOTAL Operating ST Debt LT Debt Existing St Reimb Other TOTAL	\$ \$ \$ \$ \$ \$ \$ \$ \$ \$ \$ \$ \$ \$ \$ \$ \$ \$ \$	100
Lake Superior Trail Project Design and construs Superior, within Lapatrons at Lake Suy suitable for walking received addition to Interpretive signage available for this public Lake Superior Bathhouse Re-Ro-Re-roof the bathhouse Re-roof the bathhouse Re-roof the bathhouse Re-roof th	to be rented. Project Total act an accessible trail with interpretation around Lake ake Superior St Park. The request most often from perior is for a trail around the Lake. An accessible trail g, biking, rollerblading and jogging would be a well on an already beautiful and heavily used park. We would enhance the trail experience. Grants may be project. Project Total of ouse at Lake Superior. The roof at the bathhouse is past	\$ 50,00 \$ 50,00 \$ \$ 300,00 \$ \$ \$ \$ \$ \$ \$ \$ \$ \$ \$ \$ \$ \$ \$ \$ \$ \$ \$	- Other O TOTAL - Operating - ST Debt O LT Debt - Existing - St Reimb - Fed Reimb - Other O TOTAL O Operating - ST Debt - LT Debt - Existing - St Reimb - St Reimb		- \$	- \$			\$	400,000		- S - S - S - S - S	75,000 400,000 400,000 25,000	Other TOTAL Operating ST Debt LT Debt Existing St Reimb Fed Reimb Other TOTAL Operating ST Debt LT Debt Existing ST Reimb Other TOTAL	\$ \$ \$ \$ \$ \$ \$ \$ \$ \$ \$ \$ \$ \$ \$ \$ \$ \$ \$	100
Lake Superior Trail Project Design and construs Superior, within Lapatrons at Lake Suy suitable for walking received addition to Interpretive signage available for this public Lake Superior Bathhouse Re-Ro-Re-roof the bathhouse Re-roof the bathhouse Re-roof the bathhouse Re-roof th	to be rented. Project Total act an accessible trail with interpretation around Lake ake Superior St Park. The request most often from perior is for a trail around the Lake. An accessible trail g, biking, rollerblading and jogging would be a well on an already beautiful and heavily used park. We would enhance the trail experience. Grants may be project. Project Total of ouse at Lake Superior. The roof at the bathhouse is past	\$ 50,00 \$ 50,00 \$ \$ 300,00 \$ \$ \$ \$ \$ \$ \$ \$ \$ \$ \$ \$ \$ \$ \$ \$ \$ \$ \$	- Other OD TOTAL - Operating - ST Debt OD LT Debt - Existing - St Reimb - Fed Reimb - Other OD TOTAL OO Operating - ST Debt - LT Debt - LT Debt - Existing		- \$	- \$			\$	400,000		- S - S - S - S - S	400,000 400,000 25,000	Other TOTAL Operating ST Debt LT Debt Existing St Reimb Other TOTAL Operating ST Debt LT Debt Existing St Reimb Other TOTAL	\$ \$ \$ \$ \$ \$ \$ \$ \$ \$ \$ \$ \$ \$ \$ \$ \$ \$ \$	1000

			MENDED						2014-2	019 Ado	opted CAP	ITAL PLAN						
	Project Description		2013- 2018	Funding Source	:	2014	2015		2016	2017	1	2018	2019		2014- 2019	Funding Source		increase/ Decrease
rks & Recrea	tion																	
Lake Superi Dam Pavilio																		
Re-roof the I replaced.	Dam Pavilion. It is past it's useful life and needs to be	\$ \$ \$	-	Operating ST Debt LT Debt Existing							\$	20,000		\$ \$ \$ \$		O Operating - ST Debt - LT Debt - Existing	\$ \$ \$	5,0
	Project Total	\$ \$ \$	- - -	St Reimb Fed Reimb Other TOTAL	\$	- \$		- \$	- \$		- \$	20,000 \$		\$ \$ \$		- St Reimb - Fed Reimb - Other	\$ \$ \$	5,
Various Par	ks	•	13,000	_IOTAL	\$	- 3		<u>- \$</u>	- \$		- \$	20,000 \$		<u>-</u> ф	20,00	<u>J</u> IOTAL	<u>.</u>	
within the co	split rail fence at various parks. The existing split rail fence ounty parks is in need of replacement. It is old and rotting and s completely gone due to flooding. This replacement is the for aesthetic reasons as well as safety to park patrons.	\$ \$ \$ \$	- - -	Operating ST Debt LT Debt Existing St Reimb										\$ \$ \$ \$		- Operating - ST Debt - LT Debt - Existing - St Reimb	\$ \$ \$ \$	(35,
	Project Total	\$ \$ \$	-	Fed Reimb Other TOTAL	\$	35,000 35,000 \$		- \$	- \$		- \$	- \$		\$ - \$	35,00	- Fed Reimb Other TOTAL	\$ \$ \$	35,
recreational project, with Project would	ter into county owned portions of the D&H Canal for purposes. Design and Construction would be a multi year the possibility of Grant Funding. d provide additional interpretive elements to the already &H Canal Linear Park and Interpretive Center owned and the County.	\$ \$ \$ \$ \$	1,500,000 - - - -	Existing St Reimb Fed Reimb Other				\$	1,500,000					\$ \$ \$ \$ \$	1,500,000	- Operating - ST Debt - LT Debt - Existing - St Reimb - Fed Reimb - Other	\$ \$ \$ \$ \$	
	Project Total	\$	1,500,000	TOTAL	\$	- \$		- \$	1,500,000 \$		- \$	- \$		- \$	1,500,00	TOTAL	\$	
Restroom C Convert exist Stone Arch F option is cho facilities are	ting vault toilet facilities at Minisink Battleground Park and Bridge Park to flush restrooms. If an environmentaly friendly sen, there may be Grant Funding available. The existing nothing more than concrete pits with seats above them. They	\$ \$ \$	80,000	Operating ST Debt LT Debt Existing					\$	80	0,000			\$ \$ \$ \$	80,00	OperatingST DebtLT DebtExisting	\$ \$ \$	
	a sanitary nightmare and with the conversion to flushable satisfaction would increase as well as a more sanitary Project Total	\$ \$ \$	-	St Reimb Fed Reimb Other TOTAL	\$	- \$		- \$	- \$	80	0,000 \$	- \$		\$ \$ \$		- St Reimb - Fed Reimb - Other - TOTAL	\$ \$ \$	
DPW - PAR	KS - BUILDINGS/INFRASTRUCTURE ROLLUP			-	<u>.</u>	·		'						,		_		
		\$ \$ \$ \$ \$	2,095,000	Operating ST Debt LT Debt Existing St Reimb Fed Reimb	\$ \$ \$ \$ \$	- \$ - \$ 215,000 \$ - \$ - \$	100,00	00 \$ - \$ - \$ - \$ - \$ - \$	- \$ - \$ 1,500,000 \$ - \$ - \$	80	- \$ - \$ 0,000 \$ - \$ - \$	20,000 \$ - \$ 400,000 \$ - \$ - \$ - \$		- \$ - \$ - \$ - \$	2,195,00	O Operating ST Debt LT Debt Existing St Reimb	\$ \$ \$ \$ \$	100,
	Project Total	\$		Other	\$	35,000 \$ 250,000 \$	100,00	- \$	- \$ 1,500,000 \$		- \$ 0,000 \$	- \$ 420,000 \$		- \$ - \$	35,00	Other TOTAL	\$	35 135

		AM	ENDED CAPITAI						2	014-20	019 Adopted CA	PITAL PLA	N					
Project	Project	2	013- Fundi	ng							-				2014-	Funding	I	ncrease/
Number	Description	2	2018 Source	e	2014		2015		2016		2017	2018		2019	2019	Source	(I	Decrease)
Departmen	nt of Public Works - Flood Remediation																	
	Flood Remediation & Stream Maintenance																	
	The goal of the program is to implement a proactive inter-municipal	\$ 1	1,200,000 Operatin	g	\$ 100	,000 \$	200,0	00 \$	200,000) \$	200,000 \$	200,000	0 \$	200,000 \$	1,100,000	0 Operating	\$	(100,000)
	flood mitigation and farmland protection program. This program is	\$	- ST Debt											\$		- ST Debt	\$	-
	critical because many properties in northern, central, and western	\$	- LT Debt											\$		 LT Debt 	\$	-
	portions of the County are currently vulnerable to significant damages	\$	- Existing											\$		 Existing 	\$	-
	from flood related events. This program would help prevent future flood	\$	- St Reimb											\$		 St Reimb 	\$	-
	related events through processes such as stream remediation and over flow channels.	\$	- Fed Reir	nb										\$		 Fed Reimb 	\$	-
		\$	- Other	_										\$		- Other	\$	
	Project Total	\$ 1	1,200,000 TOTAL	_	\$ 100	,000 \$	200,0	00 \$	200,000) \$	200,000 \$	200,000	0 \$	200,000 \$	1,100,000	O_TOTAL	\$	(100,000)
	FLOOD REMEDIATION & STREAM MAINTENANCE - ROLLUP	¢ 1	1,200,000 Operatin		\$ 100	,000 \$	\$ 200,0	n ¢	200,000) ¢	200,000 \$	200,000	0 \$	200,000 \$	1 100 000	0 Operating	¢	(100,000)
	FLOOD REVIEDIATION & STREAM MAINTENANCE - ROLLOF	4	- ST Debt		\$ 100	,000 a		. s	,	- \$	- \$		- \$	- \$		- ST Debt	φ.	(100,000)
		Φ.	- LT Debt		\$ \$	- 9		- s		- s - \$	- s		- s	- \$		- LT Debt	9	-
		φ φ	- Existing		\$	- 9		- s		- \$ - \$	- \$ - \$		- \$ - \$	- \$		- Existing	¢.	-
		\$	- St Reim		\$ \$	- 9		- s		- s - \$	- s		- s	- \$		- St Reimb	\$	-
		\$	- St Kenni		φ \$	- 4		- s		- \$ - \$	- s		- \$ - \$	- \$		- Fed Reimb	\$	-
		\$	- Other	110	\$	- 4		- s		- s - \$	- \$ - \$		- \$ - \$	- \$		- Other	\$	-
	Project Total	\$ 1	1,200,000 TOTAL	_	\$ 100	,000 \$	200,0	Ψ	200,000		200,000 \$	200,000	Ψ	200,000 \$		TOTAL	\$	(100,000)

		AMENDEI	O CAPITAL				2014-20	019 Adopted	I CAPITAL PI	.AN				
roject umber	Project Description	2013- 2018	Funding Source	2014	2015	20)16	2017	2018	2019	2014- 2019	Funding Source		ncrease/ Decrease
911	Description	2010	Source	2011	2010			2017	2010	2012	2013	Source		, cereuse
uipmen	nt													
1														
	E911 Phone Equipment													
	Replacement of the primary E911 phone system at the 911 Center as well	¢ 450,000	Operating									Operating	\$	(450.0
	as replacement of backup phone system. Verizon will not certify or maintain any 911 system hardware or software that is over 5 year old.	\$ 450,000	ST Debt LT Debt									ST Debt LT Debt	\$ \$	(450,0
	Depending on the NYS budget, there may be some allocation from the		Existing									Existing	\$	
	wireless 911 surcharge monies to offset the County Share. Cost includes the addition of three new seats/positions at the 911 Center.		St Reimb Fed Reimb									St Reimb Fed Reimb	\$ \$	
			Other									Other	\$	
	Project Total	\$ 450,000	TOTAL	\$ -	\$ -	. \$	- \$	-	\$ -	\$ -	\$	- TOTAL	\$	(450,0
	E-911 - EQUIPMENT ROLLUP													
		\$ -	Operating	\$ -	\$ -	- \$	- \$	-	\$ -	\$ -	s -	Operating	\$	
		\$ 450,000		\$ -		. \$	- \$					ST Debt	\$	(450,
		\$ -	LT Debt	\$ -	\$ -	\$	- \$			\$ -		LT Debt	\$	
		\$ - \$ -	Existing St Reimb	\$ - \$ -		· \$ · \$	- \$ - \$	- -		\$ - \$ -		Existing St Reimb	\$ \$	
		\$ -	Fed Reimb	\$ -		. \$	- \$		\$ -	\$ -	\$ -	Fed Reimb	\$	
	Project Total	\$ - \$ 450,000	Other TOTAL	\$ - \$ -	\$ - \$ -	· \$	- \$ - \$	<u>-</u>		\$ - \$ -		Other TOTAL	\$	(450,
ildinas/	/Infrastructure	, ,,,,,,,,			- 7		<u>_</u>		_T	T	'			(100)
inunigs/														
	Radio Infrastructure Upgrade of the County's Emergency Radio Communication System to improve													
	infrastructure, coverage, function and interoperability among emergency services		Operating			\$ 10	00,000 \$	300,000	\$ 300,000			Operating	\$	1,000
		¢ 7.426.210	ST Debt	¢ 8 071 220	¢ 1.052.740		00,000 \$	300,000	\$ 300,000		\$ -	ST Debt	\$	ŕ
	infrastructure, coverage, function and interoperability among emergency services providers of Sullivan County. This would include improvements to our tower infrastructure, radio shelters, security, microwave links, additional frequencies, end user equipment, and radio transmitters that meet current industry standards. All possible	\$ 7,426,319	ST Debt	\$ 8,071,220	\$ 1,052,740		00,000 \$	300,000	\$ 300,000	,	\$ -			ŕ
	infrastructure, coverage, function and interoperability among emergency services providers of Sullivan County. This would include improvements to our tower infrastructure, radio shelters, security, microwave links, additional frequencies, end user equipment, and radio transmitters that meet current industry standards. All possible partnerships with inter-county, state, federal and private agencies are being explored to minimize cost and share resources. Grant funding through Homeland Security and other	\$ 7,426,319	ST Debt LT Debt Existing St Reimb	\$ 8,071,220 \$ 1,200,000	\$ 1,052,740		00,000 \$	300,000	\$ 300,000		\$ - \$ 9,123,960 \$ - \$ 1,200,000	ST Debt O LT Debt Existing O St Reimb	\$ \$ \$	1,697
	infrastructure, coverage, function and interoperability among emergency services providers of Sullivan County. This would include improvements to our tower infrastructure, radio shelters, security, microwave links, additional frequencies, end user equipment, and radio transmitters that meet current industry standards. All possible partnerships with inter-county, state, federal and private agencies are being explored to	\$ 7,426,319	ST Debt LT Debt Existing St Reimb Fed Reimb	\$ 1,200,000	\$ 1,052,740		00,000 \$	300,000	\$ 300,000	,	\$ - \$ 9,123,960 \$ - \$ 1,200,000 \$ -	ST Debt Debt Existing St Reimb Fed Reimb	\$ \$ \$ \$	1,697 1,200
	infrastructure, coverage, function and interoperability among emergency services providers of Sullivan County. This would include improvements to our tower infrastructure, radio shelters, security, microwave links, additional frequencies, end user equipment, and radio transmitters that meet current industry standards. All possible partnerships with inter-county, state, federal and private agencies are being explored to minimize cost and share resources. Grant funding through Homeland Security and other sources will continue to be explored and final County share would be minimized in so far as possible.		ST Debt LT Debt Existing St Reimb	\$ 1,200,000 \$ 180,000	\$ 1,052,740 \$ 1,052,740		00,000 \$				\$ - \$ 9,123,960 \$ - \$ 1,200,000	ST Debt LT Debt Existing St Reimb Fed Reimb Other	\$ \$ \$	1,697 1,200
	infrastructure, coverage, function and interoperability among emergency services providers of Sullivan County. This would include improvements to our tower infrastructure, radio shelters, security, microwave links, additional frequencies, end user equipment, and radio transmitters that meet current industry standards. All possible partnerships with inter-county, state, federal and private agencies are being explored to minimize cost and share resources. Grant funding through Homeland Security and other sources will continue to be explored and final County share would be minimized in so far as possible.		ST Debt LT Debt Existing St Reimb Fed Reimb Other	\$ 1,200,000 \$ 180,000							\$ 9,123,960 \$ - \$ 1,200,000 \$ - \$ 180,000	ST Debt LT Debt Existing St Reimb Fed Reimb Other	\$ \$ \$ \$	1,697 1,200
	infrastructure, coverage, function and interoperability among emergency services providers of Sullivan County. This would include improvements to our tower infrastructure, radio shelters, security, microwave links, additional frequencies, end user equipment, and radio transmitters that meet current industry standards. All possible partnerships with inter-county, state, federal and private agencies are being explored to minimize cost and share resources. Grant funding through Homeland Security and other sources will continue to be explored and final County share would be minimized in so far as possible.		ST Debt LT Debt Existing St Reimb Fed Reimb Other	\$ 1,200,000 \$ 180,000							\$ 9,123,960 \$ - \$ 1,200,000 \$ - \$ 180,000	ST Debt LT Debt Existing St Reimb Fed Reimb Other	\$ \$ \$ \$	1,697 1,200 180
	infrastructure, coverage, function and interoperability among emergency services providers of Sullivan County. This would include improvements to our tower infrastructure, radio shelters, security, microwave links, additional frequencies, end user equipment, and radio transmitters that meet current industry standards. All possible partnerships with inter-county, state, federal and private agencies are being explored to minimize cost and share resources. Grant funding through Homeland Security and other sources will continue to be explored and final County share would be minimized in so far as possible. Project Total		ST Debt LT Debt Existing St Reimb Fed Reimb Other TOTAL Operating	\$ 1,200,000 \$ 180,000 \$ 9,451,220	\$ 1,052,740 \$ -	\$ 10	00,000 \$	300,000	\$ 300,000 \$ 300,000	\$ 300,000	\$ - \$ 9,123,960 \$ - \$ 1,200,000 \$ - \$ 180,000 \$ 11,503,960	ST Debt LT Debt Existing St Reimb Fed Reimb Other TOTAL	\$ \$ \$ \$ \$	1,697 1,200 180 4,077
	infrastructure, coverage, function and interoperability among emergency services providers of Sullivan County. This would include improvements to our tower infrastructure, radio shelters, security, microwave links, additional frequencies, end user equipment, and radio transmitters that meet current industry standards. All possible partnerships with inter-county, state, federal and private agencies are being explored to minimize cost and share resources. Grant funding through Homeland Security and other sources will continue to be explored and final County share would be minimized in so far as possible. Project Total	\$ 7,426,319 \$ - \$ -	ST Debt LT Debt Existing St Reimb Fed Reimb Other TOTAL Operating ST Debt	\$ 1,200,000 \$ 180,000 \$ 9,451,220 \$ - \$ -	\$ 1,052,740 \$ - \$ -) \$ 10 - \$ 10	00,000 \$	300,000	\$ 300,000 \$ 300,000 \$ -	\$ 300,000 \$ 300,000 \$ -	\$ - \$ 9,123,960 \$ - \$ 1,200,000 \$ - \$ 180,000 \$ 11,503,960 \$ 1,000,000 \$ -	ST Debt LT Debt Existing St Reimb Fed Reimb Other TOTAL O Operating ST Debt	\$ \$ \$ \$ \$	1,697 1,200 180 4,077
	infrastructure, coverage, function and interoperability among emergency services providers of Sullivan County. This would include improvements to our tower infrastructure, radio shelters, security, microwave links, additional frequencies, end user equipment, and radio transmitters that meet current industry standards. All possible partnerships with inter-county, state, federal and private agencies are being explored to minimize cost and share resources. Grant funding through Homeland Security and other sources will continue to be explored and final County share would be minimized in so far as possible. Project Total	\$ 7,426,319 \$ - \$ -	ST Debt LT Debt Existing St Reimb Fed Reimb Other TOTAL Operating	\$ 1,200,000 \$ 180,000 \$ 9,451,220 \$ - \$ -	\$ 1,052,740 \$ - \$ - \$ 1,052,740) \$ 10 - \$ 10	00,000 \$	300,000	\$ 300,000 \$ 300,000 \$ - \$ -	\$ 300,000 \$ 300,000 \$ -	\$ - \$ 9,123,960 \$ - \$ 1,200,000 \$ - \$ 180,000 \$ 11,503,960 \$ 1,000,000 \$ - \$ 9,123,960	ST Debt LT Debt Existing St Reimb Fed Reimb Other TOTAL	\$ \$ \$ \$ \$	1,697
	infrastructure, coverage, function and interoperability among emergency services providers of Sullivan County. This would include improvements to our tower infrastructure, radio shelters, security, microwave links, additional frequencies, end user equipment, and radio transmitters that meet current industry standards. All possible partnerships with inter-county, state, federal and private agencies are being explored to minimize cost and share resources. Grant funding through Homeland Security and other sources will continue to be explored and final County share would be minimized in so far as possible. Project Total	\$ 7,426,319 \$ - \$ -	ST Debt LT Debt Existing St Reimb Fed Reimb Other TOTAL Operating ST Debt LT Debt Existing St Debt St Reimb	\$ 1,200,000 \$ 180,000 \$ 9,451,220 \$ - \$ 8,071,220 \$ - \$ 1,200,000	\$ 1,052,740 \$ - \$ 1,052,740 \$ - \$ 1,052,740	- \$ 10 - \$ 10 - \$ 5 - \$ - \$	00,000 \$ 00,000 \$ - \$ - \$ - \$ - \$ - \$	300,000	\$ 300,000 \$ 300,000 \$ - \$ - \$ - \$ -	\$ 300,000 \$ 300,000 \$ - \$ - \$ - \$ -	\$ - \$ 9,123,960 \$ - \$ 1,200,000 \$ 180,000 \$ 11,503,960 \$ - \$ 9,123,960 \$ - \$ 1,200,000	ST Debt LT Debt Existing St Reimb Other TOTAL O Operating ST Debt LT Debt Existing ST Debt Existing ST Reimb	\$ \$ \$ \$ \$ \$ \$ \$ \$ \$ \$ \$ \$ \$ \$ \$ \$ \$ \$	1,697 1,200 180 4,077
	infrastructure, coverage, function and interoperability among emergency services providers of Sullivan County. This would include improvements to our tower infrastructure, radio shelters, security, microwave links, additional frequencies, end user equipment, and radio transmitters that meet current industry standards. All possible partnerships with inter-county, state, federal and private agencies are being explored to minimize cost and share resources. Grant funding through Homeland Security and other sources will continue to be explored and final County share would be minimized in so far as possible. Project Total	\$ 7,426,319 \$ - \$ -	ST Debt LT Debt Existing St Reimb Fed Reimb Other TOTAL Operating ST Debt LT Debt Existing	\$ 1,200,000 \$ 180,000 \$ 9,451,220 \$ - \$ 8,071,220 \$ -	\$ 1,052,740 \$ - \$ 1,052,740 \$ - \$ - \$ - \$ -	S 10 S 10 S 5	00,000 \$ 00,000 \$ - \$ - \$ - \$	300,000	\$ 300,000 \$ 300,000 \$ - \$ - \$ - \$ - \$ -	\$ 300,000 \$ 300,000 \$ - \$ - \$ - \$ -	\$ - \$ 9,123,960 \$ - \$ 1,200,000 \$ 180,000 \$ 11,503,960 \$ 1,000,000 \$ - \$ 9,123,960 \$ - \$ 1,200,000 \$ -	ST Debt LT Debt Existing St Reimb Fed Reimb O Other TOTAL O Operating ST Debt LT Debt Existing ST Debt ST Debt Existing ST Reimb Fed Reimb	\$ \$ \$ \$ \$ \$ \$	1,697 1,200 180 4,077 1,000 1,697

		AM	MENDED CA	APITAL				2	2014-2019	Adopted C	CAPITAL	PLAN			
Project Number	· · · · · · · · · · · · · · · · · · ·	2	2013-	Funding Source	2014	20	015	2016		017	2018	2019	2014- 2019		crease/ ecrease
Board of	· · · · · ·		2010	Bource	2011		010	2010		,	2010	2023	2013	Source	 , cr cuse
Equipme	nt														
• •	Privacy Curtains														
	Privacy Booths Replacement (20)	\$	4,225 O _J	perating									\$	- Operating	\$ (4,225)
	Needed to replace broken equipment			Γ Debt										ST Debt	\$ -
	N. W. S. M. I. (5 MILLING)			T Debt										LT Debt	\$ -
	New Voting Machines (5 with ballot box, 4 without ballot box)Spare machines in case of mahine malfunction during an Election.			xisting										Existing	\$ -
	Also, if needed for school and/or village elections as dictated by pending	_		Reimb									_	St Reimb	\$ -
	New York State Mandate.	\$	80,275 Fe										\$	- Fed Reimb	\$ (80,275)
	Project Total	\$	84,500 TO	ther OTAL	\$	- \$	-	\$	- \$	- \$	_	\$	- \$	Other TOTAL	\$ (84,500)
		7		~		T		T					-		 (0.1,000)
	BOARD OF ELECTIONS - EQUIPMENT ROLLUP														
		\$	- O ₁	perating	\$	- \$	_	\$	- \$	- \$	-	\$	- \$	- Operating	\$ _
		\$	- S7	Γ Debt	\$	- \$	-	\$	- \$	- \$	-	\$	- \$	- ST Debt	\$ -
		\$	- L7	T Debt	\$	- \$	-	\$	- \$	- \$	-	\$	- \$	- LT Debt	\$ -
		\$	- Ex	xisting	\$	- \$	-	\$	- \$	- \$	-	\$	- \$	- Existing	\$ -
		\$		Reimb	\$	- \$	-		- \$	- \$		\$	- \$	- St Reimb	\$ -
		\$		ed Reimb	\$	- \$		\$	- \$	- \$		\$	- \$	 Fed Reimb 	\$ -
		\$	O		\$	- \$		\$	- \$	- \$		\$	- \$	- Other	\$
	Project Total	\$	- T(OTAL	\$	- \$	-	\$	- \$	- \$	-	\$	- \$	- TOTAL	\$ _

		AM	ENDED CAPITAL					2014	-201	9 Adopted C	APITAL I	PLAN	N					
Project Number			013- Funding 2018 Source		2014	2	2015	2016		2017	2018		2019	2014 201		Funding Source		ncrease/ Decrease
Emergen	cy Management																	
Buildings	s																	
	Fire Training Center Various Work Install flood lights on poles in outdoor training areas, including entrance roadway. Purhcase outdoor restroom/shower unit for use by students for clean-up after live burn exercises. Changed requested 2014 from 220,000 LT debt to \$77,000 of existing funds. Project Total	\$ \$ \$ \$	250,000 Operating - ST Debt 400,000 LT Debt - Existing - St Reimb - Fed Reimb - Other 650,000 TOTAL	\$	77,000	\$	50,000 \$	50,000	\$	50,000 \$	50,000		50,000	\$ \$ \$ 7' \$ \$	- 7,000 - -	Operating ST Debt LT Debt Existing St Reimb Fed Reimb Other	\$ \$ \$ \$ \$	(400,000) 77,000 - - - (323,000)
	PUBLIC SAFETY - BUILDINGS ROLLUP																	
		\$	250,000 Operating - ST Debt 400,000 LT Debt - Existing - St Reimb - Fed Reimb - Other	\$ \$ \$ \$ \$	77,000	\$ \$ \$	50,000 \$ - \$ - \$ - \$ - \$ - \$ - \$		\$ \$ \$ \$	50,000 \$ - \$ - \$ - \$ - \$ - \$ - \$ - \$	- - -	\$ \$ \$ \$ \$	50,000	\$ \$ \$ 7' \$	- 7,000 - -	Operating ST Debt LT Debt Existing St Reimb Fed Reimb Other	\$ \$ \$ \$ \$	(400,000) 77,000
	Project Total	\$	650,000 TOTAL	\$	77,000	\$	50,000 \$	50,000	\$	50,000 \$	50,000	-	50,000	т		TOTAL	\$	(323,000)

		AN	MENDED	CAPITAL					2014-201	9 Adopte	d CAPITAL	PLAN					
Project	Project		2013-	Funding		•	-01-	•	_		•040	****		2014-	Funding		ncrease/
Number	r		2018	Source		2014	2015	201	6	2017	2018	2019		2019	Source	I	Decrease
Managem	nent Information Systems																
Equipmer	nt																
	MIS																
	2014 - Core and Edge Switch Replacements	\$	-	Operating									\$	_	Operating	\$	-
	\$800,000 one-time project costs to be financed over 5 years.	\$	800,000	ST Debt									\$	-	ST Debt	\$	(800,000)
		\$	-	LT Debt									\$	-	LT Debt	\$	-
	No operating budget increase is expected as a reallocation of existing	\$	-	Existing									\$	-	Existing	\$	-
	appropriations.	\$	-	St Reimb									\$	-	St Reimb	\$	-
		\$	-	Fed Reimb									\$	-	Fed Reimb	\$	-
	Project Total	\$	- 200 000	Other	\$		¢	- \$	- \$		\$ -	\$	- \$	800,000		\$	800,000
	Project Iotal	\$	800,000	TOTAL	2	800,000	\$	- 3	- Þ	-	\$ -	\$	- \$	800,000	_ IOIAL	<u> </u>	
	MIS - EQUIPMENT ROLLUP																
		\$	-	Operating	\$	-	\$	- \$	- \$	_	\$ -	\$	- \$	_	Operating	\$	-
		\$	800,000	ST Debt	\$	-	\$	- \$	- \$	-	\$ -	\$	- \$	-	ST Debt	\$	(800,000)
		\$	-	LT Debt	\$	-		- \$	- \$		\$ -	-	- \$	-	LT Debt	\$	-
		\$	-	Existing	\$	-		- \$	- \$		\$ -	-	- \$	-	Existing	\$	-
		\$	-	St Reimb	\$	-		- \$	- \$		\$ -	-	- \$	-	St Reimb	\$	-
		\$	-	Fed Reimb	\$	-	-	- \$	- \$		\$ -	-	- \$	-	Fed Reimb	\$	-
	D: 4 T-4-1	\$		Other	\$			- \$ - \$	- \$		\$ -		- \$	800,000		\$	800,000
	Project Total	\$	800,000	TOTAL	\$	800,000	3	- 3	- \$		\$ -	\$	- \$	800,000	TOTAL	<u> </u>	

		AMEND	ED CAPITAL	1			2014-2019 Ado	pted CAPITAL	PLAN				
Project	Project	2013-	Funding							2014-	Funding		Increase/
Number	Description	2018	Source	2014	2015	2016	2017	2018	2019	2019	Source		Decrease
Planning													
Infrastruc													
	Scenic Byway Visitors Center												
	The Scenic Byway Visitors Center will be a 3100 sqft building												
	engineered as a high performance green technology building. The	\$	 Operating 							\$	 Operating 	\$	-
	facility will play a critical role in promoting tourist designation activity	\$	- ST Debt							\$	- ST Debt	\$	-
	along the Upper Delaware Scenic Byway and Western Sullivan County.	\$	- LT Debt							\$	- LT Debt	\$	-
	It will also be used as a showcase for historical and educational functions	\$	- Existing							\$	- Existing	\$	_
	of the Upper Delaware Region. \$150,000 in other funds is not a cash	, -	00 St Reimb							\$	- St Reimb	\$	(250,000)
	match, it is provided by the property value of Fort Delaware. Recommend 0 for 2014.		00 Fed Reimb							\$	 Fed Reimb 	\$	(516,000)
			00 Other	<u> </u>						\$	- Other	\$	(175,000)
	Project Total	\$ 941,0	00 TOTAL	\$	- \$	- \$	- \$	- \$ -	\$ -	. \$	- TOTAL	\$	(941,000)
	DI ANNING INEDAGEDICATION DOLLAR												
	PLANNING - INFRASTRUCTURE ROLLUP												
		¢ 150.0	00 Operating	\$	- \$	- \$	- \$	- \$ -	\$ -	· \$	- Operating	\$	(150,000)
		\$ 150,0	- ST Debt	1	- \$ - \$	- \$ - \$	- \$ - \$			· \$ · \$	- ST Debt	\$ \$	(130,000)
		Φ	- LT Debt		- \$ - \$	- \$ - \$	- \$ - \$			· \$ · \$	- LT Debt	Φ	-
		Φ	- Existing	7	- \$ - \$	- \$ - \$	- \$ - \$			· \$ · \$	- Existing	Φ	-
		Φ \$ 250.0	00 St Reimb	T	- \$ - \$	- \$ - \$	- \$ - \$			· \$ · \$	- Existing - St Reimb	Φ	(250,000)
			00 St Keililb 00 Fed Reimb		- \$ - \$	- \$ - \$	- \$ - \$			· \$ · \$	- Fed Reimb	Φ	(516,000)
			00 Other	T	- \$ - \$	- \$ - \$	- \$ - \$			· \$ · \$	- Other	Φ	(175,000)
	Project Total		00 TOTAL		- \$ - \$	- \$ - \$	- \$ - \$			· \$	- TOTAL	\$	(1,091,000)
	110ject 10tai	φ 1,091,0	OUTAL	Ψ	- ψ	- ψ	- ψ	- ψ	Ψ	. φ	- IOIAL	φ	(1,091,000)

		AMENDI	ED CAPITAL				2014	l-2019 Adopted C	APITAL PLA	Ν				
Project	Project	2013-	Funding	1	2014	2015	2016	2015	2010		2010	2014-	Funding	Increase/
Number Public Hor	Description alth Nursing	2018	Source	-	2014	2015	2016	2017	2018		2019	2019	Source	Decrease
Equipmen														
	Public Health Nursing Storage Equipment													
	One 8 ft X 20 ft (min. size) metal storage container needed to store prog. materials	\$ - \$ -	ST Debt		\$	7,197					\$ \$	-	Operating ST Debt	\$ 7,197 \$ -
	'6 steel shelf units plus 1 starter unit and 2 add-on units (for storage container)	\$ - \$ 11,20 \$ -	LT Debt Existing 00 St Reimb Fed Reimb Other		\$	4,048					\$ \$ \$ \$	- - 4,04: -	LT Debt Existing St Reimb Fed Reimb Other	\$ - \$ - \$ (7,152) \$ - \$ -
	Project Total	\$ 11,20	TOTAL	\$	- \$	11,245.00 \$	-	\$ -	\$	- \$	- \$		TOTAL	\$ 45
	PUBLIC HEALTH - EQUIPMENT ROLLUP													
	Project Total	\$ - \$ -	Operating ST Debt LT Debt Existing O St Reimb Fed Reimb Other OTOTAL	\$ \$ \$ \$ \$	- \$ - \$ - \$ - \$ - \$ - \$ - \$ - \$ - \$ - \$	7,197 \$ - \$ - \$ - \$ 4,048 \$ - \$ - \$ 11,245 \$	-	\$ - \$ - \$ - \$ - \$ -	\$ \$ \$ \$ \$ \$	- \$ - \$ - \$ - \$ - \$ - \$	- \$ - \$ - \$ - \$ - \$ - \$	- - 4,048 - -	7 Operating ST Debt LT Debt Existing 3 St Reimb Fed Reimb Other TOTAL	\$ 7,197 \$ - \$ - \$ (7,152) \$ - \$ 45
Vehicles														
	Public Health Nursing Cars 2014 - 3 Ford Focus (Replacements) \$17,925 each, Recommend 0 2015 - 6 Ford Focus (Replacements) \$18,820 each	\$ -	47 Operating ST Debt		\$	112,920 \$	111,446	\$ 109,560	\$ 122	2,952 \$	137,340 \$	594,218 -	3 Operating ST Debt	\$ (40,729) \$ -
	2016 - 6 Ford Focus (Replacements) \$19,760 each 2017 - 6 Ford Focus (Replacements) \$20,750 each 2018 - 6 Ford Focus (Replacements) \$21,800 each 2019 - 6 Ford Focus (Replacements) \$22,890 each	\$ - \$ 46,33 \$ - \$ -	LT Debt Existing 23 St Reimb Fed Reimb Other			\$	7,114	\$ 14,940	\$ 7	',848	\$ \$ \$ \$	- 29,902 - -	LT Debt Existing 2 St Reimb Fed Reimb Other	\$ - \$ - \$ (16,421) \$ - \$ -
	Project Total	\$ 681,2	TOTAL	\$	- \$	112,920.00 \$	118,560.00	\$ 124,500.00	\$ 130,80	0.00 \$	137,340.00 \$	624,120	TOTAL	\$ (57,150)
	PUBLIC HEALTH - VEHICLE ROLLUP													
		\$ - \$ - \$ -	17 Operating ST Debt LT Debt Existing 23 St Reimb Fed Reimb Other	\$ \$ \$ \$ \$	- \$ - \$ - \$ - \$ - \$	112,920 \$ - \$ - \$ - \$ - \$ - \$ - \$ - \$	111,446 - - - 7,114 -	\$ - \$ - \$ 5 \$ 14,940 \$ -	\$ \$ \$	2,952 \$ - \$ - \$ - \$ 7,848 \$ - \$ - \$	137,340 \$ - \$ - \$ - \$ - \$ - \$ - \$ - \$	- - -	S Operating ST Debt LT Debt Existing St Reimb Fed Reimb Other	\$ (40,729) \$ - \$ - \$ - \$ (16,421) \$ - \$ -
	Project Total	\$ 681,2	70 TOTAL	\$	- \$	112,920 \$		\$ 124,500		,800 \$	137,340 \$	624,120	TOTAL	\$ (57,150)

		AMENDEI	O CAPITAL				2014-2019 Add	opted CAPITAL PLAN					
Project	Project	2013-	Funding							2014-	Funding		ncrease/
Number	Description	2018	Source	2014	2015	2016	2017	7 2018	2019	2019	Source	I	Decrease
Sullivan C	County Community College												
Buildings													
	CAST Building/Infrastructure												
	C.15.1 Sullang Initiative account												
	Construct a new 62,000 sqft building with a design that teaches	\$	- Operating							\$	- Operating	\$	-
	occupants about sustainability using various concepts such as Building		- ST Debt								- ST Debt	\$	-
	materials w/ recycled content, 50% of construction waste recycled,) LT Debt					\$ 10,000,000			0 LT Debt	\$	2,500,000
	maximize natural daylighting of interiors, use of renewable/green energy sources such as geothermal and wind power, etc. This project was		- Existing								- Existing	\$	-
	approved by NYS when it adopted the 08-09 operating budget.) St Reimb					\$ 10,000,000			0 St Reimb	\$ \$	2,500,000
	approved by 1415 when it adopted the 60 05 operating studget.		- Fed Reimb - Other								Fed ReimbOther	\$	-
	Project Total	\$ 15,000,000	_	\$	- \$	- \$	- \$	- \$ 20,000,000 \$		- \$ 20,000,00	_	\$	5,000,000
	110feet 10til	Ψ 13,000,000	<u></u>	Ψ	Ψ	Ψ	Ψ	Ψ 20,000,000 Ψ		Ψ 20,000,00	<u> </u>	Ψ	3,000,000
	GREEN TECH PARK												
	The Green Tech Park will be approx a 33 acre commerce park that will		- Operating								- Operating	\$	-
	accomodate green and alt energy businesses and suppliers. SC will		- ST Debt								- ST Debt	\$	-
	create a development ready site for green and alternative energy businesses to capitalize on the new green energy market niche that can		- LT Debt								- LT Debt	\$	-
	enhance economic development and advance higher education as a		- Existing								- Existing	\$ \$	-
	significant multiplier for Sullivan County and teh regional economy.		St Reimb Fed Reimb								St ReimbFed Reimb	\$ \$	(1,519,195)
			- Other								- Other	\$	(1,319,193)
	Project Total		TOTAL	\$	- \$	- \$	- \$	- \$ - \$			- TOTAL	\$	(1,519,195)
		+ -,,,,,,,,			-	тт	-					-	(1,017,170)
	SCCC - BUILDINGS ROLLUP												
			OperatingST Debt	\$	- \$	- \$ - \$	- \$	- \$ - \$ - \$ - \$			- Operating	\$	-
				\$ \$	- \$ - \$	- \$ - \$	- \$ - \$				- ST Debt	\$	2 262 527
			B LT Debt - Existing	\$ \$	- \$ - \$	- \$ - \$	- \$ - \$	- \$ 10,000,000 \$ - \$ - \$		- \$ 10,000,00 - \$	- Existing	\$ \$	2,263,537
			St Reimb	\$	- \$ - \$	- \$ - \$	- \$ - \$	- \$ 10,000,000 \$		- \$ 10,000,00		\$	2,500,000
			Fed Reimb	\$	- \$	- \$	- \$	- \$ 10,000,000 \$			- Fed Reimb	\$	(2,465,047)
		\$	- Other	\$	- \$	- \$	- \$	- \$ - \$			- Other	\$	-
	Project Total	\$ 17,701,510	TOTAL	\$	- \$	- \$	- \$	- \$ 20,000,000 \$		- \$ 20,000,00	0 TOTAL	\$	2,298,490

		AM	ENDED CAPITAL					2014-20	19 Adopted CAPI	TAL PLAN				
Project	Project		013- Funding		****	-04-					****	2014- Funding		Increase/
Number Sheriff	Description	2	018 Source		2014	2015		2016	2017	2018	2019	2019 Source	I	Decrease
Equipmen	1													
equipinen	Sheriff Homeland Security Equipment Various equipment and/or vehicle purchases funded through Federal Homeland Security Grants. The Sheriff's Office receives grant funding annually from the Office of Homeland Security. Each grant spans multiple years. To date, these funds have been budgeted and spent on equipment items based upon the needs of the Sheriff's Office. Project Total SHERIFF - EQUIPMENT ROLLUP	\$	- Operating - ST Debt - LT Debt - Existing - St Reimb 145,000 Fed Reimb - Other 145,000 TOTAL - Operating - ST Debt - LT Debt	\$ \$ \$ \$	175,000 \$ 175,000 \$ - \$ - \$ - \$ - \$		- \$ - \$ - \$ - \$	- \$ - \$ - \$ - \$	- \$ - \$ - \$ - \$	- \$ - \$ - \$ - \$	- S - S - S	- Operating - ST Debt - LT Debt - Existing - St Reimb 175,000 Fed Reimb - Other 175,000 TOTAL - Operating - ST Debt - LT Debt	\$ \$ \$ \$ \$ \$ \$ \$ \$ \$ \$ \$ \$ \$ \$	30,000
	Project Total	\$	- Existing - St Reimb 145,000 Fed Reimb - Other 145,000 TOTAL	\$ \$ \$ \$	- \$ - \$ 175,000 \$ - \$ 175,000 \$		- \$ - \$ - \$ - \$	- \$ - \$ - \$ - \$	- \$ - \$ - \$ - \$	- \$ - \$ - \$ - \$	- \$ - \$ - \$ - \$	- Existing - St Reimb 175,000 Fed Reimb - Other 175,000 TOTAL	\$ \$ \$ \$	30,000
Vehicles	Sheriff: Patrol Police Cars 2014 - 7 Police Cars (Replacement) \$28K each Recommending 4 2015 - 6 Police Cars (Replacement) \$28K each 2016 - 12 Police Cars (Replacement) \$28K each 2017 - 6 Police Cars (Replacement) \$28K each, 2018 - 14 Police Cars (Replacement) \$28K each, 2019 - 5 Police Cars (Replacement) \$28K each	\$ \$ \$ \$	825,000 Operating - ST Debt - LT Debt - Existing - St Reimb - Fed Reimb - Other 825,000 TOTAL	\$	112,000 \$	168,00		336,000 \$	168,000 \$	392,000 \$ 392,000 \$	140,000 \$ \$ \$ \$ \$ \$ \$ \$ \$ \$ \$ \$ \$ \$ \$ \$ \$ \$	1,316,000 Operating - ST Debt - LT Debt - Existing - St Reimb - Fed Reimb - Other 1,316,000 TOTAL	\$ \$ \$ \$ \$ \$ \$ \$ \$ \$ \$	491,000
	SHERIFF - VEHICLE ROLLUP Project Total	\$ \$ \$ \$	825,000 Operating - ST Debt - LT Debt - Existing - St Reimb - Fed Reimb - Other 825,000 TOTAL	\$ \$ \$ \$ \$	112,000 \$ - \$ - \$ - \$ - \$ - \$ 112,000 \$	168,00	- \$ - \$ - \$ - \$ - \$	336,000 \$ - \$ - \$ - \$ - \$ - \$ - \$ - \$ 336,000 \$	168,000 \$ - \$ - \$ - \$ - \$ - \$ - \$ - \$	392,000 \$ - \$ - \$ - \$ - \$ - \$ 392,000 \$	140,000 \$ - \$ - \$ - \$ - \$ - \$ 140,000 \$	1,316,000 Operating - ST Debt - LT Debt - Existing - St Reimb - Fed Reimb - Other	\$ \$ \$ \$ \$ \$ \$ \$ \$ \$ \$ \$	491,000 - - - - - - 491,000

			DED CAPITAL				2014-201	9 Adopted CA	PITAL PLAN				
	Project Description	2013 2018	U		2014	2015	2016	2017	2018	2019	2014- 2019	Funding Source	Increas Decrea
id Waste													
t													
Landon													
Loaders Replace 3 Loade	ers												
2016 - Replace 1		\$	- Operating								\$	- Operating	\$
2017 - Replace 1		\$	- ST Debt				250.000	A 255 000	d 75.000		\$	- ST Debt	\$
2018 - Replace I	Skid Steer Loader	\$ 580	0,000 LT Debt - Existing				\$ 250,000	\$ 255,000	\$ 75,000		\$ 580 \$,000 LT Debt - Existing	\$ \$
		\$	- St Reimb								\$	- St Reimb	\$
		\$	- Fed Reimb								\$	- Fed Reimb	\$
	D	\$ 500	- Other	_	Φ.		250,000	¢ 255,000	¢ 75,000	Φ.	\$ 500	- Other	<u>\$</u>
	Project Total	al \$ 580	0,000 TOTAL	\$	- \$	- :	\$ 250,000	\$ 255,000	\$ 75,000	\$ -	\$ 580	,000_TOTAL	2
Containers													
Various Types of		٦ .											
	containers, 3 closed top containers; 1 compact containe	r \$	- Operating								\$	OperatingST Debt	\$
2015 - 3 closed to	op containers, 1 compact container	\$ 545	- ST Debt 5,000 LT Debt	\$	417,000 \$	110,000	\$ 24,000	\$ 26,000			\$ \$ 577	,000 LT Debt	\$ \$ 32
2017 - 2 closed to		\$	- Existing	Ψ	417,000 ψ	110,000	21,000	\$ 20,000			\$	- Existing	\$
		\$	- St Reimb								\$	- St Reimb	\$
		\$	- Fed Reimb								\$	- Fed Reimb	\$
	Project Tot:	□ \$ al \$ 545	Other TOTAL	\$	417,000 \$	110,000	\$ 24,000	\$ 26,000	\$ -	\$ -	\$ \$ 577	Other Other	\$ 32
	110ject 10a	αι φ 54.	101AL	Ψ	417,000 \$	110,000	24,000	\$ 20,000	φ -	φ -	\$ 311	,000 TOTAL	<u> </u>
2014 - Replace 1 2015 - Replace 1		\$ 113 \$ \$ \$ \$	3,000 Operating - ST Debt - LT Debt - Existing - St Reimb - Fed Reimb	\$	55,000 \$	58,000					\$ \$ \$ \$,000 Operating - ST Debt - LT Debt - Existing - St Reimb - Fed Reimb	\$ \$ \$ \$ \$
	Project Tota	al \$ 113	Other TOTAL	\$	55,000 \$	58,000	\$ -	\$ -	\$ -	\$ -	\$ \$ 113	Other ,000 TOTAL	<u>\$</u>
Backhoes 4WD Backhoes													
	e necessary for the operation of the transfer stations	\$	- Operating								\$	- Operating	\$
	nto compactors and C&D waste containers. Several of high hours and are in poor condition.	\$	- ST Debt		270.000		00.000	A 100 000			\$	- ST Debt	\$
	num nours and are in poor condition	\$ 478	8,000 LT Debt	\$	270,000		\$ 98,000	\$ 100,000			\$ 468 \$,000 LT Debt - Existing	\$ (10 \$
		•	- Existing									- Lasung	
2014 - 3 4WD Ba 2016 - 1 4WD Ba	ackhoes @ \$90,000 ea. ackhoe	\$	ExistingSt Reimb								\$	 St Reimb 	\$
2014 - 3 4WD Ba	ackhoes @ \$90,000 ea. ackhoe	\$ \$ \$										St ReimbFed Reimb	
2014 - 3 4WD Ba 2016 - 1 4WD Ba	ackhoes @ \$90,000 ea. ackhoe ackhoe	\$ \$ \$ \$	- St Reimb - Fed Reimb - Other	<u> </u>	250 052 +		00.000	. 100 000	0		\$ \$ \$	- Fed Reimb - Other	\$ \$ \$
2014 - 3 4WD Ba 2016 - 1 4WD Ba	ackhoes @ \$90,000 ea. ackhoe	\$ \$ \$ \$	- St Reimb - Fed Reimb	\$	270,000 \$	- !	\$ 98,000	\$ 100,000	\$	\$ -	\$ \$ \$	- Fed Reimb	\$ \$
2014 - 3 4WD Ba 2016 - 1 4WD Ba	ackhoes @ \$90,000 ea. ackhoe ackhoe	\$ \$ \$ \$	- St Reimb - Fed Reimb - Other	\$	270,000 \$	- :	\$ 98,000	\$ 100,000	\$ -	\$ -	\$ \$ \$	- Fed Reimb - Other	\$ \$ \$
2014 - 3 4WD Ba 2016 - 1 4WD Ba 2017 - 1 4WD Ba	ackhoes @ \$90,000 ea. ackhoe ackhoe Project Tot	\$ \$ \$ \$	- St Reimb - Fed Reimb - Other	\$	270,000 \$	- 9	98,000	\$ 100,000	\$ -	\$ -	\$ \$ \$	- Fed Reimb - Other	\$ \$ \$
2014 - 3 4WD Ba 2016 - 1 4WD Ba 2017 - 1 4WD Ba Mower Side Slope Mowe	ackhoes @ \$90,000 ea. ackhoe ackhoe Project Tot	\$ \$ \$ \$	- St Reimb - Fed Reimb - Other 3,000 TOTAL	\$	270,000 \$	- !	\$ 98,000	\$ 100,000	\$ -	\$ -	\$ \$ \$ \$ 468	- Fed Reimb - Other ,000 TOTAL	\$ \$ \$
2014 - 3 4WD Ba 2016 - 1 4WD Ba 2017 - 1 4WD Ba	ackhoes @ \$90,000 ea. ackhoe ackhoe Project Tot	\$ \$ \$ \$	- St Reimb - Fed Reimb - Other 8,000 TOTAL - Operating	\$	270,000 \$	- !	98,000	\$ 100,000	\$ -	\$ -	\$ \$ \$ \$ 468	- Fed Reimb - Other 7000 TOTAL - Operating	\$ \$ \$ \$ (10
2014 - 3 4WD B: 2016 - 1 4WD B: 2017 - 1 4WD B: 2017 - 1 4WD B: Mower Side Slope Mower 2015 - Side Slope	ackhoes @ \$90,000 ea. ackhoe ackhoe Project Tot	\$ \$ \$ \$ \$ \$ \$ \$ \$ \$ \$ \$ \$ \$ \$ \$ \$ \$ \$	- St Reimb - Fed Reimb - Other 3,000 TOTAL	\$	270,000 \$	70,000	\$ 98,000	\$ 100,000	\$ -	\$ -	\$ \$ \$ \$ \$ \$ \$ \$ \$ \$ \$ \$ \$ \$ \$ \$ \$ \$ \$	- Fed Reimb - Other ,000 TOTAL	\$ \$ \$
2014 - 3 4WD Ba 2016 - 1 4WD Ba 2017 - 1 4WD Ba 2017 - 1 4WD Ba Mower Side Slope Mowe 2015 - Side Slope Mowers are requ	ackhoes @ \$90,000 ea. ackhoe ackhoe Project Tota er e Mower	\$ \$ \$ \$ \$ \$ \$ \$ \$ \$ \$ \$ \$ \$ \$ \$ \$ \$ \$	- St Reimb - Fed Reimb - Other 8,000 TOTAL - Operating - ST Debt	\$			\$ 98,000	\$ 100,000	<u>s</u> -	\$ -	\$ \$ \$ \$ \$ \$ \$ \$ \$ \$ \$ \$ \$ \$ \$ \$ \$ \$ \$	- Fed Reimb - Other - Other - OTAL - Operating - ST Debt - Other - Existing	\$ \$ \$ (10
2014 - 3 4WD Ba 2016 - 1 4WD Ba 2017 - 1 4WD Ba 2017 - 1 4WD Ba Mower Side Slope Mowe 2015 - Side Slope Mowers are requ	er e Mower ired to maintain Landfill property per NYSDEC	\$ \$ \$ \$ \$ \$ \$ \$ \$ \$ \$ \$ \$ \$ \$ \$ \$ \$ \$	- St Reimb - Fed Reimb - Other 8,000 TOTAL - Operating - ST Debt - Existing - St Reimb	\$			\$ 98,000	\$ 100,000	<u>s</u> -	\$ -	\$ \$ \$ \$ \$ \$ \$ \$ \$ \$ \$ \$ \$ \$ \$ \$ \$ \$ \$	- Fed Reimb - Other - Other - Other - Operating - ST Debt - Existing - St Reimb	\$ \$ \$ \$ (10
2014 - 3 4WD Ba 2016 - 1 4WD Ba 2017 - 1 4WD Ba 2017 - 1 4WD Ba Mower Side Slope Mowe 2015 - Side Slope Mowers are requ	er e Mower ired to maintain Landfill property per NYSDEC	\$ \$ \$ \$ \$ \$ \$ \$ \$ \$ \$ \$ \$ \$ \$ \$ \$ \$ \$	- St Reimb - Fed Reimb - Other - Other - TOTAL - Operating - ST Debt 0,000 LT Debt - Existing	\$			\$ 98,000	\$ 100,000	\$ -	\$ -	\$ \$ \$ \$ \$ \$ \$ \$ \$ \$ \$ \$ \$ \$ \$ \$ \$ \$ \$	- Fed Reimb - Other - Other - OTAL - Operating - ST Debt - Other - Existing	\$ \$ \$ (10

			AMENDE	ED CAPITAL				2014	l-2019 Adopt	ted CAPI	TAL PLAN					
et er	Project Description		2013- 2018	Funding Source	2	2014	2015	2016	201	7	2018	2019	\$ 26,000 Operating \$ ST Debt \$ Existing \$ ST Debt \$ Other \$ ST Debt \$ ST Reimb \$ ST Reimb \$ ST Reimb \$ ST Debt \$ ST	ncrease/ Decrease		
Solid Waste	•															
Misc Equ Loading	uipment Dock Levelers															
2014 - (2) Loading Dock Levelers @ \$13,000 ea. levelers in the stations are in poor condition.		\$ 25,00 \$ \$ \$ \$ \$	OO Operating - ST Debt - LT Debt - Existing - St Reimb - Fed Reimb	\$	26,000							\$ \$ \$ \$ \$	ST DebtLT DebtExistingSt ReimbFed Reimb	\$ \$ \$ \$	1,
		Project Total	\$ 25,00	Other TOTAL	\$	26,000 \$	-	\$	- \$	- \$	- \$		\$ 26,00		\$	1
Forklift Replace l	Forklift															
2018 - Re	eplace 1 forklift		\$ \$ \$ \$ \$	OperatingST DebtLT DebtExistingSt ReimbFed ReimbOther						\$	35,000		\$ \$ \$ \$ \$	ST DebtLT DebtExistingSt ReimbFed Reimb	\$ \$ \$ \$	35,
		Project Total	\$	- TOTAL	\$	- \$	-	\$	- \$	- \$	35,000 \$		T			35
DPW - Se	OLID WASTE: EQUIPMENT ROLLUP															
			\$	00 Operating - ST Debt 00 LT Debt - Existing - St Reimb - Fed Reimb	\$ \$ \$ \$ \$	81,000 \$ - \$ 687,000 \$ - \$ - \$ - \$	58,000 - 180,000 - -	\$ \$ 372,00 \$ \$	- \$ - \$ 000 \$ 381 - \$ - \$	- \$ - \$ 1,000 \$ - \$ - \$	35,000 \$ 75,000 \$ - \$ - \$ - \$ - \$		\$ \$ 1,695,00 \$ \$	- ST Debt 00 LT Debt - Existing - St Reimb	\$ \$ \$	36
		Project Total	\$ 1,811,00	Other TOTAL	\$	- \$ 768,000 \$	238,000	\$	- \$	- \$	- \$	-	\$	- Other	\$	5
s																
Trucks Pickup T	`rucks															
	WD Utility Body Pickup Truck	- 11	\$ 50,000 \$ \$ \$ \$ \$ \$ \$	00 Operating - ST Debt - LT Debt - Existing - St Reimb - Fed Reimb - Other									\$ \$ \$ \$ \$ \$ \$	- ST Debt	\$	(50
		Project Total	\$ 50,00	TOTAL	\$	- \$	-	\$	- \$	- \$	- \$	-	\$	- TOTAL	\$	(50
	to pull trailers) Tractor to pull trailers		\$	- Operating									\$	- Operating	\$	
2014 - (1)	, ruccor to pun nancis		\$	- ST Debt 00 LT Debt - Existing - St Reimb - Fed Reimb	\$	130,000							\$	- ST Debt 00 LT Debt - Existing - St Reimb - Fed Reimb	\$ \$ \$ \$	

		AN	MENDED	CAPITAL					2014-2019	Adopted C	APIT	AL PLAN						
oject nber	Project Description		2013- 2018	Funding Source		2014	2015		2016	2017	,	2018	2019		014- 2019	Funding Source		ecrease/
nber V - Solid V			2018	Source		2014	2015		2010	2017	-	2018	2019		2019	Source		ecrease
Di	PW - SOLID WASTE: VEHICLE ROLLUP																	
		\$	50,000	Operating	\$	- \$		- \$	- \$	_	\$	- \$	_	\$	-	Operating	\$	(50,000)
		\$	-	ST Debt	\$	- \$		- \$	- \$		\$	- \$	-		-	ST Debt	\$	-
		\$		LT Debt	\$	130,000 \$		- \$	- \$		\$	- \$		\$		LT Debt	\$	130,000
		\$		Existing St Reimb	\$ \$	- \$ - \$		- \$ - \$	- \$ - \$		\$ \$	- \$ - \$		\$ \$		Existing St Reimb	\$ \$	-
		\$		Fed Reimb	\$	- \$		- \$	- \$		\$	- \$		\$		Fed Reimb	\$	_
		\$		Other	\$	- \$		- \$	- \$	-	\$	- \$		\$		Other	\$	-
	Project Total	\$	50,000	TOTAL	\$	130,000 \$		- \$	- \$	-	\$	- \$	-	\$	130,000	TOTAL	\$	80,000
ngs/Infr	rastructure																	
-																		
	olid Waste																	
	stallation of the remainder of perimeter security fencing at the Sullivan	\$	225 000	Operating	\$	75,000 \$	75 000) \$	75,000					\$	225 000	Operating	\$	_
	ounty Landfill. The estimated total linear footage of the fence would be			ST Debt	Ψ	75,000 φ	75,000	, ψ	75,000					\$		ST Debt	\$	_
	0,000 feet and will enclose the inactive landfill, Phase I landfill, adn	\$		LT Debt										\$		LT Debt	\$	-
	roposed MRF/Transfer Station. After hours, ATV activity has been ecurring as well as isolated incidents of vandalism. Given the	\$		Existing										\$		Existing	\$	-
	rcumstances, acts of vandalism or sabotage could result in fires or the	\$		St Reimb Fed Reimb										\$ \$		St Reimb Fed Reimb	\$ \$	-
re	lease of hazardous substances.	\$		Other										\$		Other	\$	-
	Project Total	\$		TOTAL	\$	75,000 \$	75,000	\$	75,000 \$	-	\$	- \$	-	\$		TOTAL	\$	-
Sa	olid Waste																	
	erndale Transfer Station Paving																	
	000 total square yards (2") overlay of existing asphalt by in-house	\$	20,000	Operating				\$	20,000					\$	20,000	Operating	\$	-
	rces.	\$		ST Debt										\$		ST Debt	\$	-
E	xisting pavement has recently had increased commercial truck traffic.	\$ \$		LT Debt										\$ \$		LT Debt	\$ \$	-
		\$		Existing St Reimb										\$ \$		Existing St Reimb	\$	-
		\$		Fed Reimb										\$		Fed Reimb	\$	-
		\$		Other										\$		Other	\$	-
	Project Total	\$	20,000	TOTAL	\$	- \$		- \$	20,000 \$	-	\$	- \$	-	\$	20,000	TOTAL	\$	
So	olid Waste																	
	amakating Transfer Station Paving																	
	000 total square yards of pavement rehabilitation as follows: 700 square yards (6") of full depth replacement with asphalt removal	•		Operating										\$		Operating	\$	
	d sub base drainage repair	\$		ST Debt										\$		ST Debt	\$	
	300 square yards (2") overlay of existing asphalt	\$		LT Debt		\$	185,000)						\$		LT Debt	\$	-
		\$		Existing										\$		Existing	\$	-
		\$		St Reimb										\$		St Reimb	\$	-
		\$		Fed Reimb Other										\$ \$		Fed Reimb Other	\$ \$	-
	Project Total	\$		TOTAL	\$	- \$	185,000	\$	- \$	-	\$	- \$	-	\$		TOTAL	\$	
	•			_			, , , , , ,	-			-					_		

		AM	ENDED CAPITAL				2014-20	019 Adopted	CAPITAL	PLAN					
	Project		013- Funding									2014-	Funding		crease/
olid Waste	Description	20	018 Source	2	2014	2015	2016	2017	201	8 20	019	2019	Source	D	ecrease
Solid Waste Resurface vario The existing paveracking and rut	ous locations with asphalt pavement red areas throughout the SCSL are aging and have ting developing. This project is proposed to true and acce various areas.	\$ \$ \$ \$ \$	100,000 Operating - ST Debt - LT Debt - Existing - St Reimb - Fed Reimb	\$	50,000 \$	50,000					\$ \$ \$ \$ \$ \$		O Operating ST Debt LT Debt Existing St Reimb Fed Reimb	\$ \$ \$ \$ \$ \$	
	Project Total	\$	100,000 TOTAL	\$	50,000 \$	50,000 \$	-	\$	- \$	- \$	- \$		TOTAL	\$	
The SCSL perm collected and dis have developed must be removed reaching the end	place two lechate storage tanks its require that leachate from the capped landfills be sposed of. At this time two of the four leachate tanks leaks and are no longer servicable. The two failed tanks d and replaced as the remaining two are of their service lives. R 2015 and 2016 if an arangement can't be worked out e of Monticello.	\$ \$ \$ \$ \$	- Operating - ST Debt 400,000 LT Debt - Existing - St Reimb - Fed Reimb		\$	100,000 \$	300,000				\$ \$ \$ \$ \$	400,000	- Operating - ST Debt 0 LT Debt - Existing - St Reimb - Fed Reimb	\$ \$ \$ \$ \$	
L	Project Total	\$	- Other 400,000 TOTAL	\$	- \$	100,000 \$	300,000	\$	- \$	- \$	- \$		Other TOTAL	<u>\$</u>	
Western Sullivan service which we containers for th The lack of come windblown litter foraging for food the County must	fer Station 3 Phase Electric In transfer Station is in need of three phase electrical ould allow for the installation of compactor roll-off the municipal solid waste received at this transfer station. It is part of the site in addition to problems with bears of in the dumpsters. The NYSDEC has also indicated that take measures to prevent the open top containers from which could result in fines. 2015	\$ \$ \$ \$ \$ \$	- Operating - ST Debt - LT Debt - Existing - St Reimb - Fed Reimb		\$	130,000		\$	- S	- \$	\$ \$ \$ \$ \$ \$	130,000	- Operating - ST Debt 0 LT Debt - Existing - St Reimb - Fed Reimb	\$ \$ \$ \$ \$ \$	130,00
	Project Total	\$	TOTAL	\$	- \$	130,000 \$		Ф	- \$	- \$	- \$	130,000	O_TOTAL	2	130,00
DPW - SOLID	WASTE: BUILDING/INFRASTRUCTURE ROLLUP	\$	345,000 Operating - ST Debt 710,000 LT Debt - Existing - St Reimb - Fed Reimb	\$ \$ \$ \$ \$	125,000 \$ - \$ - \$ - \$ - \$ - \$ - \$	125,000 \$ - \$ 415,000 \$ - \$ - \$ - \$ - \$	300,000	\$ \$ \$ \$ \$	- \$ - \$ - \$ - \$ - \$	- \$ - \$ - \$ - \$ - \$	- \$ - \$ - \$ - \$	715,000	O Operating ST Debt LT Debt Existing St Reimb	\$ \$ \$ \$ \$	5,0
	m	\$	- Other	\$	- \$	- \$		\$	- \$	- \$	- \$		Other	\$	
	Project Total	\$ 1,	055,000 TOTAL	\$	125,000 \$	540,000 \$	395,000	\$	- \$	- \$	- \$	1,060,000	O_TOTAL	\$	5,

			AMENDE	D CAPITAL				:	2014-2019	Adopted Ca	APITAL P	LAN					
Project Number	Project Description		2013- 2018	Funding Source	١,	2014	2015	2016	5 20	17	2018	2019		2014- 2019	Funding Source		crease/ ecrease
	ransportation		2010	Bource		2014	2013	2010	20	.17	2010	2017		2017	Bource		cerease
Vehicles																	
	Transportation																
	2014 - (1) 16 passenger bus & (1) 15 passenger van		\$ 50,00	0 Operating									\$	-	operating	\$	(50,000)
	2015 - (1) 15 passenger van & (1) 15 passenger bus		\$	- ST Debt									\$		ST Debt	\$	-
			\$ 105,00	0 LT Debt	\$	80,000 \$	75,000						\$	155,000	LT Debt	\$	50,000
			\$	ExistingSt Reimb									\$	-	Existing St Reimb	\$ \$	-
			\$	- Fed Reimb									¢ ¢	-	Fed Reimb	\$	-
			\$	- Other									\$	_	Other	\$	_
		Project Total	\$ 155,00	0 TOTAL	\$	80,000 \$	75,000	\$	- \$	- \$	-	\$	- \$	155,000	TOTAL	\$	-
	PROBATION - VEHICLE ROLLUP																
			\$ 50,00	0 Operating	\$	- \$	-	\$	- \$	- \$	-	\$	- \$	-	Operating	\$	(50,000)
			\$	- ST Debt	\$	- \$	-	-	- \$	- \$	-		- \$		ST Debt	\$	-
			\$ 105,00	0 LT Debt		80,000 \$	75,000		- \$	- \$	-		- \$	155,000	LT Debt	\$	50,000
			\$	- Existing	\$	- \$	-	Ψ	- \$	- \$	-		- \$	-	Billoting	\$	-
				- St Reimb	\$	- \$		\$	- \$	- \$	-		- \$		St Reimb	\$	-
			\$	- Fed Reimb	\$	- \$ - \$	-	Ψ	- \$	- \$	-	-	- \$		Fed Reimb	\$	-
		Project Total	\$ 155.00	Other TOTAL	\$	- \$ 80,000 \$	75,000	Ψ	<u>- \$</u> - \$	- \$ - \$	-	•	- \$ - \$	155,000	Other TOTAL	\$	-
		r roject rotai	\$ 133,00	OIOIAL	-\$	30,000 \$	73,000	φ	- э	- 5		φ	- Þ	155,000	TOTAL	Ф_	