









# COUNTY OF SULLIVAN 2017 TENTATIVE BUDGET

Executive Summary



TEL: 845-807-0450

FAX: 845-807-0460

#### **SULLIVAN COUNTY MANAGER'S OFFICE**

SULLIVAN COUNTY GOVERNMENT CENTER 100 NORTH STREET, P.O. BOX 5012 MONTICELLO, NY 12701-5192

October 21, 2016

Sullivan County Legislature 100 North Street P.O. Box 5012 Monticello, NY 12701

Dear Honorable Members of the Sullivan County Legislature:

I am pleased to present to you the 2017 Sullivan County Tentative Budget.

The County's finances have landed on solid financial footing after years of stress caused by the recent recession. The New York State Comptroller's fiscal stress ranking system rated us has being in good financial health. Our outstanding bond rating was recently reaffirmed, even with a proposed \$85 million borrowing for the construction of new county jail. We have a fund balance level that is well in excess of what is required in our Fund Balance Policy.

The 2017 Tentative Budget fully funds the construction and eventual operation of a new county jail and Sheriff's administration building. What was years ago, feared to cost over \$100 million dollars and a resulting tax increase in the double digits, now will require a 4.77% tax increase.

Significant changes in the recommended 2017 Budget include increased funding for infrastructure, economic development, public safety, organizational efficiency, and various quality of life issues.

I hope you find that the 2017 Budget is presented in a format which is readable and transparent for you and members of the public. I would like to sincerely thank the staff in the County Manager's Office and the Management and Budget Office for their work in crafting the budget. My staff and I look forward to working with you during your review of the Tentative Budget over the course of the next two months.

Respectfully Submitted,

Joshua Potosek, MBA County Manager County of Sullivan



GOVERNMENT FINANCE OFFICERS ASSOCIATION

## Distinguished Budget Presentation Award

PRESENTED TO

## County of Sullivan New York

For the Fiscal Year Beginning

January 1, 2016

Jeffrey R. Emer

## **2017 Tentative Budget Executive Summary**

#### **Table of Contents**

	<u>Page</u>	
Sullivan County Legislators	1	
Sullivan County Legislative Committees		
Sullivan County Elected Officials	3	
Introduction	5	
County Organizational Chart	7	
Budget Overview	9	
Priorities and Issues	11	
Budget Timeline	22	
Budget Adoption & Amendment Process	23	
Fund Strucures and Categories	25	
Basis of Budgeting	27	
Financial Policies	28	
Fiscal Summary	33	
Total Appropriations by Function	35	
Expenses	36	
Total Revenues by Type	39	
Revenue	40	
Summary of Budget - All Funds	48	
Summary of Budget by Fund	49	
Tax Cap Calculation	50	
Consolidated Financial Schedule	51	
3 Year Consolidated Financial SUmmary	52	
2016-2021 Multi-Year Budget	53	
2016-2021 Multi-Year Budget Assumptions	54	
Tax Exempt Report Summary	55	
Authorized Position Counts by Department	59	
Authorized Full Time Equivalents by Department	63	
Capital Budget Discussion	65	
Statement of Debt	68	
Notes	68	
Tax Anticipation Notes	69	
Bonds	70	
Authorizations	72	
Current Debt Obligations and Constitutional Debt Limit	73	

## **2017 Tentative Budget Executive Summary**

#### **Table of Contents**

	<u>Page</u>
Department Summaries	75
Legislature	77
County Manager	81
County Attorney	85
Divison of Environmental Sustainability, Beautification and Recreation	89
Parks, Recreation and Museums	91
Office of Sustainable Energy	95
Office of Sustainable Energy	95
Division of Health and Family Services	99
Public Health	101
Community Services	109
Family Services	115
Youth	124
Office for the Aging	127
Adult Care Center	132
Divison of Management & Budget	141
Audit and Control	143
Treasurer	146
Management and Budget	150
Grants Administration	153
Risk Management	156
Payroll	159
Health Finance	162
Purchasing and Central Services	165
County Clerk's Office and Records Management	168
Human Resources	172
Board of Elections	175
Management Information Systems	178
Community College Tuition	181
Community College Contribution	183
Public Information	185
Veterans Service Agency	187
Economic and Community Development	190
Human Rights Commission	192
Other Home and Community Services/Misc. Expense	195

## **2017 Tentative Budget Executive Summary**

#### **Table of Contents**

	<u>Page</u>	
Division of Planning and Environmental Management		
Real Property Tax Services	199	
Center for Workforce Development	202	
Department of Planning and Environmental Management	205	
Division of Public Safety	209	
Municipal Court	211	
District Attorney	213	
Public Defense	216	
Coroners	218	
Public Safety Administration	221	
Public Safety Communication/E-911	224	
Sheriff	227	
Probation	231	
Stop DWI	235	
Fire Protection	237	
Animal Control	240	
Safety Inspection/Electrical Licensing	242	
Division of Public Works	245	
Public Works Administration	247	
Public Works Buildings Department	250	
Sullivan County International Airport	254	
Transportation	257	
Weights and Measures	260	
Flood and Erosion Control	263	
Sullivan County Veterans Cemetery	264	
Refuse and Garbage (Solid Waste)	265	
County Road Fund	268	
Road Machinery Fund	272	
Miscellaneous	275	
Unallocated Insurance	277	
Municipal Association Dues	279	
Judgements and Claims	281	
Other Government Support - Misc. Expense	283	
Bond Anticipation Notes	285	
Tax Anticipation Notes	286	
Interfund Transfers	287	
General Fund Revenues	288	
Post Employment Benefits	289	
Debt Service (V-Fund)	291	

# 2017 TENTATIVE BUDGET FOR SULLIVAN COUNTY SULLIVAN COUNTY LEGISLATURE

#### **LUIS ALVAREZ - CHAIR**

District 1	Scott B. Samuelson
District 2	Nadia Rajsz
District 3	Mark McCarthy
District 4	Catherine Owens
District 5	Terri Ward
District 6	Luis Alvarez
District 7	Joseph Perrello
District 8	Ira Steingart
District 9	Alan J. Sorensen

#### 2017 TENTATIVE BUDGET FOR SULLIVAN COUNTY

## CHAIRS OF STANDING COMMITTEES OF COUNTY LEGISLATURE

LUIS ALVAREZ Executive Committee

IRA STEINGART Community and Economic Development

Committee

ALAN SORENSEN Capital Planning & Budgeting Committee

**CATHERINE OWENS** Government Services Committee

NADIA RAJSZ Health & Family Services

SCOTT SAMUELSON Management and Budget Committee

TERRI WARD Public Safety and Law Enforcement Committee

JOSEPH PERRELLO Public Works Committee

ALAN J. SORENSEN Planning, Environmental Management and Real

**Property Committee** 

NADIA RAJSZ Personnel Committee

MARK MCCARTHY Veterans Service Committee

CATHERINE OWENS Agriculture and Sustainability Policy Committee

## 2017 TENTATIVE BUDGET FOR SULLIVAN COUNTY SULLIVAN COUNTY ELECTED OFFICIALS

Nancy Buck County Treasurer

Daniel L. Briggs County Clerk

James R. Farrell District Attorney

Michael A. Schiff Sheriff

Michael J. Speer Coroner

Elton Harris Coroner

Alan Kesten Coroner

Albee Bockman Coroner

#### **Executive Summary**

#### Introduction

The Sullivan County Operating Budget document ("Budget") is meant to provide a roadmap for the delivery of services by Sullivan County departments and organizations for the upcoming fiscal year. The development of the Budget provides elected officials, administrators, department heads, and staff with the opportunity to assess current County operations, review relevant data, evaluate available resources and determine how to maintain and improve the delivery of services to the public that we serve.

This document has been designed to provide its reader with a better understanding of County government operations, the issues that County officials are currently facing (and how they are addressing those issues), and how decisions for the County are made. We strive to make this document user friendly in order to ensure our citizens the opportunity to become educated on matters pertaining to their local government.

#### Background

Sullivan County is a 968 square mile rural county in New York State located approximately 90 miles northwest of New York City in the Catskill Mountains. Its western border is shared with Pennsylvania and is marked by the Delaware River. Neighboring counties include Delaware County to the north, Ulster County to the east and Orange County to the south. In addition to the Delaware River, notable features include the Catskill Park in the northeast, the Shawangunk Ridge and Bashakill Wetlands in the southeast, and farmland in the western and northwestern portion of the County.

Historically, the two major economic sectors in Sullivan County have been tourism and agriculture. Unfortunately, both of these sectors have struggled in recent times. However, recently there has been renewed interest in both arenas, as the concept of buying locally produced foods has surged in popularity and agritourism has become a popular recreational option. Gradually we are seeing an increase once again in people vacationing in the Catskills, and the announcement that Sullivan County will be hosting one of three class III gaming facilities in New York State at the site of the former Concord Hotel has raised its profile once again as a prime location for vacationers.

As of the 2010 U.S. Census Sullivan County has a full time population of 77,547. This number is estimated to triple during the summer season, when the County experiences an influx of second homeowners and vacationers. The median household income was \$48,089 from 2009-2013, and 18.2% of the population was estimated to live below the poverty level for the same period. There were a total of 49,304 housing units in the County and the homeownership rate was 65.3%.

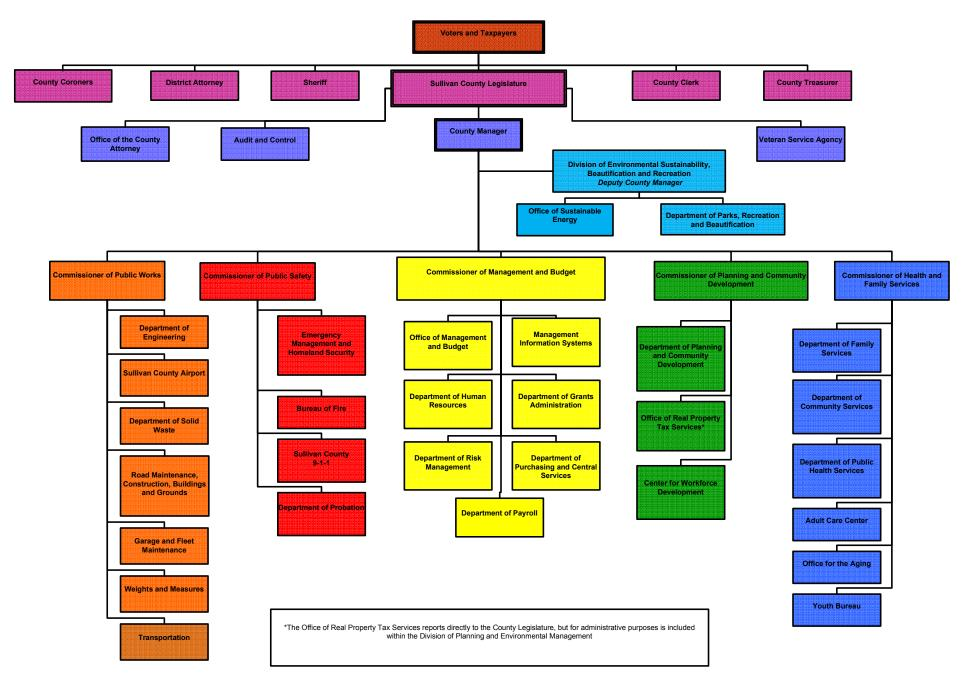
The Sullivan County Charter currently provides for a government consisting of nine elected County Legislators, each representing one legislative district within the County (*figure leg. districts*). The nine member board of legislators appoints a County Manager to oversee the day to day County

operations. County departments each fall into one of five divisions which are overseen by a Commissioner who reports directly to the County Manager:

- 1. Management and Budget Commissioner Janet Young
- 2. Public Works Commissioner Edward McAndrew
- 3. Public Safety Commissioner Richard Martinkovic
- 4. Planning and Environmental Management Commissioner Freda Eisenberg
- 5. Health and Family Services Acting Commissioner Joseph Todora

The County Manager, with the assistance of his Commissioners and Department Heads, must ensure that County Operations are functioning in a manner that is consistent with the policy established by the County Legislature. An organizational chart of County operations is provided on the following page.

#### SULLIVAN COUNTY GOVERNMENT: ORGANIZATIONAL CHART



## **Budget Overview**

### **Priorities and Issues**

The 2017 Tentative Budget was developed with the understanding that Sullivan County is in the midst of a significant transformation, and local governments must be prepared to support and respond to the changing needs of their constituencies. With major economic development opportunities on the horizon in the wake of the recession, Sullivan County must continue to build on the efforts put forth to date to address critical needs including infrastructure, public safety and quality of life improvements. The time has come for the County to focus on becoming more proactive as opposed to reactive.

The proposed Sullivan County 2017 Operating Budget fully funds the construction and operation of a new County Jail and Sheriff's Administration Building, continues to invest in our infrastructure, allocates increased resources to improving the health and quality of life through a focus on our environmental sustainability, beautification, and recreational opportunities in the County, improves organizational capacity and effectiveness, and invests in the county's most valuable asset, its employees.

The 2017 Tentative Budget accomplishes all of these important initiatives with a 4.77% percent tax increase.

The strategic focus areas in which resource allocations are proposed are as follows.

- Infrastructure Investment
- Economic Development
- Public Safety/Law Enforcement
- Quality of Life
- Organizational Efficiency and Effectiveness

#### INFRASTRUCTURE INVESTMENT

#### Jail & Sheriff's Administration Building

The construction of a new county jail has been long overdue. I applaud the current Legislature for recognizing the severity of the current situation and making the tough, but fiscally prudent decision to construct a new facility. The operation of the current facility is waste of taxpayer funds. We currently have an extremely inefficient heating and cooling system that is beyond repair, inefficient staffing to inmate ratios, and inadequate space for our inmate population resulting in us having to send inmates to other county's facilities. The new facility addresses all of these problems and more.

The 2017 proposed budget funds the debt service associated with the construction of a new Jail as well as a new Sheriff's Administration building, to be located on the new jail property. The Sheriff, his

administrative staff, and the road patrol are currently located in a building not suited to modern policing standards. The proposed new facility will provide an efficient, modern, and most importantly safe working environment for the Sheriff and his staff.

The primary goal in the development of a budget is to provide the resources necessary for effective operations while keeping the cost of providing vital services to a minimum. Given the undertaking of a project as large as the construction of a new jail, the Sullivan County Legislature recognized early on that staying within the tax cap would not be possible and voted to override earlier this year. That being said, the average County tax rate will increase by 4.77% under the proposed 2017 operating budget. A home with an assessed value of \$100,000 would see their tax bill increase by \$53.43 for the year, or \$4.45 per month. The tax increase associated with the 2017 Tentative Budget is entirely due to the fact that the county has made the only fiscally responsible decision in addressing the need to replace the current jail.

This budget fully funds the capital costs of the Jail and operational costs, once open with the proposed tax increase. The 2017 proposed budget appropriates \$1.8 million to fund debt service payments in 2017. Additionally, \$2.2 million is also appropriated to fund a larger debt service payment that will be due in 2018.

Construction of the new jail is expected to commence in the later part of 2016 with an opening in late 2018 or early 2019. The anticipated operational efficiencies expected with the new facility are anticipated to generate enough savings that, when coupled with the 2017 tax increase, will fully fund the construction and operation of the new facility. It may even be possible to scale back the 4.77% tax increase associated with the new jail once fully operational.

I would like to thank the Sheriff and his staff for their dedication throughout this process as they have endured the working conditions in the current facility for far too long. Also, the Department of Public Works employees that have worked to keep the facility running under trying conditions must be commended. It is a testament to their hard work that they have been able to maintain an over 100 year old the facility.

It is time to finally vacate the existing jail and Sheriff's administration building and construct a new facility that will save money for our taxpayers and one that is deserving of our hard working employees.

#### Road and Bridge Infrastructure

The County currently maintains 385 centerline miles of highways and 401 bridge structures. The deferral of road and bridge infrastructure work over the last ten years, due to a deficient amount of funding and an escalation in material costs, has resulted in serious deficiencies. The County has begun to improve our infrastructure as a result of increased funding, especially in the 2016 budget. The 2017 budget continues that investment.

The 2017 Tentative Budget includes \$1.5 million in appropriations for the surface treating of roads. This appropriation would allow us to surface treat approximately 60 miles of County roads representing

15.6% of our inventory. Surface treating is advantageous in that it enhances the road condition and defers the need for contract paving for roads that are in relatively good condition.

The Operating Budget also provides for new debt authorizations of \$7.6 million for road projects. This funding will allow the County to pave and reconstruct approximately 30 miles of roads. 90 miles of road would be addressed between surface treating and paving. This represents approximately 23.4% of our road infrastructure.

#### Buildings

The Capital budget recommends an investment of \$7 million dollars on our building infrastructure. Similar to our road and bridge infrastructure, our building stock is relatively old and in need of maintenance that has been deferred over the years.

Some of the significant investments are:

- \$2.3 million for replacement of HVAC Units, controls, boiler and lighting at the Sullivan County Government center.
- \$750,000 for building security improvements.
- \$600,000 for Human Services Complex site drainage and paving.
- \$400,000 for striping and crack repair on the taxiway and terminal apron at the Sullivan County International Airport.
- \$750,000 for the reconstruction of sidewalks, curbs, steps, and catch basins, and replacement of the existing HVAC system and controls at the Sullivan County Courthouse.
- \$400,000 for the removal and replacement of two leachate storage tanks at the Sullivan County Landfill.

By completing these projects, the County will avoid a significant amount of regular maintenance costs that have been growing each year. The HVAC replacement on the Government Center will not only avoid costly maintenance expenses but will also decrease regular operational expenses by reducing the amount of energy consumed.

A complete listing of all 2017 proposed capital projects can be found in the capital budget narrative.

#### **QUALITY OF LIFE**

#### Health

It is widely understood that the County ranks poorly in regards to health outcomes. Many entities such as the Sullivan County Legislature, the Sullivan County Public Health Department, Sullivan Renaissance, Cornell Cooperative Extension, Catskill Regional Medical Center and far too many others to name, have all made improving the health of the County a priority.

Improving the County's overall health is a top priority in the 2017 Tentative Budget. The creation of a Deputy Public Health Director is recommended for the Public Health Department in order to increase the organization capacity and to provide more resources to tackle this issue. Additionally, there are investments and a renewed focus in environmental sustainability, county beautification, recreation opportunities, and employee wellness.

#### Environmental Sustainability, Beautification, and Recreation

The 2017 Tentative Budget proposes the creation of a new Division of Environmental Sustainability, Beautification and Recreation. This division would report to County Manager via the proposed Deputy County Manager position and would include the Office of Sustainable Energy and the Department of Parks, Recreation and Beautification. By reporting directly through the County Manager's Office, this division will have the ability to draw resources as needed from various sources. The Office of Sustainable Energy would include three (3) new positions and the Department of Parks, Recreation and Beautification would be relocated from the Division of Public Works.

The County has maintained a strong focus on energy efficiency and renewable energy resources for several years and is starting to realize the benefits of its efforts. Two renewable energy projects, a 2 megawatt solar project in Liberty, NY and a 2 megawatt hydroelectric project in upstate NY will provide Sullivan County with approximately 70% of its electricity usage. The County anticipates annual operational savings of approximately \$250,000 per year in reduced electricity costs once these facilities are fully operational and interconnection to the electric grid has been completed. These projects have also helped the County to meet and/or exceed several of its goals in the Climate Action Plan by avoiding over 4,500 metric tons of CO2 equivalent emissions.

It has become increasingly clear that the County must build capacity with regard to sustainability initiatives internally, and this budget seeks to do so with the addition of a fulltime Sustainability Coordinator, and two part-time Sustainability Analysts. Staff members will be tasked with identifying and prioritizing projects for the County's operations as well as performing community outreach and working with local entities on sustainability initiatives that will benefit the residents and businesses of Sullivan County as a whole. The Office of Sustainable Energy will also aggressively pursue outside sources of funding for the projects and initiatives that are identified.

The proposal to include the Department of Parks, Recreation and Beautification in the newly created division stems from the synergy that exists between the preservation of our environment and the development of the County's parkland. Our parks not only provide an outlet for recreation but also present an opportunity to promote the importance of our environment in creating a thriving and healthy County. This department must draw resources from multiple divisions in order to reach its full potential, and reporting directly through the County Manager's Office is the most efficient means of doing so.

#### Employee Wellness

County employees are our most valuable asset. They are the backbone of the organization and are on the front lines providing much needed services for our residents and guests. They plow our roads, respond in times of emergency, ensure our safety, and serve our veterans, seniors, children, and the most vulnerable members of our population. Ensuring their health and wellbeing is important in ensuring that services are provide in an efficient and prompt manner for our residents.

Employing over 1000 employees makes the County of Sullivan one of the largest employers in the County. If we can focus on and improve the collective health of such as large group, it will go a long way in improving the overall health of the county as a whole. Additionally, their health and productivity is crucial for the efficient delivery of services.

The proposed budget invests in our human capital through the proposed implementation of a robust employee wellness program. An employee wellness committee, comprised of management staff and Union representation, has been meeting for several months to discuss the various ways in which to improve the health and wellbeing of our employees. A primary recommendation has been to implement a comprehensive employee wellness program. It is proven that such a program can improve the productivity of staff while at the same time reducing the indirect costs of absenteeism and low productivity.

The proposed budget also assists our employees through improved coverage in our dental program. Yearly maximum limits are increased to \$1500 from \$1,000. Additionally, diagnostic and preventative services will be included in coverage, but now not counting toward the plan maximum. This is proposed with no premium increase for employees due to the success of our self-funding dental program.

#### Other Investments in Quality of Life

The 2017 Tentative Budget provides modest yet meaningful investments in several offices that cater directly to some of our most vulnerable community members:

- A new point of entry position is proposed in the Office for the Aging to assist clients, regardless of age, with information about all aspects of Long Term Care.
- An appropriation of \$10,000 in new funds has been added to the Veterans Service Agency for marketing and promotion to inform veterans of available services.
- The Youth Bureau was provided with \$10,000 in new funds to support recreation opportunities for our youth through town programs.
- A new Assistant Commissioner of Planning and Community Development position is proposed.
  This position will be responsible for coordinating community development priorities of the
  county and municipalities within the county. The 2017 Tentative Budget also recommends that
  the Division of Planning and Environmental Management be renamed the Division of Planning
  and Community Development to reflect the division's renewed role in community development.

#### Discretionary Programs

The County Legislature has enacted a new process to analyze and determine awards for their discretionary program. This allocation has funded many worth-while causes, such as the Delaware Valley Arts Alliance, the Scenic Upper Delaware Byway, the Sportsmen Federation, and several other valuable entities.

The Legislature adopted a new application process and opened up the program to all not-for-profits in the community, not simply ones that had received funding in the past. Applications will be reviewed in the upcoming months. The 2017 tentative budget allocates \$250,000 to this program.

#### Plans and Progress Small Grants Program

The purpose of the Plans & Progress Small Grant program is to assist local municipalities, as well as community and not-for-profit organizations throughout Sullivan County with capital projects related to tourism, community and economic development, image enhancement, and other county goals.

This program was a great success in 2015 and 2016. There was a wide variety of worthwhile projects that received funding throughout the County, with a total of 23 separate projects benefitting from this program in 2015 and an additional 20 in 2016. Projects ranged from startup costs of a Sullivan County Film Commission, to an internet marketing pilot project for the Roscoe Rockland Chamber of Commerce, to water testing equipment for the Basha Kill Area Association, various town and village programs, Cornell Cooperative Extension, and many others.

The County will continue to fund the Plans and Progress Small Grant program in 2017 at \$100,000. It is important that we support local projects that have a positive impact on their communities and Sullivan County as a whole.

#### ECONOMIC DEVELOPMENT

#### Land Bank

New York State has allowed for the creation of up to 20 land banks. Land banks are public entities that exist to acquire, manage, maintain, and repurpose vacant, abandoned, and foreclosed properties.

The County has submitted an application to the NYS Empire State Development requesting a Sullivan County Land bank. The Legislature has committed \$100,000 in each of the first two years of the land bank's existence, if approved. The 2017 proposed budget includes \$100,000 for this purpose.

The creation of a Land Bank would be an important tool to support our efforts in rebuilding an area that has suffered from decades of business closures, job loss, disinvestment and speculative real estate transactions.

The goals of the Sullivan County Land Bank Corporation would be to:

- Bring additional attention and resources to the problem of blighted properties
- Take control of and rehabilitate vacant and abandoned properties to where they can be returned to active use and better serve the public interest
- Correct market conditions by absorbing the gap between the value of a blighted property and the cost to rehabilitate it
- Support neighborhood stabilization and revitalization
- Remove barriers to economic development
- Improve the quality of life for those living and working in the vicinity of vacant and abandoned properties

The mission of the Sullivan County Land Bank Corporation would be to strategically acquire tax delinquent, foreclosed, vacant and abandoned properties, eliminate barriers to their redevelopment, and sell rehabilitated properties to new, responsible owners in a transparent manner that results in outcomes consistent with County and local land use goals and priorities. Land Bank activities will support related community revitalization efforts including, but not limited to, zoning amendments, code enforcement, comprehensive plan updates, community health initiatives, and small business and workforce housing development.

The Sullivan County Land Bank Corporation will operate county-wide but initially focus on the villages of Monticello and Liberty where the need, and concentration of blighted property, is greatest.

I would like to thank both the Village of Monticello and Village of Liberty for their partnership in this endeavor, as well as Sullivan Renaissance for advocacy in this area and for their assistance with the application.

#### Addressing Property Blight and Beautification

The 2017 Tentative Budget provides additional resources to support our communities in their efforts to reduce property blight as well as other beautification initiatives. The new Division of Environmental Sustainability, Beautification and Recreation will be conducting outreach to our communities to receive input on how resources can best be allocated to achieve the best outcomes. Also, the aforementioned Land Bank initiative will play a major role in these initiatives should the County's application be accepted.

The County is committed to working with our towns and villages to address high priority areas. We will be exploring the possibility of creating and/or certifying a position to address asbestos abatement issues with abandoned, foreclosed or other problem properties. Such a position has the potential to save all local municipalities a significant amount of money while also addressing an important need.

#### Geographic Information Systems (GIS)

The 2017 Tentative Budget proposes the establishment of a GIS Administrator as well as investment in the County's GIS infrastructure and software. GIS can and should play a significant role in the decision-making process for the development of Sullivan County as it has the ability to provide vital information

on the County's landscape in a visual format. The County has existing GIS capabilities and the technology is utilized in various offices for internal purposes. The creation of the GIS Administrator position would provide one central point to coordinate these existing resources, identify needs and structure a system in which the County could provide valuable tools and assistance to the public.

In addition to features such as slopes, wetlands, infrastructure and demographics, GIS also has the ability to provide a solid understanding of markets, customers and competition to existing and prospective business owners. The County should develop and provide this resource to our local economic development partners as a tool to attract smart and sustainable businesses to our area

#### C-PACE Legislation

The Legislature is currently considering legislation that would enable the County to participate in Commercial Property Assessed Clean Energy (C-PACE), an innovative financing solution that helps commercial and not-for-profit building owners reduce energy waste and save money by undertaking energy efficiency and renewable energy improvements. The program would give responsible Sullivan County business owners and not-for-profit entities access to capital for building improvements in the form of loans. Those loans would then be repaid on the property's tax bill based upon operational savings achieved as part of the project. Upon enactment of this legislation it is my intent to direct County staff to work with our economic development partners to structure a program that best fits the needs of Sullivan County and its business community.

#### PUBLIC SAFETY/LAW ENFORCEMENT

#### **Building Security**

A key priority in the proposed budget is improving building security to protect our physical assets, but more importantly to ensure employees have a safe place to work and members of the public have a safe place to conduct business.

Unfortunately, violent events happening globally, nationally, and locally, and in particular active shooter events, has forced us to examine the security position of all county owned buildings. I have convened members of the Sheriff's Department, Public Safety, Department of Public Works, and Management Information Systems, to analyze and make recommendations regarding this issue. The County must address this issue to ensure we protect our employees and visitors to our buildings.

This budget proposal addresses this issue in two ways as recommended by the committee. The first investment is the addition of two new correctional officers to serve as security officials. One position would be assigned to the government center. The other would be assigned to the Community Services building, which now also houses Child Protective Services. An active security presence will help to deter potential acts from happening and allow a faster response in the event of an incident.

The second recommendation is for capital improvements to our buildings. The capital budget includes an investment of \$1,500,000 for building security improvements over the 2017 and 2018 budgets. The

primary investment would be in an integrated electronic access control system. This would allow electronic locking of doors that can be activated in times of emergency. Part of the upgrades would also include improved monitoring through upgrades to existing cameras and deployment of a robust surveillance system that will allow buildings to be monitored from a remote location. Other upgrades would include electronic notification to employees and the public regarding emergency situations to ensure people on-site are aware and to prevent others from coming to the building.

#### ORGANIZATIONAL EFFICIENCY AND EFFECTIVENESS

#### Fiscal Accountability

An Audit Advisory Committee comprised of the County Auditor, County Treasurer, Commissioner of Management and Budget, County Manager, Chairman of the Legislature, and Chairman of the Management and Budget Committee have convened and met several time to discuss various internal control issues. It is apparent that organization capacity could be improved in regards to fiscal accountability. The 2017 proposed budget recommends the following additional positions to address this issue.

- Office of Audit and Control: Staff Auditor to work with the County Auditor, and Audit Advisory Committee to develop and implement an internal audit function.
- *Treasurer's Office:* Staff Accountant to increase capacity with a focus on improving internal controls.
- Office of Management and Budget: Financial Analyst to assist with the development and monitoring of the operating and capital budgets, providing financial support and oversight expense control and revenue maximization within all county departments.

#### Compliance

The County Manager's Office, with the proposed additional resources will take on the responsibilities of all compliance related issues. This will include the development of a formal countywide compliance program focusing on all compliance related issues with regard to Federal and State laws and local policies.

The assigned Compliance Officer would be responsible for overseeing and monitoring implementation of the compliance program, updating the program periodically, coordinate, develop, and participate in education and training regarding compliance, and performing internal reviews to monitor effectiveness of compliance standards.

#### Workplace safety

The 2017 Tentative Budget proposes the creation of a Loss Prevention Coordinator position in the Department of Risk Management and Insurance. The prosed position would be responsible for

coordinating safety programs and activities for the County Government, and for establishing training or education programs to meet safety needs and control loss. The position would also include responsibility for taking compliance action with respect to statutory or regulatory requirements in the areas of occupational safety and health and building construction safety and auto. The employee would work closely with the Division of Public Works in coordinating and identify workplace risks.

#### Management Compensation

Members of the Sullivan County Legislature initiated a Personnel Advisory Committee during the first quarter of 2016, meeting with department heads to evaluate current staffing needs as well as compensation levels for existing employees. Several positions have been added to various County agencies during 2016 and more have been proposed as part of the 2017 Tentative Budget. Throughout these meetings a recurring issue was the level of compensation for employees classified as management confidential. Some departments expressed frustration as they struggled to fill vacant management positions in the absence of competitive salaries. In many circumstances, it made little sense for an employee to seek a promotion to a management position when they would, in reality, take a pay cut for the added responsibilities. In an effort to address this growing problem I have proposed an additional 3% increase above the scheduled increase in management salaries.

#### Department of Family Services Fraud & CPS

Two (2) additional Family Services Investigators are proposed in the budget. Family Services Investigators conduct research and field investigations of individuals and/or vendors in either child support cases or where there are allegations or suspicion of attempted or actual welfare fraud. Employees are responsible for establishing child support case files, gathering evidence and documentation to develop cases and for preparing petitions for referral to Family Court or submitting fraud cases to the Office of the District Attorney for prosecution.

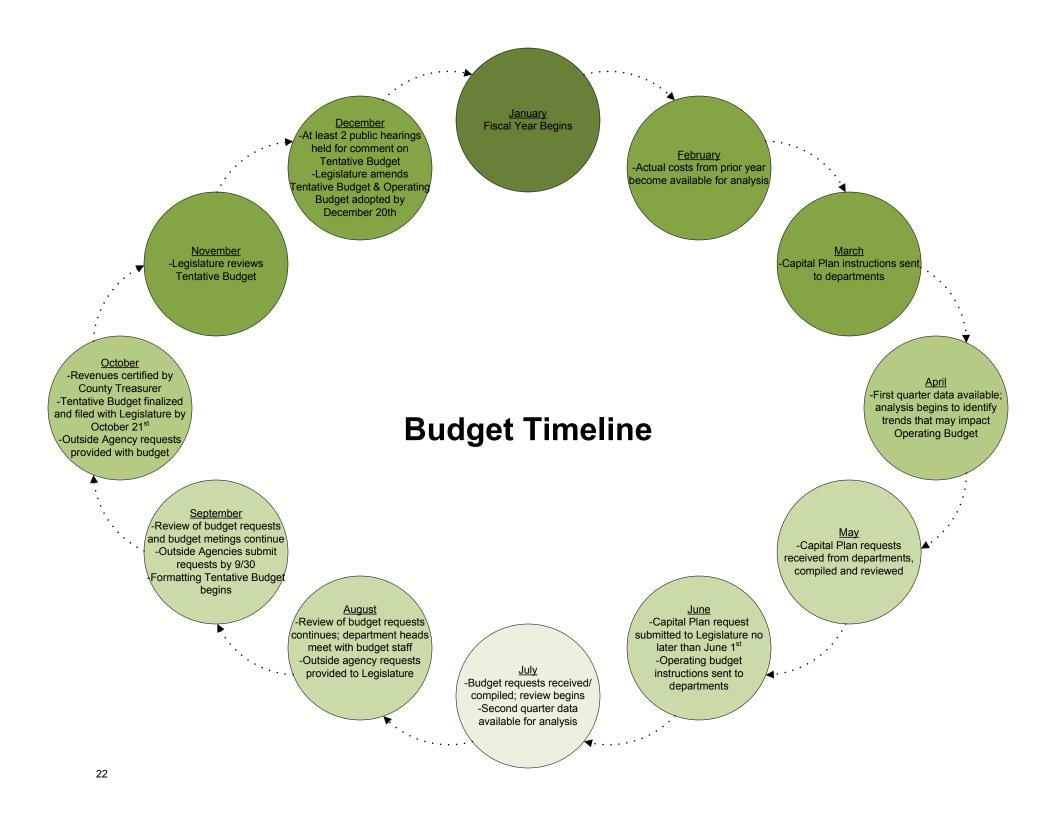
The two new positions would help the department to focus on suspected fraud cases that have the opportunity to recoup funds back to the County.

The budget also recommends two (2) additional Child Protective Services Caseworkers. Child Protective Services workers receive and investigate all reports of suspected abuse and neglect of children. They also provide rehabilitative services to and support to families where children have been abused or neglected.

Child Protective Services workers are subject to high turnover and burnout statewide due to the stressful nature of the work. One way in which to mitigate the stress is to ensure that the caseload each worker is handling is manageable and within suggested guidelines. While there is no maximum mandated level currently, the State Legislature from time to time considers legislation that would mandate maximum caseloads. We want to be in a position to meet the new requirements and more importantly, we need to ensure that we protect the health and welfare of our children.

#### Conclusion

Many hours of hard work have gone into the development of the 2017 Tentative Budget, and I look forward to working with the Sullivan County Legislature during the next two months in further refining the document. In addition to the largest construction project the County has undertaken in modern history, it was imperative that this budget regained some of the losses suffered during the recession in order to prepare the County for what I believe is a bright future. I am confident that the document I am presenting to you achieves this, while avoiding the draconian tax increases that were once believed to be inevitable with the construction of the new jail. Sullivan County is poised to make great progress in 2017, and its government stands ready to assist.



#### **Budget Adoption and Amendment Process**

#### **Operating Budget Adoption and Amendment Process:**

The Sullivan County operating budget includes the General Fund (A), County Road Fund (D), Refuse and Garbage Fund (CL), Road Machinery Fund (DM), Debt Service Fund (V), and the Sullivan County Adult Care Center Fund (EI).

- During the month of June operating budget instructions are sent to County departments and external agencies that receive County funding.
- During the month of July operating budget requests from County departments and external agencies are received. External agencies have a deadline of September 30 to submit their budget requests to the County Manager, in accordance with Resolution 327 of 201.
- The County Manager submits the outside agency requests to the Sullivan County Legislature at the same time that the Tentative Budget is submitted.
- During the month of August, September, and October. The County Manager and Management and Budget staff review budget request and meet with departments to discuss their requests.
- The Sullivan County Charter requires that the County Manager file the tentative operating budget no later than Nov 15 of each year. The Sullivan County Legislature has requested that it be submitted by October 21 to allow for more time to review the tentative budget.
- The Sullivan County Charter requires that the Sullivan County Treasurer certify revenues for the upcoming budget year no later than October 21 of each year. If the Sullivan County Treasurer, County Manger, and Commissioner of Management and Budget disagree on the revenue estimates a public hearing is required. After the public hearing the Sullivan County Legislature is required to determine the estimate of revenues.
- During the period of October 21 through December 20, the Sullivan County Legislature, normally
  through the Management and Budget Committee, reviews the tentative budget. The
  Management and Budget Committee meet with commissioners, department heads, and
  external agencies to discuss their budget request and the County Manager's recommendation
  for their department or agency.
- The Sullivan County Legislature holds two public hearings on the tentative budget to obtain taxpayer comments.
- All line item changes are made through majority vote by the County Legislature.
- After the two public hearings and on or before December 20, the Legislature holds a meeting to consider the adoption of the budget.
- The County Legislature has established legal control of the budget at the departmental level of expenditures and revenues. Transfers within departments can be performed administratively so long as total revenues or total expenses are not increasing. Transfers that require increases in total revenues or total expenses require a majority vote of the Legislature.

#### **Capital Plan Budget Adoption and Amendment Process**

- During the month of March capital plan instructions are sent to County departments.
- During the month of May the capital plan department requests are submitted to the Management and Budget office.
- The Sullivan County Charter requires that the capital plan department requests are submitted to the Sullivan County Legislature no later than June 1.
- During the months of July, August, September, and October, the Capital Planning and Budgeting Committee meet with commissioners, department heads, and external agencies to discuss their budget request.
- The County Manager includes the tentative capital budget in the operating budget submission to the Legislature. This is submitted no later than October 21.
- During the period of October 21 through December 20, the Sullivan County Legislature, through
  the Capital Planning and Budgeting Committee, reviews the tentative capital budget. The
  Management and Budget Committee meet with commissioners and department heads to
  discuss their budget request and the County Manager's recommendation for their department.
- The Sullivan County Legislature holds two public hearings on the tentative capital budget to obtain taxpayer comments.
- All line item changes are made through majority vote by the County Legislature.
- After the two public hearings and on or before December 20, the Legislature holds a meeting to consider the adoption of the capital budget.
- The County Legislature has established legal control of the capital budget at the project level of
  expenditures. Transfers within projects can be performed administratively so long as total
  expenses do not increase. Transfers that require increases in total expenses require a twothirds majority vote of the Legislature.

#### Sullivan County Fund Structure & Categories

- A. **Governmental Funds:** Governmental funds are those through which most general government functions are financed. The acquisition, use of balances of expendable financial resources, and the related liabilities are accounted for through governmental funds. The following are the County's Major governmental funds:
  - a. General Fund: The general fund constitutes the primary operating fund of the County and is used to account for and report all financial resources not accounted for and reported in another fund.
  - b. **Special Revenue Funds:** Special Revenue Funds are used to account for and report the proceeds of specific revenue sources that are restricted or committed to expenditures for specified purposes other than debt service or capital projects.
    - i. County Road Fund: The County road fund is used to account for the maintenance and repair of County roads and bridges and snow removal costs, as defined in New York State Highway Law, and is funded by New York State Revenue and local support.
    - ii. Refuse and Garbage Fund: The refuse and garbage fund is used to account for the activity of the County's solid waste operations, and is funded primarily by user fees.
  - c. **Capital Projects Fund:** The capital projects fund is used to account for and report financial resources that are restricted, committed, or assigned to expenditures for capital outlay, including the acquisition or construction of major capital facilities and other capital assets, other than those financed by proprietary funds.

The following are the non-major governmental funds:

- d. **Special Revenue Funds:** Special Revenue Funds are used to account for and report the proceeds of specific revenue sources that are restricted or committed to expenditures for specified purposes other than debt service or capital projects.
  - i. Road Machinery Fund: The road machinery fund is used to account for the purchase, repair and maintenance of highway machinery, tools and equipment for the construction, purchase and maintenance of buildings for the storage and repair of highway machinery and equipment.
  - ii. **Community Development Fund:** The community development fund is used to account for projects financed by entitlements from the U.S. Department of Housing and Urban Development.

- e. **Debt Service Fund:** The debt service fund is provided to account for and report financial resources that are restricted, committed, or assigned to expenditures for principal and interest and for financial resources that are being accumulated for principal and interest maturing in future years.
- B. Proprietary Funds: Proprietary funds include enterprise and internal service funds.
  - a. Enterprise Funds: Enterprise funds are used to account for operations that are financed and operated in a manner similar to private enterprises or where the governing body has decided that periodic determination of revenues earned, expenses incurred and/or net income is necessary for management accountability. Enterprise funds are used to account for operations that provide services to the public.
    - i. Sullivan County Adult Care Center: The Adult Care Center is a skilled nursing facility established and operated under provisions of Article 6 of the General Municipal Law.
    - ii. Sullivan County Tobacco Asset Securitization Corporation: The Sullivan County Tobacco Securitization Corporation holds bonds that are payable by revenues from tobacco manufacturers that participated in the Master Settlement Agreement.
  - b. Internal Service Funds: Internal service funds are used to account for those operations that provide services to other departments or agencies of the government, or to other governments, on a cost reimbursement basis.
    - i. Workers' Compensation Benefits Fund: The Workers' Compensation Fund is used to account for the revenues and expenses of all of the participating jurisdictions in the plan.
    - ii. **Self-Insured Dental Fund:** The Self-Insured Dental Fund is used to account for the expenses and revenues of the County's dental plan for employees.
- C. **Fiduciary Funds:** Fiduciary funds are used to account for assets held by the County in an agency capacity on behalf of others.
  - a. **Trust and Agency:** The trust and agency fund is used to account for payroll withholdings and various other deposits that are payable to other individuals or entities.

#### **Funds Subject to Appropriation**

The Sullivan County operating budget includes the General Fund (A), County Road Fund (D), Refuse and Garbage Fund (CL), Road Machinery Fund (DM), Debt Service Fund (V), and the Sullivan County Adult

Care Center Fund (EI). The Workers' Compensation Fund budget is adopted by the Legislature separate from the operating budget. The Sullivan County Tobacco Asset Securitization Corporation has a board, separate and distinct, from the Sullivan County Legislature, which adopts their own budget on an annual basis. The Community Development Fund budget is determined by grant related revenue that is accepted through resolution by the Sullivan County Legislature. The Capital Project Fund budget is determined by the adoption of the capital plan and through bond resolutions or transfers of money from other funds.

# **Basis of Budgeting**

The governmental funds (A, D, CL, DM, and V) are budgeted and recorded in the financial statements based upon the modified accrual basis of accounting. Revenue is recognized as soon as they are both measurable and available. Revenue is considered to be available when it is collectible within the current period or soon enough thereafter to pay liabilities of the current period. A ninety day availability period is used for revenue recognition for all governmental fund revenue except property taxes. Property taxes are considered to be available if collected within sixty days of the fiscal year end. Expenditures generally are recoded when a liability is incurred. However, certain expenditures, such as debt services expenditures, compensated absences, certain pension costs, landfill closure costs, certain claims and postemployment benefit obligation are recorded only when payment is due.

The proprietary fund (EI) is budgeted on a modified accrual basis of accounting. The audited financial statements are recorded on a full accrual basis. The budget does not appropriate money for future debt service payments, the unfunded portion of post-retirement benefits, future pension obligation, and depreciation. Under a full accrual basis of accounting revenue is recorded when earned and expenses are recorded when a liability is incurred, regardless of the timing of related cash flows.

# **Financial Policies**

# **Capital Budget and Planning**

The Sullivan County Legislature has adopted a Capital Planning & Budget Policy (resolution 322 of 2007) which shall be a plan of capital projects proposed to be undertaken during the succeeding six-year period.

# Policy:

- The County Manager shall annually cause the Capital Program to be prepared and shall submit said Capital Program to the County Legislature together with the Tentative Budget.
- The Capital Program shall be a plan of capital projects proposed to be undertaken during the succeeding six-year period.
- The Capital Program shall be arranged in such a manner as to indicate the order of priority of each project, and to state for each project:
  - o a description of the proposed project and the estimated total cost thereof;
  - the proposed method of financing, indicating the amount proposed to be financed by direct budgetary appropriation or duly established reserve funds; the amount, if any, estimated to be received from the federal and/or state governments; and the amount to be financed by the issuance of obligations, showing the proposed type or types of obligations, together with the period of probable usefulness for which they are proposed to be issued;
  - o an estimate of the effect, if any, upon operating costs of the municipal corporation within each of the three fiscal years following completion of the project.
- The Tentative Budget shall include the amount proposed for the Capital Program to be financed by direct budgetary appropriation during the fiscal year to which such Tentative Budget pertains.
- There shall be included in the budget message, if any, a general summary of the financial requirements for the Capital Program for the fiscal year to which the budget message relates.
   Additional comments and recommendations of any other board, officer or agency may also be included in the budget message.
- The County Legislature shall annually, as applicable, adopt the Capital Program after review and revisions, if any. The provisions of any law relating to a public hearing on the tentative budget, and to the adoption of the budget, shall apply to the Capital Program.
- At any time during the fiscal year for which the Capital Program was adopted, the County
  Legislature by the affirmative vote of a majority of its total membership, may amend the Capital
  Program by adding, modifying or abandoning capital projects, or by the affirmative of two-thirds
  of its total membership, may modify the methods of financing. No capital project shall be
  authorized or undertaken unless it is included in the Capital Program as adopted or amended.
- Nothing in this section shall be construed to authorize the County to incur indebtedness for which obligations may be issued except as provided by the Local Finance Law.

## **Debt Management & Investment**

The Sullivan County Legislature has adopted an Investment and Debt Management Policy (resolution 180 of 2013) which aims to standardize and support the issuance and management of debt by the County of Sullivan ("County"). Their primary objective is to establish conditions for the use of debt and to create procedures and policies that minimize the County's debt service and issuance costs, maintain the highest practical credit rating, and provide full and complete financial disclosure and reporting. The policies apply to all general obligation debt issued by the County.

## Purpose:

The County recognizes that the foundation of any well-managed debt program is a comprehensive debt policy. A debt policy sets forth the parameters for issuing debt and managing outstanding debt. It provides guidance to decision makers regarding the timing and purposes for which debt may be issued, types and amounts of permissible debt, methods of sale that may be used and structural features that may be incorporated. The debt policy should recognize a binding commitment to full and timely repayment of all debt as an intrinsic requirement for entry into capital markets. Adherence to a debt policy helps to ensure that a government maintains a sound debt position and that credit quality is protected. Adoption of and compliance with a sound debt policy bestows significant benefits including:

- The enhancement of the quality of decisions by imposing order and discipline;
- The promotion of consistency and continuity in decision making;
- The expression and demonstration of commitment to long-term financial planning objectives;
- The enhancement of the County's profile and recognition and for fiscal responsibility by the rating agencies and the general public in reviewing the credit quality of the County.

#### **Fund Balance**

The Sullivan County Legislature has adopted a Fund Balance Policy (resolution 198 of 2013) which targets a specific fund balance level in the General Fund to ensure accounting and fiscal stability. The fund balance policy is important because:

- Fund balance size and stability are important factors to credit markets when they determine the credit rating of Sullivan County debt instruments, which in turn affects the interest rate that taxpayers must pay for borrowed funds for many years;
- An adequate fund balance enables the County to respond to unforeseen negative events and to level out the impact of those events on taxpayers and service-delivery recipients;
- An adequate fund balance makes possible a cash position that is viewed by credit markets as healthy and avoids unnecessary staff time for accounting;
- Adequate reserves avoid the costs of borrowing, and generate interest earnings;
- Fund balance policy should ensure the County maintains adequate fund balance and reserves to provide the capacity to provide sufficient cash flow for daily financial needs, and to provide adequate reserves to offset significant economic downturns or revenue shortfalls.

All of the above results in lower taxes over the long run. Proposals to reduce the fund balances below target levels in order to avoid higher taxes should always be viewed in this light, lower taxes once can meant repeated future tax increases.

## Policy:

- When resources have been spent, the County deems that they have been first spent from the highest constraint level available; therefore, they are considered to have been spent in the following order: restricted, committed, assigned and unassigned.
- The County will maintain an adequate fund balance in its general fund to provide flexibility and to mitigate current and future risks (e.g., revenue shortfalls and unanticipated expenditures), to ensure stable tax rates, to provide for one time opportunities, and to retain favorable credit ratings. The County will endeavor to maintain assigned and unassigned fund balance in its general fund of five percent (5%) of regular general fund operating expenditures.
- The actual level of fund balance in the County's general fund is determined in its annual financial statement, several months after the end of the fiscal year. The County's budgeting process, which culminates both in the establishment of the following year's tax rate and the use of any appropriated fund balance, begins approximately two years in advance of the financial statement that will show the budgets results. Because of this time lag and because of the uncertainties of the budgeting process (such as the amounts of appropriated fund balance actually used each year), it is not possible to guarantee in advance a specific level of fund balance at the close of any fiscal year.

#### **Operating Budget**

The County must adopt an operating budget no later than December 20 of the year immediately preceding the fiscal year for which the document is developed. The Operating Budget is developed with the following guidelines:

- Maintain at least 5% fund balance levels in the General Fund in accordance with the adopted Fund Balance Policy.
- The County will rely on internally generated funds and/or grants and contributions from other governments (i.e. federal, state and local) to finance its capital needs whenever available. Debt will be issued for a capital project when it is an appropriate means to achieve a fair allocation of costs between current and future beneficiaries.
- Adopt operating budgets that are balanced and that limit the reliance of one-shot revenues to fund ongoing expenditures.
- Continually address fees for services to ensure that they are adequately funding operations.
- Strive to submit a budget that is at or lower than the New York State imposed Tax Cap.
- Budget revenues and expenses conservatively, so as to not create budget shortfalls.

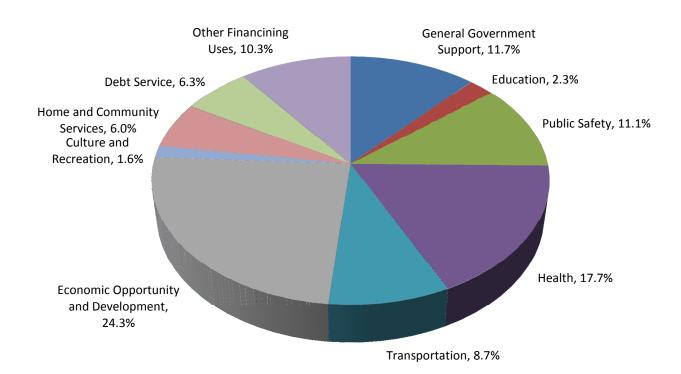
## **Long-Range Financial Planning**

Long range financial planning allows the County to evaluate the long term impacts of present day decisions. Long range financial planning is achieved through the following:

- Include a 6 year multiyear budget as part of the Tentative Operating Budget, incorporating projected revenues and expenses and debt service costs associated with the Tentative Capital Budget.
- Include a 6 year multiyear capital budget as part of the Tentative Operating Budget.
- Maintain adequate fund balance levels in the General Fund in accordance with the adopted Fund Balance Policy.
- Analyze services provided by the County to determine where cost efficiencies and/or consolidation of services can be implemented.
- Analyze services provided to determine potential of shared services with other municipalities.
- Continually monitor the local, regional, and national economy to determine any potential impacts on economically sensitive revenues.
- Analyze the impact and affordability of debt issuance in relation to the New York State Constitutional Debt Limit.
- Analyze the impact and affordability of the tax levy in relation to the New York State Constitutional Tax Limit.
- Strive to adopt an operating budget that stays within the New York State Tax Cap while maintaining vital services.

# Fiscal Summary

# Total Appropriations by Function 2017 Tentative Budget



	General Fund		Special Revenue Fund (Refuse and Garbage)	•	Road Machinery Fund	Debt Service Fund	Total All Funds
Expenditures - By Function							
General Government Support	29,025,152	-	-				29,025,152
Education	5,800,000	-	-				5,800,000
Public Safety	26,690,742	802,440	-				27,493,182
Health	26,203,052	-	-	17,433,970			43,637,022
Transportation	1,795,342	15,612,096	-		4,060,164		21,467,602
Economic Opportunity and Development	59,941,775	-	-				59,941,775
Culture and Recreation	3,915,434	-	-				3,915,434
Home and Community Services	1,954,309	-	12,789,218				14,743,527
Debt Service	330,000	1,836,000	385,152	590,292	243,168	12,160,068	15,544,680
Other Financining Uses	20,952,487	3,600,222	-		1,002,893		25,555,602
Total Expenditures	\$ 176,608,293	\$21,850,758	\$13,174,370	\$18,024,262	\$5,306,225	\$ 12,160,068	\$ 247,123,976

# **Expenses**

The following operational expenses represent those areas with significant, recurring increases that will impact the 2017 Operating budget as well as future budgets.

## **Employee Related Costs**

Employee related costs total \$95.8 million and represent 44.2% of total appropriations. Salaries and Wages total \$56.3 million and employee benefits total \$39.5 million. Employee benefits as a percentage of wages equal 70.5%.

The elevated and rapidly increasing cost of benefits has made it difficult to be able to adequately compensate our County employees while holding spending to a level that is responsible to the taxpayers of Sullivan County. However, union and county representatives have maintained a dialogue, and I am pleased to say that as of the submission of this document five of our six union contracts are currently settled. Salaries are budgeted to increase by 2% for represented employees and 5% for non-represented employees in 2017 over 2016 levels.

The County has worked with the Unions to address specific titles and individuals on a case by case basis, resulting in various upgrades and additions of positions to increase capacity in departments that required it in order to fulfill their respective missions. Despite these adjustments there is still more to do. As contracts are set to expire at the end of 2017 we must look to analyze both internal discrepancies and the competitiveness of the salaries offered to our employees. With the expectation of thousands of more jobs being available in the near future, it is vital we analyze this issue to remain competitive, allowing us to attract and retain qualified individuals.

Sullivan County participates in the New York Health Insurance Plan (NYSHIP). This plan (or a plan that is comparable) is required to be provided to County employees as detailed in the various collective bargaining agreements. NYSHIP administers the program and determines the applicable employer contribution rates. The tentative budget is anticipating an 11% increase in contribution rates active employees and a 4.97% increase in contribution rates for retired employees for 2017. The 2016 budget anticipated total employer contributions of \$21.75 million. The 2017 tentative budget anticipates contributions of \$22.70 million representing an increase of \$1.04 million.

Sullivan County employees are participants in the New York State Retirement System. The New York State Comptroller is the sole trustee of the plan. He and his office administer the program and set employer contribution rates as a percentage of payroll, with a goal of ensuring that the plan is fully funded. The plan is heavily invested in the stock and bond markets. As these markets underperform employer contribution rates can increase dramatically. This was evidenced during the last global recession when contribution rates went from the low single digits to over twenty percent. The tentative budget appropriates \$9.6 million for pension contributions. This represents an average contribution rate of 17.1% of payroll.

Sullivan County along with all of the towns and villages in the county are part of a self-insured Worker's Compensation plan. Total plan contributions from all entities for the year are set at \$4.82 million. This represents a dollar decrease of \$435,023 from 2016, or -8.27%. Total plan contributions are set based upon estimated claim expenses and administrative costs. The County's portion of the plan costs is \$2.61 million.

**County of Sullivan Employee Workforce Costs** 

2012-2016 Adopted Budgets - 2017 Tentative Budget

Envelope Contra	2012	2042	204.4	2045	2016	2017	Fire Value	A Val La .
Employee Costs	2012	2013	2014	2015	2016	2017	Five Yr Inc	Avg Yrly Inc
Salaries and Wages								
Salaries	47,266,699	47,484,350	49,114,595	48,754,371	50,363,101	52,310,394	5,043,695	2.13%
Overtime	1,722,485	1,558,078	1,541,850	1,659,048	1,908,500	2,011,150	288,665	3.35%
Longevity	1,212,020	1,253,755	1,243,430	1,238,260	1,218,750	1,168,990	(43,030)	-0.71%
Shift Differential	413,374	437,474	412,801	408,597	384,151	307,265	(106,109)	-5.13%
Other Pay	571,177	332,291	262,410	286,155	554,645	500,887	(70,290)	-2.46%
Total Salaries and Wages	51,185,755	51,065,948	52,575,086	52,346,431	54,429,147	56,298,686	5,112,931	2.00%
Employee Benefits								
Health Insurance								
Active Employees	13,597,661	13,838,584	14,646,057	15,248,503	16,724,164	17,453,045	3,855,384	5.67%
Retireed Employees	4,342,461	4,434,515	4,475,017	4,657,203	5,124,093	5,338,272	995,811	4.59%
Buyout	112,500	118,500	102,750	93,750	79,500	87,000	(25,500)	-4.53%
Pension	5,967,036	7,097,858	7,990,447	8,545,052	8,830,039	9,614,327	3,647,291	12.22%
Workers Comp	2,534,798	2,492,357	2,560,961	2,617,131	2,828,644	2,609,013	74,215	0.59%
FICA& Medicare	3,936,791	3,892,976	4,053,482	4,018,390	4,204,563	4,313,785	376,994	1.92%
Disability	128,630	125,180	92,079	156,964	164,041	114,755	(13,875)	-2.16%
Unemployment	58,000	61,000	-	-	40,000	-	(58,000)	-20.00%
Other	-	339	525	2,621	1,152	-	-	0.00%
Total Employee Benefits	\$30,677,877	\$32,061,309	\$33,921,318	\$35,339,614	\$37,996,196	\$39,530,197	\$ 8,852,320	5.77%
Total Salaries and Wages	\$81,863,632	\$83,127,257	\$86,496,404	\$87,686,045	\$92,425,343	\$95,828,883	\$13,965,251	3.41%

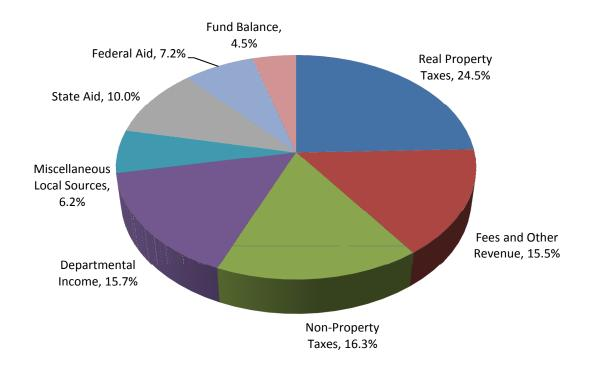
#### **New York State Mandates**

New York State mandates various programs that County governments must run. However the State does not fully fund the costs of the programs. Examples of such programs are the Early Intervention program in Public Health, Social Service Programs, and the County Jail. The costs of these mandates equal \$26.07 million. In addition to the requirement that each county maintain these programs, New York State bills its counties for a portion of the state's share of Medicaid. In 2017 that bill equals \$19.72 million. Mandated programs and our share of Medicaid costs represents 75% of the 2016 proposed tax levy.

## Other Proposed Non Positional Increases in Expenditures

- Veteran's Services Agency: \$10,000 for promotional purposes to enhance outreach efforts to veterans living in our community.
- Youth Bureau: \$10,000 increase in funding to support after school and summer programs for children.
- Soil and Water Conservation District: \$20,000 increase in funding to support operations.
- Discretionary Program funding: \$250,000
- Economic Development, GIS Program: \$50,000 for upgraded software
- Economic Development: \$100,000 for Sullivan County Land Bank
- Economic Development: \$100,000 to work with towns in addressing blight and beautification efforts
- Employee Wellness: \$56,000 to develop a comprehensive employee wellness program
- Solid Waste: Increase of 300 tons to a total of 1000 tons for the municipal cleanup program

# Total Revenues by Type 2017 Tentative Budget



			Special Revenue		Road		
		· ·	Fund (Refuse		Machinery	Debt Service	Total All Each
-	General Fund	Fund	and Garbage)	Fund (ACC)	Fund	Fund	Total All Funds
Revenues							
Real Property Taxes	61,330,254	-	-	-	-	-	61,330,254
Fees and Other Revenue	8,290,389	14,043,432	480,000	315,535	3,566,907	12,160,068	38,856,331
Non-Property Taxes	40,662,000	-	-	-	-	-	40,662,000
Departmental Income	20,309,675	-	6,199,500	11,819,399	900,000	-	39,228,574
Miscellaneous Local Sources	4,394,302	100,000	5,795,000	5,315,578	2,000	-	15,606,880
State Aid	20,933,802	4,123,000	32,500	-	-	-	25,089,302
Federal Aid	17,903,947	134,375	-	-	-	-	18,038,322
Fund Balance	5,733,924	3,449,951	667,370	573,750	837,318	-	11,262,313
Total Revenues	\$ 179,558,293	\$21,850,758	\$13,174,370	\$18,024,262	\$5,306,225	\$12,160,068	\$ 250,073,976

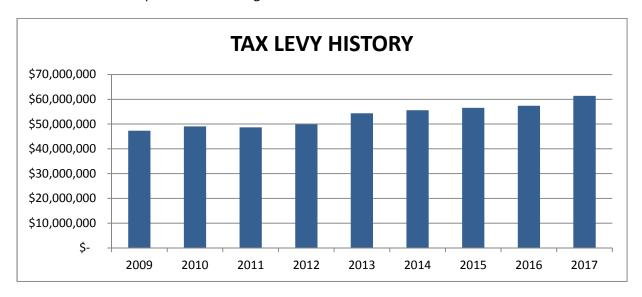
# Revenue

# **Property Tax**

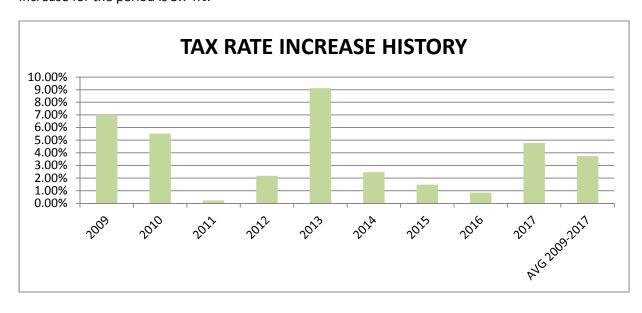
Property Taxes are the largest source of revenue for the County and the only primary revenue that we have direct control over.

The proposed property tax levy for 2017 is \$61,386,989 and the tax rate per thousand is 11.74. This represents a tax rate increase of 4.77% as compared to the 2016 adopted budget. For every \$100,000 worth of assessment the annual increase in taxes would be \$53.43 or \$4.45 per month.

The tax levies for the period 2009 through 2017 are listed below.



The tax rate increases for the period 2009 through 2017 are listed below. The average annual tax rate increase for the period is 3.74%.



#### New York State Tax Cap – Tax Levy/Tax Rate

On June 24, 2011 the New York State Property Tax Cap program was enacted and became effective for the 2012 Sullivan County Budget. The law was recently extended by New York State for another five year period. The law requires that municipalities raise taxes no more than 2 percent or the rate of inflation, whichever is less. The County cannot legally adopt a budget that has a tax levy above the tax cap threshold unless a two thirds majority of the Legislature has enacted a local law for such a purpose. The Legislature has adopted a tax cap override for the 2017 budget due to the anticipated construction of a new county jail. There are other factors that can result in an actual levy growth higher than 2 percent or inflation. Examples could be an increase in the quantity change factor for the county or a change in Payment in Lieu of Taxes. The allowable tax levy growth for Sullivan County since the law has been enacted has consistently and rather dramatically fallen from a high of 2.5% to a low of 1.53% for 2017. Increasing the tax levy up to the tax cap would increase the levy by \$877,221. The Tentative Budget anticipates a growth in the levy of from \$57.4 to \$61.4 million.

#### Sales Tax

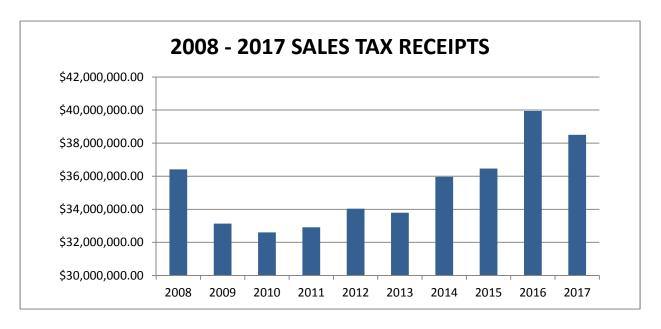
Sales tax is the County's second largest revenue source behind property taxes. Taxable sales in Sullivan County are charged an 8% sales tax rate. New York State and the County each retain 4%. The only exception to this is the State does not charge their portion of sales tax on clothing and footwear with a cost of under \$110. All Counties in New York State are authorized to charge a 3% sales tax. Every two years Sullivan County must request special State legislation to be able to continue to charge an additional 1%. The rate for Sullivan County increased from 3% to 3.5% on June 1, 2003. The rate increased again on June 1, 2007 from 3.5% to 4%.

The County collected \$36.46 million in sales tax in 2015. Through mid-October of 2016 the County has seen a \$2.51 million increase in collections as compared to 2016. At this percentage increase of 9.55% the County would collect approximately \$39.95 million in sales tax for 2016. If the County were to see no increase in collections as compared to 2015 through the end of the year we would still see an increase in total collections equaling \$38.97 million.

Sales tax receipts will reflect what is happening in the local economy as well as the national economy. Collections plummeted during the recent recession, dropping from a high of \$36.4 million to a low of \$32.6 million in 2010. With economic activity accelerating in the County sales tax has steadily been increasing.

The 2017 Tentative Budget anticipates \$38.50 million in sales tax. This is an increase of \$1.50 million over the 2016 adopted budget and represents an increase of 4.11%. Final 2016 figures will not be known until March of 2017 as we get final data from the State on 2016 taxable sales. For this reason it is prudent to not anticipate the full increase to \$39.95 million at this time. An overestimate of sales tax collections creates a compounding impact on the proposed budget and future budgets.

Historic sales tax collections are graphed below for the period that the County has had a 4% rate. 2008 through 2015 represent actual receipts. 2016 reflects collections of \$39.95 based upon the percentage increase we have seen through October. 2017 represents \$38.5 million as recommended in the proposed budget.



The 2016 budget is anticipating collecting \$38.5 million. As a point of reference the most recently adopted New York State budget anticipated a 3.8% increase for their fiscal year 2017 as compared to their fiscal year 2016 budget.<sup>1</sup>

It is likely that the County will see an increase in sales tax growth next year and in the future due to the economic prospects on the horizon. However, it is fiscally prudent to budget this revenue item relatively conservatively as it is sensitive to what is happening in the national and regional economy.

#### **National Economic Indicators**

- GDP
- Inflation
- Consumer Spending
- Consumer Debt load

# **Sullivan County Economic Indicators**

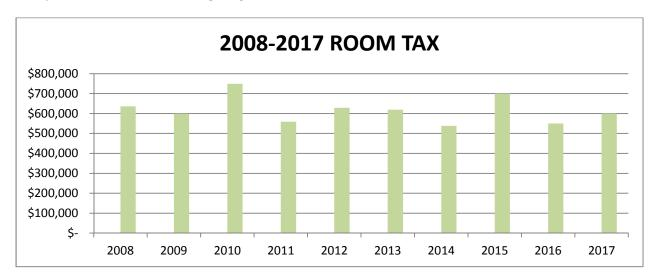
- Unemployment Rate
- Job Growth

<sup>&</sup>lt;sup>1</sup> http://publications.budget.ny.gov/budgetFP/FY2017FP.pdf

#### **Room Tax**

New York State Law allows the County to charge a 5% room and occupancy tax rate. This revenue stream is relatively stable and does not fluctuate significantly, at least historically. With more lodging facilities schedule to open in the near future it is certain this revenue stream will see a significant increase.

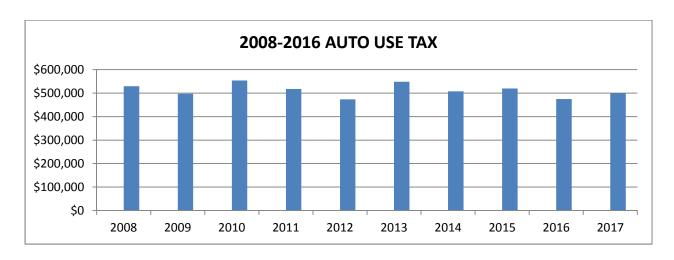
At least 85% of the money must be used to promote tourism related activities within the County. The 2016 Tentative Budget anticipates \$600,000. The following graph depicts 2008 through 2015 actual receipts and 2016 and 2017 budget figures.



### **Auto Use Tax**

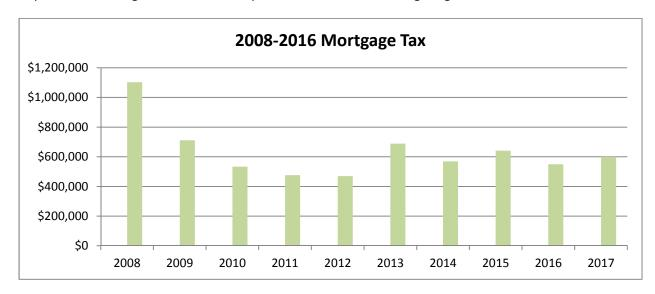
New York State Tax Law section 1201 (e) allows Counties to impose a vehicle use tax on individuals and businesses when registering a vehicle with the New York State Department of Motor Vehicles. In accordance with Tax Law section 1201 (e) Sullivan County imposes a fee of \$5 per year for vehicles weighing 3500 lbs. and under and \$10 per year for vehicles over 3500 lbs. In fiscal year 2015 Sullivan County received \$519,858 through this revenue source. The 2017 budget conservatively anticipates \$500,000. The following graph depicts 2008 through 2015 actual receipts and 2016 and 2017 budget figures.

Currently several Counties have been authorized by New York State to set their vehicle use tax at a rate higher than what is authorized in law. The three counties charge \$15 for vehicles weighing 3500 lbs. and under and \$30 per year for vehicles over 3500 lbs. If Sullivan were authorized to increase our fee to \$15 and \$30 we would receive over \$1,500,000 giving us an additional \$1,000,000 in revenue to be able to fund the repair and maintenance of our road and bridge infrastructure.



# **Mortgage Tax**

Sullivan County imposes a mortgage tax on mortgages issued for property located within Sullivan County. The tax rate is 1 percent of original principle. Principle that is refinanced is not taxed a second time. Similar to sales tax, mortgage tax is economically sensitive. In 2008 the County collected over \$1.1 million in mortgage tax. Since then, the County has experienced a dramatic reduction in mortgage tax collections. The collections have stabilized and growth is anticipated as the economy improves. The 2017 Tentative Budget takes a conservative approach and anticipates \$600,000. The following graph depicts 2008 through 2015 actual receipts and 2016 and 2017 budget figures.



## State Aid & Federal Aid

State Aid and Federal Aid are generally received by the County as reimbursement for providing services, most notably in the Division of Health and Family Services. Typically, the County receives this based upon units of service. The State and Federal government will reimburse the County for a percentage of what it costs to provide a specific service. The level of aid will go up and down in proportion to the

amount of services being provided. These revenues are continuously monitored and adjustments are made when funding methodologies change.

## **Departmental Income**

Various County departments collect fees for providing services. Fees range from tipping fees at the landfill to pavilion rental fees at various County parks. These fees are analyzed yearly to determine if they are competitive and appropriate for the service being provided. All fees in the 2017 Tentative Budget are being held constant as compared to 2016.

The other large portion of departmental income is revenues related to services provided in the health related programs. The County provides various health and mental health related services. The County charges fees for utilizing those services either to the individual or to an insurance carrier.

#### **Fund Balance**

Fund balance can be considered a source of funds to mitigate unforeseen cost increases or revenue shortfalls. Fund balance is useful in times of emergency or an economic downturn. It is generally recommended that between 5 and 15 percent of fund balance should be maintained as a percentage of appropriations.

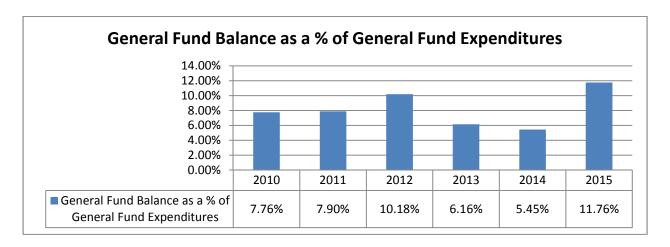
#### **FUND BALANCE DEFINITIONS:**

GASB has replaced the earlier reserved and unreserved fund balance classifications with the following ones:

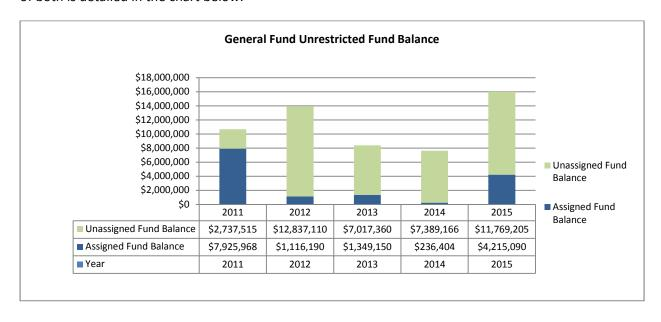
- A. **FUND BALANCE**: Consists of the measurement of available resources and represents the difference between total assets and total liabilities.
- B. **NONSPENDABLE:** Consists of assets that are inherently non-spendable in the current period either because of their form or because they must be maintained intact, including prepaid items, inventories, long-term portions of loans receivable, financial assets held for resale, and principle of endowments.
- C. <u>RESTRICTED</u>: Consists of amounts that are subject to externally enforceable legal purpose restrictions imposed by creditors, or laws and regulations of other governments; or through constitutional provisions or enabling legislation.
- D. **COMMITTED**: Consists of amounts that are subject to a purpose constraint imposed by a formal action of the government's highest level of decision-making authority before the end of the fiscal year, and the same level of formal action is required to remove the constraint.
- E. <u>ASSIGNED</u>: Consists of amounts that are subject to a purpose constraint that represents an intended use established by the government's highest decision-making authority, or by their designated body or official. The purpose of the assignment must be narrower than the purpose of the general fund, and in funds other than the general fund assigned fund balance represents the residual amount of fund balance.
- F. <u>UNASSIGNED</u>: Represents the residual classification for the government's general fund, and could report a surplus or a deficit. In funds other than the general fund, the unassigned classification should be used only to report a deficit balance resulting from overspending for the specific purposes for which amounts had been restricted, committed or assigned.

The 2015 audited financial statements detail that the county's total General Fund Assigned/Unassigned Fund Balance was \$15.98 million. Of that amount \$4.22 million is classified as Assigned, and \$11.77 million is classified as Unassigned. Total General Fund Expenditures in 2015 were \$135.93 million, resulting in 11.76% General Fund, Fund Balance as a percent of General Fund Expenditures. \$4.97 of unassigned fund balance is available above the required 5% threshold to be utilized for one-time expenditures or for the purposes of revenue in the 2017 budget.

The five year history of General Fund Balance as a percent of General Fund Expenditures is detailed in the below chart.



Unrestricted Fund Balance is made up of Assigned and Unassigned Fund Balance. The five year history of both is detailed in the chart below.



During the recession it was necessary to appropriate fund balance to avoid have to make drastic cuts in services and to avoid large tax increases. The 2017 budget appropriates \$3.14 million of unassigned

fund balance in the General Fund. There are appropriations of assigned fund balances for road surface treating, and landfill closure projects in the general fund. These are one time appropriations for a specific purpose and not used to offset general operating expenses. There is also an appropriation from the Debt Reserve in the General Fund to be utilized for making debt service payments and retiring all of our existing short-term debt. The Solid Waste Fund is appropriating fund balance to help support operations. The necessity to use fund balance in this fund will greatly diminish and not be needed as long term debt expires and is not replaced. It is anticipated that the Solid Waste Access fee will dramatically be reduced. The County Road Fund and Road Machinery Fund are appropriated fund balance to support their operations.

# 2017 Tentative Budget for Sullivan County

# Summary of Budget - All Funds

Total Appropriations - Excluding Interfund Items		217,105,669
Less: Estimated Revenues - Excluding Interfund Items	147,463,102	
Appropriated Fund Balance-Landfill Closure Appropriated Fund Balance-Road Machinery Fund Appropriated Fund Balance-County Road Appropriated Fund Balance-General Fund Appropriated Fund Balance-Refuse and Garbage Appropriated Fund Balance-Debt Reserve - General Appropriated Fund Balance-Debt Reserve - Tobacco Appropriated Fund Balance-Construstion Commitment	250,000 488,000 300,000 3,143,265 282,218 2,224,025 3,242,070 1,276,000	
	_	158,668,680
Real Property Tax Levy For Current Budget		58,436,989
Allowance for Jail - 2018 Debt Service Add: Allowance for Uncollectible Taxes*		2,200,000 750,000
Total Tax Levy	=	61,386,989
Medicaid Welfare Mandates Other State Mandates County Levy		22,370,012 7,043,117 19,027,712 12,946,148
*Tax Levy Delineation is required by Local Law #3 of 2011		

\*Chapter 350, Laws of 1978, effective 10/1/1978, requires counties to provide a reserve for taxes at least

equal

<sup>48</sup> 

# 2017 Adopted Budget for Sullivan County

# Summary of Budget - By Fund

	Total	General Fund	County Road Fund	Road Machinery Fund	Enterprise Fund Adult Care Center	Refuse & Garbage Fund	Debt Service Fund
Appropriations - Excluding Interfund Items	217,105,669	155,655,806	18,250,536	4,303,332	18,024,262	8,711,665	12,160,068
Interfund Appropriations	30,018,307	20,952,487	3,600,222	1,002,893		4,462,705	
Total Appropriations	247,123,976	176,608,293	21,850,758	5,306,225	18,024,262	13,174,370	12,160,068
Less: Estimated Revenues, other than Real Estate Taxes and excluding Interfund Items	147,463,102	111,994,115	4,859,475	902,000	17,450,512	12,257,000	
Interfund Revenue, etc.	30,018,307	500,000	13,541,332	3,566,907		250,000	12,160,068
Appropriated Fund Balance - Landfill Closure Appropriated Fund Balance - Road Machinery Appropriated Fund Balance - County Road	250,000 488,000 300,000	250,000	300,000	488,000			
Appropriated Fund Balance - General Fund Appropriated Fund Balance - Refuse & Garbage	3,143,265 282,218	3,143,265				282,218	
Appropriated Fund Balance - Debt Reserve - General	2,224,025	803,924	1,313,951	106,150			
Appropriated Fund Balance - Debt Reserve - Tobacco Appropriated Fund Balance - Construction Commitment	3,242,070 1,276,000	204,000 1,276,000	1,836,000	243,168	573,750	385,152	
Total Revenues, etc.	188,686,987	118,171,304	21,850,758	5,306,225	18,024,262	13,174,370	12,160,068
Appropriations to be raised by Real Property Tax	58,436,989	58,436,989					
Allowance for Jail - 2018 Debt Service	2,200,000	2,200,000					
Allowance for Uncollectible Taxes	750,000	750,000					
Total Tax Levy	61,386,989	61,386,989					
Medicaid	22,370,012						
Welfare Mandates	7,043,117						
Other State Mandates County Levy	19,027,712 12,946,148						

# 2017 Tentative Budget for Sullivan County

2017 TAX CAP CALCULATION		
2016 Tax Levy		\$59,528,834.00
Tax Base Growth Factor*	x	1.0046
	=	\$59,802,666.64
Estimated PILOTS in 2016	+	\$972,753.77
	=	\$60,775,420.41
Allowable Levy Growth (1.0068%)**	x	1.0068
	=	\$61,188,693.27
Estimated PILOTS in 2017	-	\$975,000.00
Maximum Tax Levy to remain within the cap	=	\$60,213,693.27
Allowable Increase in Tax Levy within the Tax Cap before chargebacks		\$684,859.27
Chargeback - 2017 Town Portion of Worker's Comp Costs	-	\$1,737,986.00
Chargebacks - Other (Estimated)	-	\$201,529.13
2017 Total Tax Levy Cap after chargebacks	=	\$58,274,178.14
2016 Total Tax Levy after chargebacks	-	\$57,396,957.00
Allowable Increase in Tax Levy within the Tax Cap after chargebacks		\$877,221.14
2017 Tentative Tax Levy		\$61,386,989.00
* Provided by NYS Taxation & Finance		
** Provided by NYS Comptroller's Office		

# **Summary of Financial Sources and Uses 2017 Tentative Budget**

			Special Revenue Fund				1
	General Fund	County Road Fund	(Refuse and Garbage)	Enterprise Fund (ACC)	Road Machinery Fund	Debt Service Fund	Total All Funds
Revenues							
Real Property Taxes	61,330,254	-	-	-	-	-	61,330,254
Other Tax Items	6,725,000	-	-	-	-	-	6,725,000
Non-Property Taxes	40,662,000	-	-	-	=	-	40,662,000
Departmental Income	20,309,675	-	6,199,500	11,819,399	900,000	-	39,228,574
Intergovernmental Charges	549,719	495,000	-	-	-	-	1,044,719
Use of Money and Property	108,870	-	-	6,000	-	-	114,870
Licenses and Permits	47,300	5,000	-	-	-	-	52,300
Fines and Forfeitures	249,500	1,000	-	-	-	-	250,500
Sales of Property and Compensation for Loss	110,000	1,100	230,000	-	-	-	341,100
Miscellaneous Local Sources	4,394,302	100,000	5,795,000	5,315,578	2,000	-	15,606,880
Interfund Revenue	-	-	-	309,535	-	-	309,535
State Aid	20,933,802	4,123,000	32,500	-	_	_	25,089,302
Federal Aid	17,903,947	134,375	-	-	_	_	18,038,322
Miscellaneous	,,-	-	_	_	_	_	-
Transfers	500,000	13,541,332	250,000	_	3,566,907	12,160,068	30,018,307
Other Financing Sources	-		-	_	-		-
Fund Balance	5,733,924	3,449,951	667,370	573,750	837,318	_	11,262,313
Total Revenues	\$ 179,558,293		\$ 13,174,370	\$ 18,024,262	\$ 5,306,225	\$ 12,160,068	
	, ,,,,,,,,,,,,,,,,,,,,,,,,,,,,,,,,,,,,,	, ,,,,,,,,,,,,,,,,,,,,,,,,,,,,,,,,,,,,,	-, ,-	-,-		,,	, ,,,,,,,,,,,,,,,,,,,,,,,,,,,,,,,,,,,,,
Expenditures - By Function							
General Government Support	29,025,152	-	-	-	-	-	29,025,152
Education	5,800,000	-	-	-	-	-	5,800,000
Public Safety	26,690,742	802,440	-	-	-	-	27,493,182
Health	26,203,052	-	-	17,433,970	-	-	43,637,022
Transportation	1,795,342	15,612,096	-	-	4,060,164	-	21,467,602
Economic Opportunity and Development	59,941,775	-	-	-	-	-	59,941,775
Culture and Recreation	3,915,434	-	-	-	-	-	3,915,434
Home and Community Services	1,954,309	-	12,789,218	-	-	-	14,743,527
Debt Service	330,000	1,836,000	385,152	590,292	243,168	12,160,068	15,544,680
Other Financining Uses	20,952,487	3,600,222	-	-	1,002,893	-	25,555,602
Total Expenditures	\$ 176,608,293	, ,	\$ 13,174,370	\$ 18,024,262	\$ 5,306,225	\$ 12,160,068	
Expenditures - By Category							
Personal Services	42,490,228	4,459,991	1,031,380	7,202,024	1,115,063	=	56,298,686
Fixed Equipment	1,083,000	-	399,000	-	129,000	-	1,611,000
Contracted Services	82,781,791	8,202,500	6,241,000	5,461,746	1,931,050	2,912	104,620,999
Employee Benefits	28,970,787	3,752,045	655,133	4,770,200	885,051	-	39,033,216
Debt Service	-	-	-	-	-	-	
Principal	200,000	1,800,000	377,600	578,639	238,400	7,615,862	10,810,501
Interest	130,000	36,000	7,552	11,653	4,768	4,541,294	4,731,267
Transfers	20,952,487	3,600,222	4,462,705	=	1,002,893	-	30,018,307
Total Expenditures	\$ 176,608,293	\$ 21,850,758	\$ 13,174,370	\$ 18,024,262	\$ 5,306,225	\$ 12,160,068	\$ 247,123,976
Fund Balance	25.001.170	4 54 - 000	4.000.001	(2.24: -==)	75-00-		
2016 Beginning Balance	26,901,450	1,517,080	1,062,321	(2,211,476)		-	
Appropriated Fund Balance	3,561,404	720,177	843,743	1,428,069	101,721	-	
2016 Surplus/(Deficit)	6,000,000	500,000	250,000	5,700,000	200,000	-	
Change in Balance	2,438,596	(220,177)	(593,743)	4,271,931	98,279	-	

# **Summary of Financial Resources and Uses 2015 - 2017**

\*in thousands of dollars

-																					
							Special Rev	enue Fund (	Refuse and												
<u>_</u>	G	ieneral Fun	d	Co	unty Road F	und		Garbage)		Ente	rprise Fund	(ACC)	Roa	d Machinery	Fund	D	ebt Service	Fund	1	Total All Fun	ds
	:	2016	2017		2016	2017		2016	2017		2016	2017		2016	2017		2016	2017		2016	2017
2	2015	Amended	Tenative	2015	Amended	Tenative	2015	Amended	Tenative	2015	Amended	Tenative	2015	Amended	Tenative	2015	Amended	Tenative	2015	Amended	Tenative
Α	Actual I	Budget	Budget	Actual	Budget	Budget	Actual	Budget	Budget	Actual	Budget	Budget	Actual	Budget	Budget	Actual	Budget	Budget	Actual	Budget	Budget
Revenues																					
Real Property Taxes	55,329	56,647	61,330	-	-	-	-	-	-	-	-	-	-	-	-	-	-	-	55,329	56,647	61,330
Other Tax Items	8,431	6,670	6,725	-	-	-	-	-	-	-	-	-	-	-	-	-	-	-	8,431	6,670	6,725
Non-Property Taxes	38,813	39,042	40,662	-	-	-	-	-	-	-	-	-	-	-	-	-	-	-	38,813	39,042	40,662
Departmental Income	18,440	20,796	20,310	-	-	-	5,265	5,218	6,200	12,609	11,819	11,819	765	900	900	-	-	-	37,078	38,734	39,229
Intergovernmental Charges	576	814	550	644	496	495	-	-	-	-	-	-	-	-	-	-	-	-	1,220	1,310	1,045
Use of Money and Property	153	59	109	1	-	-	0	-	-	2	6	6	0	-	-	3	-	-	159	65	115
Licenses and Permits	52	27	47	5	5	5	-	-	-	-	-	-	-	-	-	-	_	-	57	32	52
Fines and Forfeitures	259	281	250	-	-	1	-	-	-	-	-	-	-	-	-	-	-	-	259	281	251
Sales of Property and Comp. for Loss	415	536	110	1	1	1	221	255	230	-	-	-	-	_	-	-	-	-	638	792	341
Miscellaneous Local Sources	3,532	4,248	4,394	118	200	100	5.802	5.795	5.795	5	4.400	5,316	4	2	2	_	_	_	9,461	14,645	15,607
Interfund Revenue	-	-	-	_	_	-	-	-	-	285	314	310	_	_	_	_	_	_	285	314	
State Aid	18.458	20.785	20,934	2,717	3,394	4.123	139	33	33	-	_	-	_	_	_	_	_	_	21,314	24,212	
Federal Aid	13,736	18,259	17,904	1,706	623	134	-	_	_	-	_	_	_	_	_	153	_	_	15,595	18,882	18,038
Miscellaneous	-	-,	-	_	_	_	-	_	_	_	_	_	_	-	_	_	_	_	-	-	-
Transfers	365	500	500	11.806	14,078	13,541	1.100	250	250	74	_	_	3.994	3.893	3,567	8.637	8,733	12,160	25,976	27,453	30,018
Other Financing Sources	-	-	-	,	,	,	-,			0	_	_	-	-,	-,	-	-	,	0		-
Fund Balance	(2.695)	4.545	5.734	1.920	726	3.450	(311)	651	667	5.474	1.428	574	(472)	249	837	_	_	_	3.917	7.600	11.262
	( ) /	,	\$ 179,558	\$ 18,918	\$ 19,523	-,	(- /	\$ 12,202		-,	\$ 17,967		\$ 4,291	\$ 5,044		\$ 8,793	\$ 8.733	\$ 12,160	\$ 218,535	,	, -
	,,		, ,,,,,,,,,,,,,,,,,,,,,,,,,,,,,,,,,,,,,	,.	,.	. ,	. ,		,	,	. ,	,.	. , -	,.	, -,	,	,	. ,	, .,	,,.	
Expenditures - By Function																					
General Government Support	24,120	27,528	29,025	_	_	_	-	_	_	-	_	_	_	_	_	_	_	_	24,120	27,528	29,025
Education	5,314	5,750	5,800	-	-	-	-	-	-	-	-	_	-	-	-	-	-	-	5,314	5,750	5,800
Public Safety	24,849	26,248	26,691	679	791	802	-	_	_	-	_	_	_	_	_	_	_	_	25,528	27,039	
Health	23,850	25,363	26,203	_	-	-	-	-	-	18,424	17,754	17,434	-	-	-	-	-	-	42,274	43,117	
Transportation	1,172	1,649	1,795	15,083	15,413	15,612	-	-	-	· -	· -	· -	3,445	4,097	4,060	-	-	-	19,700	21,159	
Econ. Opportunity and Development	51,878	60,601	59,942	-	· -	-	-	_	_	-	_	_	-	-	-	_	_	_	51,878	60,601	59,942
Culture and Recreation	3,318	3,809	3,915	_	_	_	_	_	_	-	_	_	_	_	_	_	_	_	3,318	3,809	
Home and Community Services	1,336	1,834	1,954	-	-	-	11,106	12,103	12,789	-	-	_	-	-	-	-	-	-	12,442	13,937	
Debt Service	296	310	330	1,140	1,198	1,836	1,111	100	385	26	213	590	-	63	243	8,791	8,733	12,160	11,364	10,616	
Other Financing Uses	19,732	20,119	20,952	2,015	2,120	3,600		-	-		-	-	846	884	1,003	3	-,	-	22,595	23,123	
	-, -	\$ 173,210			\$ 19,523		\$ 12,217	\$ 12,202	\$ 13,174	\$ 18,451	\$ 17,967	\$ 18,024	\$ 4,291	\$ 5,044		\$ 8,793	\$ 8,733	\$ 12,160	\$ 218,534	\$ 236,679	
·															. ,				, ,		
Expenditures - By Category																					
Personal Services	38,136	41,091	42,490	3,948	4,132	4,460	946	1,010	1,031	6,772	7,039	7,202	989	1,148	1,115	_	_	_	50,791	54,419	56,299
Fixed Equipment	359	640	1,083	9	33	-, .50	-	250	399	13	330		40	132	129	-	-	_	420	1,385	
Contracted Services	72,828	83,111	82,782	8,685	8,657	8,203	5,202	5,394	6,241	7,358	5,460	5,462	1,654	1,938	1,931	20	4	. 3	95,746	104,565	
Employee Benefits	,	27,936	28,971	3,120	3,382	3,752	567	618	655	4,260	4,926	4,770	762	879	885	-		-	33,224	37,741	
Debt Service	24.514	27.930																			
	24,514	27,936	20,571	-	-	-,	-	-	-	· -	-	_	-	_	_	_	_	_	- 33,224	- 37,741	· -
Principal	-	-	-	-	-	-	-	-	-	17	204	- 579	-	- 60	- 238	- 6 728	- 7 019	-	-	-	-
Principal Interest	200	200	200	- 1,100 40	1,100	1,800	- 1,100	- 94 5	- 378 8	- 17 31	204	- 579 12	-	- 60 3	- 238 5	- 6,728 2.043	- 7,019 1.710	- 7,616	9,145	- 8,677	10,811
Principal Interest Transfers	-	-	-	1,100	-	-	-	- 94	- 378	17 31		- 579 12 -	- - - 846			- 6,728 2,043 3	- 7,019 1,710 -	- 7,616	-	-	10,811

# **Sullivan County Multiyear Budget**

2017 - 2022

	2017 Tentative Budget	2018	2019	2020	2021	2022
Revenues						
Real Property Taxes	61,330,254	62,556,859	63,807,996	65,084,156	66,385,839	67,713,556
Other Tax Items	6,725,000	6,725,000	6,725,000	6,725,000	6,725,000	6,725,000
Non-Property Taxes	40,662,000	43,580,205	44,778,661	46,010,074	47,275,351	48,575,423
Departmental Income	20,309,675	20,727,433	20,727,433	20,727,433	20,727,433	20,727,433
Intergovernmental Charges	549,719	812,150	812,150	812,150	812,150	812,150
Use of Money and Property	108,870	58,850	58,850	58,850	58,850	58,850
Licenses and Permits	47,300	27,300	27,300	27,300	27,300	27,300
Fines and Forfeitures	249,500	266,308	266,308	266,308	266,308	266,308
Sales of Property and Compensation for Loss	110,000	110,200	110,200	110,200	110,200	110,200
Miscellaneous Local Sources	4,394,302	4,248,257	4,248,257	4,248,257	4,248,257	4,248,257
Interfund Revenue	-	-	-	-	-	-
State Aid	20,933,802	20,933,802	20,933,802	20,933,802	20,933,802	20,933,802
Federal Aid	17,903,947	17,903,947	17,903,947	17,903,947	17,903,947	17,903,947
Miscellaneous	-	-	-	-	-	-
Transfers	500,000	400,000		-	-	-
Other Financing Sources	-	-	-	-	-	-
Casino Resort Mitigation Payment		-	6,500,000	6,500,000	6,500,000	6,500,000
Fund Balance	5,733,924	-	-	-	-	-
Total Revenues	\$ 179,558,293	\$ 178,350,311	\$ 186,899,904	\$ 189,407,477	\$ 191,974,437	\$ 194,602,226
Expenditures - By Category						
Personal Services	42,490,228	43,340,033	44,206,833	45,090,970	45,992,789	46,912,645
Fixed Equipment	1,083,000	1,083,000	1,083,000	1,083,000	1,083,000	1,083,000
Contracted Services	82,781,791	84,023,518	85,283,871	86,563,129	87,861,576	89,179,499
Employee Benefits	28,970,787	29,695,057	30,437,433	31,198,369	31,978,328	32,777,786
Debt Service	-	-	-	-	-	-
Principal	200,000	-	-	-	-	-
Interest	130,000	-	-	-	-	-
Transfers	20,952,487	21,266,774	21,585,776	21,909,563	22,238,206	22,571,779
Total Expenditures	\$ 176,608,293	\$ 179,408,381	\$ 182,596,913	\$ 185,845,030	\$ 189,153,899	\$ 192,524,710
	1					
Debt Schedule Additions/(Subtractions)						
Changes in Debt Payments - Existing Schedule	-	(213,534)	(649,991)	(1,181,955)	(1,238,349)	(1,285,902)
2017 Borrowing	-	834,477	834,477	834,477	834,477	834,477
2018 Borrowing	-	-	1,093,701	1,093,701	1,093,701	1,093,701
2019 Borrowing	-	-	-	1,188,300	1,188,300	1,188,300
2020 Borrowing	-	-	-	-	1,087,647	1,087,647
2021 Borrowing	-	-	-	-	-	1,044,246
Total New Debt - Tentative Capital Budget	-	834,477	1,928,178	3,116,478	4,204,125	5,248,371
Total Net New Debt Payment	\$ -	\$ 620,943	\$ 1,278,187	\$ 1,934,523	\$ 2,965,776	\$ 3,962,469

# Assumptions Used For Multiyear Budget

#### Revenues

- Real Property Tax: 2% Annual Growth
- Other Property Tax Items: 0% Growth
- Non-Property Tax Items: 2018 2.75% plus \$1.8 million (Casino Resort & Veria), 2018 2%, 2019 through 2022 2.75%
- Departmental Income: 0% based upon historic trend
- Intergovernmental Charges: 0% based upon historic trend
- Use of Money and Property: 0% based upon historic trend
- Licenses and Permits: 0% based upon historic trend
- Fines and Forfeitures: 0% based upon historic trend
- Sale of Property and Comp. for Loss: 0% based upon historic trend
- Misc. Local Sources: 0% based upon historic trend
- State and Federal Aid: 0%
- Transfers: \$500,000 in 2017 \$400,000 in 2018, then \$0 in 2019 through 2021.
- Casino Resort Mitigation Payment: 2018 through 2021 \$6.5 million based upon New York State
   Department of Budget estimates
- Fund Balance

### **Expenses:**

- Personal Services: 2% growth
- Fixed Equipment: 0%
- Contracted Services: 1.5% growth based upon historic average
- Employee Benefits: 2.5% growth based upon historic average
- Debt Service (BANs): Payments based upon proposed capital plan.
- Transfers: 3.9 % growth based upon historic average
- Debt Schedule: Payments based upon proposed capital plan

# Assessor's Report- 2016- Current Year File S495 Exemption Impact Report County Summary

RPS221/V04/L001
Date/Time -10/12/2016 15:24:30
Total Assessed Value 6,382,996,002

Equalized Total Assessed Value

9,368,147,947

Exemption Code	Exemption Name	Statutory Authority	Number of Exemptions	Total Equalized Value of Exemptions	Percent of Value Exempted
10100	SPEC DIST USED FOR PURPOSE ESTAB	RPTL410	69	21'126,490	0.23
10110	0/S SPEC DIST - SEWER OR WATER	RPTL410-a	8	450,023	0.00
12100	NYS - GENERALLY	RPTL404(1)	107	278,754,553	2.98
12350	PUBLIC AUTHORITY STATE	RPTL 412	10	481,005	0.01
13100	CO-GENERALLY	RPTL406(1)	77	84,301,113	0.90
13101	CO - GENERALLY	RPTL406(1)	42	2,014,173	0.02
13240	CO 0/S LIMITS - SEWER OR WATER	RPTL406(3)	1	148,068	0.00
13350	CITY- GENERALLY	RPTL406(1)	2	5,823,623	0.06
13500	TOWN- GENERALLY	RPTL 406(1).	338	80,586,022	0.86
13510	TOWN - CEMETERY LAND	RPTL446	9	150,469	0.00
13570	TOWN 0/S LIMITS - SPECIFIED USES	RPTL406(2)	5	926	0.00
13650	VG - GENERALLY	RPTL406(1)	87	13,362,483	0.14
13730	VG 0/S LIMITS - SPECIFIED USES	RPTL406(2)	3	222,614	0.00
13740	VG 0/S LIMITS - SEWER OR WATER	RPTL 406(3)	25	7,580,822	0.08
13741	VG 0/S LIMITS - SEWER OR WATER	RPTL406(3)	2	398,228	0.00
13742	VG 0/S LIMITS - SEWER OR WATER	RPTL406(3)	2	2,269,023	0.02
13800	SCHOOLDISTRICT	RPTL408	35	162,231,116	1.73
13850	BOCES	RPTL408	1	6,031,234	0.06
13870	SPEC DIST USED FOR PURPOSE ESTAB	RPTL410	66	19,514,631	0.21
13890	PUBLIC AUTHORITY - LOCAL	RPTL412	2	2,985,682	0.03
14100	USA- GENERALLY	RPTL400(1)	9	7,012,480	0.07
14110	USA- SPECIFIED USES	STATE L 54	8	2,215,709	0.02
18020	MUNICIPAL INDUSTRIAL DEVAGENCY	RPTL412-a	187	243,937,977	2.60
18060	URBAN REN: OWNER-MUN U RAGENCY	GEN MUNY 555 & 560	1	29,764	0.00
18080	MUN HSNG AUTH-FEDERALIMUN AIDED	PUB HSNG L 52(3)&(5)	4	5,935,556	0.06
21600	RES OF CLERGY - RELIG CORP OWNER	RPTL462	15	2,040,506	0.02
25110	NONPROF CORP - RELIG(CONST PROT)	RPTL420-a	525	271,546,003	2.90
25120	NONPROF CORP- EDUCL(CONST PROT)	RPTL420-a	177	155,961,807	1.66
25130	NONPROFCORP-CHAR ONSTPROD	RPTL420-a	51	25,920,167	0.28
25210	NONPROF CORP - HOSPITAL	RPTL420-a	6	47,921,376	0.51
25220	NONPROF CORP-CEMETERY	RPTL 420(1)(a)	5	84,848	0.00
25230	NONPROF CORP - MORAL/MENTAL IMP	RPTL420-a	76	29,713,776	0.32
25300	NONPROF CORP - SPECIFIED USES	RPTL420-b	47	19,393,109	0.21

# Assessor's Report - 2016 - Current Year File S495 Exemption Impact Report County Summary

9,368,147,947

RPS221N04/L001 Date/Time -10/12/2016 15:24:30 Total Assessed Value 6,382,996,002

Equalized Total Assessed Value

Exemption Code	Exemption Name	Statutory Authority	Number of Exemptions	Total Equalized Value of Exemptions	Percent of Value Exempted
25600	NONPROFIT HEALTH MAINTENANCE ORG	RPTL 486-a	2	518,426	0.01
26050	AGRICULTURAL SOCIETY	RPTL450		361,842	0.00
26100	VETERANS ORGANIZATION	RPTL452	8	790,093	0.01
26250	HISTORICAL SOCIETY	RPTL444	1	90,933	0.00
26400	INC VOLUNTEER FIRE CO OR DEPT	RPTL 464(2)	20	7,110,297	0.08
27350	PRIVATELY OWNED CEMETERY LAND	RPTL446	189	3,800,130	0.04
28100	NOT-FOR-PROFIT HOUSING CO	RPTL422		3,885,455	0.04
28120	NOT-FOR-PROFIT HOUSING CO	RPTL422	1	575,682	0.01
29700	PROP WITHDRAWN FROM FORECLOSURE	RPTL 1138	10	517,753	0.01
32252	NYS OWNED REFORESTATION LAND	RPTL 534	7	971'194	0.01
32301	NYS LAND TAXABLE FOR SCHOOL ONLY	RPTL 536	12	1,480,472	0.02
33201	TAX SALE - COUNTY OWNED	RPTL406(5)	364	18,489,322	0.20
33701	TAX SALE - VG OWNED	RPTL 406(5)	9	396,438	0.00
41101	VETS EX BASED ON ELIGIBLE FUNDS	RPTL 458(1)	100	2,365,244	0.03
41120	ALT VET EX-WAR PERIOD-NON-COMBAT	RPTL 458-a	1,342	25,607,032	0.27
41121	ALT VET EX-WAR PERIOD-NON-COMBAT	RPTL 458-a	42	787,657	0.01
41122	ALT VET EX-WAR PERIOD-NON-COMBAT	RPTL 458-a	1	27,000	0.00
41130	ALT VET EX-WAR PERIOD-COMBAT	RPTL 458-a	1,057	3,089,993	0.35
41131	ALT VET EX-WAR PERIOD-COMBAT	RPTL 458-a	32	994,042	0.01
41140	ALT VET EX-WAR PERIOD-DISABILITY	RPTL 458-a	446	13,753,624	0.15
41141	ALT VET EX-WAR PERIOD-DISABILITY	RPTL 458-a	9	344,797	0.00
41145	ALT VET EX-WAR PERIOD-DISABILITY	RPTL 458-a		4,251	0.00
41160	COLD WAR VETERANS (15%)	RPTL 458-b	1	0	0.00
41161	COLD WAR VETERANS (15%)	RPTL 458-b	259	3,038,963	0.03
41162	COLD WAR VETERANS (15%)	RPTL 458-b	82	956,867	0.01
41171	COLD WAR VETERANS (DISABLED)	RPTL 458-b	26	439,425	0.00
41172	COLD WAR VETERANS (DISABLED)	RPTL458-b	2	52,803	0.00
41300	PARAPLEGIC VETS	RPTL 458(3)	1	191,591	0.00
41400	CLERGY	RPTL460	18	37,974	0.00
41690	VOLUNTEER FIREFIGHTERS AND AMBULANCE	RPTL 466-c,d,e,f,g,h&i	208	608,577	0.01
41691	VOLUNTEER FIREFIGHTERS AND AMBULANCE	RPTL 466-c,d,e,f,g,h&i	66	205,782	0.00
41692	VOLUNTEER FIREFIGHTERS AND AMBULANCE	RPTL 466-c,d,e,f,g,h&i	9	27,000	0.00
41700	AGRICULTURAL BUILDING	RPTL483	80	3,725,340	0.04

## Assessor's Report - 2016 - Current Year File S495 Exemption Impact Report County Summary

RPS221N04/L001 Date/Time -10/12/2016 15:24:30 Total Assessed Value 6,382,996,002

Equalized Total Assessed Value 9,368,147,947

Exemption Code	Exemption Name	Statutory Authority	Number of Exemptions	Total Equalized Value of Exemptions	Percent of Value Exempted
41720	AGRICULTURAL DISTRICT	AG-MKTS L305	1,020	47,611,287	0.51
41730	AGRIC LAND-INDIV NOT INAG DIST	AG MKTS L306	50	1,996,815	0.02
41800	PERSONS AGE 65 OR OVER	RPTL467	472	24,093,688	0.26
41801	PERSONS AGE 65 OR OVER	RPTL467	508	18,608,339	0.20
41802	PERSONS AGE 65 OR OVER	RPTL467	11	411,248	0.00
42100	SILOS, MANURE STORAGE TANKS,	RPTL483-a	55	831,526	0.01
42120	TEMPORARY GREENHOUSES	RPTL 483-c	9	239,006	0.00
44210	HOMEIMPROVEMENTS	RPTL 421-f .	76	1,619,688	0.02
44211	HOME IMPROVEMENTS	RPTL421-f	47	1,561'137	0.02
44212	HOME IMPROVEMENTS	RPTL421-f		11,111	0.00
46450	INCASSN OF VOLUNTEER FIREMEN	RPTL464(1)		6,852	0.00
47100	Mass Telecomm Ceiling	RPTL S499-qqqq	9	361,860	0.00
47200	RAILROAD- PARTIALLY EXEMPT	RPTL 489-dⅆ	6	22,493,552	0.24
47450	FOREST/REF LAND - FISHER ACT	RPTL480	26	2,023,286	0.02
47460	FOREST LAND CERTD AFTER 8/74	RPTL480-a	837	80,795,093	0.86
47610	BUSINESS INVESTMENT PROPERTY POST 8/5	RPTL485-b	62	3,221,801	0.03
47611	BUSINESS INVESTMENT PROPERTY POST 8/5	RPTL485-b	9	379,330	0.00
48100	URB DEVACTION AREA PROJECT	GEN MUNY L 696		3,923,136	0.04
48660	HOUSING DEVELOPMENT FUND CO	PH FI L 577,654-a	1	3,177,841	0.03
48670	REDEVELOPMENT HOUSING CO	P H FI L 125 & 127	4	6,147,435	0.07
49500	SOLAR OR WIND ENERGY SYSTEM	RPTL487	99	2,442,583	0.03
50000	SYSTEM CODE	STATUTORY AUTH NOT DEFINED	8	327,841	0.00
50001	SYSTEM CODE	STATUTORY AUTH NOT DEFINED	13	1,296,589	0.01

NYS - Real Property System County of Sullivan

# Assessor's Report - 2016 - Current Year File S495 Exemption Impact Report County Summary

RPS221N04/L001 Date/Time -10/12/2016 15:24:30 Total Assessed Value 6,382,996,002

Equalized Total Assessed Value

9,368,147,947

Exemption Code	Exemption Name	Statutory Authority	Number of Exemptions	Total Equalized Value of Exemptions	Percent of Value Exempted
50005	SYSTEM CODE	STATUTORY AUTH NOT DEFINED	4	1,463	0.00
	ions Exclusive of				
System Exemptions:			9,713	1,847,347,989	19.72
Total System	Exemptions:		25	1,625,893	0.02
Totals:			9,738	1,848,973,882	19.74
Values have b	,	Percentage of Value. The Exempt amounts do not take in	nto consideration, payn	nents in lieu of taxes or other payments	

for municipal services.

Amount, if any, attributable to payments in lieu of taxes:	

# **Authorized Position Counts By Department**

	2015 Adopted Position Counts	2016 Adopted Position Counts	2017 Recommended Position Counts
County Legislature <sup>1</sup>	12	12	11
District Attorney	19	20	20
Coroners	4.5	4.5	4.5
County Manager <sup>2</sup>	2	2	3
Audit and Control <sup>3</sup>	6	6	7
County Treasurer <sup>4</sup>	13	13	13
Management and Budget <sup>5</sup>	4.5	4.5	6.5
Grants Administration <sup>6</sup>	3	3	2
Risk Management <sup>7</sup>	4	4	5
Payroll <sup>8</sup>	3.5	3.5	3.5
Health Finance	13	13	13
Purchasing and Central Services	5	5	5
Real Property Tax Map	6	6	6
County Clerk - Main Unit	15.5	15.5	15.5
County Clerk - DMV	10	10	10
County Attorney <sup>9</sup>	7	7	7
Human Resources <sup>10</sup>	7	6	6
Elections	6	6	6
Records Management	2	2	2
Department of Public Works - Administration <sup>11</sup>	6	6	7
Department of Public Works - Buildings <sup>12</sup>	36	35	36
Management Information Systems 13	13	17	17
Public Safety Administration <sup>14</sup>	3	3	2.75
Public Safety Communication E911 <sup>15</sup>	19	19	20
Sheriff's Office - Patrol <sup>16</sup>	47	48	45
Sheriff's Office - Civil <sup>17</sup>	9.2	9.2	13.2
Sheriff's Office - Security <sup>18</sup>	6	6	8
Department of Probation	28	29	29
Sheriff's Office - Jail <sup>19</sup>	114.8	112.8	112.8
Fire Protection <sup>14</sup>	7	7	6.25
Department of Public Health Services <sup>20</sup>	78	78	79
Department of Community Services	59	64	64
Sullivan County International Airport <sup>21</sup>	6	6	5
Transportation <sup>22</sup>	17	17	18
Department of Family Services 23	173	184	188
Center for Workforce Development <sup>24</sup>	38	38	37

# **Authorized Position Counts By Department**

	2015	2016	2017
	2015	2016	2017
	Adopted	Adopted	Recommended
	Position Counts	Position Counts	Position Counts
Veterans Services	5	5	5
Consumer Affairs - Weights and Measures	1	1	1
Economic and Community Development 25	1	1	0
Department of Public Works - Parks and Recreation 26	33	33	34
Youth	1	1	1
Department of Aging <sup>27</sup>	29	30	31
Planning <sup>28</sup>	7	7	8
Human Rights Commission	1	1	1
Office of Sustainable Energy <sup>29</sup>	0	0	3
Department of Public Works - Solid Waste	18	18	18
Department of Public Works - Traffic Control	5	5	5
Department of Public Works - Engineering	11	11	11
Department of Public Works - Road Maintenance	56	57	57
Department of Public Works - Road Machinery	20	20	20
Sullivan County Adult Care Center <sup>30</sup>	180	182	181
Tota	l 3186	3210	3227

<sup>&</sup>lt;sup>1</sup>Eliminating one position - Legislative Employee.

<sup>&</sup>lt;sup>2</sup>Added position of Deputy County Manager to assist with oversight of the Division of Environmental, Sustainability, Parks and Beautification and also compliance issues

<sup>&</sup>lt;sup>3</sup>Added position of Staff Auditor to assist with oversight of internal controls countywide as recommended by the Audit Advisory Committee

<sup>&</sup>lt;sup>4</sup>Added position of Staff Accountant to assist County Treasurer in satisfying department wide needs with a focus on internal controls as recommended by the Audit Advisory Committee

<sup>&</sup>lt;sup>5</sup>Financial Analyst position moved from Grants Administration to Office of Management and Budget, providing financial support mainly to Grants Administration as well as other departments as needed; Additional Financial Analyst position added to provide financial support and oversight of other departments countywide as well as assisting with the preparation of the annual budget, as recommended by the Audit Advisory Committee.

<sup>&</sup>lt;sup>6</sup>Grant Writer position eliminated; Financial Analyst position created, but moved to the Office of Management and Budget to allow for greater flexibility in job duties in addition to a focus on the Grants Department

<sup>&</sup>lt;sup>7</sup>Created the position of Loss Prevention Coordinator to coordinate safety programs and activities for County Government and for establishing training and education programs to meet safety needs and control loss.

<sup>&</sup>lt;sup>8</sup>Position count remians the same, but one Senior Payroll Clerk will be reclassified to a Principal Payroll Clerk

Position count remains the same, but one Assistant County Attorney position will be changed to Deputy County Attorney

- <sup>10</sup>Position count remains the same, but two Senior Personnel Assistants will be reclassified to Principal Personnel Assistants
- <sup>11</sup>Created the position of Deputy Commissioner Administration for the oversight of daily administrative duties for the Division of Public Works
- <sup>12</sup>One additional Student Worker Seasonal in this department
- <sup>13</sup>Number of positions remains constant, but titles have changed. Webmaster position has been eliminated; a stipend is proposed for Client Support Tech I to partailly assume these duties while other departments will aid in the maintenance of their sites; GIS Administrator has been created
- <sup>14</sup>Commissioner of Public Safety salary split 75% Public Safety Administration and 25% Fire Protection
- <sup>15</sup>One Senior Emergency Services Dispatcher eliminated; replaced with a new title Asst Chief Emergency Services Dispatcher to assist with department wide supervision; One Emergency Services Dispatcher created to cover increased workload; Targeted to eliminate the Per Diem positions
- <sup>16</sup>Two Senior Account Clerk/Typist and one Sheriff's Dept Accounts Payable Coordinator positions moved to Sheriff's Office Civil
- <sup>17</sup>Two Senior Account Clerk/Typists and one Sheriff's Dept Accounts Payable Coordinator moved into Civil from Patrol; One Senior Account Clerk/Typist moved into Civil from Jail
- <sup>18</sup>Eliminated one vacant Security Officer position; Created three Correction Officer positions in order to increase secrity presence in various County buildings
- <sup>19</sup>One Physician PT position created in 2016; One Senior Account Clerk/Typist position moved to Civil
- <sup>20</sup>Created Healthy Beginnings Supervisor and one additional Family Support Worker in 2016; Create Deputy Public Health Director to assist with department wide supervision and administration in 2017
- <sup>21</sup>Eliminated one Laborer Seas I
- <sup>22</sup>Created Director of Transportation in 2016 as recommended by the Sullivan County Coordinated Transportation Plan <sup>23</sup>Added two additional Family Services Investigators for the fraud unit and two additional Caseworkers for Child Protective Services
- <sup>24</sup>Eliminated one position Senior Comm Svc Empl Prg Wrkr PT
- <sup>25</sup>Eliminated position for the Econ Dev Program Supervisor; work being performed by an outside agency
- <sup>26</sup>Added one Laborer I Seas
- $^{27}$ Added one additional grant funded position for Point of Entry Assistant
- <sup>28</sup>Added an additional position for Assistant Commissioner Planning and Community Development to address the increased need for community development.
- <sup>29</sup>Office of Sustainable Energy was established to implement sustainable energy policy and goals as set forth by the County Legislature.
- <sup>30</sup>Eliminated several various part time positions in 2016 in both nursing and food service and created five full time positions to better serve staffing ratios as required by regulation; Created one full time Registered Professional Nurse position in 2017 to help reduce the need for overtime.

Nonrepresented employees are scheduled to receive a 5% salary increase with the following exceptions:				
	2016 Salary	2017 Salary		
Legislature:				
Clerk to the Legislature	\$60,976	\$72,396		
Human Resources:				
Senior Personnel Assistant reallocated to Principal Personnel Assistant	\$38,802	\$43,459		
Senior Personnel Assistant reallocated to Principal Personnel Assistant	\$38,802	\$43,459		
Payroll:				
Senior Payroll Clerk reallocated to Principal Payroll Clerk	\$32,850	\$37,527		
County Attorney:				
Assistant County Attorney I to Deputy County Attorney	\$83,915	\$88,915		
Assistant County Attorney II	\$62,000	\$72,000		
, ,	, ,	. ,		
Office of Management and Budget:				
Deputy Commissioner of Management and Budget	\$65,000	\$80,000		
Department of Community Services:				
Deputy Director of Community Services	\$63,960	\$72,500		
Division of Public Works:				
Commissioner of Public Works	\$104,917	\$110,000		
Facilities Bridge Superintendent	\$77,308	\$81,500		
Director of Solid Waste Management	\$68,000	\$75,000		
Deputy Commissioner Public Works - Eng	\$89,349	\$100,000		
Road Maintenance Superintendent	\$71,785	\$79,500		
Garage Superintendent	\$65,966	\$78,500		

## **Authorized Position FTE's By Department**

	2015 Adopted FTE	2016 Adopted FTE	2017 Recommended FTE
County Legislature	12	12	11
District Attorney	19	19	20
Coroners	1.3	1.3	1.3
County Manager	2	2	3
Audit and Control	6	6	7
County Treasurer	13	13	13
Management and Budget	4.5	4.5	6.5
Grants Administration	3	3	2
Risk Management	3.5	3.5	4.5
Payroll	3.5	3.5	3.5
Health Finance	13	13	13
Purchasing and Central Services	5	5	5
Real Property Tax Map	6	6	6
County Clerk - Main Unit	15.5	15.5	15.5
County Clerk - DMV	10	10	10
County Attorney	5.7	5.7	5.7
Human Resources	6.2	6	6
Elections	6	6	6
Records Management	2	2	2
Department of Public Works - Administration	6	6	7
Department of Public Works - Buildings	34	31.75	33.75
Management Information Systems	13	17	33.73 17
-	2	2	1.95
Public Safety Administration Public Safety Communication E911	16.9	16.9	17.9
Sheriff's Office - Patrol	47	48	45
Sheriff's Office - Civil			13.2
	9.2	9.2	
Sheriff's Office - Security	6	6	8
Department of Probation	26.4	27.4	28
Sheriff's Office - Jail	112.6	112.8	112.8
Fire Protection	1.4	1.4	1.45
Department of Public Health Services	72.3	73.5	72.4
Department of Community Services	57.4	59.4	60.05
Sullivan County International Airport	3.7	3.7	3.45
Transportation	7.8	9.8	10.8
Department of Family Services	172	182	185.5
Center for Workforce Development	19.45	20	17.5
Veterans Services	5	5	5
Consumer Affairs - Weights and Measures	1	1	1
Economic and Community Development	1	1	0

## **Authorized Position FTE's By Department**

	2015 Adopted FTE	2016 Adopted FTE	2017 Recommended FTE
Department of Public Works - Parks and Recreation	9.75	9.75	11
Youth	1	1	1
Department of Aging	20.8	22.6	22.55
Planning	6.2	6.2	7.2
Human Rights Commission	0.25	0.25	0.25
Office of Sustainable Energy	0	0	1.4
Department of Public Works - Solid Waste	18	18	18
Department of Public Works - Traffic Control	5	5	5
Department of Public Works - Engineering	11	11	11
Department of Public Works - Road Maintenance	56	57	57
Department of Public Works - Road Machinery	20	20	19
Sullivan County Adult Care Center	169.1	169.9	172.4
Tota	l 1068.45	1091.55	1108.55

#### Capital Budget

Sullivan County defines a capital expenditure as any movable or fixed unit of furniture or furnishings, an instrument, a machine, an apparatus, or a set of articles which meet <u>all</u> of the following conditions:

- It retains its original shape and appearance in use.
- It is non-expendable; that is, if the article is damaged or some of its parts are lost or worn out, it is usually more feasible to repair it rather than replace it with an entirely new unit.
- It represents an investment of money over \$25,000.00 which makes it feasible and advisable to capitalize the item, and has a life expectancy of greater than one year.
- It does not lose its identity through incorporation into a different or more complex unit or substance.

Capital expenditures also include any vehicle purchase, as well as any major improvements to County vehicles, regardless of price.

The 2017 Tentative Capital Budget anticipates spending \$118.9 million in total, including \$95 million for the construction of the new County Jail. \$11 million is requested in new debt authorizations between short term and long term debt. \$3.1 million of the capital budget is included in the 2017 tentative operating budget. The balance comes from existing bond authority fund balance, previously borrowed funds, and state and federal aid. The impacts of the capital budget on the 2017 through 2022 operating budgets are detailed in the Sullivan County Multiyear Budget document.

#### **Recurring Capital Expenditures**

Recurring capital expenditures are those that are generally made on an annual basis. Recurring capital expenditures for Sullivan County include:

- Road and Bridge Repair
- Vehicle purchases
- Heavy equipment purchases
- Building repairs

#### **Nonrecurring Capital Expenditures**

Nonrecurring capital expenditures are those that are infrequent in nature and not normally part of the capital budget. Nonrecurring capital expenditures in the 2016 Capital Budget include:

- The construction of a new County Jail and Sheriff Road Patrol administrative offices. The tentative capital budget includes \$95 million to be borrowed in 2016 for the completion of the project. Resolution 223 of 2016 gives authority to issue bonds in this amount.
- Cleaning and sealing existing masonry walls at the Adult Care Center. \$200,000 is proposed to be borrowed for this purpose.
- Shower renovation at the Adult Care Center in the amount of \$130,000 utilizing existing funds.
- Design work for paving, extending and lining the Adult Care Center parking lot utilizing in-house resources estimated at a value of \$25,000.

- Replacement of drapes in one unit at the Adult Care Center. \$25,000 in operating funds has been proposed for this purpose.
- The construction of exterior lockers and restrooms at the Emergency Services Training Facility. \$150,000 is allocated in existing funds for this purpose.
- Atrium skylight replacement at the Sullivan County Government Center. \$100,000 is allocated in existing funds for this purpose.
- Replace rooftop HVAC units, controls, boiler and lighting at the Sullivan County Government Center. This is proposal is part of the New York Power Authority loan program. Emergency efficiency savings are projected to pay for the loan payment. \$2,290,927 is included in the capital plan for this purpose.
- Evaluation of cracking of exterior pre-cast concrete window panels at the Sullivan County Government Center. \$50,000 in operating funds have been proposed for this purpose.
- Reconstruction of sidewalks, curbs, steps and catch basins at the Sullivan County Government Center. \$150,000 is allocated in existing funds for this purpose.
- Human Services Complex site drainage and paving. Total project costs are projected to amount to \$600,000. \$377,000 is proposed to be borrowed for this purpose. The remainder is covered by existing funds.
- Cleaning and sealing existing masonry walls at the Shared Health Clinic. \$100,000 is allocated in existing funds for this purpose.
- Replacing the existing EDPM roof at the Shared Health Clinic. \$50,000 in operating funds have been proposed for this purpose.
- A new evidence locker for the District Attorney's Office. \$50,000 is allocated in existing funds for this purpose.
- Reconstruction of sidewalks, curbs, steps and catch basins at the Sullivan County Courthouse. \$450,000 is allocated in existing funds for this purpose.
- Replacement of the existing HVAC system and controls at the Sullivan County Courthouse. \$300,000 is allocated in existing funds for this purpose.
- Security and access control upgrades at all County facilities. This will require a new keying system, potentially including electronic components. The project will likely require the modification of entrance systems, such as doors, airlocks, etc., and should include an electronic recordkeeping system of key/access permissions. \$750,000 is proposed to be borrowed for this purpose in 2017 with an additional \$750,000 included in 2018. This is currently a high level estimate, and County staff will be pursuing outside funding to offset the cost of this project.
- Replace fire alarm panels at various county facilities. \$60,000 is allocated in existing funds for this purpose.
- Replacement of cooling towers at various county facilities. \$60,000 is allocated in existing funds and an additional \$300,000 has been included in operating funds for this purpose, with a total project cost of \$360,000.
- General maintenance and lighting at the Airport Terminal building. \$75,000 in operating funds has been proposed for this purpose.
- Replacement of the heating units at the Airport Terminal building. \$75,000 in operating funds has been proposed for this purpose.
- Striping and crack repair on the taxiway and terminal apron at the Sullivan County International Airport. The total project cost is estimated at \$400,000, with \$20,000 in operating funds proposed to cover the County share and the balance to be covered through Stat reimbursement.

- Convert existing vault toilet facilities at Minisink Battleground Park and Stone Arch Bridge Park to flush restrooms. \$100,000 in operating funds has been proposed for this purpose.
- Installation of the remainder of the perimeter security fencing at the Sullivan County Landfill. \$75,000 in operating funds has been proposed for this purpose.
- Paving the Ferndale Transfer Station. \$30,000 in operating funds has been proposed for this purpose.
- Remove and replace two leachate storage tanks at the Sullivan County Landfill. \$400,000 is proposed to be borrowed for this purpose.

## 2017 TENTATIVE BUDGET FOR SULLIVAN COUNTY STATEMENT OF DEBT – AS OF OCTOBER 21, 2016 - NOTES

BANs Outstanding	Date of Issue	Rates	Amount	Due Date
ACC HEAL Grant	03/03/2016 Renewal	2.00%	\$562,500	03/03/2017
Road Reconstruction 2012	03/03/2016 Renewal	2.00%	\$400,000	03/03/2017
Computer Equipment 2012	03/03/2016 Renewal	2.00%	\$200,000	03/03/2017
Road Reconstruction 2013	03/03/2016 Renewal	2.00%	\$1,400,000	03/03/2017
Solid Waste Asphalt 2015	03/03/2016 Renewal	2.00%	\$188,000	03/03/2017
Highway Equipment 2015	03/03/2016 Renewal	2.00%	\$64,000	03/03/2017
Trans. Equipment 2015	03/03/2016 Renewal	2.00%	\$174,000	03/03/2017
Sanitation Equipment 2015	03/03/2016 Renewal	2.00%	\$189,600	03/03/2017
Total BANs Outstanding at October 2	1, 2016		\$3,178,500	

The above statement is required to be included in the Budget pursuant to Section 355(1)(g) of County Law.

#### 2017 TENTATIVE BUDGET FOR SULLIVAN COUNTY

#### STATEMENT OF DEBT – AS OF OCTOBER 21, 2016 – TAX ANTICIPATION NOTES

<u>TANs (</u>	Outstanding	Date of Issue		Rates	Amount	<u>Due Date</u>
2016	Tax Anticipation Note	03/03/2016	New	2.00%	\$6,300,000	03/03/2017
Total I	Notes Outstanding at October 2	21, 2016			<i>\$6,300,000</i>	

The above statement is required to be included in the Budget pursuant to Section 355(1)(g) of County Law.

BOND OUTSTANDING	ORIGINAL ISSUE	DATE OF ISSUE	RATE %	TOTAL BOND SALE	TOTAL BALANCE STILL DUE	PRINCIPAL PAYABLE 2017	ANNUAL PAYMENT S	CHEDULE
PUBLIC IMPROVEMENT REFINANCING ADULT CARE CENTER JAIL MODULAR ADULT CARE CENTER COUNTY BRIDGES SPECIAL BRIDGES MAMAKATING TRANSFER STATION LANDFILL EQUIPMENT JAIL IMPROVEMENTS LANDFILL CONSTRUCTION	\$615,073.91 \$195,519.96 \$178,018.43 \$117,222.34 \$111,900.07 \$444,323.06 \$100,177.10 \$142,178.45 \$4,995,586.68	2007	4.250%-5.0%	\$6,900,000	\$485,000	\$485,000	\$485,000 IN 20	17 5.000%
PUBLIC IMPROVEMENT REFINANCING LANDFILL PRETREATMENT LANDFILL CONSTRUCTION LANDFILL VILLAGE CLOSURE	\$1,175,000 \$3,380,000 \$400,000	2010	.872% - 3.382%	\$4,955,000	\$1,555,000	\$570,000		17 2.942% & 3.012% 18 3.132% & 3.182% 19 3.382%
PUBLIC IMPROVEMENT SCCC RENOVATION 08 ROAD & BRIDGE RECONSTRUCTION DPW EQUIPMENT DPW EQUIPMENT DPW EQUIPMENT SCCC RENOVATION LANDFILL PHASE II 10 ROAD PAVING 10 BRIDGE RECONSRUCTION LANDFILL EQUIPMENT 10 DPW EQUIPMENT	\$544,338 \$2,765,577 \$1,897,407 \$167,967 \$72,951 \$583,219 \$388,813 \$7,406,649 \$777,626 \$758,185 \$1,773,959	2010	3.110% - 5.932%	\$17,185,000	\$10,985,000	\$1,190,000	\$1,190,000 IN 20 \$1,250,000 IN 20 \$1,290,000 IN 20 \$1,335,000 IN 20 \$1,335,000 IN 20 \$1,455,000 IN 20 \$1,510,000 IN 20 \$1,570,000 IN 20	18       4.932%         19       5.132%         20       5.282%         21       5.110%         22       5.932%         23       5.932%
PUBLIC IMPROVEMENT CO. JAIL LAND PURCHASE CO. JAIL LAND PURCHASE(2) TRANSFER STATION & MRF	\$1,175,000 \$820,000 \$7,500,000	2012	1.5% - 3.0%	\$9,495,000	\$6,650,000	\$585,000	\$585,000 IN 20 \$595,000 IN 20 \$615,000 IN 20 \$640,000 IN 20 \$660,000 IN 20 \$685,000 IN 20 \$710,000 IN 20 \$725,000 IN 20 \$745,000 IN 20	18     2.000%       19     2.000%       20     2.000%       21     2.125%       22     2.250%       23     2.250%       24     2.500%       25     2.750%
PUBLIC IMPROVEMENT REFINANCING 2001 BUILDING RECONSTRUCTION 2001 DPW BUILDING 2001 LANDFILL CLOSURE 2001 LANDFILL CLOSURE 2001 LANDFILL EXPANSION 2001 PARKING AREAS 2001 SCCC CLASSROOM MODIFICATION 2001 SCCC ELEVATORS 2001 SCCC HEAT PUMP SYSTEM 2001 SCCC MECHANICAL PLUMBING 2001 SCCC MECHANICAL PLUMBING 2001 SCCC TECHNOLOGY IMPROVE 2001 SIDEWALKS 2003 BUILDING RENOVATIONS 2003 DPW FACILITY 2003 LANDFILL LAND PURCHASE 2003 LANDFILL MATERIALS FACILITY 2003 POLE BARN 2003 RECONSTRUCT DPW FACILITY 2003 ROAD MACHINERY EQUIPMENT 2003 ROAD MACHINERY EQUIPMENT 2003 SCC FACILITY RECONSTRUCT 2005 DPE EQUIPMENT 2005 DPE EQUIPMENT 2005 LANDFILL CLOSURE 1 & 2 2005 LANDFILL CLOSURE 1 & 2 2005 LANDFILL CLOSURE 1 & 2 2005 ROAD RECONSTRUCT 2007 NEW LANDFILL CELL 6 2007 NEW LANDFILL CLOSURE 3-5 2007 NEW LANDFILL CLOSURE 5-5 2007 NEW LANDFILL CELL 6 2007 NEW LANDFILL CLOSURE 5-5 2007 NEW LANDFILL CLOSURE 5-5 2007 NEW LANDFILL CELL 6 2007 NEW LANDFILL CLOSURE 5-5 2007 NEW LANDFILL CLOSURE 5-5 2007 NEW LANDFILL CLOSURE 5-5 2007 NEW LANDFILL CELL 6 2007 NEW LANDFILL CELL 6 2007 NEW LANDFILL CLOSURE 5-5 2007 NEW LANDFILL CLOSUR	\$ 2,228,132		1% - 5%	\$17,880,000	\$10,855,000	\$2,515,000	\$2,515,000 IN 20 \$2,625,000 IN 20 \$1,960,000 IN 20 \$1,185,000 IN 20 \$1,250,000 IN 20 \$1,320,000 IN 20	18       5.000%         19       5.000%         20       5.000%         21       5.000%

#### 2017 TENTATIVE BUDGET FOR SULLIVAN COUNTY STATEMENT OF DEBT - AS OF OCTOBER 21, 2016 - BONDS

TOTAL BONDS

PUBLIC IMPROVEMENT			2014	2.0%-2.25%	\$11,315,000	\$9,370,000	\$1,070,000		\$1,070,000		2.000%
GOVT CTR/LIBERTY FACILITY	\$	439,000							\$1,100,000	IN 2018	2.000%
HURLEYVILLE MUSEUM	\$	215,000							\$1,130,000	IN 2019	2.000%
TRANSPORTATION VEHICLES	\$	80,000							\$1,155,000	IN 2020	2.000%
AIRPORT	\$	77,000							\$1,185,000	IN 2021	2.000%
COMMUNICATIONS UPGRADE	\$	1,920,000							\$1,215,000	IN 2022	2.000%
SOLID WASTE EQUIPMENT	\$	817,000							\$1,245,000	IN 2023	2.125%
ROADS/BRIDGES	\$	6,122,000							\$1,270,000	IN 2024	2.250%
DPW EQUIPMENT	Ś	1,645,000									
	•	,,									
PUBLIC IMPROVEMENT			2016	2.0%-5.0%	\$23,822,000	\$23,822,000	\$1,217,000	\$	1,217,000	IN 2017	5.00%
AIRPORT IMPROVEMENTS	\$	174,000.00						\$	1,515,000	IN 2018	5.00%
BLDG RECONSTRUCTION	\$ 1	,559,000.00						\$	1,550,000	IN 2019	5.00%
DPW EQUIPMENT	\$ 1	,137,000.00						\$	1,585,000	IN 2020	5.00%
HIGHWAY BRIDGE RECONS	\$ 6	5,300,000.00						\$	1,620,000	IN 2021	5.00%
PUBLIC SAFETY	\$ 6	5,878,000.00						Ś	1,655,000	IN 2022	5.00%
ROAD RECONSTRUCTION	\$ 7	7,774,000.00						Ś	1,695,000	IN 2023	5.00%
	•	, , ,						Ś	1,730,000		4.00%
								Ś	1.770.000		4.00%
								\$	1,810,000		2.00%
								¢	1,855,000		2.00%
								ċ	1,895,000		2.00%
								ڊ خ			
								Ş	1,940,000		2.25%
								Ş	1,985,000	IN 2030	2.25%

\$91,552,000 \$63,722,000

\$7,632,000

# 2017 TENTATIVE BUDGET FOR SULLIVAN COUNTY STATEMENT OF DEBT – AS OF OCTOBER 21, 2016 - AUTHORIZATIONS

#### Capital Project Plans Authorized but Unissued

Project	Amount	Resolution
Jail Planning	\$500,000	176-08
Public Safety Communications Upgrade Highway/Bridge Construction	\$960 \$3,875	74-13 451-14
5 ,, 5	. <i>,</i>	
Total Notes Outstanding at October 21, 2016	\$504,835	

The above statement is required to be included in the Budget pursuant to Section 355(1)(g) of County Law.

## FINANCIAL DATA ON CURRENT DEBT OBLIGATIONS AND CONSTITUTIONAL DEBT LIMIT

#### **Current Debt Obligations**

The 2017 Tentative Budget includes a total of \$15.4 million in debt repayment. A breakdown of principal and interest payments by fund is detailed in the below chart. The 2016 budget includes the retirement of all the county's existing short-term debt. \$3.17 million in short term debt is scheduled to be retired, primarily through the use of Tobacco Asset Securitization bond refinancing proceeds.

#### **Sullivan County 2017 Debt Payments**

	General Fund	County Road Fund	Road Machinery Fund	ACC	Solid Waste Fund	Total
Debt Payments By Fund						
BANs						
Principal	200,000	1,800,000	238,400	562,500	377,600	3,178,500
Interest	4,000	36,000	4,768	11,250	7,552	63,570
Total BANs	\$ 204,000	\$1,836,000	\$ 243,168	\$573,750	\$ 385,152	\$ 3,242,070
Long Term Debt						
Principal	1,175,470	2,338,255	752,060	16,139	3,350,076	7,632,000
Interest	2,418,777	1,261,966	250,833	403	609,717	4,541,697
Total Long Term Debt	3,594,248	3,600,221	1,002,893	16,542	3,959,793	12,173,697
Total Debt Payments	\$3,798,248	\$5,436,221	\$ 1,246,061	\$590,292	\$4,344,945	\$15,415,767

#### **New York State Constitutional Debt Limit**

New York State imposes a constitutional debt limit which constrains the amount of debt that a local government can incur. Counties have a limit of 7 percent of the five-year average full valuation of taxable property.

Sullivan County based upon the 2015 calculation for the five-year full valuation of taxable property and the 2017 proposed debt outstanding is at 27.3% at of our debt limit in 2016. The County's debt limit is \$592 million for 2017, while the outstanding bonds equal \$154 million. This includes \$85 million in principal for the new county jail

#### **Sullivan County Constitutional Debt Limit**

2017 - 2022

	2017 Tentative					
	Budget	2018	2019	2020	2021	2022
Legal Debt Margin Calculation						
Five Year - Full Valuation	40,283,196,730	40,283,196,730	40,283,196,730	40,283,196,730	40,283,196,730	40,283,196,730
Average Full Valuation	8,056,639,346	8,056,639,346	8,056,639,346	8,056,639,346	8,056,639,346	8,056,639,346
Debt Limit - 7% of Average Full Value	563,964,754	563,964,754	563,964,754	563,964,754	563,964,754	563,964,754
Existing Bans	1,660,225	-	-	-	-	-
New Bans	315,000	-	-	-	-	-
Existing Bonds	56,090,000	48,425,000	41,475,000	35,575,000	29,475,000	23,150,000
New Bonds	95,972,000	110,674,000	123,731,000	134,839,000	145,028,000	156,065,000
Total Indebtedness - Serial Bonds and BANs	154,037,225	159,099,000	165,206,000	170,414,000	174,503,000	179,215,000
Less Exclusions:	3,481	3,481	3,481	3,481	3,481	3,481
Indebtedness Subject to Debt Limit	154,033,744	159,095,519	165,202,519	170,410,519	174,499,519	179,211,519
Consitutional Debt Margin	\$ 409,931,010	\$ 404,869,235	\$ 398,762,235	\$ 393,554,235	\$ 389,465,235	\$ 384,753,235

<sup>\*</sup> Total Indebtedness assumes year end figures

<sup>\*</sup> Valuations are as of 2015 and are held constant

# Department Summaries

#### A1010 Legislature

The Sullivan County Legislature is the governing body for the County. It consists of nine elected legislators, one of which serves as the Chairman and another who serves as the Vice Chairman. The Legislature is responsible for setting County policy, creating local laws and passing resolutions. The full board of legislators meets once a month (every third Thursday); standing committee meetings occur on the first and second Thursday of each month. The Sullivan County Legislature receives no outside funding and is 100% County cost. It is required by the Sullivan County Charter.

Functions of the Sullivan County Legislature include:

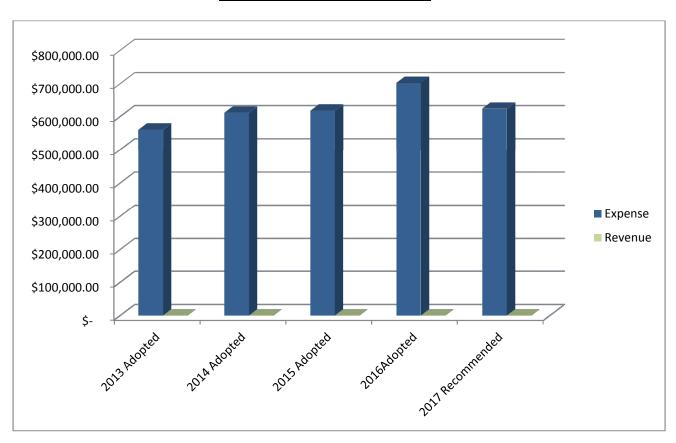
- Establishment of County Policy
- Authorization of resolutions
- Establishment of local laws
- County redistricting as per state law

The budget for the Legislature consists primarily of personal services and employee benefits. A small amount of funding is used for office supplies, travel/county fleet chargebacks, postage, and printing.

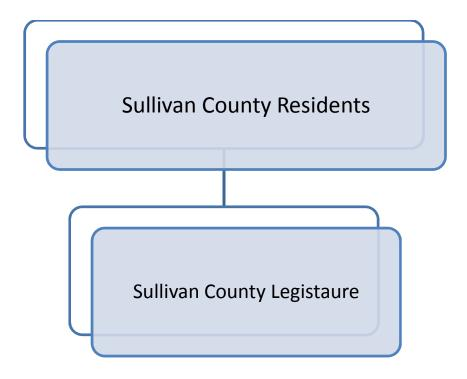
#### **Budget Summary**

	2016 Amended	2017 Recommended
Budgetary Appropriations		
Personal Services	\$339,464	\$326,010
Fixed Equipment	\$0	\$0
Contract Services	\$43,614	\$51,900
Employee Benefits	\$320,232	\$246,046
Total Budgetary Appropriations	\$703,310	\$623,956
Budgetary Revenues		
Departmental Revenue	\$0	\$0
Total Budgetary Revenues	\$0	\$0
County Share	\$703,310	\$623,956

## Five Year Budget History



## Organizational Structure



## **Position Summary**

	AM ENDED 2016	REQUESTED 2017	RECOM M ENDED 2017
CHAIRPERSON OF LEGISLATURE	1	1	1
CLERK TO LEGISLATURE	1	1	1
LEGISLATIVE EMPLOYEE	1	0	0
LEGISLATIVE SECRETARY	1	1	1
LEGISLATOR	8	8	8
	12	11	11

#### A1230 County Manager

The County Manager is the full-time Chief Executive and Administrative Head of the County of Sullivan. He is responsible for the supervision of all county departments, offices, agencies and administrative units, except as otherwise provided by New York State law or the County Charter. The County Manager also serves as the Chief Budget Officer and is responsible for the preparation of the operating and capital budgets for the County.

The County Manager's Office receives no outside funding and is 100% County cost. It is mandated by the Sullivan County Charter and Administrative Code.

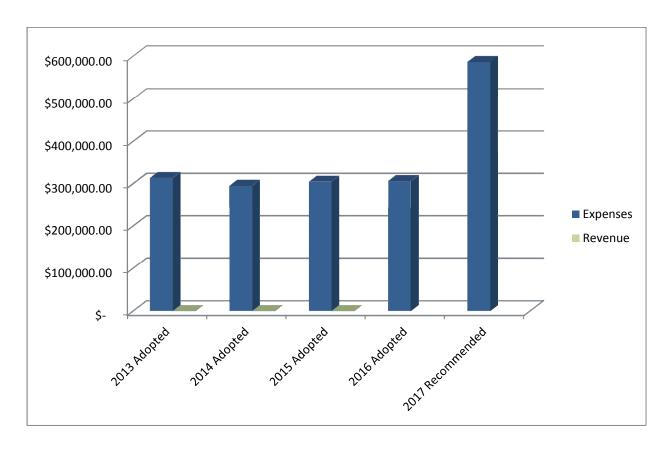
Functions of the Sullivan County Manager's Office include:

- Supervision of all county departments, offices, agencies and administrative units, except as otherwise provided by New York State law or the County Charter
- Serves as Chief Budget Officer and is responsible for preparing the Tentative Operating Budget annually in conjunction with the Office of Management and Budget
- Identifies areas of operations where efficiencies may be achieved and implement proper mechanisms to achieve these efficiencies
- Attend all monthly meetings of the Sullivan County Legislature and its Standing Committees
- Execute directives and contracts for the provision of services in line with the policies set forth by the Sullivan County Legislature
- Executive Assistant serves as FOIL officer and provides all documentation requested under the Freedom of Information Law

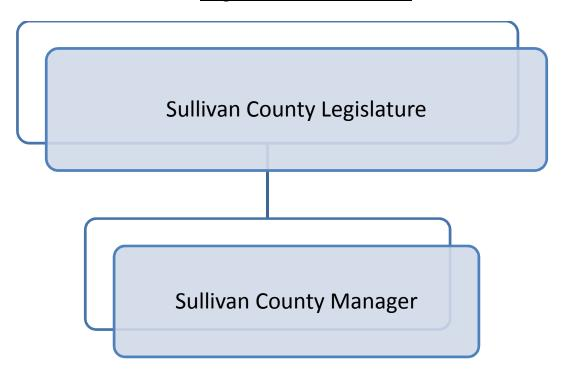
#### **Budget Summary**

	2016 Amended	2017 Recommended
Budgetary Appropriations		
Personal Services	\$199,924	\$285,263
Fixed Equipment	\$0	\$0
Contract Services	\$23,542	\$179,561
Employee Benefits	\$83,255	\$122,085
Total Budgetary Appropriations	\$306,721	\$586,909
Budgetary Revenues		
Departmental Revenue	\$0	\$0
Total Budgetary Revenues	\$0	\$0
County Share	\$306,721	\$586,909

#### Five Year Budget History



## Organizational Structure



## **Position Summary**

	AM ENDED	REQUESTED	RECOM M ENDED
	2016	2017	2017
COUNTY MANAGER	1	1	1
DEPUTY COUNTY MANAGER	0	1	1
EXEC ASST TO COUNTY MANAGER	1	1	1
	2	3	3

#### A1420 County Attorney

The County Attorney is the County's civil counsel. The County Attorney's office represents the County, all of its entities and, with respect to conduct in their governmental capacities, all of the County's officials, officers and employees. The County Attorney may be compared to the General Counsel of a private corporation or to the Corporation Counsel of a City. With the exception of matters handled by the County's Family Services Attorneys, who report to the Commissioner of Family Services, the County Attorney's Office, either directly, or through of-counsel relationships, is responsible for all of the County's civil legal work.

The County Attorney's Office receives no funding from outside agencies; however, it does receive funding through chargebacks to other County agencies.

The position of County Attorney is required by the County Charter, which further stipulates that the individual appointed as County Attorney work full time for the County and have no outside employment. The County Attorney has a fixed term coinciding with the term of the Legislature.

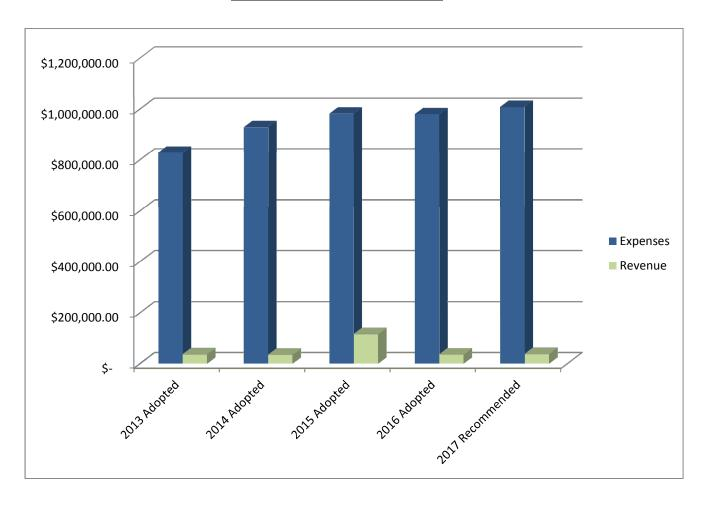
Functions of the County Attorney's Office include:

- Advising and representing the County Legislature and County Manager
- General legal services to officials, division, departments and employees
- Review of contracts
- Assisting departments with respect to disciplinary matters
- Assistance with real property issues including tax foreclosures, tax certioraris, bankruptcies, environmental and tax exemption claims
- Litigation

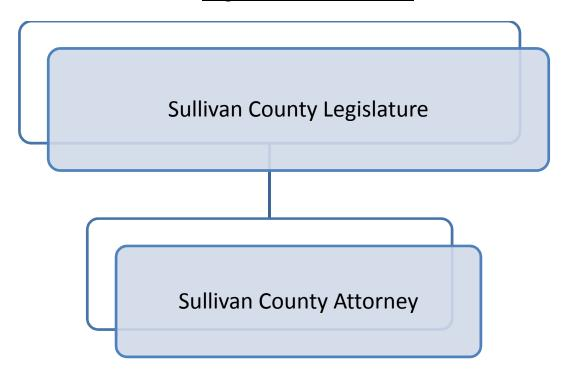
#### **Budget Summary**

	2016 Amended	2017 Recommended
Budgetary Appropriations		
Personal Services	\$480,448	\$493,241
Fixed Equipment	\$0	\$0
Contract Services	\$361,351	\$258,868
Employee Benefits	\$247,920	\$256,094
Total Budgetary Appropriations	\$1,089,719	\$1,008,203
Budgetary Revenues		
Departmental Revenue	\$35,620	\$37,436
Total Budgetary Revenues	\$35,620	\$37,436
County Share	\$1,054,099	\$970,767

## Five Year Budget History



## Organizational Structure



## **Position Summary**

#### **COUNTY ATTORNEY**

	AM ENDED 2016	REQUESTED 2017	RECOMMENDED 2017
ASST COUNTY ATTORNEY II	1	1	1
ASST COUNTY ATTORNEY I	2	1	1
CONF SECY COUNTY ATTORNEY	1	1	1
COUNTY ATTORNEY	1	1	1
DEPUTY COUNTY ATTORNEY	0	1	1
LEGAL SECRETARY	1	1	1
SPECIAL COUNSEL-WORKERS COM PT	1	1	1
	7	7	7

Division of
Environmental
Sustainability,
Beautification and
Recreation

#### A7110 Parks and Recreation/A7450-7520 Museums

The Department of Parks, Recreation and Beautification provides outdoor leisure areas, swimming (guarded beach), hiking, picnic grounds, boating, fishing, hunting, and roadside trash removal. The Sullivan County Parks System includes one state park operated under contract by the County, Lake Superior, and four historical parks, including Stone Arch Bridge, Livingston Manor Covered Bridge, Minisink Battlegrounds, and the D & H Canal Linear Park. Beautification programs include Adopt an Exit, Litter Pluck and Clean Team.

The Department of Parks, Recreation and Beautification receives little outside funding. Some revenue is generated from admissions, pavilion rentals, and boat rentals at Lake Superior State Park. It is a non-mandated department, however, the County is currently under a 25 year lease agreement with the Palisades Interstate Parks Commission for the operation of Lake Superior State Park.

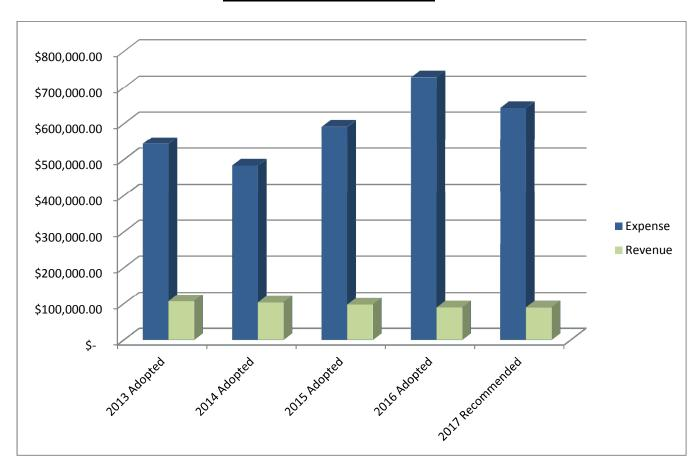
The Sullivan County Department of Parks, Recreation and Beautification is also responsible for the operation of three museums: the Sullivan County Museum in Fallsburg, the D&H Canal Museum at Lock 50 in Mamakating, and the Fort Delaware Museum of Colonial History in Tusten. The Sullivan County Museum provides space for the Sullivan County Historical Society and other community organizations. It features exhibits of Sullivan County history. The D&H Canal Museum at Lock 50 is a seasonally staffed museum and interpretive center. Fort Delaware Museum of Colonial History is a seasonally operated living history museum that provides visitors with real life demonstrations of colonial life.

Sullivan County Museums receive little outside revenue. Admissions, sales at the Fort Delaware Gift Shop, and donations provide some outside funding. The museums are not a mandated service.

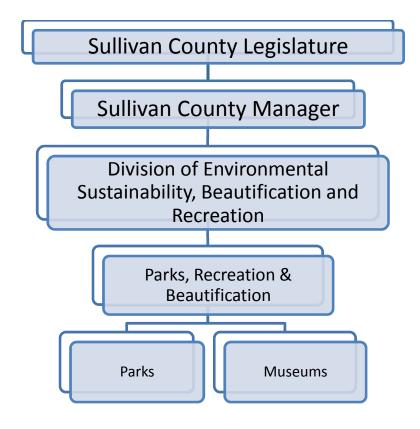
#### **Budget Summary**

	2016 Amended	2017 Recommended
Budgetary Appropriations		
Personal Services	\$290,138	\$298,207
Fixed Equipment	\$9,340	\$100,000
Contract Services	\$317,820	\$119,505
Employee Benefits	\$121,222	\$126,104
Total Budgetary Appropriations	\$738,520	\$643,816
Budgetary Revenues		
Departmental Revenue	\$89,240	\$89,700
Total Budgetary Revenues	\$89,240	\$89,700
County Share	\$649,280	\$554,116

## Five Year Budget History



## Organizational Structure



## **Position Summary**

#### P/R - ADMIN

	AM ENDED 2016	REQUESTED 2017	RECOMMENDED 2017
DIR PARKS, REC & BEAUTI PROGS	1	1	1
GROUNDS MAINTENANCE WORKER II	1	1	1
LABORER I SEAS	2	2	2
STUDENT WORKER SEAS	3	3	3
	7	7	7

#### P/R LAKE SUPERIOR PARK

	AM ENDED 2016	REQUESTED 2017	RECOMMENDED 2017
LABORER I SEAS	3	3	3
LIFEGUARD SEAS	7	7	7
PARK ENTRY ATTENDANT	2	2	2
PARK MANAGER SEAS	2	2	2
	14	14	14

#### SC MUSEUM

MUSEUM ATTENDANT PT	<b>AM ENDED 2016</b> 2 <b>2</b>	<b>REQUESTED</b> 2017 2 2	2017 2022 2
D&HC	ANAL MUSEUM		
	AM ENDED 2016	REQUESTED 2017	RECOMMENDED 2017
SENIOR VISITORS EXPERIENCE ASSOC	1	1	1

#### HISTORIC PROP FORT DELAWARE

VISITORS EXPERIENCE ASSOC

	AM ENDED 2016	REQUESTED 2017	RECOMMENDED 2017
ASST SITE MANAGER	1	1	1
MUSEUM INTERPRETER (SEASONAL)	7	7	7
SITE MANAGER	1	1	1
	9	9	9
Department Total Position Count:	34	34	34

#### A8090 Office of Sustainable Energy

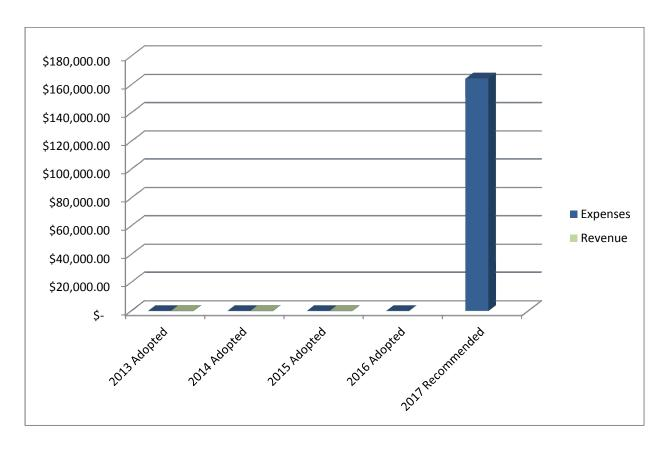
The Sullivan County Office of Sustainable Energy exists to implement sustainable energy policy and goals as set forth by the Sullivan County Legislature. The Office makes recommendations on measures related to energy conservation, generation and efficiency with regard to the County's energy utilization to the County Manager. The Office of Sustainable Energy is also tasked with performing outreach to our local community and participating in joint sustainable initiatives with our towns, villages, school districts and not-for-profit entities that would reduce the carbon footprint of Sullivan County while also reducing and/or stabilizing costs to our residents and businesses.

The Office of Sustainable Energy receives no outside funding and is 100% County cost; however, the office strives to reduce the County's overall operational costs through aggressive pursuit of outside grant funding as well as reducing the County's overall energy consumption. It is a non-mandated function of the County.

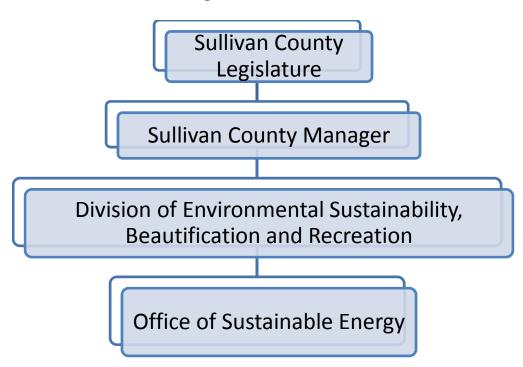
#### **Budget Summary**

	2016 Amended	2017 Recommended
Budgetary Appropriations		
Personal Services	\$0	\$95,892
Fixed Equipment	\$0	\$0
Contract Services	\$0	\$40,000
Employee Benefits	\$0	\$28,528
Total Budgetary Appropriations	\$0	\$164,420
Budgetary Revenues		
Departmental Revenue	\$0	\$0
Total Budgetary Revenues	\$0	\$0
County Share	\$0	\$164,420

#### Five Year Budget History



#### **Organizational Structure**



## **Position Summary**

	AM ENDED	REQUESTED	RECOMMENDED
	2016	2017	2017
SUSTAINABILITY ANALYST	0	2	2
SUSTAINABILITY COORDINATOR	0	1	1
	0	3	3

# Division of Health and Family Services

## A4010-4082 Public Health

Public Health Services (PHS) provides a variety of programs and health related services in Sullivan County. Sullivan County Public Health Services works within the framework of the Ten Essential Public Health Services, from the National Public Health Performance Standards which outline the type of work expected of public health departments throughout the U.S. (Centers for Disease Control):

- 1. Monitor health status to identify and solve community health problems.
- 2. Diagnose and investigate health problems and health hazards in the community.
- 3. Inform, educate, and empower people about health issues.
- 4. Mobilize community partnerships and action to identify and solve health problems.
- 5. Develop policies and Plans that support individual and community health efforts.
- 6. Enforce laws and regulations that protect health and ensure safety.
- 7. Link people to needed personal health services and assure the provision of health care when otherwise unavailable.
- 8. Assure competent public and personal health care workforce.
- 9. Evaluate effectiveness, accessibility, and quality of personal and population-based health services.
- 10. Research for new insights and innovative solutions to health problems.

Public Health receives outside funding from several sources, including State and Federal aid, as well as grants and third party payers. Article 6 state aid is provided for items such as bilingual outreach, maternal child health care activities, community health assessment, and the Community Health Improvement Plan which replaced the Municipal Public Health Services plan starting in 2013, as well as Diagnostic and Treatment. Medicaid, Medicare and private insurance provide revenue to the CHHA (Medicaid also covers portions of Long Term Home Health Care, and Early Care receives funding from both Medicaid and private insurance). Grants through various state and federal agencies fund programs such as Child Safety Seat, Healthy Families, Rural Health Network, Physically Handicap Children, and WIC.

Several programs administered by Public Health are mandated by various State and Federal regulations, including Diagnostic and Treatment, Early Care, overall administration, the community health assessment, the Community Health Improvement Plan, and WIC (must be provided to county residents by the county or another entity).

Programs and functions of Public Health Services include:

- Main Unit and Certified Home Health Agency (CHHA)
  - Provides episodic, short term nursing, home health aides & multiple therapies for residents recovering from or have a newly diagnosed illness or injury, or who are disabled and/or chronically ill & have an acute episode with a change in health status
  - CHHA visits include maternal child health skilled nursing visits to high risk pregnant women, infants, babies & children with serious health challenges
  - The Main Unit program administration includes costs for space & staff activities for more than one program: Community Health Assessment, Community Health Improvement Plan (CHIP), Point of Distribution Drills for public health emergency preparedness, flu clinics, immunization clinics, rabies clinics & provide support in cases

of surge capacity need. In 2014, Public Health Main Unit and the CHHA will be separated into two distinct organizations in the operating budget.

#### Long Term Home Health Care

- This program provides coordinated services at home to Sullivan County residents who would otherwise require placement in a residential health care facility
- Services include nursing, personal care aides, physical, occupational, and/or speech therapy, homebound meals, and personal alarm system.
- The LTHHCP can eliminate or delay the need to move into a nursing home.

### Child Safety Seat Program

o Car seat checks, car seats, and car seat installation for eligible infants and children

#### Healthy Families

 Child abuse prevention program consists of intensive work with at-risk families to build parenting skills, develop goals, promote healthy growth & development, & foster parent-child interaction and trusting relationships

#### Rural Health Network

- Prevention and reduction of chronic disease and reduction of disparate health outcomes from chronic disease.
- Smoking cessation, health education and worksite wellness promotion, including improving nutrition and policies that promote wellness, and increasing access to healthy food including area farmer's markets
- Promote mental health and prevent substance abuse, specifically in regard to the abuse of prescription drugs.
- Community education and outreach, promotion of prescription drug take back days throughout the county, coordination of county wide task force to address training and education, and awareness.

#### Physically Handicapped Children's Program

- o Identification and referral to needed programs
- Very limited financial assistance for medical care & support services to eligible individuals under 21 years of age who have physical disabilities & are ineligible for other medical payment programs

#### Diagnostic and Treatment program (epidemiology)

- Responsibility to monitor communicable diseases in Sullivan County, investigate & respond to outbreaks to reduce further spread of disease
- Implement health education programs about these health risks, & provide preventive treatment for many of the more dangerous contagious illnesses such as rabies, tuberculosis, & meningitis
- Provides childhood immunization clinics, flu clinics, animal rabies vaccination clinics, HIV counseling & testing, sexually transmitted infection diagnosis & treatment, lead poisoning prevention & case management, tuberculosis control, health emergency planning, & more
- Preventing & responding to chronic disease such as diabetes, asthma, cancer, etc.

#### Early Care

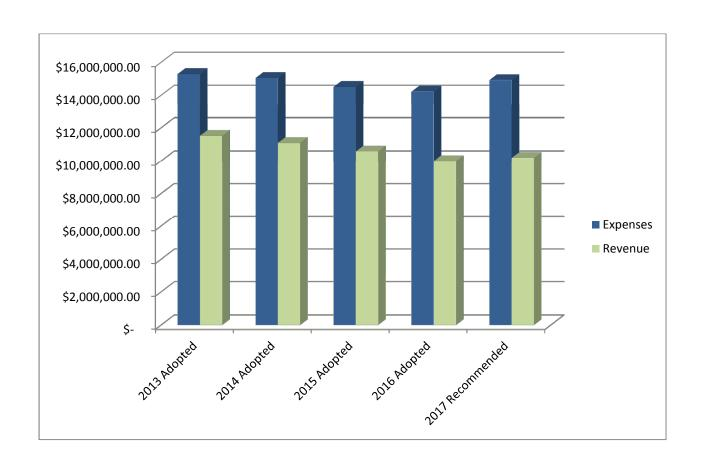
- o Early Intervention, Child Find, Children with Special Health Care Needs & Special Education Pre-School Services programs collectively comprise the Early Care Program
- Early Care identifies & evaluates, through screening & evaluations, those infants, toddlers & preschoolers whose healthy development is compromised

- o Provides for appropriate intervention to improve child & family development. Intervention can include special education, speech therapy, occupational & physical therapy & case management.
- Women, Infants and Children Program (WIC)
  - Service Provided: Nutritional counseling & support through healthy food and formula vouchers, education & breastfeeding support for eligible Sullivan County residents

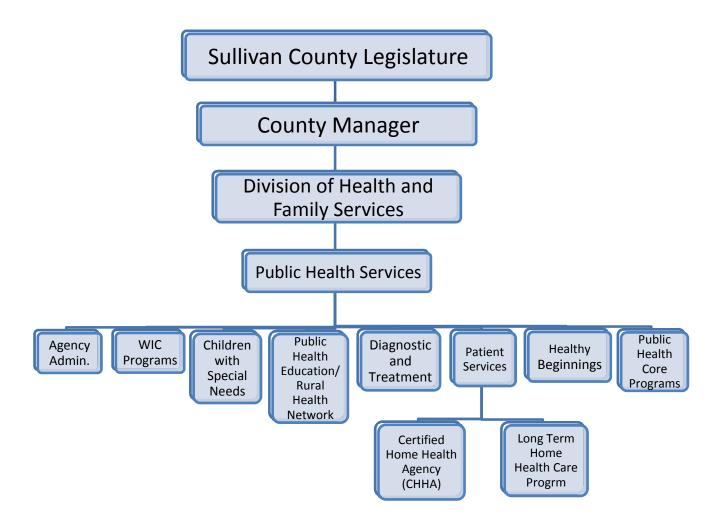
## **Budget Summary**

	2016 Amended	2017 Recommended
Budgetary Appropriations		
Personal Services	\$4,056,232	\$4,169,490
Fixed Equipment	\$0	\$0
Contract Services	\$7,783,879	\$8,197,375
Employee Benefits	\$2,395,570	\$2,560,375
Total Budgetary Appropriations	\$14,235,681	\$14,927,240
Budgetary Revenues		
Departmental Revenue	\$4,865,328	\$4,409,506
State Aid	\$4,398,446	\$4,778,532
Federal Aid	\$734,204	\$990,221
Total Budgetary Revenues	\$9,997,978	\$10,178,259
County Share	\$4,237,703	\$4,748,981

# Five Year Budget History



## **Organizational Structure**



## **Position Summary**

#### PH - AGENCY ADMIN

	AM ENDED 2016	REQUESTED 2017	RECOMMENDED 2017
ADMINISTRATIVE ASSISTANT	1	1	1
DEPUTY PUBLIC HEALTH DIRECTOR	0	1	1
DIRECTOR OF PATIENT SERVICES	1	1	1
PUBLIC HEALTH DIR	1	1	1
PUBLIC HEALTH NURSE	1	1	1
RECEPTIONIST	1	1	1
	5	6	6

#### PH - CORE PROGRAMS

	AM ENDED 2016	REQUESTED 2017	RECOMMENDED 2017
BILINGUAL OUTREACH WORKER	1	1	1
COMMUNITY HEALTH NURSE (PUB HE	3	3	3
REGISTERED PROFESSIONAL NURSE	1	1	1
	5	5	5

#### PH - CHHA

	AM ENDED 2016	REQUESTED 2017	RECOM M ENDED 2017
COMMUNITY HEALTH NURSE (PHS) RPT	1	1	1
COMMUNITY HEALTH NURSE (PUB HE	3	3	3
HOME CARE MEDICAL SOCIAL WORKER	1	1	1
HOME HEALTH AIDE	4	3	3
INTAKE OFFICE COORD	1	1	1
PUBLIC HEALTH NURSE	4	4	4
PUBLIC HEALTH NURSE PD	1	1	1
REGISTERED PROF NURSE PD	3	3	2
REGISTERED PROF NURSE RPT	1	1	1
REGISTERED PROFESSIONAL NURSE	9	9	9
SENIOR ACCOUNT CLERK	1	1	1
SENIOR TYPIST	1	1	1
SUPERVISING COMM HEALTH NURSE	1	1	1
SUPERVISING PUBLIC HEALTH NRSE	3	3	3
	34	33	32

#### PH - LT HEALTH CARE

	AM ENDED 2016	REQUESTED 2017	RECOMMENDED 2017
DATA ENTRY OPERATOR	1	1	1
PUBLIC HEALTH NURSE	1	1	1
PUBLIC HEALTH SVS PROG COORD	1	1	1
REGISTERED PROFESSIONAL NURSE	2	2	2
	5	5	5

#### **PH - HEALTHY BEGINNINGS**

	AM ENDED	REQUESTED	RECOMMENDED
	2016	2017	2017
FAMILY SUPPORT WORKER	5	5	5
FAMILY SUPPORT WORKER (SPANISH)	1	1	1
HEALTHY BEGINNINGS PROG MGR	1	1	1
HEALTHY BEGINNINGS SUPERVISOR	1	1	1
	8	8	8

#### PH - RURAL HEALTH NETWORK

	AM ENDED 2016	REQUESTED 2017	RECOMMENDED 2017
PUBLIC HEALTH EDUCATOR	1	1	1
	1	1	1

#### DIAGNOSTIC AND TREATMENT

	AM ENDED 2016	REQUESTED 2017	RECOMMENDED 2017
ACCOUNT CLERK/DATA BASE	1	1	1
COMMUNITY HEALTH NURSE (PUB HE	2	2	2
PUBLIC HEALTH EDUCATOR	1	1	1
PUBLIC HEALTH NURSE	1	1	1
PUBLIC HEALTH SVS PROG COORD	1	1	1
REGISTERED PROF NURSE PD	1	1	1
REGISTERED PROFESSIONAL NURSE	1	1	1
SUPERVISING COMM HEALTH NURSE	1	1	1
	9	9	9

#### EARLY CARE/INTERVENTION CHILDREN

	AM ENDED 2016	REQUESTED 2017	RECOM M ENDED 2017
COORD CHILDRED WITH SPEC NEEDS	1	1	1
EARLY INTERVENTION SERVICE COORD	2	2	2
	3	3	3

## WIC

	AM ENDED 2016	REQUESTED 2017	RECOMMENDED 2017
BREASTFEEDING PEER COUNSELOR PT	3	3	3
NUTRITIONIST	3	3	3
SENIOR ACCOUNT CLERK	1	1	1
SENIOR NUTRITION ASSISTANT	2	2	2
WIC PROGRAM COORDINATOR	1	1	1
	10	10	10
Department Total Position Count:	80	80	79

## A4220-4322 Community Services

The Sullivan County Department of Community Services aims to achieve its mission by monitoring and providing technical assistance to behavior health services providers who are licensed and registered by the Office of Mental Health, the Office of Alcoholism and Substance Abuse Services, and the Office of Mental Retardation and Developmental Disabilities. The Department also provides mental health and chemical dependency services and planning locally for the provision of services to persons who are developmentally disabled, chemically dependent, or mentally ill, and by collaborating with families and other service providers who are licensed and regulated by the Office of Mental Health, the Office of Mental Retardation and Developmental Disabilities, and the Office of Alcoholism and Substance Abuse Services. The Department and Board will promote the inclusion, independence, participation, and personal choice of individuals with disabilities of all ages in all environments through the development and enhancement of culturally sensitive and responsive services and supports, technical assistance, interdisciplinary training, exemplary service models, dissemination of information, and advocacy for the legal and civil rights of individuals with disabilities. The Department of Community Services ensures that no one, regardless of ability to pay, race, creed, color, religion, ethnicity, gender, sexual orientation or place of origin, will be denied services for which they otherwise qualify.

The Department receives outside funding from the State, as well as through billing for its services (Medicare, Medicaid, third party insurance, and self-pay). Functions of the Local Government Unit (LGU) are mandated, as well as the Director position. Regulatory review, coordination of services, and planning activities are all LGU functions.

Functions of the Department of Community Services include:

- OASAS Chemical Dependency
  - Provides evaluations for Sullivan County Family Court, Legal Aid Bureau, local Town, Village, County Courts, Probation, Parole, Family Services, local schools, & self-referred clients
  - Coordinates alcohol/drug abuse treatment with Mental Health & Forensic services
  - Specializes in group counseling for clients affected by alcoholism/drug addiction, and clients with the dual diagnosis of mental illness & chemical abuse
  - SCADAS provides comprehensive drug/alcohol evaluations, referrals, treatment, & aftercare planning as requested by individuals, legal(s), medical, families, etc.
- Administration/Local Government Unit
  - Dues to NYS Conference of Local Mental Health Directors
  - Regulatory review, state agency policy and regulatory coordination, legislative lobbying,
     DOH managed care, behavioral health organization development, state-wide and county
     planning process development and implementation
  - Behavioral health information clearinghouse
  - Coordinating and drafting of the Mental Hygiene Plan annually
  - Oversight of various agencies that receive state funding through the County Local Government Unit for alcohol and substance abuse prevention, advocacy, peer advocate services, mental health services, etc.
  - Monitoring of providers for compliance with program delivery and fiscal viability
  - Numerous task forces, committees, and coalitions throughout Sullivan County and Orange County

- Assists individuals to access services when experiencing obstacles, aides in collaboration and coordination of services between agencies, acts as a liaison between state agencies and local provider/agencies
- Monitors for and researches grant opportunities to enhance and/or develop needed services in our community
- Provide Quality Assurance through ongoing Continuous Quality Improvement Initiative which coordinates ongoing trainings for staff, employee empowerment, enhanced communication between departments, data informed practice, recovery oriented services, client safety and satisfaction, and staff safety and satisfaction
- Provides support and governance for all Corporate Compliance activities of the Department

#### SC Mental Health Clinic, Jail, Forensic & SA

- Develop and deliver high quality treatment services whereby people with a variety of mental disturbances reduce their need for hospital and institutional care, attain a positive self-image, contribute to their community, and develop coping skills sufficient for a happy and healthy life through Individual Psychotherapy, Family Counseling, Group Therapy, Medication Therapy, Psychiatric Evaluations, Consultation & Education, Psychological Testing, Forensics Evaluations (Court ordered)
- Sullivan County Department of Community Services Mental Health clinicians work closely with the staff of New York State Parole, Sullivan County Probation, Sullivan County Drug Court, Sullivan County Court, Local, Town, & Municipal Courts, Sullivan County Family Court, and, the Sullivan County Jail, with an emphasis on care coordination, communication, and community safety
- Adult Criminal Court Evaluations and Family Court Evaluations
- Clinical Satellite Outreach to Schools (Treatment Reaching Youth, TRY)
  - Access to MH services for children/families with financial and transportation issues
- Case Management
  - Intensive Case Management and Supportive Case Management (both Children & Adult)
  - Adult Single Point Of Access (SPOA)
  - SPOA Children & Youth
  - CSS Evaluation
  - Support Services (Alt Crisis), Intensive Case Management Adult, Transition Management, Non-Medicaid Care Coordination, & CCSI
- Continuing Day Treatment and Transportation
  - Bus transport
  - Day program offering a wide array of psychiatric and rehabilitation services for SPMI (Severely and Persistently Mentally III) clients

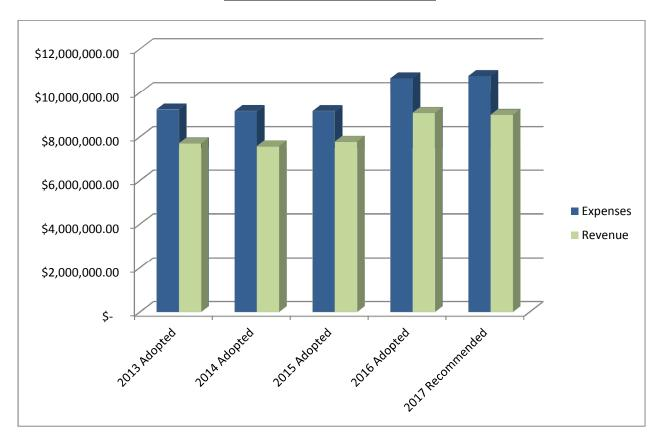
#### Contracted Services

- Dispenses Service dollars to CCSI participants to remain in the community
- Provide support to administrators, teachers, Committee on Special Education members,
   Committee on Preschool Special Education members
- The Partnership of Professionals & Parents (POPP) is supported by a county grant from the Sullivan Community Services, as well as from District support; provide consultation & information in the area of educational supports, IDEA regulations, & Section 504 for parents with disabled children (Autism, etc.)
- Provide training to administrators, teachers, other school staff on educational supports,
   IDEA regulations & Section 504
- Provide training & support groups in collaboration with Sullivan County agencies

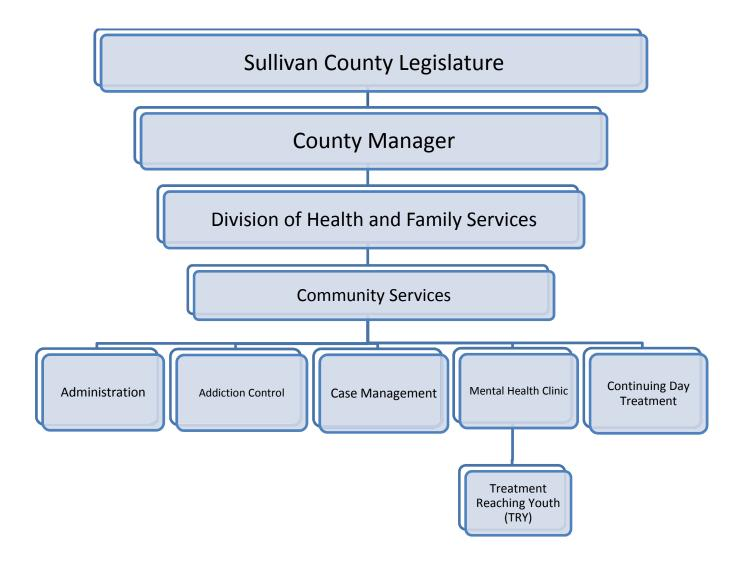
## **Budget Summary**

	2016 Amended	2017 Recommended
Budgetary Appropriations		
Personal Services	\$2,698,389	\$2,747,649
Fixed Equipment	\$0	\$0
Contract Services	\$6,220,180	\$6,195,693
Employee Benefits	\$1,746,981	\$1,827,260
Total Budgetary Appropriations	\$10,665,550	\$10,770,602
Budgetary Revenues		
Departmental Revenue	\$3,552,659	\$3,345,087
State Aid	\$5,218,780	\$5,356,049
Federal Aid	\$300,000	\$280,000
Total Budgetary Revenues	\$9,071,439	\$8,981,136
County Share	\$1,594,111	\$1,789,466

# Five Year Budget History



## **Organizational Structure**



# **Position Summary**

#### ADDICTION CONTROL

	AM ENDED 2016	REQUESTED 2017	RECOMMENDED 2017
ADDICTION SVS COUNSELOR	4	4	4
ADDICTION SVS COUNSELOR II	1	1	1
ADDICTION SVS COUNSELOR III	1	1	1
ASST SOCIAL WORKER	1	1	1
ASST SOCIAL WORKER II	1	1	1
STAFF SOCIAL WORKER	2	2	2
	10	10	10

#### DRINKING DRIVER PROGRAM

	AM ENDED 2016	REQUESTED 2017	RECOMMENDED 2017
DRINKING DRIVER DIRECTOR PT	1	1	1
DRINKING DRIVER PROG COUNS PT	1	1	1
	2	2	2

#### COMMUNITY SERVICES ADMINISTRATIO

	AM ENDED 2016	REQUESTED 2017	RECOMMENDED 2017
ACCOUNT CLERK	2	2	2
ACCOUNT CLERK/DATABASE	1	1	1
ACCOUNT CLERK/TYPIST	1	1	1
ADMINISTRATIVE SECRETARY	1	1	1
COMMUNITY SVS COORD	1	1	1
CUSTODIAN	1	1	1
DATABASE CLERK	3	3	3
DATABASE CLERK TEMP	1	1	1
DEPUTY DIR COMMUNITY SERVICES	1	1	1
DIR COMMUNITY SERVICES	1	1	1
RECORD, ACCT & MED BILLING	1	1	1
SENIOR ACCOUNT CLERK	2	2	2
SENIOR ACCOUNT CLERK/DATABASE	1	1	1
SENIOR TYPIST	1	1	1
	18	18	18

#### **CS - MENTAL HEALTH CLINIC**

	AM ENDED 2016	REQUESTED 2017	RECOMMENDED 2017
CLINICAL PROGRAM MANAGER	1	1	1
COMMUNITY MENTAL HEALTH NURSE	3	3	3
STAFF SOCIAL WORKER	7	7	7
STAFF SOCIAL WORKER I TEMP	1	1	1
STAFF SOCIAL WORKER II	2	2	2
	14	14	14

## CS - TREATMENT REACHING YOUTH

	AM ENDED 2016	REQUESTED 2017	RECOMMENDED 2017
STAFF SOCIAL WORKER	2	2	2
STAFF SOCIAL WORKER II	1	1	1
	3	3	3

#### CS - CASE MANAGEMENT

	AM ENDED 2016	REQUESTED 2017	RECOMMENDED 2017
ASST SOCIAL WORKER	3	3	3
ASST SOCIAL WORKER II	9	9	9
CLINICAL PROGRAM COORD II	1	1	1
COMMUNITY SVS COORD	1	1	1
	14	14	14

#### CS - MH CONTIN DAY/PSYCH TREAT

	AM ENDED 2016	REQUESTED 2017	RECOMMENDED 2017
ADMINISTRATOR OF REHAB. SVCS.	1	1	1
ASST SOCIAL WORKER II	1	1	1
STAFF SOCIAL WORKER II	1	1	1
	3	3	3

Department Total Position Count: 64 64 64

## A6010-6142 Family Services

The mission of the Department of Family Services is to promote the well-being and safety of our children, families and communities, and to remain in compliance with Federal and State regulations and mandates. The Department of Family Services is committed to providing the required services to eligible clients as required by regulations. Family Services administers State mandated programs. Family Services is required to develop an Integrated County Plan every three years and must be in compliance with the Administration for Children and Families Review requirements.

Family Services receives a significant amount of State and Federal funding for the programs that it administers. The amount of funding received is dependent on the program. As an example, the cost of food stamps is 100% funded by the Federal government. However, the County covers a portion of the cost for administration of this program. The figures in the pages that follow reflect the total amount of county funding provided to each program.

Programs administered by the Department of Family Services are mandated by various State and Federal regulations.

Functions of the Department of Family Services include:

- Administration
  - Contracts & contract monitoring
  - Annual plans, policies & procedures
  - o Personnel
  - Switchboard
  - o Mail run
  - Director of department and Division Commissioner
- Accounting
  - Accounts Payable & Accounts Receivable
  - C/R, Trust Accounts
  - Repayment of assistance
  - State billing
  - Grant monitoring
  - Payroll
  - o Flexible Fund Plan
  - Budgeting
  - Expense reports
  - Chargebacks
  - Process BICS payments & reports
  - o CCTA, monitoring payments of contracts and State changes
  - Handicapped children payments
  - School district billings
  - Statement of assistance for court
  - Time studies
  - Cost analysis
  - Local impact
- MIS Records

- Data entry of every application for assistance
- Scanning of Medical Assistance/Temporary Assistance/Food Stamps/HEAP cases
- Maintain records according to state standards
- Retrieval of records as needed
- Run WMS reports, COGNOS reports (Services cases)
- o Recertification apps, 3209 authorizations
- Maintenance of W9 records
- Data imaging
- Food Stamps
  - Provide food assistance to reduce hunger and malnutrition by supplementing the food purchasing of eligible low income (eligible) individuals
- Administration, screening, referral and case management for various programs offered by the department, including required employment programs associated with various assistance programs
- Medical Assistance Program
  - Determination of Medicaid eligibility: SSI cases, Foster Care cases, Nursing Home,
     Community Services, Medicare, restricted recipient program
  - Document processing
  - Eligibility recertification
  - Spend downs
  - Coverage issues
  - Insurance providers
  - SSA contact/DCAP
  - Health Insurance Premiums assistance
  - County share of Medicaid program
- Required employment programs associated with various assistance programs
- Family Services Legal Department
  - Legal advice in all areas of family court law; represent DFS in Child Protective Services cases, removal of children, PINS, Juvenile Delinquent proceedings, petitions written, Foster Care actions
  - TPR petitions
  - Adult Services: fair hearings, guardianships
  - Support cases
  - Fraud cases
  - HIPAA compliance office for County
- Special Investigations Unit
  - Investigations of eligibility on all applications
  - Allegations of fraud
  - Recoupment
  - Front End Detections
  - Burials
- Child Support Enforcement Unit/Support Collections
  - Establish support
  - Enforce and collect support in private support cases and in cases involving children in foster care and receiving public assistance
  - Locate missing parents
  - Establish paternity

- Medical support
- Investigation of financials, credit bureau checks, IRS tax refund offset, Lottery intercepts, Property executions, ETC.

#### Child Protective Services

- Investigate all reports of child abuse and maltreatment and determine if report is indicated
- Provide rehabilitative services to indicated case to remediate family problems and prevent further occurrences (services are CPS cases with preventive unit)

#### Child Welfare Preventive Services

- Case management services to maintain child in the home which must include day care, homemaker services, parent training, parent aid, transportation, clinical services, housing services, subsidies, 24 hour emergency services (cash, goods shelter)
- Children Services/Foster Care/Handicapped CSE Schools/Independent Living
  - Case management
  - Transportation
  - Supervision
  - Legal petitions
  - Court reports
  - Foster home recruitment and training
  - o Residential arrangements for court ordered placements
  - Regulatory reports and contacts
  - Adoption activities
  - Home studies/reports
  - Locate discharge resources
  - Assure medical and education needs

#### Adult Services

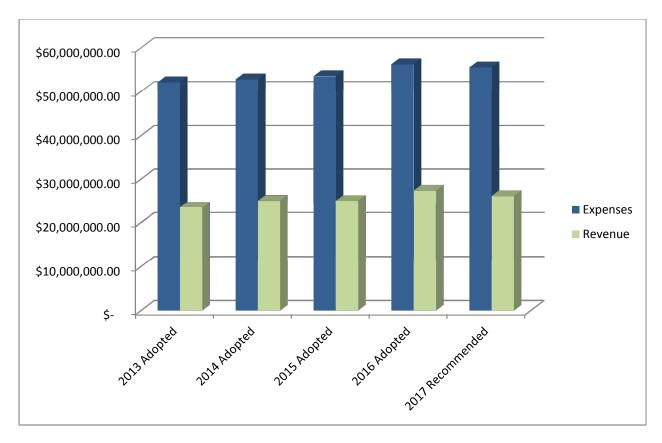
- Adult Protective
- Representative Payee (assigned by Social Security Administration)
- o Long Term Home Health Care
- o PCA
- Guardianships
- Information/referral
- Case management
- Transportation
- Application assistance
- HEAP/Temporary Assistance/Housing
- Foster Care
- Day Care
  - Financial assistance provided to eligible families in need of employment and/or treatment
- Service Contracts
  - o Preventive Services
  - Rehabilitative Services
  - Detention Prevention
  - Parent Training & Aid
- Family Assistance

- Temporary Assistance provided to eligible households that have a minor dependent child living with a parent or caretaker relative
- Includes many types of assistance, including fuel, housing assistance, can include multiple types of aid (Food Stamps, Medical Assistance, daycare transportation, etc.), supplemental to rent, security deposits, etc.
- Juvenile Delinquent Care
  - Court ordered placements
  - Case management
  - o After-care
  - Non-secure detention residential placements
- State Training School
  - Youth in custody of OCFS and placed in secure facilities
- Safety Net
  - Temporary assistance to eligible individuals with no minors in household only when standard of need may not be met by other programs
  - Cash and non-cash assistance
  - CASE type 12 drug/alcohol
  - Shelter and utility assistance (exceptions HIV dx)
- Emergency Aid for Adults
  - Emergency assistance to individuals
  - Families for single type issues/events
  - o May assist with utilities when HEAP is not open, etc.
  - Non-recurring expense
  - Veteran burials
- Home Energy Assistance Program (HEAP)
  - Federally funded home energy assistance program to assist low-income (eligible) households in meeting energy expenses

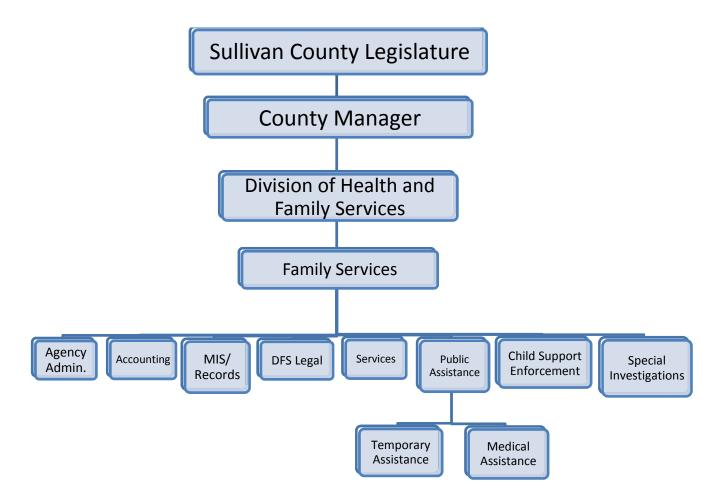
## **Budget Summary**

	2016 Amended	2017 Recommended
Budgetary Appropriations		
Personal Services	\$7,934,265	\$8,127,131
Fixed Equipment	\$0	\$0
Contract Services	\$43,126,881	\$42,261,276
Employee Benefits	\$5,240,720	\$5,169,140
Total Budgetary Appropriations	\$56,301,866	\$55,557,547
Budgetary Revenues		
Departmental Revenue	\$2,333,248	\$2,295,850
State Aid	\$9,445,730	\$8,789,388
Federal Aid	\$15,604,725	\$15,059,180
Total Budgetary Revenues	\$27,383,703	\$26,144,418
County Share	\$28,918,163	\$29,413,129

# Five Year Budget History



## **Organizational Structure**



# **Position Summary**

#### DFS GENERAL ADMINISTRATION

	AMENDED 2016	REQUESTED 2017	RECOMMENDED 2017
COMM DIV HEALTH & FAMILY SERV	1	1	1
DEPUTY COMM OF FAMILY SERVICES	2	2	2
DIVISION CONTRACT COMPLIANCE OFC	1	1	1
SECY II-COMM HEALTH FAMILY SVCS	1	1	1
STAFF DEV/HUMAN RESOURCES MGR	1	1	1
TRAINER	1	1	1
TYPIST	1	1	1
	8	8	8

#### DFS - ACCOUNTING

	AM ENDED 2016	REQUESTED 2017	RECOMMENDED 2017
ACCOUNT CLERK/DATABASE	1	1	1
CONTRACT MONITOR	1	1	1
FISCAL ADMINISTRATIVE OFFICER	0	1	0
FULL CHARGE BOOKKEEPER	1	1	1
SENIOR ACCOUNT CLERK/DATA BASE	4	4	4
SENIOR FISCAL ADMIN OFFICER	1	1	1
	8	9	8

#### DFS - MIS/RECORDS

	AM ENDED 2016	REQUESTED 2017	RECOMMENDED 2017
ACCOUNT CLERK	1	1	1
ACCOUNT CLERK/DATABASE	2	1	2
HELP DESK/DOCUMENTATION COORD	1	1	1
RECORDS MANAGEMENT CLERK	2	2	2
SENIOR ACCOUNT CLERK	0	1	0
SENIOR DATABASE CLERK	1	1	1
SYSTEMS OPERATOR	1	1	1
WMS COORDINATOR	1	1	1
	9	9	9

#### DFS - TEMPORARY ASSISTANCE

	AM ENDED 2016	REQUESTED 2017	RECOMMENDED 2017
ACCOUNT CLERK	4	4	4
ACCOUNT CLERK TFT	1	1	1
ACCOUNT CLERK/DATABASE	3	3	3
ACCOUNT CLERK/TYPIST	1	1	1
CLERK TFT	4	4	4
DIR TEMPORARY ASSISTANCE	1	1	1
DRIVER/COURIER	1	1	1
FAMILY SVCS CASE MANAGER	1	1	1
HEAD SOCIAL WELFARE EXAMINER	1	1	1
PRINCIPAL SOCIAL WELFARE EXAM	3	3	3
RECORDS MANAGEMENT CLERK	2	2	2
SENIOR SOCIAL WELFARE EXAMINER	7	7	7
SOCIAL WELFARE EXAMINER	19	19	19
	48	48	48

#### DFS - MEDICAL ASSISTANCE

	AM ENDED 2016	REQUESTED 2017	RECOMMENDED 2017
ACCOUNT CLERK	2	2	2
PRINCIPAL ACCOUNT CLERK	1	1	1
PRINCIPAL SOCIAL WELFARE EXAM	2	3	2
SENIOR ACCOUNT CLERK	1	0	1
SENIOR ACCOUNT CLERK/DATABASE	0	1	0
SENIOR SOCIAL WELFARE EXAMINER	4	3	4
SOCIAL WELFARE EXAMINER	9	9	9
	19	19	19

#### DFS - LEGAL

	AM ENDED 2016	REQUESTED 2017	RECOMMENDED 2017
FAMILY SERVICES ATTORNEY	3	3	3
LEGAL SECRETARY	1	1	1
LEGAL TYPIST	1	1	1
SENIOR FAMILY SVS ATTORNEY	1	1	1
	6	6	6

#### DFS - SPECIAL INVESTIGATIONS

	AM ENDED 2016	REQUESTED 2017	RECOMMENDED 2017
COORD SPEC INVESTIG & RESOURCE	1	1	1
FAMILY SVCS INVESTIGATOR	2	2	2
FAMILY SVCS INVESTIGATOR TRAINEE	1	1	1
PRINCIPAL ACCOUNT CLERK	1	1	1
SENIOR ACCOUNT CLERK	1	1	1
SENIOR ACCOUNT CLERK/TYPIST	1	1	1
SENIOR FAMILY SVCS INVESTIGATO	1	1	1
SOCIAL WELFARE EXAMINER	1	1	1
SR. SOCIAL WELFARE EXAMINER	1	1	1
	10	10	10

#### DFS - CHILD SUPPORT

	AM ENDED 2016	REQUESTED 2017	RECOMMENDED 2017
ACCOUNT CLERK	1	1	1
COORD CHILD SUPPORT ENFORCEMENT	1	1	1
COURT LIAISON	1	1	1
FAMILY SVCS INVESTIGATOR	5	7	7
PRINCIPAL ACCOUNT CLERK	1	1	1
SENIOR ACCOUNT CLERK	2	2	2
	11	13	13

## DFS-SERVICES

	AM ENDED 2016	REQUESTED 2017	RECOMMENDED 2017
ADMINISTRATIVE SECRETARY	1	1	1
CASE SERVICE AIDE	5	5	5
CASE SUPERVISOR	8	8	8
CASEWORKER	24	24	26
DATABASE CLERK	1	1	1
DIR SERVICES	1	1	1
SENIOR ACCOUNT CLERK/DATABASE	1	1	1
SENIOR CASE SERVICE AIDE	1	1	1
SENIOR CASEWORKER	22	22	22
SOCIAL WELFARE EXAMINER	1	1	1
	65	65	67

Department Total Position Count: 184 187 188

## A7310 Youth Programs

The Youth Bureau advances positive youth development. Its mission is to promote the well-being of all youth ages 0–21. The Youth Bureau's goals are to advance the physical, moral, mental, and social development of youth through positive youth activities; aid agencies in addressing the risk factors that lead to juvenile delinquency and youth crime; and encourage towns and villages to provide youth activities by giving them funds and technical assistance. The Youth Bureau functions and essential tasks are defined by NYS executive law and NYS Office of Children and Family Services (OCFS) policies and procedures.

The Youth Bureau receives funding from the State which is passed through to local youth programs, as well as some funding which is utilized by the County for administration of the department. The Youth Bureau is a non-mandated office.

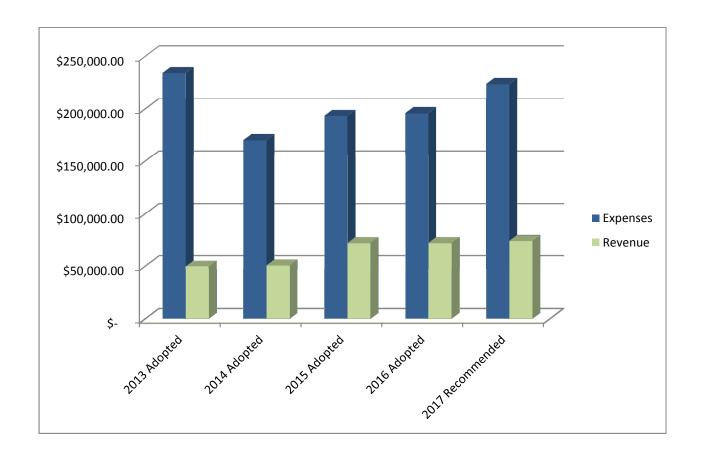
#### Functions of the Youth Bureau include:

- Program Funding and Oversight The Youth Bureau is the agency at the county level through which NYS OCFS directs funds to youth development and prevention. This function includes:
  - Observation and evaluation
  - Technical assistance with grant proposals
  - Measurement and reporting
  - Data entry into State computer system and reporting to State in accordance with State deadline
  - Fiscal monitoring
  - Assistance with and processing of fiscal claims, and oversight of programs granted special funds by Sullivan County Legislature
- Planning The Youth Bureau participates actively in cross-systems strategic planning groups, which includes:
  - Conducting needs assessment and countywide strategic planning through the Statemandated Child and Family Services Plan (CFSP)
- Promoting Opportunities and Collaboration The Youth Bureau actively promotes positive youth-development opportunities through sharing information and resources, and through outreach and advocacy to youth-serving programs.

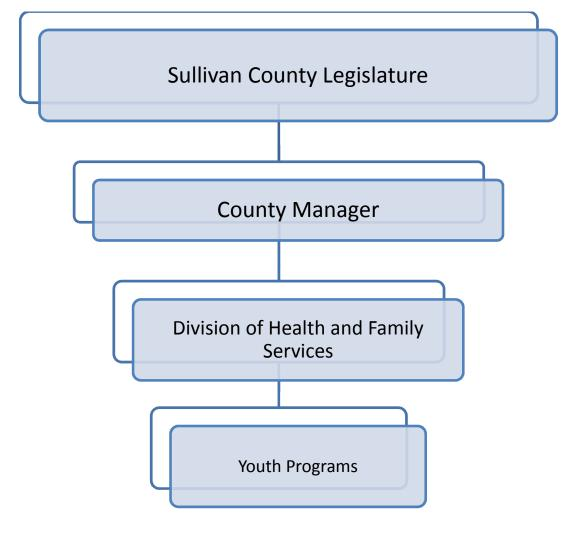
## **Budget Summary**

	2016 Amended	2017 Recommended
Budgetary Appropriations		
Personal Services	\$59,544	\$62,481
Fixed Equipment	\$0	\$0
Contract Services	\$95,689	\$112,055
Employee Benefits	\$40,662	\$49,436
Total Budgetary Appropriations	\$195,895	\$223,972
Budgetary Revenues		
Departmental Revenue	\$0	\$0
State Aid	\$71,931	\$73,922
Total Budgetary Revenues	\$71,931	\$73,922
County Share	\$123,964	\$150,050

## Five Year Budget History



## **Organizational Structure**



# **Position Summary**

#### YOUTH PROGRAMS

	AM ENDED 2016	REQUESTED 2017	RECOMMENDED 2017
CONTRACT MONITOR	0	1	0
DIR YOUTH SVS	1	1	1
	1	2	1

## A7610 Office for the Aging

The Office for the Aging provides many services to Sullivan County residents or property owners 60 years of age and older & who are registered with our office. Some examples are: meals both congregate & home bound, transportation both shopping & medical, legal services, caregiver services, assistive equipment loan, volunteer services, homemaker services, case management, Medicare insurance counseling, information & assistance, HEAP & the Point of Entry program. Our services are ongoing, funded yearly by the New York State Office for the Aging based on allocations by population, & there is no charge to our clients. As our senior population is growing we hope to be able to continue to provide these much needed services to our community.

The Office for the Aging receives funding for its programs from federal and state sources, as well as local donations. It is responsible for the administration of one mandated program, Point of Entry, which is mandated by NYS Elder Law 203 (8).

Functions of the Office for the Aging include:

- AAA Transportation
  - Supplemental program to cover costs of medical transportation & special needs transportation which includes some ambulette transports out of the county
- Caregiver Resource Center
  - This service provides information & counseling to caregivers through a contract with the Cornell Cooperative Extension.
- Community Services for the Elderly (CSE)
  - o Medical Transportation, Information & Assistance, & Case Management
- Nutrition Program Congregate Service Initiative (CSI)
  - o Required Dietician provides Nutrition Education & development of menus
- Expanded In-home Services for the Elderly Program (EISEP)
  - o Homecare, medical alerts, medical equipment & case management
  - o Program is designed to help keep seniors in their own homes.
- Health Insurance Information, Counseling and Assistance Program (HIICAP)
  - Health insurance counseling & referral program
  - o Provides key assistance to seniors who are Medicare eligible
- MIPPA SHIP/ADRC
  - Outreach, Information & Assistance with Medicare Beneficiaries, LIS/MSP & Part D counseling
  - Medicare preventive Services.
- Nutrition Services Incentive Program (NSIP)
  - Reimburses 69 cents per meal for eligible meals served to both congregate & home bound clients
- Point of Entry
  - Assist clients, regardless of age, with information for all aspects of Long Term Care
- Retired Senior Volunteer Program (Federal)
  - o Reimburses administrative costs associated with the volunteer program
- Retired Senior Volunteer Program (State)
  - Reimburses some costs for volunteers providing medical transportation out of the County

- Supplemental Nutrition Assistance Program (SNAP)
  - Home delivered meals to home bound clients
  - Provides a valuable service to our most vulnerable clients, who often do not see anyone other than the driver who delivers their meal
  - o Majority of clients are checked on daily Monday thru Friday

#### • Title III B

o Shopping bus service; legal services; case management; information & assistance.

#### • Title III C-1

o Serving congregate meals to clients at 13 Nutrition Sites.

#### • Title III C-2

- Home delivered meals to home bound clients
- Provides a valuable service to our most vulnerable clients, who often do not see anyone other than the driver who delivers their meal
- Majority of clients are checked on daily Monday thru Friday

#### Title III D

- o Evidence-Based Disease & Disability Prevention Program
- Must provide a service as outlined by NYSOFA which may include fall prevention, physical activities, nutrition & diet.

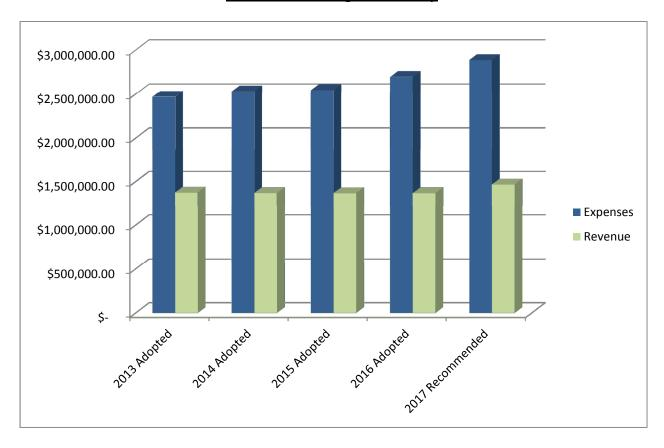
#### • Title III E

- Caregiver services through Cornell Cooperative Extension
- Medical alerts
- Information & assistance

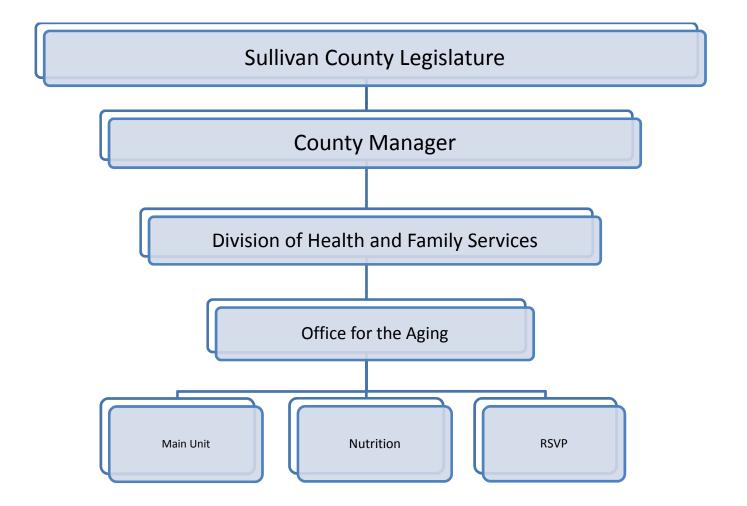
## **Budget Summary**

	2016 Amended	2017 Recommended
Budgetary Appropriations		
Personal Services	\$832,756	\$946,448
Fixed Equipment	\$0	\$0
Contract Services	\$1,348,018	\$1,383,202
Employee Benefits	\$517,348	\$559,633
Total Budgetary Appropriations	\$2,698,122	\$2,889,283
Budgetary Revenues		
Departmental Revenue	\$267,475	\$148,956
State Aid	\$620,021	\$855,839
Federal Aid	\$480,249	\$461,961
Total Budgetary Revenues	\$1,367,745	\$1,466,756
County Share	\$1,330,377	\$1,422,527

## Five Year Budget History



# Organizational Structure



# **Position Summary**

## AG - MAIN UNIT

	AM ENDED 2016	REQUESTED 2017	RECOMMENDED 2017
AGING SERVICES AIDE	2	2	2
AGING SERVICES SPECIALIST	2	2	2
AGING SVS SPECIALIST	1	1	1
CASE MANAGEMENT SPECIALIST EISEP	1	1	1
DIR AGING SERVICES	1	1	1
FULL CHARGE BOOKKEEPER	1	1	1
POINT OF ENTRY ASSISTANT	1	2	2
POINT OF ENTRY COORDINATOR	1	1	1
RSVP SPECIALIST SPL	0.4	0.4	0.4
	10.4	11.4	11.4

#### **AG - NUTRITION**

	AM ENDED 2016	REQUESTED 2017	RECOMMENDED 2017
AGING SERVICES AIDE	1	1	1
AGING SERVICES ASSISTANT	1	1	1
AGING SERVICES SPECIALIST	1	1	1
CHAUFFEUR RPT	5	5	5
CHAUFFEUR/FLOATER PT	1	1	1
NUTRITION SITE OPERATOR PT	3	3	3
NUTRITION SITE OPERATOR RPT	5	5	5
NUTRITION SVS COORD	1	1	1
	18	18	18

## AG - RSVP

	AMENDED 2016	REQUESTED 2017	RECOMMENDED 2017
RSVP PROGRAM COORDINATOR	1	1	1
RSVP SPECIALIST SPL	0.6	0.6	0.6
	1.6	1.6	1.6
Department Total Position Count:	30	31	31

## EI6020 Adult Care Center

The Sullivan County Adult Care Center provides residential services for up to 160 individuals who require either long-term care or short-term rehabilitative services. The ACC strives to assure that the residents are able to maintain the highest quality of life as well as the greatest degree of independence through individualized care plans. An Adult Day Health Program is provided for those people who can remain safely at home with the support of the program and its coordination with other community health care services. Daily meals are prepared for the Office for the Aging Meals-on-Wheels program.

The Adult Care Center receives funding by billing Medicare, Medicaid, Private Insurance, and private payees for services rendered. There is a County subsidy associated with providing the services of the nursing home which varies from year to year. Several variables affect this subsidy, including the number of beds filled as well as the source of payment (i.e.: private insurance will cover a greater share of the actual cost of care as opposed to Medicaid).

The Adult Care Center is a non-mandated service; however, as the County chooses to own and operate the facility, all operations are strictly regulated by the NYS Department of Health.

Functions of the Adult Care Center include:

#### Nursing

- Comprised of registered nurses, licensed practical nurses, and certified nurse's aides as well as domestic aides
- Maintain the residents' personal space by making beds, providing residents with personal care items and accompanying them on medical appointments as needed
- Provide direct care to the residents, including feeding, bathing, dressing, socialization, etc.
- Assess patient care needs and implement care plans to address these needs
- Coordinate care plans with clinical departments
- Delegate assignments to, and supervise, direct care staff
- Administer medication and treatments, and provide assistance with all activities of daily living
- Interact with the residents and their family members in order to educate them as well as provide support

#### Dietary

- o Includes the dietician, dietetic supervisor, cooks, and food service workers
- Plans, directs, and oversees the dietary/food service program
- Assesses the nutritional needs of the residents/registrants of the facility and the ADHP
- o Plans diets based on the physical and medical needs of each individual

#### Nursing Administration

- Director of Nursing & Assistant Director of Nursing direct all phases of the nursing services
- Work with the Administrator & Department Heads to establish policies/procedures to insure that competent care is being provided
- Supervise & evaluate the nursing staff
- Plan & direct in-service training, including the orientation of new staff
- Assists in keeping & reviewing records/reports required by licensing & payer agencies

- Assures that staffing is adequate to meet the needs of the facility
- o Participates in ordering necessary medical/clinical supplies needed for resident care

#### Activities

- Plans, directs, & provides a diversified program of activities geared to interests and needs, as well as physical, mental, & psychosocial well-being of the residents
- O Develops, maintains & reviews care plans

#### Social Services

- o Social Worker & case workers participate in the intake/screening of new residents
- o Participate in addressing individual, group, & family needs residents
- Develop care plans for residents' emotional, mental, & physical needs
- Work with community agencies to initiate safe discharges from the facility
- Coordinate/participate in resident council & address concerns

## Watchperson/Operations & Maintenance

- Patrols building/making rounds
- Monitors visitors
- Monitors residents while in the lobby and/or on the patio
- o Monitor residents who need to be supervised while smoking
- Transport specimen to the lab at CRMC as needed
- o Participate in fire drills/emergencies by announcing location of incident and communicating with fire dept./police/etc.

#### Central Supply/Laundry

- Order and distribute supplies;
- Monitoring inventory
- Assist in recording of supply charges against various departments
- Supervision of laundry workers
- Washing, drying, and folding resident personal clothing
- Return clothing to resident rooms/distributing sheets, blankets, pillows, etc.
- o Label personal clothing items for all residents
- Maintains record of items brought in upon admission and received during stay

#### Adult Day Health Care Program

- o RN Coordinator supervises LPN & CAN
- Assures that high standards of care are maintained that meet all CMS, DOH regulations
   & guidelines
- Provides supervision of nursing services provided to registrants
- Monitor medication regimens
- Schedules MD appointments as necessary
- Interviews potential admissions & completes necessary documentation when they are admitted to the program
- Schedule regular care plan meetings with the registrant and/or family
- Communicate with other community agencies who are involved in meeting the individual needs of the registrants
- CNA facilitates activities for the registrants and, with assistance from the nurses, provides personal care to registrants as needed
- Lunch and snacks are provided to the registrants as part of the daily schedule

#### Fiscal/General Accounting

- Develop, oversee, and audit fiscal policies
- o Perform accounting, auditing, budget maintenance, and other fiscal related duties

- Prepare and present reports with respect to the facility's operations and budget
- Conducts cost analysis
- Maintain an accounts receivable system involving resident billing
- Maintain system of records on employee payroll
- Process, sort, and index bills and receipts and maintain resident personal needs accounts
- Work closely with other departments and vendors to obtain supplies and services
- o Participate in paperwork necessary to for bid specifications

#### Administration

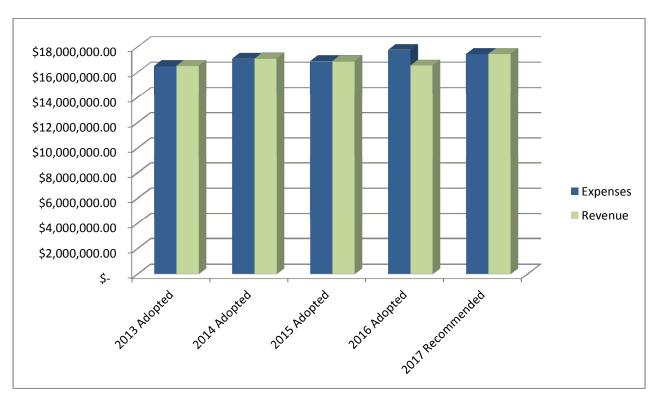
- Includes the Administrator and the Administrative Secretary
- Administrator is a mandated position by CMS/DOH and responsibilities include planning, organizing, directing, managing, and implementing all facets of the nursing home
- Decisions regarding operations, programming, employment, & integration of services
- Participate in the preparation of the annual budget and the maintenance of supporting records
- Periodically inspects the building, equipment, and service areas and directs repairs as needed
- Works closely with department heads to assure that CMS/DOH regulations and guidelines are being met
- The Administrative Secretary coordinates communication between departments and processes record keeping to ensure efficiency
- Supervises the maintenance of timekeeping and payroll functions
- Assists in providing general orientation to new staff
- Completes assignments delegated by the Administrator which includes communication with staff and other agencies, acting as a liaison for same, and providing direction to other clerical staff.

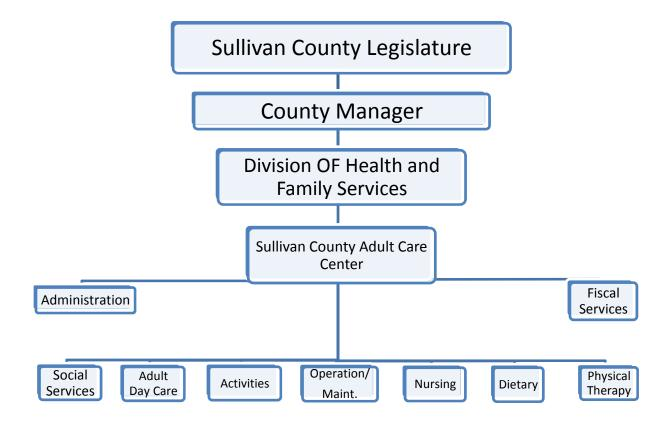
#### Therapy

 Includes Prime Rehab's contract with the facility which covers physical, occupational, and speech therapy

	2016 Amended	2017 Recommended
Budgetary Appropriations		
Personal Services	\$7,038,641	\$7,202,024
Fixed Equipment	\$330,000	\$0
Contract Services	\$5,460,076	\$5,461,746
Debt Service	\$212,659	\$590,292
Employee Benefits	\$4,925,698	\$4,770,200
Total Budgetary Appropriations	\$17,967,074	\$18,024,262
Budgetary Revenues		
Departmental Revenue	\$16,539,005	\$17,450,512
State Aid	\$0	\$0
Federal Aid	\$0	\$0
Interfund Transfer	\$0	\$0
Total Budgetary Revenues	\$16,539,005	\$17,450,512
County Share	\$1,428,069	\$573,750*

<sup>\* \$573,750</sup> from appropriated fund balance debt reserve allocated to repay debt.





Note: Fiscal Services includes Central Supply and Laundry Services; Dietary include the Sullivan County Meals on Wheels Program in addition to dietary services at the ACC; Nursing includes In-service Training.

# **Position Summary**

#### **ACC - NURSING ADMINISTRATION**

	AM ENDED 2016	REQUESTED 2017	RECOM M ENDED 2017
ASST DIR NURSING SVS	1	1	1
DIR NURSING SVS	1	1	1
	2	2	2

## ACC - INSERVICE TRAINING

	AM ENDED 2016	REQUESTED 2017	RECOMMENDED 2017
REGISTERED PROFESSIONAL NURSE	1	1	1
	1	1	1

## **ACC - NURSING**

	AM ENDED 2016	REQUESTED 2017	RECOM M ENDED 2017
ADULT CARE CTR PROGRAM COORD	1	1	1
DOMESTIC AIDE	4	4	4
HEAD NURSE/UNIT LEADER	4	4	4
HOUSE MANAGER	2	2	2
LICENSED PRACTICAL NURSE	19	19	19
NURSING ASSISTANT	63	63	63
NURSING ASST RPT	9	9	9
REGISTERED PROF NURSE PD	1	1	1
REGISTERED PROF NURSE RPT	1	1	1
REGISTERED PROFESSIONAL NURSE	9	9	10
	113	113	114

## ACC - ADULT DAY CARE

	AM ENDED 2016	REQUESTED 2017	RECOMMENDED 2017
ACC PROGRAM COORDINATOR	1	1	1
LICENSED PRACTICAL NURSE	1	1	1
NURSING ASST	1	1	1
	3	3	3

## ACC - CENTRAL MEDICAL SUPPLY

	AM ENDED 2016	REQUESTED 2017	RECOMMENDED 2017
COORD SUPPLY & INVENTORY CONTR	1	1	1
SUPPLY & INVENT CONTROL CLERK	1	1	1
	2	2	2

## ACC - ACTIVITIES

	AM ENDED	REQUESTED	RECOM M ENDED
	2016	2017	2017
ACTIVITIES DIRECTOR	1	1	1
LEISURE TIME ACTIVITIES AIDE	5	5	5
	6	6	6

## **ACC - PHYSICAL THERAPY**

	AM ENDED 2016	REQUESTED 2017	RECOMMENDED 2017
DIR REHABILITATION SVS	1	1	1
	1	1	1

## ACC - SOCIAL SERVICES

	AM ENDED 2016	REQUESTED 2017	RECOMMENDED 2017
CASEWORKER	2	2	2
MARKETING OUTREACH COORDINATOR	1	1	1
SUPERV. SOCIAL WKR (ACC)	1	1	1
	4	4	4

## ACC - DIETARY SERVICES - SUPV

	AM ENDED 2016	REQUESTED 2017	RECOM M ENDED 2017
DIETETIC SERVICES ASSISTANT	1	1	1
DIETETIC SVS SUPERVISOR	1	1	1
DIETICIAN	1	1	1
	3	3	3

## **ACC - DIETARY SERVICES**

	AM ENDED 2016	REQUESTED 2017	RECOMMENDED 2017
ASST COOK	3	3	3
ASST COOK - TEMP	1	1	1
COOK	1	1	1
FOOD SERVICE HELPER - ACC	17	17	17
FOOD SERVICE HELPER RPT - ACC	1	1	1
	23	23	23

## ACC - MEALS ON WHEELS

	AM ENDED 2016	REQUESTED 2017	RECOMMENDED 2017
ASST COOK	1	1	1
FOOD SERVICE HELPER -ACC	1	1	1
	2	2	2

## ACC - OPERATION & MAINTENANCE

	AM ENDED 2016	REQUESTED 2017	RECOMMENDED 2017
BUILDING SAFETY MONITOR (FT)	3	3	3
BUILDING SAFETY MONITOR (PD)	1	1	1
BUILDING SAFETY MONITOR RPT	1	1	1
WATCHPERSON	1	1	1
	6	6	6

## ACC - LAUNDRY & LINEN

	AM ENDED 2016	REQUESTED 2017	RECOMMENDED 2017
LAUNDRY WORKER	3	3	3
LAUNDRY WORKER RPT	1	1	1
	4	4	4

## ACC - FISCAL SERVICES

	AM ENDED 2016	REQUESTED 2017	RECOMMENDED 2017
FISCAL ADMINISTRATIVE OFFICER	1	1	1
	1	1	1

## **ACC - GENERAL ACCOUNTING**

	AM ENDED 2016	REQUESTED 2017	RECOMMENDED 2017
MEDICAL CODING & BILLING SPEC	1	1	1
SENIOR ACCOUNT CLERK	1	1	1
	2	2	2

## ACC - ADMINISTRATIVE OFFICES

	AM ENDED 2016	REQUESTED 2017	RECOMMENDED 2017
ACC STAFFING SVCS PROG COORD	1	1	1
ADMINISTRATIVE ASSISTANT	0	1	0
ADMINISTRATIVE SECRETARY	1	0	1
ADMINISTRATOR ADULT CARE CTR	1	1	1
WARD CLERK	4	4	4
	7	7	7
Department Total Position Count:	180	180	181

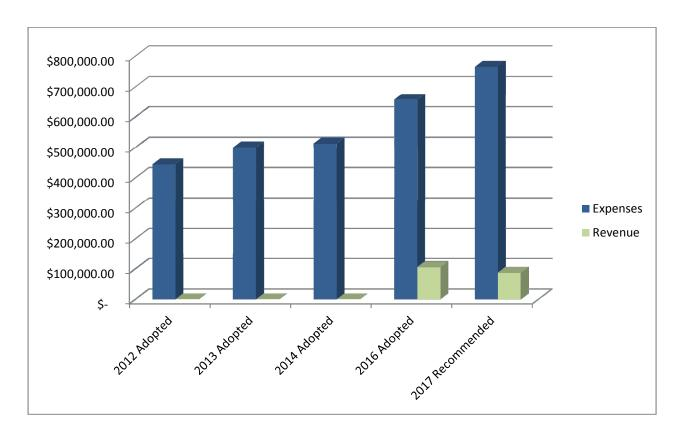
# Division of Management and Budget

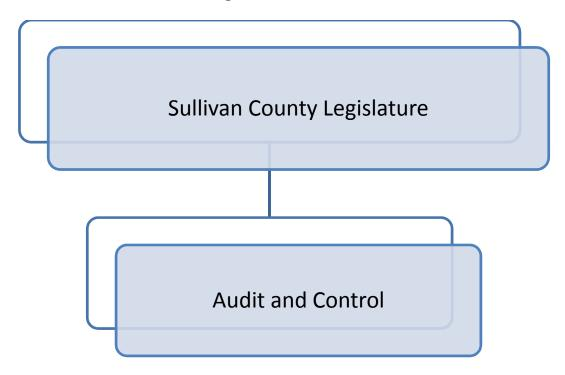
## A1320 Audit and Control

The mission of the Office of Audit and Control is to fulfill the duties set forth in the Charter and Administrative Code. One of the major responsibilities is to audit and process all lawful claims or charges against the County or against funds for which the County is responsible. It is also to promote accountability throughout the County government. Audit provides and will continue to provide various types of audit functions and services to all of our County departments as well as to the taxpayers of Sullivan County by keeping watchful eyes on expenditures that flow through our office. Audit serves the public interest by providing the Legislature, County Manager and other county management with reliable information, unbiased analysis and objective recommendations.

The Office of Audit and Control receives no outside funding and is 100% County cost. It is mandated by the County Charter.

	2016 Amended	2017 Recommended
Budgetary Appropriations		
Personal Services	\$294,841	\$332,529
Fixed Equipment	\$0	\$0
Contract Services	\$166,454	\$188,675
Employee Benefits	\$209,829	\$244,513
Total Budgetary Appropriations	\$671,124	\$765,717
Budgetary Revenues		
Departmental Revenue	\$106,028	\$87,489
Total Budgetary Revenues	\$106,028	\$87,489
County Share	\$565,096	\$678,228





	AM ENDED 2016	REQUESTED 2017	RECOMMENDED 2017
ACCOUNTS PAYABLE COORDINATOR	2	2	2
AUDIT CLERK	2	2	2
COUNTY AUDITOR	1	1	1
SENIOR AUDIT CLERK	1	1	1
STAFF AUDITOR	0	0	1
	6	6	7

## A1325-1330 Treasurer

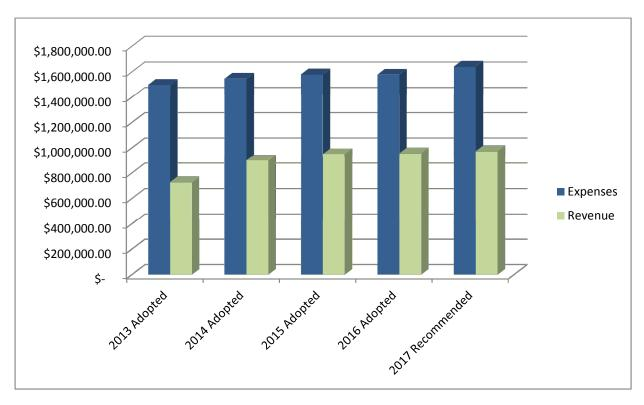
The County Treasurer is statutorily the Chief Fiscal Officer of the County and the real property delinquent tax collection and enforcement officer. The office is comprised of several departments: accounting, real property tax collection, real property tax administration, room tax enforcement, and solid waste revenue collection.

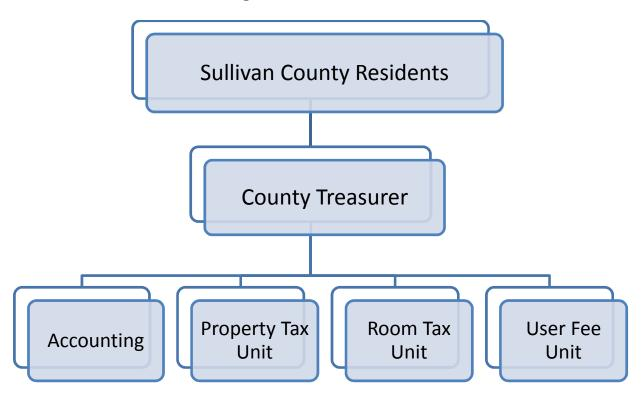
The Sullivan County Treasurer's Office receives funding through buyer premiums collected from the public auction of properties as well as administrative fees assessed for processing and advertising delinquent properties. The User Fee Unit is funded through the County's Refuse and Garbage Fund and thus is not charged to the General Fund. The Sullivan County Treasurer's Office is mandated by the County charter.

Functions of the Sullivan County Treasurer's Office include:

- Cash Management
- Cash receipts
- Check requests
- Assist departments with inquiries pertaining to general ledger
- o Entering, proofing, posting and running payroll
- Assist tax department
- Create, maintain & disburse court & trust actions
- Maintain interdepartmental/town/school chargeback
- Daily verification of tax department's cash drawers
- Track RMSCO data
- Create & maintain all Room Tax facilities
- Accept & log property brought to office by Coroners
- o Begin process to abandon unclaimed funds to New York State (annually)
- o Track civil & inmate funds sent by Sheriff
- Monthly maintenance of bank records
- o Records retention
- Process reports in various preference formats to file annual reports to DEC, NYS, etc.
- o Prepare & maintain hauler license/user permit renewal applications
- Print/mail monthly statements to charge customers
- Prepare monthly recycling/C&D/MSW reports
- Balance bank statements
- Enter/record checks received daily
- Data entry
- Record & enter receipt of bail funds from various courts
- Process certificates of residency

	2016 Amended	2017 Recommended
Budgetary Appropriations		
Personal Services	\$629,021	\$688,647
Fixed Equipment	\$0	\$0
Contract Services	\$498,039	\$488,703
Employee Benefits	\$457,419	\$464,468
Total Budgetary Appropriations	\$1,584,479	\$1,641,818
Budgetary Revenues		
Departmental Revenue	\$956,096	\$973,240
State Aid	\$0	\$0
Total Budgetary Revenues	\$956,096	\$973,240
County Share	\$628,383	\$668,578





# **Position Summary**

#### TR - ACCOUNTING

	AM ENDED 2016	REQUESTED 2017	RECOMMENDED 2017
COUNTY TREASURER	0.4	0.4	0.4
DEPUTY COUNTY TREASURER	0.4	0.4	0.4
SENIOR FISCAL ADMINISTRATIVE OFFICER	1	1	1
SENIOR ACCOUNTANT	1	1	1
STAFF ACCOUNTANT	0	0	1
	2.8	2.8	3.8

#### TR - ROOM TAX COLLECTION

	AM ENDED 2016	REQUESTED 2017	RECOMMENDED 2017
COUNTY TREASURER	0.1	0.1	0.1
DEPUTY COUNTY TREASURER	0.1	0.1	0.1
JUNIOR ACCOUNTANT	1	1	1
	1.2	1.2	1.2

## PROPERTY TAX UNIT

	AM ENDED 2016	REQUESTED 2017	RECOMMENDED 2017
ABSTRACTOR	1	1	1
COUNTY TREASURER	0.4	0.4	0.4
DEPUTY COUNTY TREASURER	0.4	0.4	0.4
PROP TAX SUPV/TAX ENFOR COORD	1	1	1
REAL PROPERTY EXAMINER/APPRAIS	1	1	1
REAL PROPERTY TAX SVC SPECIALIST	1	1	1
TAX CLERK II	1	1	1
TAX CLERK III	1	1	1
	6.8	6.8	6.8

## USER FEE UNIT

	AM ENDED 2016	REQUESTED 2017	RECOMMENDED 2017
COUNTY TREASURER	0.1	0.1	0.1
DEPUTY COUNTY TREASURER	0.1	0.1	0.1
JUNIOR ACCOUNTANT	1	1	1
	1.2	1.2	1.2
Department Total Position Count:	12	12	13

## A1340 Management and Budget

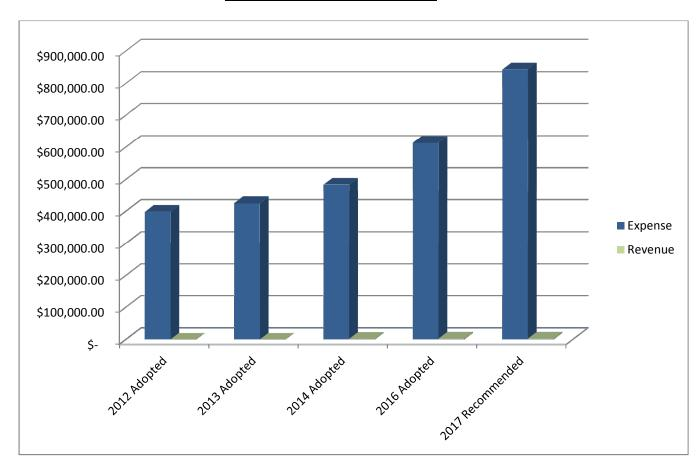
The Sullivan County Office of Management and Budget exists to support Sullivan County's fiscal integrity, accountability, and performance by providing budgeting, fiscal, analytical, operational policy and management support to the County Manager, Board of Legislators, Commissioners and Departments. It is our mission to ensure that the financial investment of all Sullivan County taxpayers is managed in a responsible manner.

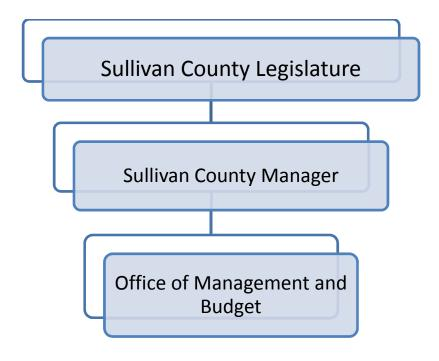
The Office of Management and Budget receives no outside funding and is 100% County cost. It is a non-mandated office.

Functions of the Office of Management and Budget include:

- Prepare the County's Tentative Operating Budget annually in conjunction with the Sullivan County Manager
- compile and provide data to the Sullivan County Legislature as requested during their review of the Tentative Budget
- Complete and file the County's Capital Plan
- Prepare the annual Tax Levy
- Compile monthly budget modifications and verify sufficient funds exist in the Adopted Operating Budget to cover the modifications
- Assist with the County's Annual Audit
- Assist other County departments with various projects, such as the upgrade of the Public Safety communication infrastructure
- Investigate financial impact of special projects as needed, such as financial impacts of capital projects

	2016 Amended	2017 Recommended
Budgetary Appropriations		
Personal Services	\$290,021	\$341,292
Fixed Equipment	\$0	\$0
Contract Services	\$162,963	\$281,550
Employee Benefits	\$163,295	\$220,294
Total Budgetary Appropriations	\$616,279	\$843,136
Budgetary Revenues		
Departmental Revenue	\$4,100	\$2,500
Total Budgetary Revenues	\$4,100	\$2,500
County Share	\$612,179	\$840,636





	AM ENDED 2016	REQUESTED 2017	RECOMMENDED 2017
COMM MANAGEMENT & BUDGET	1	1	1
DEPUTY COMM MGT&BUDGET	0.5	0.5	0.5
EXEC SEC TO COMM MGMT & BUDGET	1	1	1
FINANCIAL ANALYST	1	1	2
FISCAL ADMINISTRATIVE OFFICER	1	1	1
RESEARCH ANALYST	1	1	1
	5.5	5.5	6.5

## **Grants Administration**

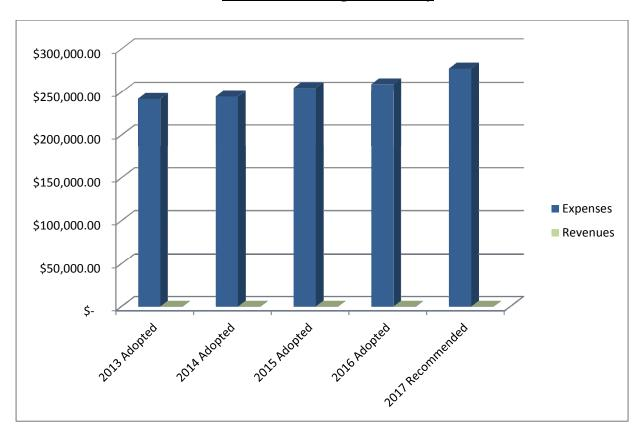
The mission of the Department of Grants Administration is to facilitate access to discretionary external funding for Sullivan County Government Departments, while improving the administration and management of existing grant / funding sources. The Department receives its funding from the County's general fund and is 100% County cost. It is not a mandated office.

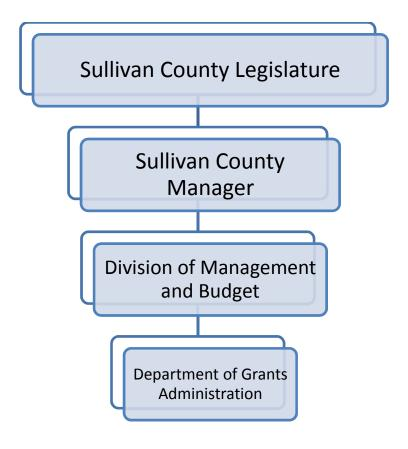
#### Functions of Grants Administration include:

- Conduct research to identify/pursue funding sources for various priorities as identified by the County Legislature, County Manager, and Department heads
- Collaborate with numerous County departments, municipalities and outside agencies, in the identification, procurement of funding, and advisement of administration and post award documentation
- Support/assist in the management of the fiscal and operational administration of funded programs
- Track, inventory, and report on all County department funding secured
- Provide technical and research assistance to all County departments, municipalities and external
  agencies who request demographic/other statistical information to support grant applications,
  establish government policies, and stimulate the economy
- Effectively communicate the fiscal requirements and impacts to the County Manager and Division of Management & Budget relative to funding secured
- Address "pop-in" inquiries from the County public on potential sources of funding to meet their individual or business needs

The budget for Grants Administration consists primarily of personal services and employee benefits (>95%), with a small amount of funding provided for office supplies, travel/county fleet chargebacks, postage, and printing.

	2016 Amended	2017 Recommended
Budgetary Appropriations		
Personal Services	\$165,706	\$169,131
Fixed Equipment	\$0	\$0
Contract Services	\$10,570	\$10,566
Employee Benefits	\$83,077	\$97,835
Total Budgetary Appropriations	\$259,353	\$277,532
Budgetary Revenues		
Departmental Revenue	\$0	\$0
State Aid	\$0	\$0
Total Budgetary Revenues	\$0	\$0
County Share	\$259,353	\$277,532





	AM ENDED 2016	REQUESTED 2017	RECOMMENDED 2017
GRANTS ADMIN SUPERVISORY ASSIST	1	1	1
GRANTS ADMINISTRATION SUPERVISOR	1	1	1
	2	2	2

## A1342 Risk Management

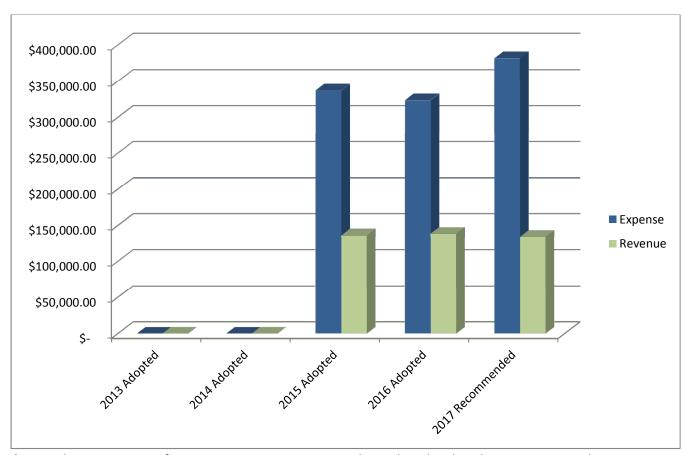
The mission of the Department of Risk Management and Insurance is to coordinate employee and retiree benefits, administration of the County's Workers' compensation insurance fund, and oversee property casualty insurance.

The Department of Risk Management and Insurance receives funding through chargebacks to other County agencies. It is responsible for several mandated programs including benefits administration as per the County's collective bargaining agreements, and maintenance of Worker's Compensation insurance as per WCL §3; WCL §50; Chapter 43, and Article I of the Sullivan County Code.

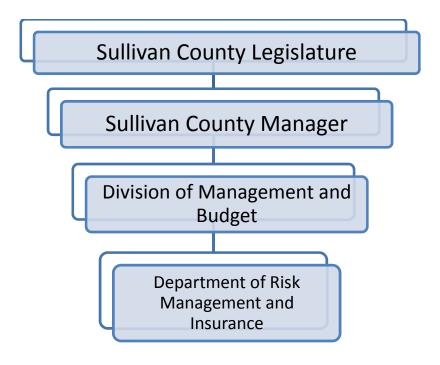
Functions of the Office of Risk Management and Insurance include:

- Administration/coordination of Health, Dental, Vision, AFLAC, Retiree Benefits, COBRA
- Administration of dental and vision benefits for SCCC employees
- Liaison with benefit providers, brokers and bargaining units
- Administer/process monthly billing
- Administration of Medicare Part B reimbursements
- Provide customer service to employees, retirees and their dependents
- Accounting functions regarding the County Health account
- Reconciliation of all payroll deduction discrepancy reports
- Determination/payment of buyouts
- Maintain schedule of County owned/leased buildings, vehicles and equipment
- Review coverage and secure quotations for renewal programs for each policy maintained by and for the County of Sullivan
- Monitor performance of our insurance brokers and companies
- Subrogate against others for damage to County property
- Procures policies in addition to the property casualty insurance
- Administration of Workers Compensation fund; ongoing monitoring of claims; conversion of WC incident reports to C-2 forms and data entry; quarterly activity checks; processing employer reimbursements; processing Special Funds checks; Processing RMSCO check register; coordination of pre-employment physicals for all entities; preparing WC apportionment

	2016 Amended	2017 Recommended
Budgetary Appropriations		
Personal Services	\$189,642	\$230,104
Fixed Equipment	\$0	\$0
Contract Services	\$44,389	\$44,519
Employee Benefits	\$89,545	\$107,231
Total Budgetary Appropriations	\$323,576	\$381,854
Budgetary Revenues		
Departmental Revenue	\$138,500	\$134,000
Total Budgetary Revenues	\$138,500	\$134,000
County Share	\$185,076	\$247,854



<sup>\*</sup>Note: The Department of Human Resources was previously combined with Risk Management. The departments were split into separate organizations in 2015.



	AM ENDED 2016	REQUESTED 2017	RECOMMENDED 2017
ASST DIR RISK MANAGEMENT & INS	1	1	1
DIR RISK MGMT & INSURANCE SPL	1	1	1
INSURANCE CLERK SPL PT	1	1	1
LOSS PREVENTION COORDINATOR	0	0	1
RISK MGMT & INS. PROG COORD	1	1	1
	4	4	5

## A1343 Payroll

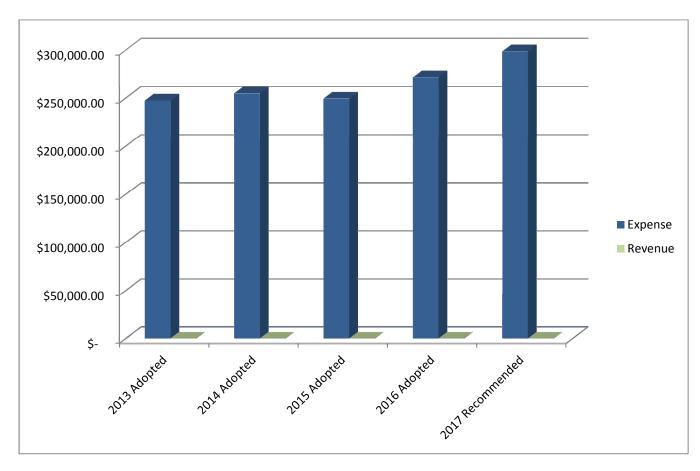
The Sullivan County Office of Payroll processes biweekly payroll for all County employees, provides software support for Countywide timekeeping and financial software systems, and provides reports for various entities.

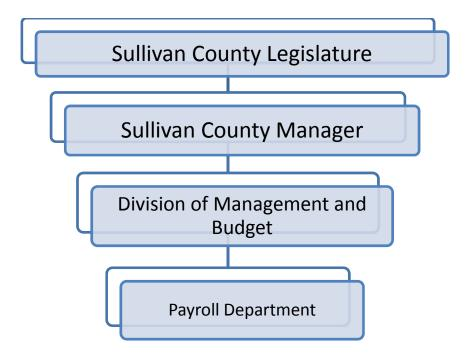
Payroll receives its funding from the County's general fund and is 100% County cost. It is not a mandated office.

Functions of the Payroll Department include:

- Process biweekly payroll including payment of all biweekly payroll taxes
- Reconcile and pay all employee deductions including union dues, retirement contribution, retirement loans, garnishments, credit union deposits, etc.
- Reconciliation of all federal and state quarterly and annual reports, such as NYS 45 and W-2 reports
- Reconciliation and filing of monthly NYS Retirement report
- Maintain the New World employee database, and answer all correspondence regarding employment verification, unemployment, NYS Retirement inquiries, etc.
- Provide software support for the County wide timekeeping system (Smartlinx), New World Human Resources module, and New World financial module
- Act as liaison between software vendor, MIS and departments to implement conversions
- Crystal Report writing for various entities including unions, departments, auditors, FOIL requests, etc.

	2016 Amended	2017 Recommended
Budgetary Appropriations		
Personal Services	\$167,419	\$184,365
Fixed Equipment	\$0	\$0
Contract Services	\$14,231	\$6,728
Employee Benefits	\$90,268	\$107,595
Total Budgetary Appropriations	\$271,918	\$298,688
County Share	\$271,918	\$298,688





	AM ENDED 2016	REQUESTED 2017	RECOMMENDED 2017
DEPUTY COMM MGT&BUDGET	0.5	0.5	0.5
PAYROLL COORD/SOFTWARE SUPP TECH	1	1	1
PRINCIPAL PAYROLL CLERK	0	1	1
PRINCIPAL PAYROLL CLERK	0	1	0
SENIOR PAYROLL CLERK	2	0	1
	3.5	3.5	3.5

## A1344 Health Finance

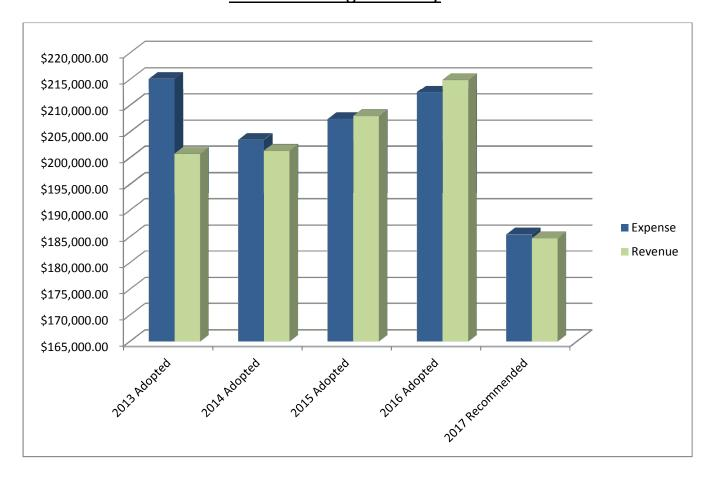
The Sullivan County Health Finance Department exists to support the financial needs of the Adult Care Center, Department of Community Services, and the Department of Public Health.

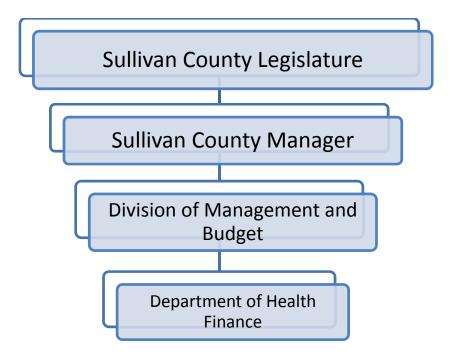
The Health Finance Department receives funding from the State and Federal government for the administration of the health programs of the three departments. It is a non-mandated office.

Functions of the Health Finance Department include:

- Billing to Federal and State governments and insurance companies for reimbursement of the costs of providing services within the Adult Care Center, Community Services and Public Health departments
- Monitoring of the operating budget for respective departments, the participation in the completion of the annual audit, federal single audit, and various cost reports.

	2016 Amended	2017 Recommended
Budgetary Appropriations		
Personal Services	\$130,025	\$107,888
Fixed Equipment	\$0	\$0
Contract Services	\$0	\$0
Employee Benefits	\$82,512	\$77,580
Total Budgetary Appropriations	\$212,537	\$185,468
Budgetary Revenues		
Departmental Revenue	\$214,912	\$184,719
Total Budgetary Revenues	\$214,912	\$184,719
County Share	\$(2,375)	\$749





	AM ENDED 2016	REQUESTED 2017	RECOMMENDED 2017
ACCOUNT CLERK	1	1	1
ACCOUNT CLERK/DATABASE	1	1	1
FISCAL ADMINISTRATIVE OFFICER	1	1	1
FULL CHARGE BOOKKEEPER	1	1	1
INTAKE BILLING COORDINATOR	1	1	1
PRINCIPAL ACCOUNT CLERK	5	5	5
SENIOR ACCOUNT CLERK	2	2	2
SENIOR ACCOUNT CLERK/TYPIST	1	1	1
	13	13	13

## A1345-1610 Purchasing and Central Services

The Sullivan County Office of Purchasing provides quality goods and services, at the lowest possible cost, meeting the needs of the Departments and Agencies. The Sullivan County Office of Central Services provides mail/courier services five days per week to the Government Center, Jail/Courthouse Complex and the Human Services Complex in Liberty, NY.

The Office of Purchasing receives no outside funding and is 100% County cost. The Office of Central Services receives no outside funding and is 100% County cost, however, a majority of the cost is charged back to County departments and is included in their budgets. Both are non-mandated offices.

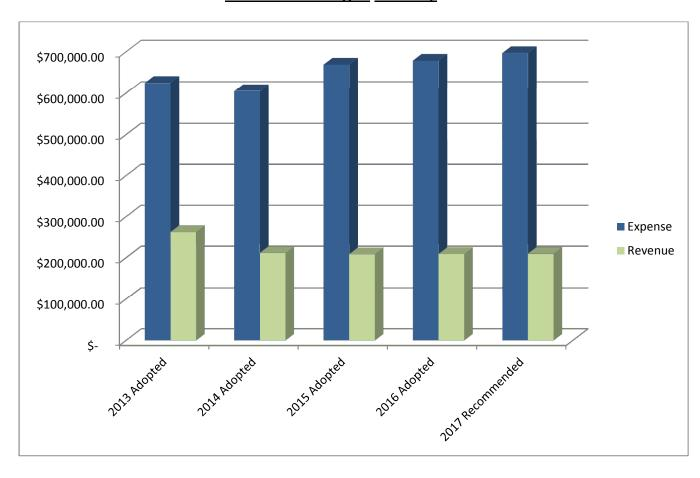
#### Functions of the Office of Purchasing include:

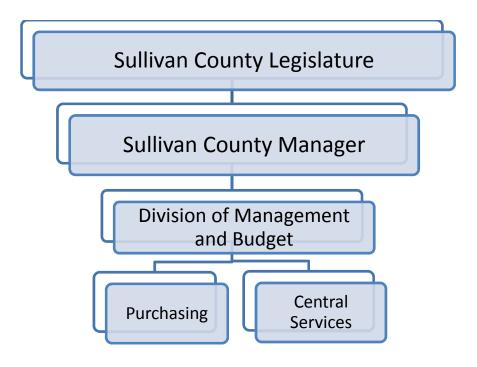
- Provide a procurement process that includes research, development, writing, executing and award of various bids, RFP's, quotes and everyday purchase orders for all necessary services, items and materials
- Processes and files all contracts that follow procurement guidelines

#### Functions of the Office of Central Services include:

- Mail is sorted, delivered and processed daily
- Mailroom services are currently outsourced to the Kristt Company, which provides one employee and includes transportation for all pickups and delivery

	2016 Amended	2017 Recommended
Budgetary Appropriations		
Personal Services	\$261,195	\$268,490
Fixed Equipment	\$0	\$0
Contract Services	\$277,121	\$278,690
Employee Benefits	\$141,635	\$150,287
Total Budgetary Appropriations	\$679,951	\$697,467
Budgetary Revenues		
Departmental Revenue	\$209,654	\$209,925
Total Budgetary Revenues	\$209,654	\$209,925
County Share	\$470,297	\$487,542





	AM ENDED 2016	REQUESTED 2017	RECOMMENDED 2017
ASST DIR PURCHASING & CEN SVC	1	1	1
DIR PURCHASING & CENTRAL SVS	1	1	1
PURCHASING COORD	2	2	2
SENIOR ACCOUNT CLERK/DATABASE	1	1	1
	5	5	5

## A1410 County Clerk's Office/A1460 Records Management

The County Clerk's Office provides the public at large, as well as users, with cost effective and efficient delivery of services, and provides said services in a timely and courteous manner. It is composed of two distinct units, the Main Unit and the Department of Motor Vehicles. The County Clerk also oversees the Office of Records Management. The County Clerk Main Unit is the Constitutional office for recordings and filings. The Department of Motor Vehicle is the County's local agent for the NYS Department of Motor Vehicles. The Office of Records Management is responsible for storing all records, and coordinating the maintenance and destruction of records according to State Laws.

The County Clerk's Office receives funding from several sources of revenue, including fees for transactions such as filings, recordings, permits, licenses, and registrations. The County Clerk's Office Main Unit is mandated by the New York State Constitution. The Department of Motor Vehicles and the Office of Records Management are not mandated.

#### Functions of the County Clerk Main Unit include:

- Filing and recording of official records and documents including deeds, real property proceedings, maps, and civil proceedings
- Processing and issuing passports
- Processing and issuing pistol permits
- Notary services
- Precious gems law
- Administers F.A.V.O.R. program
- Issuance of peddlers permits
- Issuance of DBA
- Naturalization documents

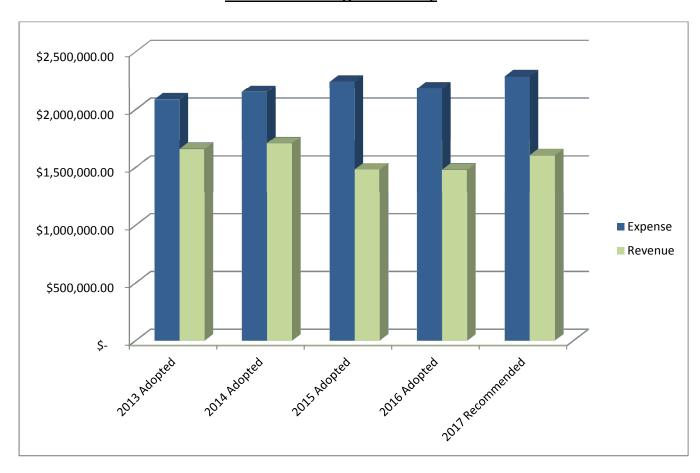
## Functions of the Department of Motor Vehicles include:

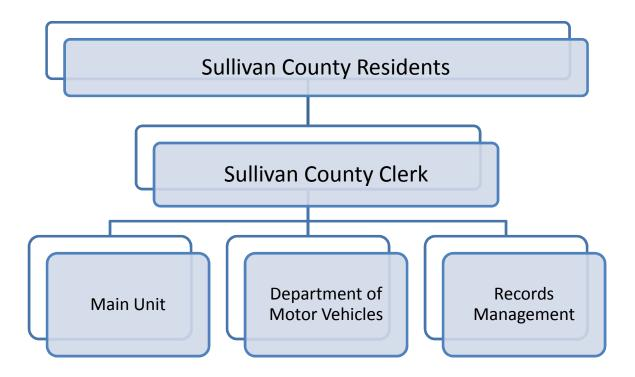
 Responsibilities related to all transactions and services related to the NYS Department of Motor Vehicles, including driver's license transactions, vehicle registration, issuance of license plates, etc.

#### Functions of the Records Management Department include:

Systematic maintenance, retrieval, and disposing of records in accordance with NYS Archives

	2016 Amended	2017 Recommended
Budgetary Appropriations		
Personal Services	\$1,145,732	\$1,170,852
Fixed Equipment	\$0	\$0
Contract Services	\$264,539	\$331,077
Employee Benefits	\$773,425	\$787,146
Total Budgetary Appropriations	\$2,183,696	\$2,289,075
Budgetary Revenues		
Departmental Revenue	\$1,478,116	\$1,601,396
State Aid	\$0	\$1,500
Total Budgetary Revenues	\$1,478,116	\$1,60,896
County Share	\$705,580	\$687,679





# **Position Summary**

#### **CC MAIN UNIT**

	AM ENDED 2016	REQUESTED 2017	RECOMMENDED 2017
CORONER/COUNTY CLERK'S AIDE	0.5	0.5	0.5
COUNTY CLERK	1	1	1
COUNTY CLERK WORKER I	3	3	3
COUNTY CLERK WORKER II	7	7	7
COUNTY CLERK WORKER III	2	2	2
DEPUTY COUNTY CLERK I	1	1	1
FISCAL ADMINISTRATIVE OFFICER	1	1	1
	15.5	15.5	15.5

#### CC - DMV

	AM ENDED 2016	REQUESTED 2017	RECOMMENDED 2017
COUNTY CLERK WORKER I	3	3	3
COUNTY CLERK WORKER II	3	3	3
COUNTY CLERK WORKER III	2	2	2
DEPT OF MOTOR VEHICLE ADMIN	1	1	1
MOTOR VEHICLE BUREAU CUSTOMER SE	1	1	1
	10	10	10

#### RECORDS MANAGEMENT

	AM ENDED 2016	REQUESTED 2017	RECOMMENDED 2017
RECORDS MANAGEMENT SURVEY TECH	2	2	2
	2	2	2
Department Total Position Count:	27.5	27.5	27.5

#### A1430 Human Resources

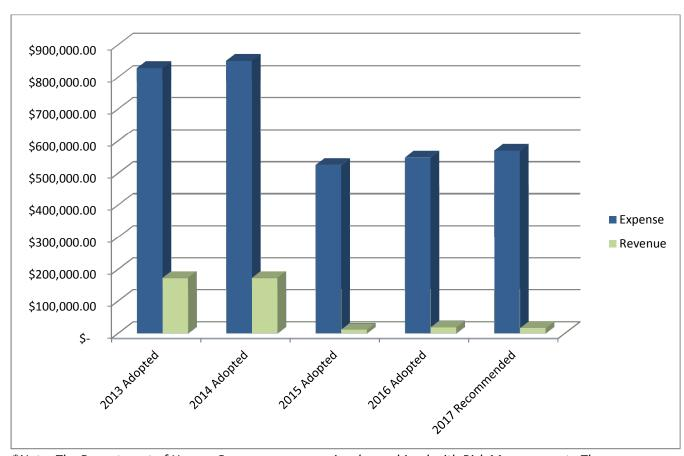
The mission of the Department of Human Resources is to coordinate all employee related issues, including but not limited to Civil Service Administration, EEOC related matters, interpretation and negotiation of employee collective bargaining agreement, and drafting and enforcing employment policies.

The Department of Human Resources receives funding from Civil Service Exam fees, as well as through chargebacks to other County agencies. It is responsible for several mandated programs including Civil Service Administration as per Article 5, Section 6 of the New York State Constitution and the Civil Service Law of the State of New York.

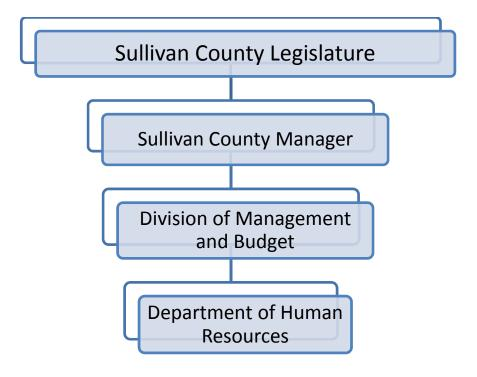
Functions of the Department of Human Resources include:

- Administration of the State and County Civil Service Laws, Rules and Regulations for 41
   Jurisdictions within Sullivan County
- Drafting Job Descriptions/ Duties
- Certifying payroll
- Creation/ maintenance of Roster Cards
- Ensuring that titles are created and filled in compliance with Civil Service Law
- Certification of Lists
- Assist with issues such as layoffs
- Assist with canvassing, interviewing and hiring of employees
- Assists in orientation of all new County employees
- Administration of Civil Service Exams
- Preparing/reporting employee information to NYS Retirement System and for Unemployment vendor
- Investigation and resolution of EEOC complaints
- Administration, coordination and eligibility determines for Family Medical Leave Applications.

	2016 Amended	2017 Recommended
Budgetary Appropriations		
Personal Services	\$276,438	\$296,368
Fixed Equipment	\$0	\$0
Contract Services	\$106,922	\$113,950
Employee Benefits	\$169,165	\$160,580
Total Budgetary Appropriations	\$552,525	\$570,898
Budgetary Revenues		
Departmental Revenue	\$18,500	\$16,000
Total Budgetary Revenues	\$18,500	\$16,000
County Share	\$534,025	\$554,898



<sup>\*</sup>Note: The Department of Human Resources was previously combined with Risk Management. The departments were split into separate organizations in 2015.



	AM ENDED 2016	REQUESTED 2017	RECOMMENDED 2017
ADMINISTRATIVE SECRETARY	1	1	1
HUMAN RESOURCES DIR/PERS OFFICER	1	1	1
PERSONNEL ASSISTANT	2	2	2
PERSONNEL/PAYROLL TECHNICIAN	1	0	0
PRINCIPAL PERSONNEL ASSISTANT	0	2	2
SENIOR PERSONNEL ASST	2	0	0
	7	6	6

#### A1450 Board of Elections

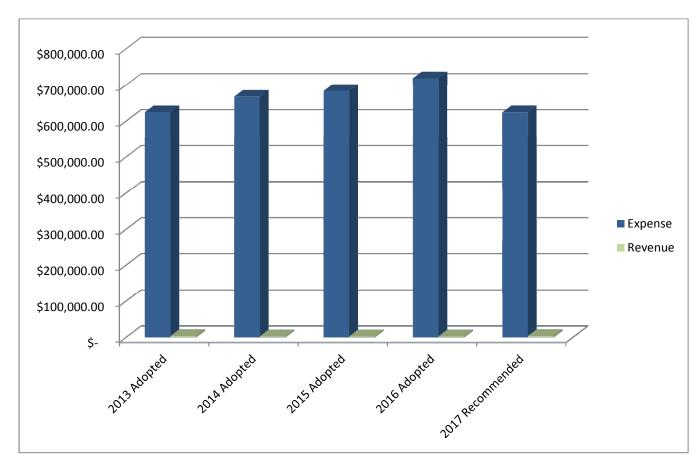
The Sullivan County Board of Elections' primary function is to afford every eligible person in Sullivan County the opportunity to vote in all Elections that they are qualified to vote in according to Federal and State constitutional mandates.

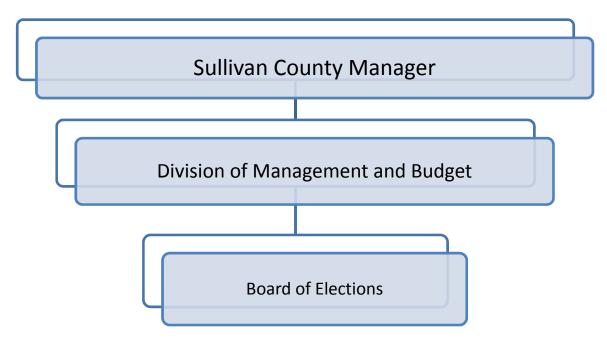
The BOE receives its revenues primarily from local tax dollars. The BOE continues to make every effort to save money, solicit grant funds and keep all legislators apprised of the ever rising cost of running elections.

Sullivan County Board of Elections is a mandated office. All functions of the BOE are mandated by the Federal and NY State Constitutions and Election Laws.

The function of the Board of Elections is to provide residents that qualify with the opportunity to vote in a professional process required by the Federal and State Governments.

	2016 Amended	2017 Recommended
Budgetary Appropriations		
Personal Services	\$426,054	\$366,147
Fixed Equipment	\$0	\$0
Contract Services	\$155,723	\$116,197
Employee Benefits	\$171,143	\$142,303
Total Budgetary Appropriations	\$752,920	\$624,647
Budgetary Revenues		
Departmental Revenue	\$3,000	\$4,000
State Aid	\$0	\$0
Federal Aid	\$0	\$0
Total Budgetary Revenues	\$3,000	\$4,000
County Share	\$749,920	\$620,647





<sup>\*</sup>Note: The Board of Elections reports through the Division of Management and Budget for administrative purposes only.

	AM ENDED	REQUESTED	RECOMMENDED
	2016	2017	2017
COMM ELECTIONS	2	2	2
DEPUTY COMM ELECTIONS	2	2	2
SENIOR CLERK	2	2	2
	6	6	6

#### A1680 Management Information Systems

The Department of Management Information Systems (MIS) is a business process service bureau that provides IT services and information to all County Divisions, several local governmental units (assessors, law enforcement, etc.), internal customers (users), vendor and service accounts and computer and server accounts. MIS is responsible for over 370 applications, copy/print/scan services, all fax and VoIP/legacy phones, and provides systems support, maintenance, enhancements and new development for all major systems applications.

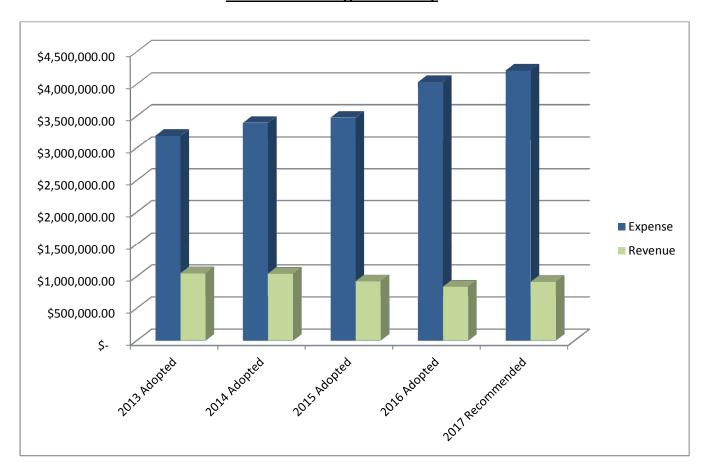
MIS is under the administration of the Division of Management and Budget and the County Manager and is comprised of four organizational disciplines, including Administration – Internal Services, Application Services, Technical Systems and Networking. There are a little over 65 unique job classifications within the MIS Department performed and carried out.

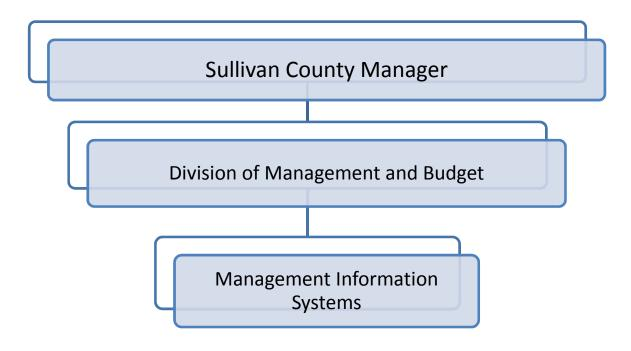
MIS charges back approximately one third of its budget to departments that receive state and federal reimbursement for services in order to maximize revenue to the County. The remaining two thirds is county share. MIS is a non-mandated office, however, the department provides support and solutions to mandated programs and functions that exist in other departments.

Functions of the Department of Management Information Systems include:

- Computer support
- Network support
- Security (protection of the County's electronic infrastructure from attacks both foreign and domestic)
- Software solutions
- Telephone services
- Copy & print services
- Administrative functions
- Employee training

	2016 Amended	2017 Recommended
Budgetary Appropriations		
Personal Services	\$927,118	\$944,292
Fixed Equipment	\$0	\$0
Contract Services	\$2,599,884	\$2,725,046
Employee Benefits	\$555,490	\$543,482
Total Budgetary Appropriations	\$4,082,492	\$4,212,820
Budgetary Revenues		
Departmental Revenue	\$843,112	\$915,785
State Aid	\$0	\$0
Total Budgetary Revenues	\$843,112	\$915,785
County Share	\$3,239,380	\$3,297,035





	AM ENDED 2016	REQUESTED 2017	RECOMMENDED 2017
CHIEF INFORMATION OFFICER	1	1	1
CLIENT SUPPORT TECHNICIAN I	3	3	3
DIR APPLIC DEVELOP & SUPPORT	1	1	1
DIR OPERATIONS AND NETWORK ADM	1	1	1
GIS ADMINISTRATOR	0	0	1
HELP DESK/DOCUMENTATION SPECIALI	1	1	1
INFORMATION SYSTEMS SUPPORT SPEC	1	1	1
INFORMATION/NETWORK SECURITY OFF	1	1	1
IT ADMINISTRATIVE COORDINATOR	1	1	1
MANAGEMENT INFO SYSTEMS COORD	1	1	1
NETWORK ENGINEER	1	1	1
PC SPECIALIST	2	2	2
SENIOR NETWORK ENGINEER	1	1	1
SENIOR PC SPECIALIST	1	1	1
WEBMASTER	1	1	0
	17	17	17

## A2490 Community College Tuition

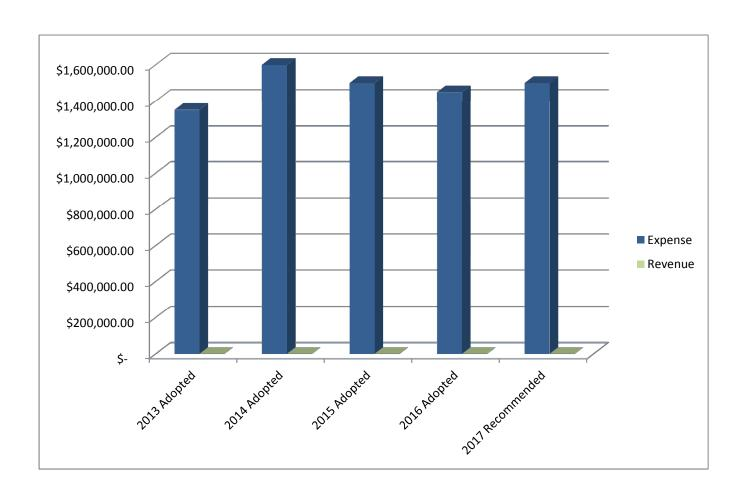
This account reflects tuition chargebacks made by the County to other in-state community colleges attended by Sullivan County residents. There are two components of the Chargebacks the County pays to community colleges:

- Operating Chargebacks: Community colleges charge to and collect from each county within the state an allocable portion of the local sponsor's share of the operating costs of such community college attributable to such nonresident students, computed on a per student basis.
- Capital Chargebacks: Monies received from the counties shall be deposited in the community college fund in accordance with subdivision 5-b of section 6304 of the Education law and shall be separately accounted for within said fund, and be used:
  - 1. To meet the sponsor's share of the costs of acquisition of land and the acquisition, construction or rehabilitation of buildings;
  - 2. To reduce indebtedness of the sponsor incurred for capital costs of a community college;
  - 3. To pay the sponsor's costs of financing such indebtedness; and
  - 4. For the sponsor's share of such other purposes as are normally permitted within an approved capital construction budget

Sullivan County pays to each Community College \$300 per full-time student.

New York Education Law sections 6304 and 6305 govern community college chargebacks.

County Share	\$1,450,000	\$1,500,000
Total Budgetary Appropriations	\$1,450,000	\$1,500,000
Contract Services	\$1,450,000	\$1,500,000
Budgetary Appropriations	2016 Amended	2017 Recommended



## A2495 Community College Contribution

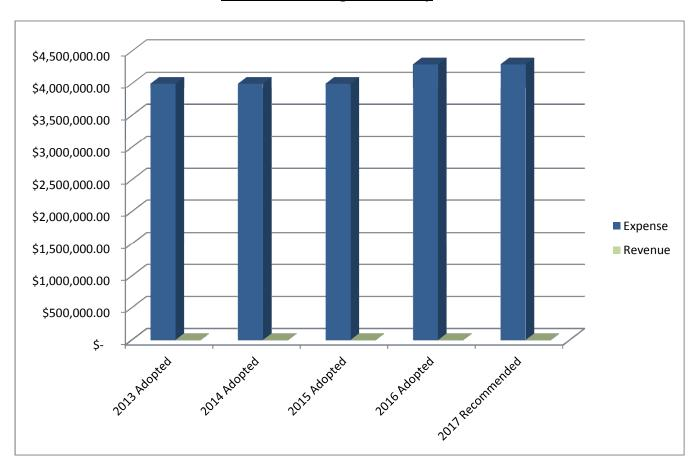
The Contribution to College budget organization reflects the annual County subsidy paid to the Sullivan County Community College operating budget. Community Colleges were to be funded one-third from the Counties, one-third from tuition, and one-third from State Aid. This formula has changed over the years as the State reduced the amount of aid it sends to the Community College.

In addition to tuition chargebacks, and the contribution to the Sullivan County Community College, the County has annual debt services payments associated with debt issued for college construction projects.

The County contribution to the College is 100% County cost with no outside funding.

As local sponsor, the County is required to provide funding to Sullivan County Community College, as mandated by State Education law section 6304(c).

County Share	\$4,300,000	\$4,300,000
Total Budgetary Appropriations	\$4,300,000	\$4,300,000
Contract Services	\$4,300,000	\$4,300,000
Budgetary Appropriations	2016 Amended	2017 Recommended

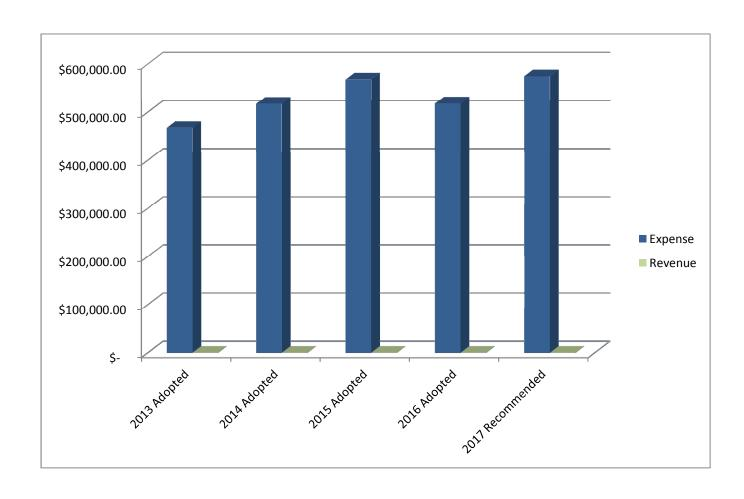


#### A6410 Public Information

Appropriations from the "Public Information" budget organization include funding for a contract to a not-for-profit tourism agency, which receives 85% of the room tax receipts collected by the County. Additionally, funding in the amount of \$50,000 is budgeted for a "matching funds" program to assist local businesses with advertising.

New York State Tax Law section 1202-J\*2 mandates that, "All revenues resulting from the imposition of the tax authorized by this section shall be paid into the treasury of the County of Sullivan and shall be credited to and deposited in the general fund of the county; thereafter to be allocated and paid to a not-for-profit corporation under contract with the county for the promotion of tourism in the county. Provided, however, that such local law shall provide that the county shall be authorized to retain up to a maximum of fifteen percent of such revenue to defer the necessary expenses of the county in administering such tax."

County Share	\$518,000	\$575,000
Total Budgetary Appropriations	\$518,000	\$575,000
Employee Benefits	\$0	\$0
Contract Services	\$518,000	\$575,000
Personal Services	\$0	\$0
Budgetary Appropriations		
	2016 Amended	2017 Recommended



## A6510 Veterans Service Agency

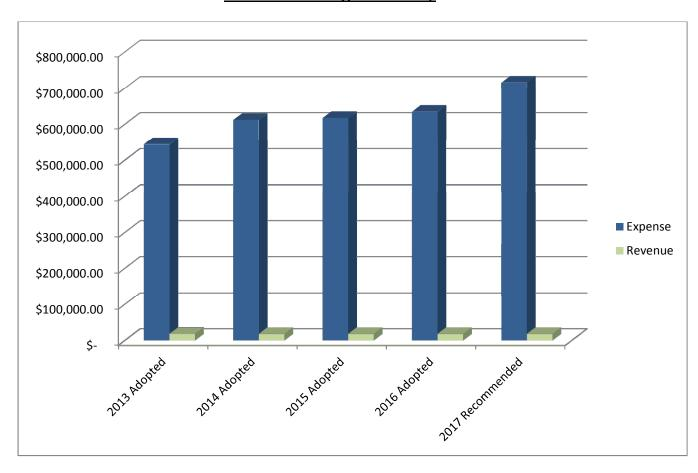
The Veterans Service Agency provides assistance to veterans and their surviving dependents.

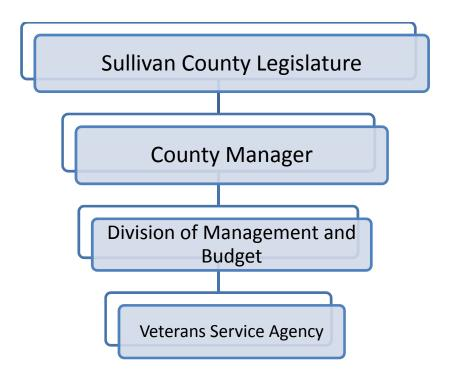
The Veterans Service Agency receives some funding from the State for training and proficiency needs (\$8,654 in 2011). They also receive reimbursement from Medicaid for indigent burials at the Veterans Cemetery. The Veterans Service Agency is mandated to provide general assistance to local veterans as per New York State Executive Law - Article 17 Part 357.

Functions of the Veterans Service Agency include:

- Explanation of Federal, State and County Veterans Programs
- Assistance with submission of benefit claims
- Represent claimants to VA
- Outreach and education programs
- Home and residential facility visits
- Coordinate with local Veterans organizations to deliver assistance to Veterans and families in need.
- Administrative functions of the Veterans Cemetery including assignment of burial plots, process requests for grave markers, process burial benefit requests to VA, coordinate ground maintenance with funeral directors and cemetery ground staff, attend to family concerns and requests.
- Administrative functions related to veteran transportation including Establish eligibility for transportation, record reservations for transmittal to DPW, assist Veterans with medical appointments at VA medical facilities, liaison between Veterans and DPW for physical transportation. Veteran's Service Agency has a contract with Public Works for transportation.

	2016 Amended	2017 Recommended
Budgetary Appropriations		
Personal Services	\$228,046	\$248,066
Fixed Equipment	\$0	\$0
Contract Services	\$261,607	\$299,986
Employee Benefits	\$144,979	\$167,647
Total Budgetary Appropriations	\$634,632	\$715,699
Budgetary Revenues		
Departmental Revenue	\$9,450	\$9,450
State Aid	\$8,529	\$8,529
Total Budgetary Revenues	\$17,979	\$17,979
County Share	\$616,653	\$697,720





<sup>\*</sup>Note: The Veterans Service Agency reports through the Division of Management and Budget for administrative purposes only. They otherwise report directly to the Sullivan County Legislature.

	AM ENDED 2016	REQUESTED 2017	RECOMMENDED 2017
DIR VETERANS SVS	1	1	1
EXECUTIVE SECRETARY	1	1	1
VETERANS SERVICE OFFICER	3	3	3
	5	5	5

## A6989 Economic and Community Development

Appropriations from the Economic and Community Development budget organization include funding for the contract to the Partnership for Economic Development, as well as funding allocated for economic development new initiatives.

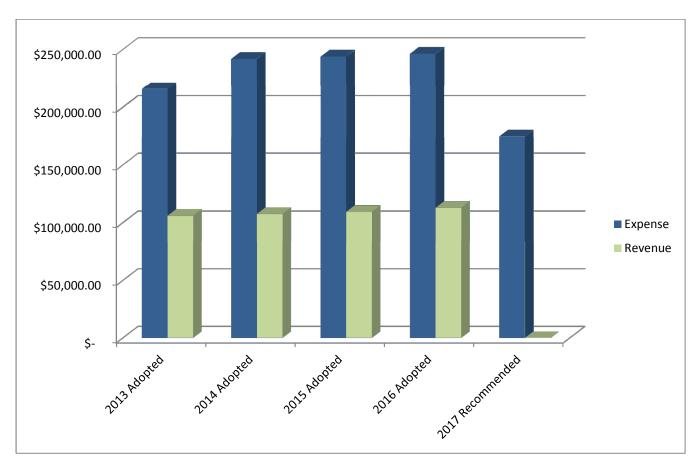
These appropriations are 100% County Cost and receive no outside funding. The organization does not include any mandated services.

Sullivan County Partnership for Economic Development:

The Sullivan County Partnership for Economic Development is a private/public partnership established in 1994 to better serve the needs of relocating and/or expanding businesses in Sullivan County. The Partnership is funded primarily by private business with matched funding from the County Legislature and the Industrial Development Agency.

The Partnership, by design, takes the position of our clients when assisting those prospects looking to invest or expand in Sullivan County. Private investors make up nearly 100% of the governing body of the organization and work through a board of directors, executive committee and a dedicated professional staff. It is through the policies and guidance of this board structure that the Partnership carries out its stated mission.

	2016 Amended	2017 Recommended
Budgetary Appropriations		
Personal Services	\$68,086	\$0
Contract Services	\$135,000	\$175,000
Employee Benefits	\$43,348	\$0
Total Budgetary Appropriations	\$246,434	\$175,000
Budgetary Revenues		
Departmental Revenue	\$112,679	\$0
State Aid	\$0	\$0
Federal Aid	\$0	\$0
Total Budgetary Revenues	\$112,679	\$0
County Share	\$133,755	\$175,000



#### A8040 Human Rights Commission

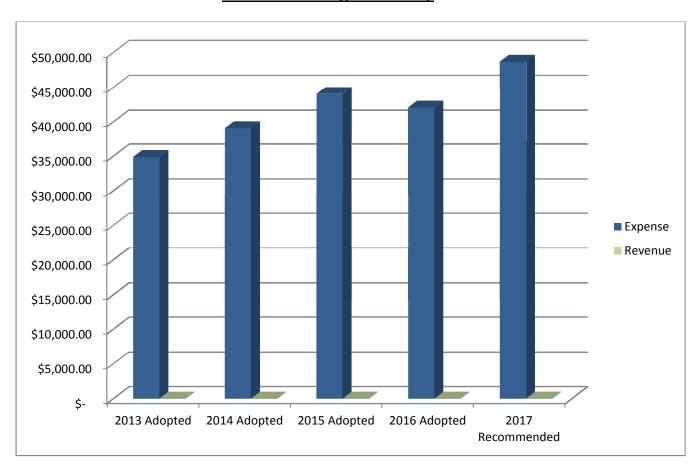
The Human Rights Commission was created in October, 2005 to foster good relationships among communities and groups of people in Sullivan County. The Human Rights Commission has nine members, all of whom are appointed by the Sullivan County Legislature. The County maintains one part time employee who is responsible for day to day tasks associated with the Commission, such as receiving calls, e-mails, complaints, etc.

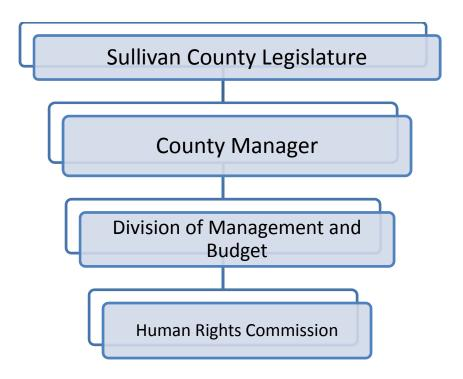
The Human Rights Commission receives no outside funding in and is 100% County share. It is a non-mandated office.

Functions of the Human Rights Commission include:

- Foster mutual respect and understanding in the general population for the rights of all persons in Sullivan County
- Encourage equality of treatment for, and discourage discrimination against, a person on the basis of race, color, religion, creed, national origin, gender, age, disability, actual or perceived sexual orientation/preference, marital status, or criminal conviction only to the extent provided by Correction Law 752
- Inquire into incidents of tension and conflict among or between various racial, religious and nationality groups and to act to relieve this tension
- Conduct and recommend programs in education to increase good will among inhabitants of the county
- Receive complaints of alleged discrimination because of race, color, religion, creed, national
  origin, gender, age, disability, actual or perceived sexual orientation/preference, marital status,
  or criminal conviction only to extent provided by Correction Law 752 and to attempt to resolve
  such conflicts through direct intervention or referral.

	2016 Amended	2017 Recommended
Budgetary Appropriations		
Personal Services	\$23,103	\$29,340
Fixed Equipment	\$0	\$0
Contract Services	\$11,318	\$12,466
Employee Benefits	\$12,219	\$6,864
Total Budgetary Appropriations	\$46,640	\$48,670
Budgetary Revenues		
Departmental Revenue	\$0	\$0
State Aid	\$0	\$0
Total Budgetary Revenues	\$0	\$0
County Share	\$46,640	\$48,670





<sup>\*</sup>Note: The Human Rights Commission reports through the Division of Management and Budget for administrative purposes only. They otherwise report directly to the Sullivan County Legislature.

	AMENDED 2016	REQUESTED 2017	RECOMMENDED 2017
EX DIR OF HUMAN RIGHTS COMM PT	1	1	1
	1	1	1

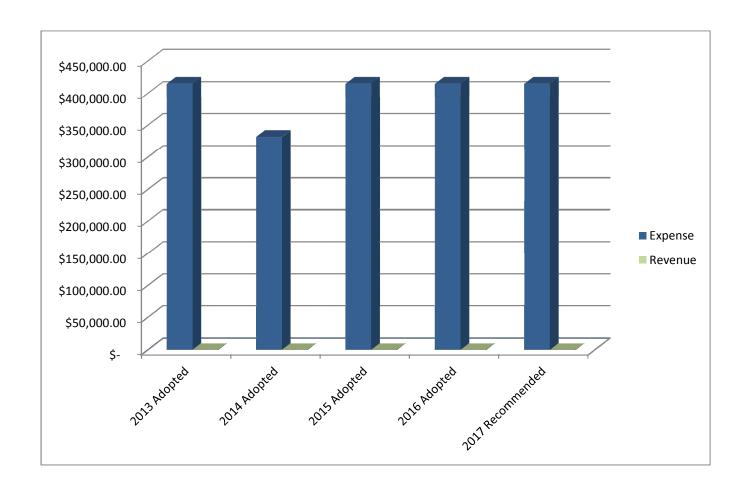
## A8989-99 Other Home & Community Services/Misc. Expenses

Appropriation code A8989-99 includes funding for the contract to Cornell Cooperative Extension of Sullivan County.

The contract is funded by the County's general fund and is 100% County cost. The contract does not represent a mandated service.

Cornell Cooperative Extension acts as a gateway to knowledge, life skills and experiences for better living. They bring together and partner with government, business and community based groups to serve all residents and visitors of Sullivan County CCE meets the changing needs of the county and its diverse population by employing the latest technology, research based education and highly trained professional staff, and offers a variety of programs which cover agriculture and food systems, community and economic vitality, environment and natural resources, nutrition and healthy families, and youth development.

County Share	\$415,000	\$415,000
Total Budgetary Appropriations	\$415,000	\$415,000
Contract Services	\$415,000	\$415,000
Budgetary Appropriations	2016 Amended	2017 Recommended
	2016 Amondad	2017 Pacammandad



# Division of Planning and Community Development

#### A1355 Real Property Tax Services

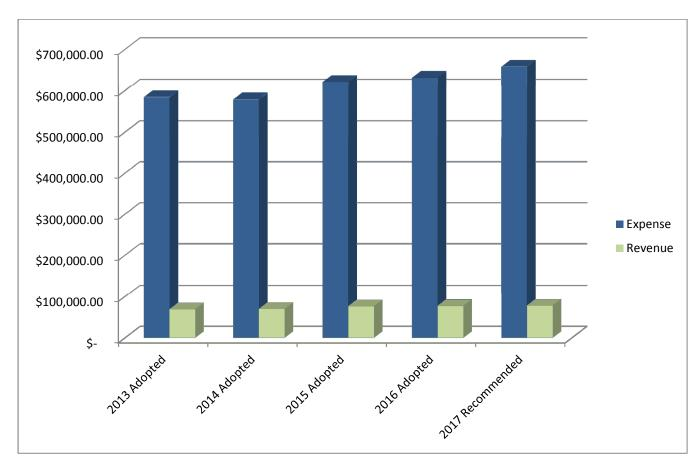
The Real Property Tax Services Office was created to fulfill the requirements of the New York State Law and Regulations to achieve and maintain equitable assessments throughout the Count of Sullivan and to ensure the enforcement of liens created upon the levy of taxes. This office provides assessment and tax related services to both county and town officials as well as the public.

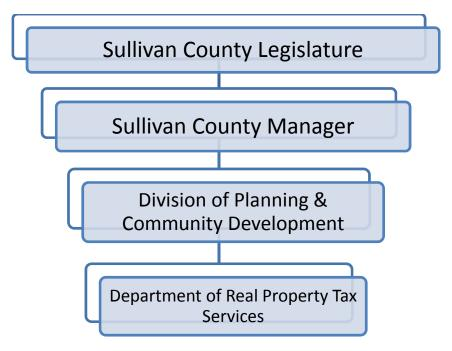
The Real Property Tax Services Office charges costs related to vendor services back to the towns. It also receives a small amount of revenue through the sale of maps and GIS data. The Real Property Tax Services Office performs mandated services under sections 1530 and 1532 of the Real Property Tax Law of the State of New York.

Functions of the Department of Planning and Environmental Management include:

- Review all deeds/maps, and other documents filed in the S.C. Clerk's office
- Search title to properties conveyed to ensure accurate property grantor information
- Review descriptions contained in deeds of conveyance and maps
- Make changes to County property ownership records and tax maps;
- Convert paper tax maps/maintain digital GIS maps
- Notices sent to title companies, attorneys, property owners, etc
- Forward change in ownership information, deeds and changes to the tax maps to assessors for update
- Provision of new paper tax maps to assessors
- Correction of errors processing
- Provide training to assessors/Boards of Assessment Review
- Prepare reports for various departments (i.e.: tax levy information)
- Digital Tax map sales and sales to public.
- Creation of digital layers for the various GIS users
- Maintenance of Agricultural Districts and preparation of maps for mandated reviews
- Analyze Census data
- Provide FEMA flood maps for insurance purposes
- Coordinate with towns and villages to update and improve Zoning maps
- Provide necessary GIS data to reduce outside vendor costs to the County
- Provide large map scanning services for other County departments
- Provide technical GIS assistance to the public, municipalities and county departments
- Continue to improve the quality and structure of GIS data
- Manage the system of E-911 addresses.

	2016 Amended	2017 Recommended
Budgetary Appropriations		
Personal Services	\$336,358	\$350,464
Fixed Equipment	\$0	\$0
Contract Services	\$100,013	\$102,058
Employee Benefits	\$195,883	\$206,239
Total Budgetary Appropriations	\$632,254	\$658,761
Budgetary Revenues		
Departmental Revenue	\$77,220	\$77,770
State Aid	\$0	\$0
Total Budgetary Revenues	\$77,220	\$77,770
County Share	\$555,034	\$580,991





<sup>\*</sup>Note: Real Property reports through the Division of Planning and Community Development for administrative purposes only.

	AM ENDED 2016	REQUESTED 2017	RECOMMENDED 2017
DEPUTY DIR REAL PROP TAX SVC III	1	1	1
DIR REAL PROPERTY TAX SVS III	1	1	1
REAL PROPERTY TAX SVCS COORD	1	1	1
SENIOR TAX MAP/GIS TECHNICIAN	2	2	2
TAX MAP/GIS TECHNICIAN	1	1	1
	6	6	6

#### A6293 Center for Workforce Development

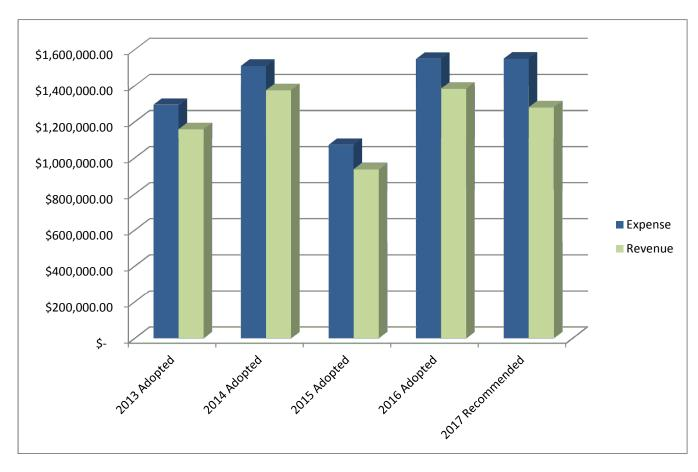
The Center for Workforce Development (CWD) is the leader in providing high quality employment related resources and services to Sullivan County's individuals and businesses. CWD currently oversees and implements employment and training related programs. In addition, the Center for Workforce Development staffs the Workforce Development Board. CWD works closely with the NYS Department of Labor staff and other local partners to provide services to individuals and businesses in Sullivan County. CWD also manages the One Stop Center and is an integral member of the One Stop Operating Consortia.

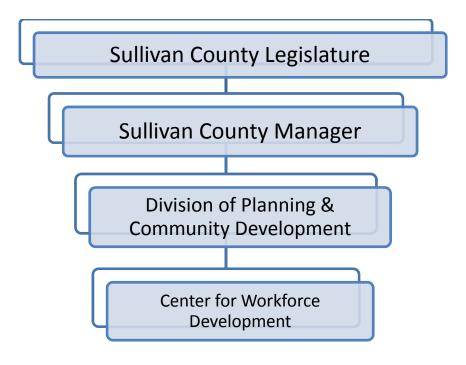
The Center for Workforce Development is primarily funded with federal dollars. Federal funding is passed to the NYS Department of Labor, which in turn passes the funding through to the County. The Federal Workforce Investment Act mandates the creation of a local Workforce Investment Board. One Board for each Workforce Investment Area is required, and Sullivan County remains its own workforce area. Board responsibilities include development and oversight of local One Stop system, selection and certification of One Stop operator and center(s), oversight of Youth Council (Emerging Worker Council), partnering with economic development efforts, setting benchmarks for the system, and ensuring compliance with Federal and State rules and regulations. The Workforce Investment Act requires the creation of at least one physical One Stop Center. Mandated programs include Title I Administration, Adult, Dislocated Worker and Youth Programs, Welfare to Work, and Title V Senior Community Service Employment Program.

Functions of the Center for Workforce Development include:

- Administration: The administration funds cover the fiscal duties required under the Workforce Investment Act. This includes the filing of monthly state reports, processing of vouchers, auditing of outside contracts, drawing down of funds, procurement, meeting with state monitors/auditors and other related fiscal functions.
- Title I Adult Program & Dislocated Worker: Assist individuals in achieving self-sufficiency by
  providing opportunities to increase their income through higher wage employment, education
  and/or training, as well as to assist individuals who have been laid off to rapidly reattach to the
  workforce.
- *Title I Youth Program:* Provide youth with opportunities for education, training and employment. Focus is on education and skills development. Employment is a focus for older youth.
- TANF/SN Employment & Training Program (Welfare to Work): Assist individuals in transitioning
  off of public assistance and into the labor force while complying with mandated activities.
  Applicants/recipients of public assistance receive orientation, assessment of skills, development
  of Individual Employment Plan, direct job referrals, placement in education and /or occupational
  skills training, placement in work experience, monitoring and case management, coordination of
  supportive services such as transportation and child care.
- Title V Senior Community Service Program: Provide part time paid public sector work experience, job referral and placement services, and case management services.
- Summer Youth Employment Program: Six weeks of paid work experience and work readiness skills development
- Catskill Ramapo Library System: Provides job search, resume review, preparation and career counseling to Sullivan County residents at various libraries.
- Sullivan Renaissance Youth Internship Program: Provides paid internships to youth to work for various groups participating in the Sullivan Renaissance beautification program.

	2016 Amended	2017 Recommended
Budgetary Appropriations		
Personal Services	\$648,041	\$647,131
Fixed Equipment	\$0	\$0
Contract Services	\$602,500	\$619,467
Employee Benefits	\$298,122	\$283,599
Total Budgetary Appropriations	\$1,548,663	\$1,550,197
Budgetary Revenues		
Departmental Revenue	\$456,510	\$470,410
State Aid	\$0	\$0
Federal Aid	\$927,757	\$809,971
Total Budgetary Revenues	\$1,384,267	\$1,280,381
County Share	\$164,396	\$269,816





	AM ENDED 2016	REQUESTED 2017	RECOMMENDED 2017
ADMINISTRATIVE ASSISTANT	1	1	1
CREW LEADER SEAS	4	3	3
CWD PROJECTS COORDINATOR	1	1	1
DIR CENTER FOR WORKFORCE DEV	1	1	1
EMPL & TRNG DATA MGMT SPECIAL	1	1	1
EMPL & TRNG SPECIALIST	5	5	5
EMPL & TRNG SUPERVISOR	1	1	1
ONE STOP MANAGER	1	1	1
SENIOR COMM SVC EMP PRG WRKR TFT	1	1	1
SENIOR COMM SVC EMPL PRG WRKR PT	1	0	0
SENIOR COMMUN EMPL PROG TR TFT	1	1	1
SENIOR CREW LEADER SEAS	3	3	3
YOUTH INTERN-CWD (SULL REN)	18	18	18
	39	37	37

#### A8020-90 Planning and Community Development

The mission of the Sullivan county Division of Planning & Community Development is to improve the quality of life for residents of the County by encouraging community and economic development and by providing innovative training, technical assistance and collaborative service delivery in the areas of comprehensive land use and environmental impact assessment and remediation. Planning serves as a catalyst to promote and support community and economic development throughout the County, targeting the creation of new jobs and improving our tax base.

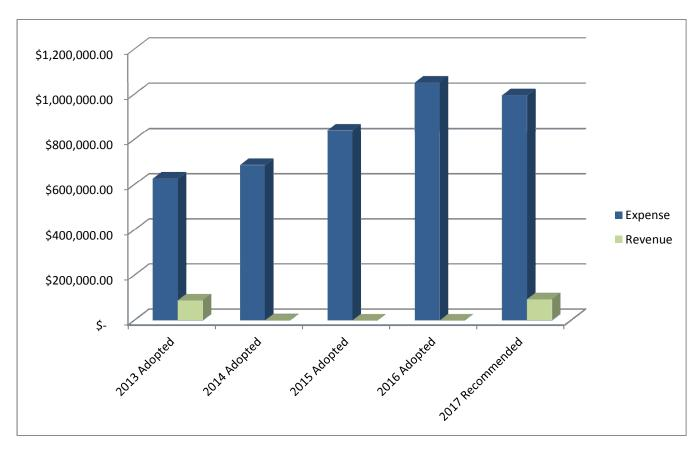
The Sullivan County Department of Planning receives some outside funding in the form of grants, as well as administrative fees for grant implementation and contracts with local municipalities. The majority of the department's budget is county share.

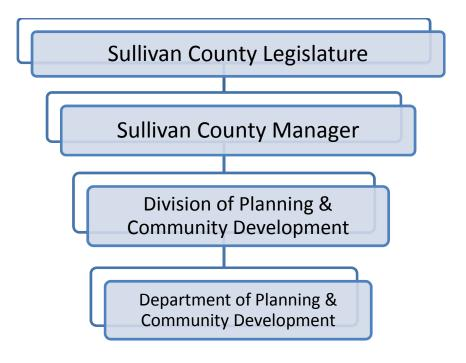
Planning is a non-mandated office but performs several mandated tasks, including continued administrative duties for the Empire Zone program, staffing for REAP Board, hazard mitigation coordinator, NYS Ag District 30-Day and 8-year review, General Municipal Law 239 Reviews, municipal training (not required of department but mandated for Town/Village officials), open space and farmland protection planning (not mandated but encouraged) and continued administrative duties for the Revolving Loan Fund.

Functions of the Department of Planning and Community Development include:

- Economic development
- Community development
- Agricultural economic development
- Grant management
- State mandated reviews (SEQR, SHPO, etc.)
- Hazard Mitigation Planning
- Municipal assistance
- NYS Agricultural District reviews
- General Municipal Law 239 I, m & n reviews
- Municipal training
- Environmental management
- Open space and farmland protection
- Revolving loan program.

	2016 Amended	2017 Recommended
Budgetary Appropriations		
Personal Services	\$345,017	\$404,839
Fixed Equipment	\$0	\$0
Contract Services	\$487,844	\$359,694
Employee Benefits	\$218,505	\$230,965
Interfund Transfer	\$0	\$0
Total Budgetary Appropriations	\$1,051,366	\$995,498
Budgetary Revenues		
Departmental Revenue	\$0	\$0
State Aid	\$0	\$0
Federal Aid	\$0	\$92,614
Total Budgetary Revenues	\$0	\$92,614
County Share	\$1,051,366	\$902,884





## **Position Summary**

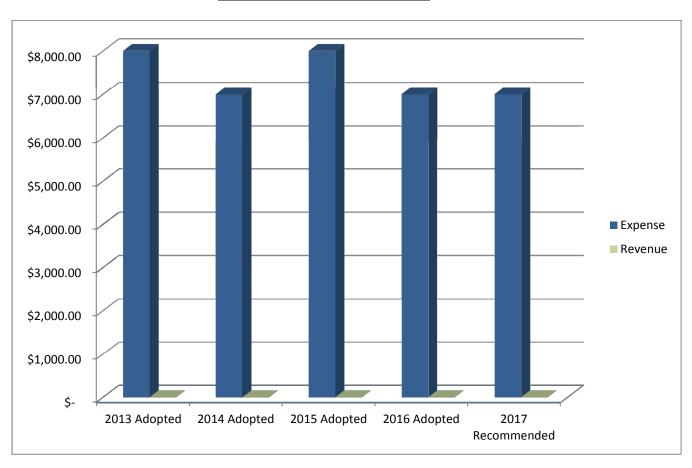
	AM ENDED 2016	REQUESTED 2017	RECOMMENDED 2017
ACCOUNT CLERK/DATABASE	1	1	1
ASSOCIATE PLANNER	0	1	0
ASST COMM PLANNING & ENVIR MGMT	1	1	1
ASST COMM PLANNING AND COMM DEV	0	0	1
COMM OF PLANNING & ENVIRON MGMT	1	1	1
COUNTY HISTORIAN PT	1	1	1
PLANNER	2	2	2
SENIOR PLANNER	1	1	1
	7	8	8

# Division of Public Safety

## A1110 Municipal Court

The Municipal Court organization is utilized to meet the requirements of New York State General Municipal Law section 99L (C). The Law requires the County to pay Town and Village Courts a fee of ten dollars for all services in and case in which the court acts upon a felony complaint. These expenses are recorded through the Municipal Courts budget organization.

	2016 Amended	2017 Recommended
Budgetary Appropriations		
Contract Services	\$7,000	\$7,000
Total Budgetary Appropriations	\$7,000	\$7,000
County Share	\$7,000	\$7,000



#### A1165 District Attorney

The Sullivan County District Attorney's Office prosecutes all criminal cases that occur within Sullivan County. The Office also handles all criminal appellate cases in both State and Federal Courts. The Office is committed to ensuring that offenders are held accountable and responsible for their criminal conduct. It is also are committed to assuring that the victims' voices are heard throughout the course of the criminal process. It is their duty and obligation to protect the innocent, enhance public safety and make our streets and homes safe and secure for the citizens of the county.

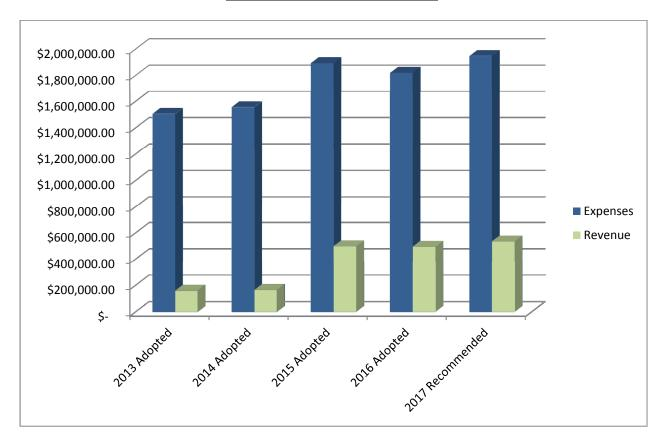
The Sullivan County District Attorney's Office receives State aid in the form of grants for Stop DWI, DA Salary Reimbursement and Aid to Prosecution. In addition, the District Attorney expenses related to the Fraud Investigation Team and Family Violence Response Team are being reimbursed through a revenue stream from the Department of Family Services with reimbursement from state and federal sources. The office is mandated by County Law 700 & N.Y. Const. art. XIII, §13.

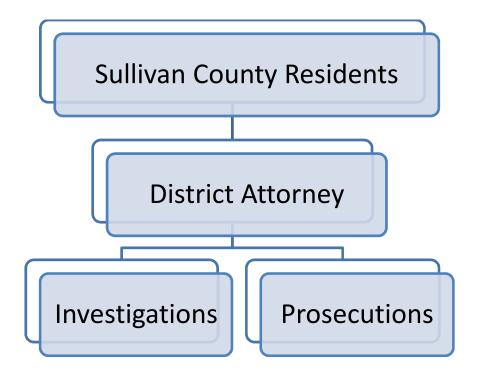
Functions of the District Attorney's Office include:

- Prosecution and investigation of all criminal offenses in Sullivan County, NY
- Crime prevention, through public education and public speaking at schools and community gathering to educate and make residents aware of matters of public importance that impacts their safety

The budget for the District Attorney consists primarily of personal services and employee benefits. A small amount of funding is used for office supplies, travel/county fleet chargebacks, postage, and printing.

	2016 Amended	2017 Recommended
Budgetary Appropriations		
Personal Services	\$1,132,113	\$1,181,779
Fixed Equipment	\$0	\$0
Contract Services	\$217,935	\$257,564
Employee Benefits	\$494,735	\$507,663
Total Budgetary Appropriations	\$1,844,783	\$1,947,006
Budgetary Revenues		
Departmental Revenue	\$395,391	\$379,876
State Aid	\$114,976	\$154,976
Federal Aid	\$0	\$0
Total Budgetary Revenues	\$510,367	\$534,852
County Share	\$1,334,416	\$1,412,154





## **Position Summary**

	AM ENDED 2016	REQUESTED 2017	RECOMMENDED 2017
ASST DISTRICT ATTORNEY I	1	1	1
ASST DISTRICT ATTORNEY II	1	1	1
ASST DISTRICT ATTORNEY III	1	1	1
ASST DISTRICT ATTORNEY IV	1	1	1
ASST DISTRICT ATTORNEY V	1	1	1
ASST DISTRICT ATTORNEY VI	1	1	1
ASST DISTRICT ATTORNEY VII	1	1	1
ASST DISTRICT ATTORNEY VIII	1	1	1
CONF SEC DISTRICT ATTORNEY	1	1	1
DISTRICT ATTORNEY	1	1	1
DISTRICT ATTORNEY'S INVESTIGATOR	6	5	5
LAW INTERN	1	1	1
LEGAL SECRETARY	2	2	2
SENIOR TYPIST	1	1	1
SR DISTRICT ATTY INVESTIGATOR	1	1	1
	21	20	20

#### A1170 Public Defense

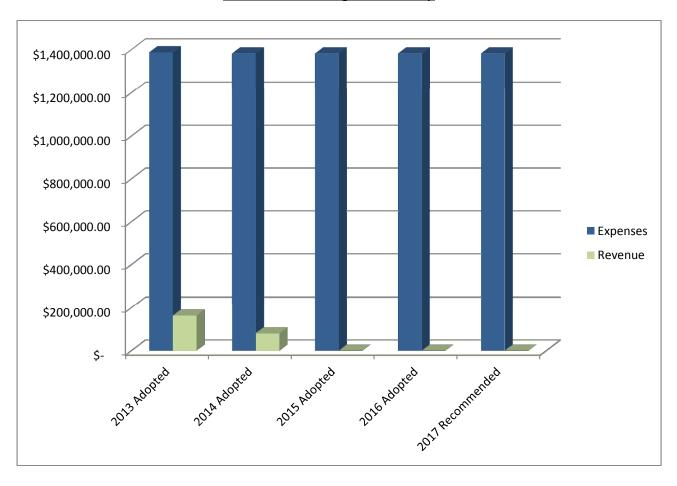
According to New York State Law, "The governing body of each county and the governing body of the city in which a county is wholly contained shall place in operation throughout the county a plan for providing counsel to persons charged with a crime or who are entitled to counsel pursuant to section two hundred sixty-two or section eleven hundred twenty of the family court act, article six-C of the correction law, section four hundred seven of the surrogate's court procedure act or article ten of the mental hygiene law, who are financially unable to obtain counsel. Each plan shall also provide for investigative, expert and other services necessary for an adequate defense." The County provides these services via contract to Sullivan County Legal Aid Panel and Sullivan County Conflict Legal Aid.

The County receives reimbursement for a portion of the services provided via State funding for the provision of indigent legal services from the Indigent Legal Services Fund. Provision of indigent legal services is mandated by NYS County Law section 722.

The main function of Public Defense is the provision of legal defense services for those who cannot afford an attorney.

The budget for Public Defense consists primarily of contractual services with two agencies that provide the services mandated by New York State. A small amount of funding is used for services related to the provision of legal defense, such as assigned counsel and stenographic services.

	2016 Amended	2017 Recommended
Budgetary Appropriations		
Personal Services	\$0	\$0
Contract Services	\$1,382,757	\$1,382,757
Employee Benefits	\$0	\$0
Total Budgetary Appropriations	\$1,382,757	\$1,382,757
Budgetary Revenues		
Departmental Revenue	\$0	\$0
State Aid	\$0	\$0
Total Budgetary Revenues	\$0	\$0
County Share	\$1,382,757	\$1,382,757

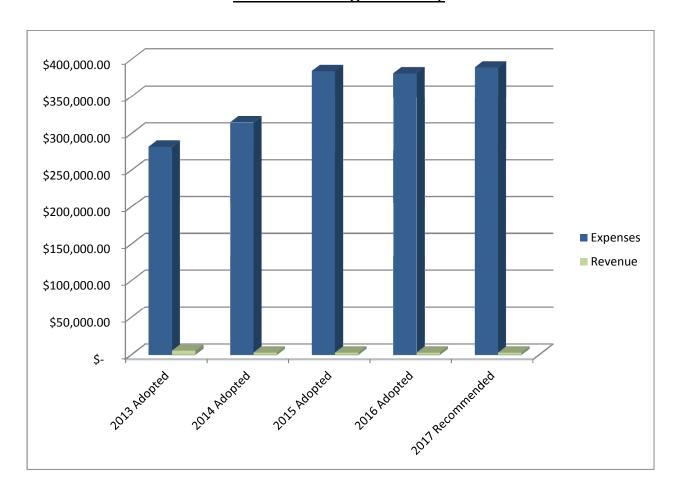


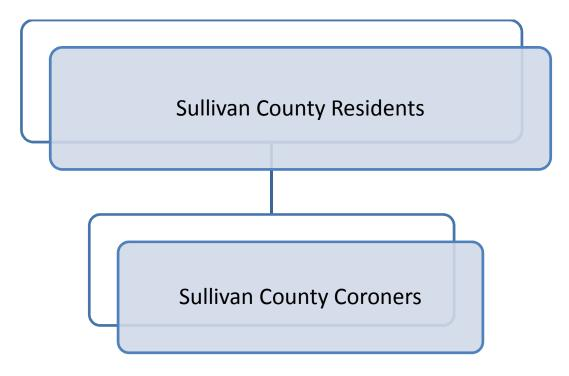
#### A1185 Coroners

The Sullivan County Coroner's Office is responsible to make inquiry into unnatural deaths within the County, as well as to make inquiry into deaths natural or unnatural occurring to an inmate of a correctional facility in Sullivan County.

The Sullivan County Coroners receives a small amount of reimbursement from the State for autopsies, but is generally County share. The Sullivan County Coroners is mandated by County Law Article 17a, and all duties are listed in section 671.

	2016 Amended	2017 Recommended
Budgetary Appropriations		
Personal Services	\$53,712	\$54,254
Fixed Equipment	\$0	\$0
Contract Services	\$266,240	\$246,518
Employee Benefits	\$61,684	\$88,837
Total Budgetary Appropriations	\$381,636	\$389,609
Budgetary Revenues		
State Aid	\$3,000	\$3,000
Total Budgetary Revenues	\$3,000	\$3,000
County Share	\$378,636	\$386,609





## **Position Summary**

	AM ENDED 2016	REQUESTED 2017	RECOMMENDED 2017
CORONER/COUNTY CLERK'S AIDE CORONER PD	0.5 4	0.5 4	0.5 4
	4.5	4.5	4.5

## A3010 Public Safety Administration (Office of Emergency Management)

The Office of Emergency Management/Homeland Security represents the County to work with the state and federal agencies that have responsibilities to respond to emergency incidents that are manmade and natural disasters in scope. The county OEM also is the liaison to the New York State Police, New York State Department of Transportation, National Park Service, FBI, NYC DEP, NYS DEC, Sullivan County BOCES, Catskill Regional Medical Center and National Weather Service.

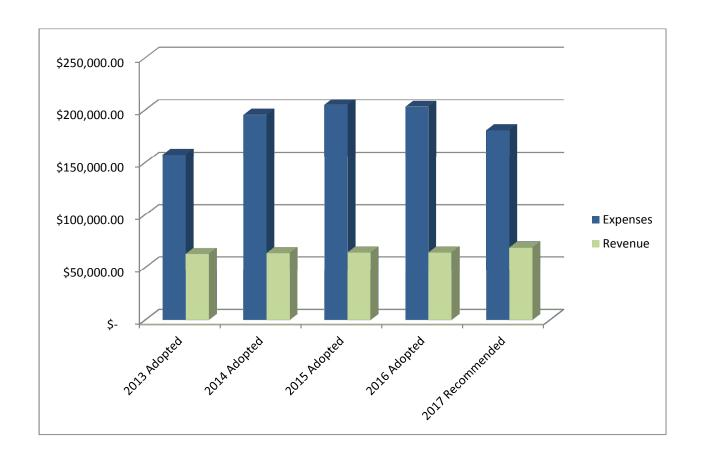
New York State provides funding for training instructors, and OEM receives federal grants for homeland security equipment.

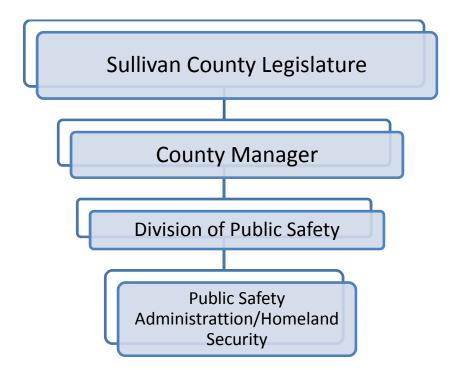
The Office of Emergency Management and Homeland Security is a non-mandated office, however, it is responsible to ensure compliance with Federal NIMS training requirements under Homeland Security Presidential Directive 5 NIMS and the NRP.

Functions of the Office of Emergency Management/Homeland Security include:

- Provide and run the County Emergency Operations Center (EOC) during storms and disasters, as well as work with county E-911 Center to provide information to citizens by way of the NY ALERT system through announcements and broadcast data
- Produce through the Local Emergency Management Committee (LEPC) the County Master Plan (SCEMP) for emergency response and provide training to all municipal and elected officials in federal mandated NIMS and command training
- Run the County Emergency Services Training Center which has classrooms, and training tower and associated area for driver training etc. (used for police, fire and EMS training)
- Maintain mobile command truck which can be deployed to multi-agency incidents and hazardous materials response trailers and equipment for large hazmat calls

	2016 Amended	2017 Recommended
Budgetary Appropriations		
Personal Services	\$101,132	\$104,136
Fixed Equipment	\$51,000	\$0
Contract Services	\$76,448	\$42,605
Employee Benefits	\$33,971	\$34,035
Total Budgetary Appropriations	\$262,551	\$180,776
Budgetary Revenues		
Departmental Revenue	\$39,470	\$34,750
State Aid	\$84,328	\$34,048
Federal Aid	\$0	\$0
Total Budgetary Revenues	\$123,798	\$68,798
County Share	\$138,753	\$111,978





## **Position Summary**

	AM ENDED	REQUESTED	RECOM M ENDED
	2016	2017	2017
COMMISSIONER PUBLIC SAFETY	0.75	0.75	0.75
EMERG SVC TR CTR FACILTATOR PD	1	1	1
EMERGENCY SVCS TRN CTR COORD	1	1	1
	2.75	2.75	2.75

### A3020 Public Safety Communications/E-911

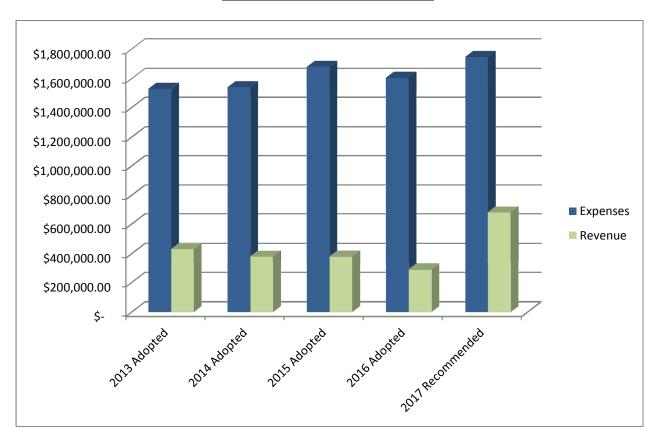
Sullivan County E-911 Communications provides residents and visitors to Sullivan County with professional, expedient and efficient emergency dispatch for Fire, Police and Ambulance services. E-911 handles emergency call taking & dispatch of emergency Fire, Law Enforcement, and EMS personnel, as well as dispatch of coroners, utility companies, medevac, local, state & federal resources. The department acts as the afterhours contact for Division of Public Works related calls. It provides resource management for emergency services agencies & personnel, providing on-scene communications support in the event of a mobile command post activation and staffing the Emergency Operation Center as necessary during major events.

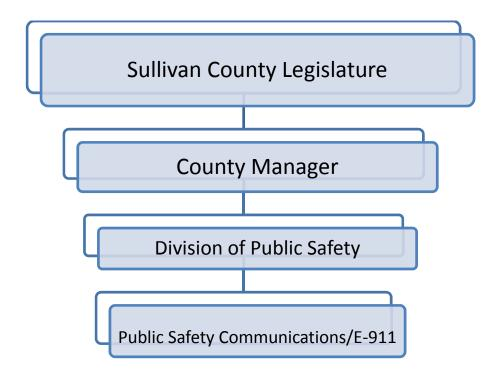
The department receives its revenues primarily from local tax dollars. A modest reimbursement of certain 911 expenses is received from the NYS Department of State as part of the monies collected under the E911 wireless surcharge program. Sullivan County E-911 is a non-mandated service.

Functions of Sullivan County E-911 Communications include:

- E911 call taking & dispatch of emergency personnel, utility companies, local, state & federal resources
- After hours contact for DPW related calls
- Resource management for emergency services agencies & personnel.

	2016 Amended	2017 Recommended
Budgetary Appropriations		
Personal Services	\$941,848	\$978,075
Fixed Equipment	\$235,746	\$0
Contract Services	\$252,742	\$174,193
Employee Benefits	\$526,819	\$595,872
Interfund Transfer	\$0	\$0
Total Budgetary Appropriations	\$1,957,155	\$1,748,140
Budgetary Revenues		
Departmental Revenue	\$290,000	\$280,000
State Aid	\$347,566	\$400,000
Federal Aid	\$0	\$0
Interfund Transfer	\$0	\$0
Total Budgetary Revenues	\$637,566	\$680,000
County Share	\$1,319,589	\$1,068,140





## **Position Summary**

	AMENDED 2016	REQUESTED 2017	RECOMMENDED 2017
ASST CHIEF EMERG SVS DISPATCHER	0	1	1
CHIEF EMERGENCY SVS DISPATCHER	1	1	1
E-911 COORDINATOR	1	1	1
EMERGENCY SVCS DISPATCHER PD	2	2	2
EMERGENCY SVS DISPATCHER	10	10	10
EMERGENCY SVS DISPATCHER RPT	1	1	1
SENIOR EMERGENCY SVS DISPATCHER	5	4	4
	20	20	20

#### A3110 Sheriff

It is the mission of the Sullivan County Sheriff's Office to provide professional, high quality and effective law enforcement services in partnership with criminal justice entities, county, local government and the public. We believe that our work has a vital and positive impact on the quality of life in our communities. To demonstrate our commitment to our profession both on and off duty, we subscribe to the following values:

Pride – The Sheriff's Office recognizes that its employees are the vital component to the successful delivery of police, correctional and civil law enforcement services. We believe that we can achieve our highest potential by actively involving our employees in problem solving and improving the services we provide by taking ownership and pride in our delivery of services.

Integrity – Integrity is defined as being honest, moral, upright and sincere. Public trust can only exist with our exhibiting integrity and respect as individuals and as an organization. The foundation of the Sheriff's Office is the high level of integrity of its employees and the courage of its management to hold employees to that standard.

Professionalism – Recognizing the changing and diverse needs of the community, the Sheriff's Office promotes and encourages a policy of individual and organizational professional excellence which is delivered and enhanced through continuing education and regular training.

Fairness – Members shall uphold laws in an ethical, impartial, courteous and professional manner while respecting the rights and dignity of all persons. We shall strive to achieve a balance in the exercise of our powers which reflects both the spirit and the letter of the law.

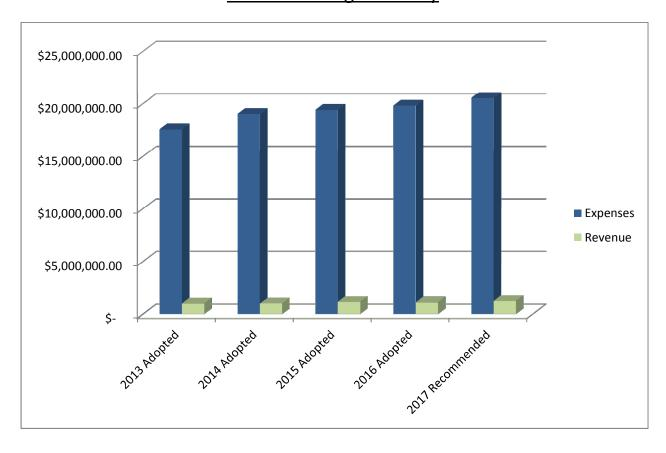
The Sullivan County Sheriff's Office receives some outside funding through grants, forfeitures and fees, however, the allowable uses for these funds are limited. Primarily, the Sheriff's Office is funded directly from the County.

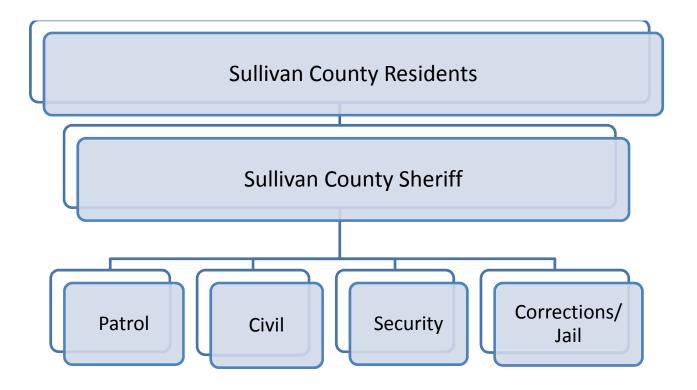
The Sheriff's Office provides road patrol as required by the Sullivan County Charter. The Civil department is mandated under NYS County Law. The County Jail is mandated by the State and overseen by the NYS Commission on Corrections. Operations at the Jail are very strictly regulated and it is the only department under the Sheriff that has mandated staffing levels.

Functions of the Sullivan County Sheriff's Office include:

- Patrol Tasks include but are not limited to road patrols, investigations, youth outreach, and responding to emergency requests.
- Civil Tasks include but are not limited to collection of fees, poundage and expenses with respect to all civil processes, and enforcement of civil arrest warrants.
- Security Provide security at County facilities including the Government Center in Monticello and Travis Building/Family Services in Liberty
- Corrections/Jail Receive and safely keep all prisoners lawfully committed to his custody; maintain facility and staffing in accordance with rules and regulations as established by the NYS Commission on Corrections

	2016 Amended	2017 Recommended
Budgetary Appropriations		
Personal Services	\$11,065,415	\$11,333,792
Fixed Equipment	\$293,188	\$288,000
Contract Services	\$2,536,007	\$2,537,133
Employee Benefits	\$6,033,275	\$6,400,713
Total Budgetary Appropriations	\$19,927,885	\$20,559,638
Budgetary Revenues		
Departmental Revenue	\$902,500	\$1,032,500
State Aid	\$4,000	\$4,000
Federal Aid	\$204,900	\$203,500
Total Budgetary Revenues	\$1,111,400	\$1,240,000
County Share	\$18,816,485	\$19,319,638





## **Position Summary**

#### SH-PATROL

	AM ENDED 2016	REQUESTED 2017	RECOMMENDED 2017
CHIEF DEP-PATROL DIV/INTERNAF	1	1	1
DEPUTY SHERIFF	27	27	27
DEPUTY SHERIFF CORPORAL	3	3	3
DEPUTY SHERIFF CPL (DET ASSIGN)	1	1	1
DEPUTY SHERIFF LIEUTENANT	2	2	2
DEPUTY SHERIFF SERGEANT	9	9	9
DEPUTY SHERIFF(DETECTIVE ASSIGN)	2	2	2
SENIOR ACCOUNT CL/TYP (CSCO)	2	0	0
SHERIFF'S DEPT ACCT PAY COORD	1	0	0
	48	45	45

	SH - CIVIL		
	AM ENDED 2016	REQUESTED 2017	RECOMMENDED 2017
ACCOUNT CLERK/TYPIST (CSCO)	1	1	1
CIVIL DEPUTY	1	1	1
CONFIDENTIAL SECRETARY SHERIFF	1	1	1
JAIL ADMINISTRATOR	0.2	0.2	0.2
SENIOR ACCOUNT CL/TYP (CSCO)	3	6	6
SHERIFF	1	1	1
SHERIFF'S DEPT ACCT. PAY. COOR	0	1	1
SR FISCAL ADMINISTRATIVE OFFICER UNDERSHERIFF	1 1	1 1	1 1
UNDERSHERIFF	•	•	•
	9.2	13.2	13.2
5	SH - SECURITY		
	AM ENDED 2016	REQUESTED 2017	RECOMMENDED 2017
CORRECTION OFFICER	2	3	5
SECURITY OFFICER	4	4	3
	6	7	8
	JAIL		
	AM ENDED 2016	REQUESTED 2017	RECOMMENDED 2017
COOK	1	1	1
COOK (CSCO)	1	1	1
COOK MANAGER (CSCO)	1	1	1
CORRECTION CAPTAIN	1	1	1
CORRECTION CORPORAL	8	8	8
CORRECTION LIEUTENANT	1	1	1
CORRECTION OFFICER	83	83	83
CORRECTION SERGEANT	7	7	7
FOOD SERVICE HELPER (CSCO)	2	2	2
JAIL ADMINISTRATOR PHYSICIAN PT	0.8 1	0.8 1	0.8 1
REGISTERED PROFESSIONAL NURSE	4	4	4
SENIOR ACCOUNT CL/TYP (CSCO)	2	1	1
SUPERVISOR JAIL NURSING SVS	1	1	1

113.8

177

112.8

178

112.8

179

**Department Total Position Count:** 

#### A3140 Probation

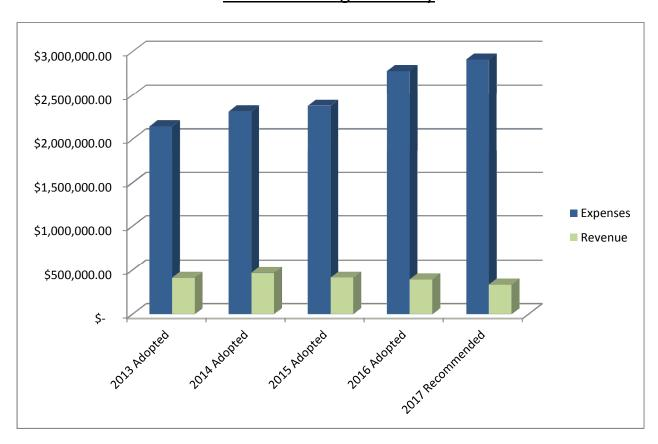
The Sullivan County Probation Department takes a proactive approach to law enforcement and treatment strategies in the rehabilitation and monitoring of offenders in the community. A continuum of comprehensive services is used to facilitate the re-socialization of offenders to preserve public safety. Partnerships and cooperation with other law enforcement agencies are constantly being developed and fostered to better ensure the safety and quality of life for the citizens of Sullivan County.

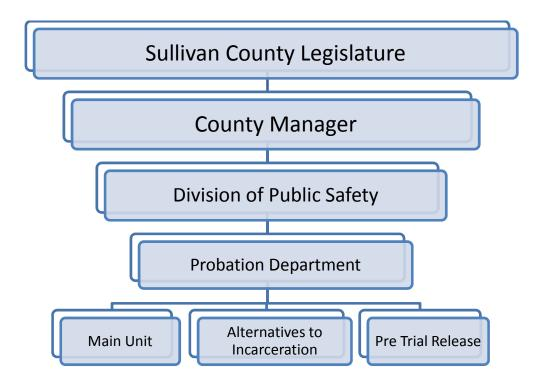
The Department receives revenues from several sources: state reimbursement, restitution payments, Stop DWI funds, chargebacks to other County departments, supervision fees, surcharge collections, and Pre-Trial and ATI funds. The Department of Probation is mandated under the New York Consolidated Laws, Executive – Article 12.

Functions of the Sullivan County Probation Department include:

- Public safety/monitoring felony and misdemeanor probationers (sex offenders, DWI, violent felons/ISP, youthful offenders)
- Family Court intake for domestic violence victims, and juvenile delinquent complaints
- Preparation of pre-sentence and pre-plea reports for county, family, and justice courts
- Restitution and fee/fine collection for all courts, as well as disbursement of funds to crime victims
- Obtain DNA samples from offenders and submit to the NYS DNA database
- Alternatives to Incarceration program (reduces jail population, allows for the jail to become eligible for Article 13A classification, and as a result maintain a reduced classification level)
- Pre-Trial Release program (reduces jail population, allows defendants who cannot post bail the
  opportunity to be screened and interviewed at the jail for release on their own recognizance)

	2016 Amended	2017 Recommended
Budgetary Appropriations		
Personal Services	\$1,568,251	\$1,639,030
Fixed Equipment	\$0	\$0
Contract Services	\$330,221	\$385,783
Employee Benefits	\$880,489	\$885,558
Total Budgetary Appropriations	\$2,778,961	\$2,910,371
Budgetary Revenues		
Departmental Revenue	\$155,034	\$97,600
State Aid	\$229,625	\$229,625
Federal Aid	\$7,500	\$6,500
Total Budgetary Revenues	\$392,159	\$333,725
County Share	\$2,386,802	\$2,576,646





## **Position Summary**

#### PROB - MAIN UNIT

	AM ENDED 2016	REQUESTED 2017	RECOMMENDED 2017
ACCOUNT CLERK/DATABASE	1	1	1
ACCOUNT CLERK/DATABASE PT	1	1	1
ADMINISTRATIVE ASSISSTANT	1	1	1
CLERK	1	1	1
PROBATION DIRECTOR II	1	1	1
PROBATION OFFICER	9	9	9
PROBATION OFFICER PART TIME	1	1	1
PROBATION OFFICER TRAINEE	4	4	4
PROBATION SUPERVISOR	3	3	3
SENIOR PROBATION OFFICER	3	3	3
TYPIST	1	1	1
	26	26	26

#### PROB- ALTERNATIVES TO INCARCER

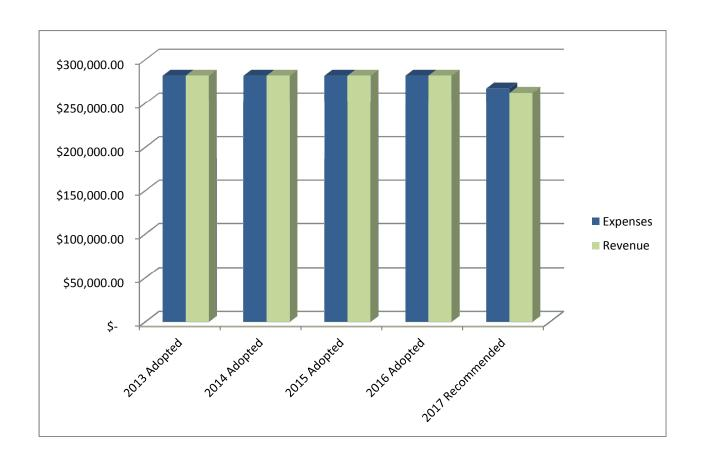
	AM ENDED 2016	REQUESTED 2017	RECOMMENDED 2017
SENIOR PROBATION OFFICER	1	1	1
	1	1	1
PROB	- PRETRIAL RELEASE		
	AM ENDED 2016	REQUESTED 2017	RECOMMENDED 2017
PROBATION OFFICER	1	1	1
SENIOR PROBATION OFFICER	1	1	1
	2	2	2
Department Total Position Count:	29	29	29

## A3315 Stop DWI

Sullivan County Stop DWI is part of a statewide program under the Governor's Highway Safety Commission to educate the public on the negative effects of driving while intoxicated that could lead to motor vehicle accidents that cause injury and death to our citizens. Its goal is to provide for the education, training, and rehabilitation of DWI drivers.

Stop DWI is fully funded through the Governor's Highway Safety Commission and revenues collected at the Victim Impact Panel sessions. It is a non-mandated program.

	2016 Amended	2017 Recommended
Budgetary Appropriations		
Fixed Equipment	\$0	\$0
Contract Services	\$282,486	\$267,166
Total Budgetary Appropriations	\$282,486	\$267,166
Budgetary Revenues		
Departmental Revenue	\$270,208	\$250,500
State Aid	\$11,500	\$11,500
Federal Aid	\$0	\$0
Total Budgetary Revenues	\$281,708	\$262,000
County Share	\$778	\$5,166

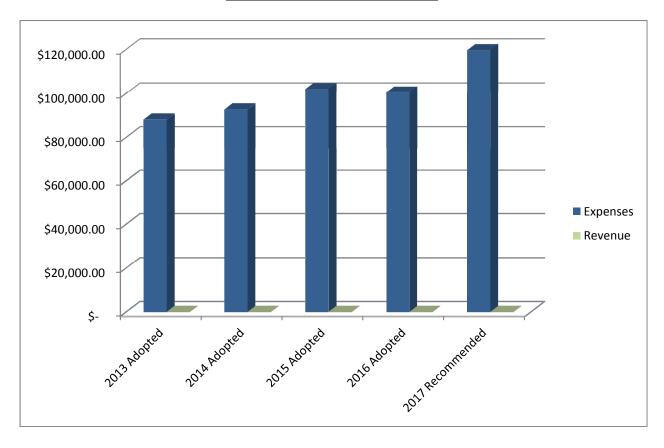


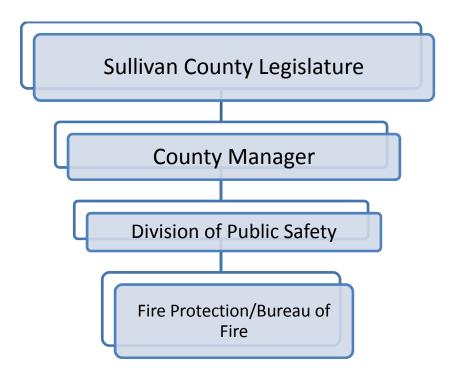
#### A3410 Fire Protection

The Bureau of Fire is charged with oversight of the Sullivan County Fire Mutual Aid Plan, administers fire training programs, organizes and supervises special teams for fire investigation, wild land search and rescue, hazardous materials and water rescue and recovery. The Fire Coordinator is the county liaison to the New York State Office of Fire Prevention and Control and other agencies in matters that affect fire issues and incidents.

The Bureau of Fire receives no outside funding and is 100% County share. The Bureau of Fire is a non-mandated program.

	2016 Amended	2017 Recommended
Budgetary Appropriations		
Personal Services	\$43,570	\$50,341
Fixed Equipment	\$0	\$0
Contract Services	\$44,989	\$54,301
Employee Benefits	\$12,851	\$14,974
Total Budgetary Appropriations	\$101,410	\$119,616
Budgetary Revenues		
Departmental Revenue	\$0	\$0
State Aid	\$0	\$0
Total Budgetary Revenues	\$0	\$0
County Share	\$101,410	\$119,616





## **Position Summary**

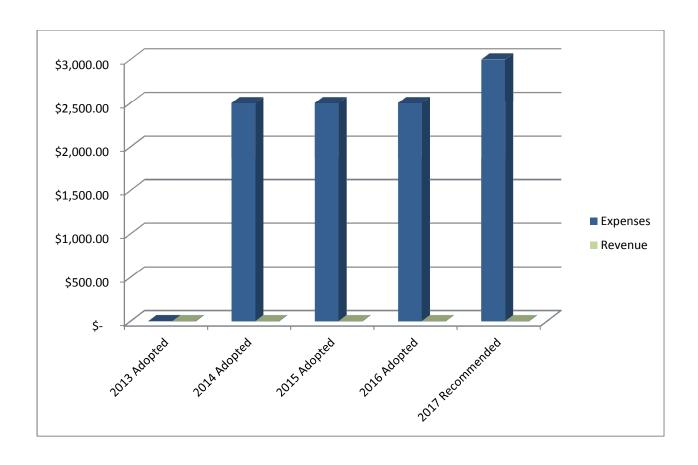
	2016	2017	2017
DEPUTY FIRE COORD PT	5	6	5
FIRE COORDINATOR	0.25	0.25	0.25
TYPIST PT	1	1	1
	6.25	7.25	6.25

#### A3520 Animal Control

The purpose of Animal Control is to provide support of animal recovery to the County Public Health Office, Sheriff's Office and Probation Department. Assistance is provided through the appointment of a County animal control officer (contractor), who will recover animals for the County agencies if no owner or volunteer is willing to assist the County for the animals' safety and health while the owner is being processed, or charged for a crime, and will be not available to take care of their animal(s).

There is no source of outside funding for Animal Control and the program is 100% County cost. Animal Control is a non-mandated program.

County Share	\$2,500	\$3,000
Total Budgetary Appropriations	\$2,500	\$3,000
Contract Services	\$2,500	\$3,000
Budgetary Appropriations	2016 Amended	2017 Recommended



## A3620 Safety Inspection/Electrical Licensing

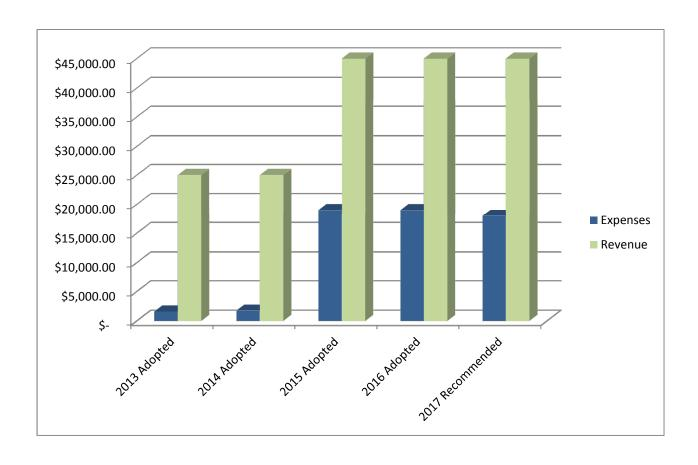
The purpose of the Sullivan County Electrical Licensing Board is to ensure that all electricians doing work in Sullivan County have the proper training to work safely and make proper installations, repairs and improvements to electrical systems

The Electrical Licensing Board generates revenue for the County through fees for testing and licenses. It is a non-mandated program.

Functions of the Electrical Licensing Board include:

- Administration of background checks of training and experience
- Testing; issuance of a master electrical license to all persons who are qualified
- Collection of required annual fee for license

County Share	\$(26,000)	\$(27,000)
Total Budgetary Revenues	\$45,000	\$45,000
Budgetary Revenues  Departmental Revenue	\$45,000	\$45,000
Total Budgetary Appropriations	\$19,000	\$18,000
Contract Services	\$9,000	\$13,000
Budgetary Appropriations Personal Services	\$10,000	\$5,000
	2016 Amended	2017 Recommended



# Division of Public Works

### A1490 Public Works Administration

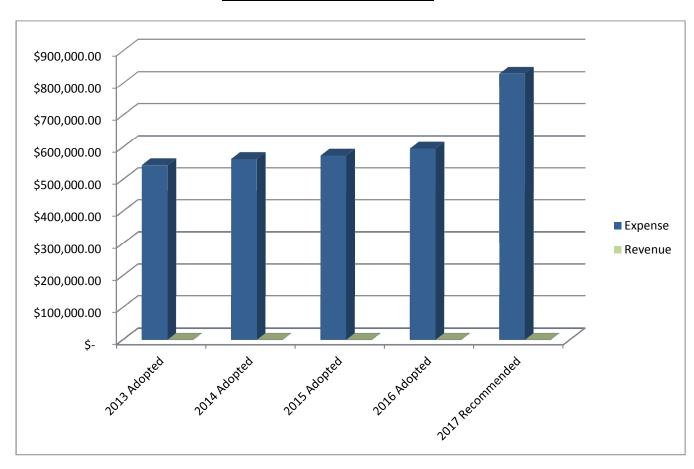
Public Works Administration provides administrative support to all other departments within the division. The budget for this organization includes the salary of the Division Commissioner.

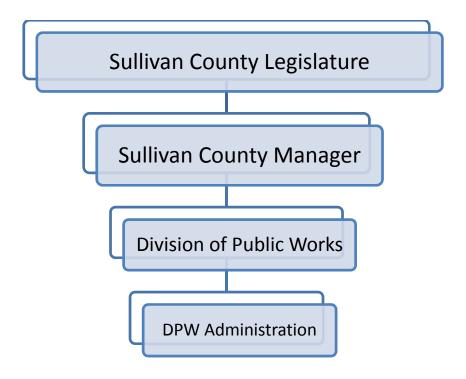
Public Works Administration receives no outside funding and is a non-mandated office.

Functions of Public Works Administration include:

- Front counter activities
- Answering main phone lines
- Processing of employees' payroll
- Chargeback billing to towns/villages for services such as road striping, SCCC for snow removal and internal departments for Maintenance in Lieu of Rent, etc.
- Labor and equipment tracking for reimbursement from Federal and State sources;
- 428 forms, paperwork for medical leaves and insurance changes
- Capital project tracking; voucher preparation
- Revenue entries
- Federal and State drawdowns for the Airport and Court System reimbursements
- Entry of all operations requisitions and processing of all operations vouchers
- Pricing open bid and State contract purchases; preparing deposits
- Processing inter-department billing for fuel and repairs

	2016 Amended	2017 Recommended
Budgetary Appropriations		
Personal Services	\$369,742	\$458,849
Fixed Equipment	\$0	\$0
Contract Services	\$229,325	\$115,125
Employee Benefits	\$213,251	\$256,202
Total Budgetary Appropriations	\$812,318	\$830,176
Budgetary Revenues		
Departmental Revenue	\$0	\$0
State Aid	\$0	\$0
Federal Aid	\$0	\$0
Total Budgetary Revenues	\$0	\$0
County Share	\$812,318	\$830,176





### **Position Summary**

	AM ENDED 2016	REQUESTED 2017	RECOMMENDED 2017
COMM PUBLIC WORKS	1	1	1
DEPUTY COMMISSIONER ADMINSTRATIO	0	0	1
EXECUTIVE SECRETARY	1	1	1
PRINCIPAL ACCOUNT CLERK (LIU)	1	1	1
SENIOR ACCOUNT CL/TYP (LIU)	3	3	3
	6	6	7

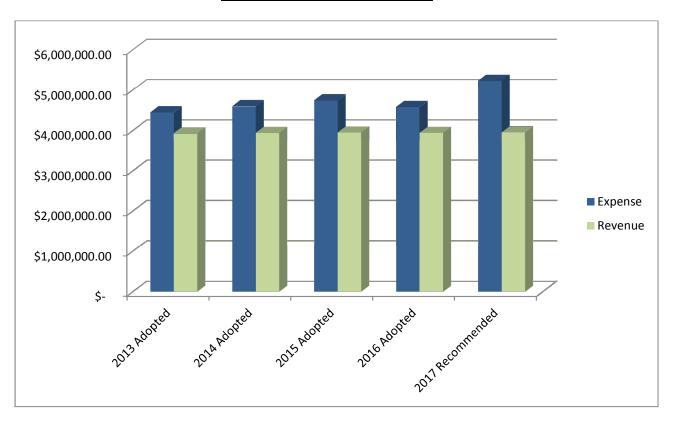
### A1620 Public Works Buildings Department

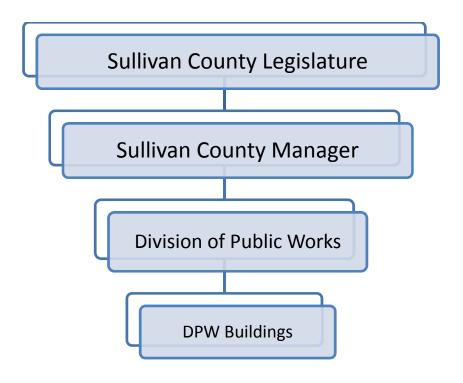
The Public Works Buildings Department is responsible for the maintenance and repair of all County owned facilities, including Storm Stations, Radio Towers, the Monticello Government Complex, the Liberty Health and Human Services Complex, Adult Care Center, Courthouse, Jail, Patrol Building, and Bus Garage.

The Building Department receives some outside funding through grants as they become available and are awarded. It is a non-mandated department. Revenue is primarily departmental chargebacks.

Functions of Public Works Buildings Department include maintenance and repair all one hundred-plus County buildings. Work ranges from custodial work to repair and maintenance of plumbing, electrical, heating and cooling systems. Employees also plow and shovel snow, cut the grass and remove the trash.

	2016 Amended	2017 Recommended
Budgetary Appropriations		
Personal Services	\$1,604,428	\$1,637,278
Fixed Equipment	\$0	\$525,000
Contract Services	\$2,030,062	\$2,001,835
Employee Benefits	\$1,010,274	\$1,073,592
Interfund Transfer	\$0	\$0
Total Budgetary Appropriations	\$4,644,764	\$5,237,705
Budgetary Revenues		
Departmental Revenue	\$3,732,050	\$3,733,050
State Aid	\$212,338	\$220,750
Federal Aid	\$0	\$0
Total Budgetary Revenues	\$3,944,388	\$3,953,800
County Share	\$700,376	\$1,283,905





### **Position Summary**

### DPW - GOVT CENTER

	AM ENDED 2016	REQUESTED 2017	RECOMMENDED 2017
CUSTODIAL SUPERVISOR	1	1	1
LABORER I SEAS	1	1	1
MAINTENANCE ASST	1	1	1
	3	3	3

### **DPW - LIBERTY CAMPUS**

	AM ENDED 2016	REQUESTED 2017	RECOMMENDED 2017
BUILDING MAINTENANCE MECHANIC	2	2	2
CUSTODIAL WORKER	2	2	2
HOUSEKEEPING SUPERVISOR	1	1	1
LABORER I SEAS	1	1	1
	6	6	6

### **DPW - MISC LOCATIONS**

BUILDING MAINTENANCE MECHANIC CARPENTER ELECTRICIAN ELECTRONIC TECHNICIAN FACILITIES BRIDGE SUPERINTENDE LABORER I SEAS MAINTENANCE ASST STUDENT WORKER SEAS	2016 2 1 1 1 1 3 1 11	REQUESTED 2017 2 1 1 1 1 3 1	2017 2 1 1 1 1 1 3 1 1 1
DPW - ADUL	T CARE CENTER		
ASST HOUSEKEEPING SUPERVISOR CUSTODIAL WORKER MAINTENANCE ASST	AMENDED 2016 1 11 1	REQUESTED 2017 1 11 1	RECOMMENDED 2017 1 1 1 1 1 1 1 1 1 1 1 1 1 1 1 1 1 1
DPW - C	OURT HOUSE		
CUSTODIAL WORKER	AM ENDED 2016 2	REQUESTED 2017 2	RECOMMENDED 2017 2 2
DPW - SH	HERIFF - JAIL		
BUILDING MAINTENANCE MECHANIC	<b>AM ENDED 2016</b> 1	REQUESTED 2017	RECOMMENDED 2017 1
	1	1	1

**Department Total Position Count:** 

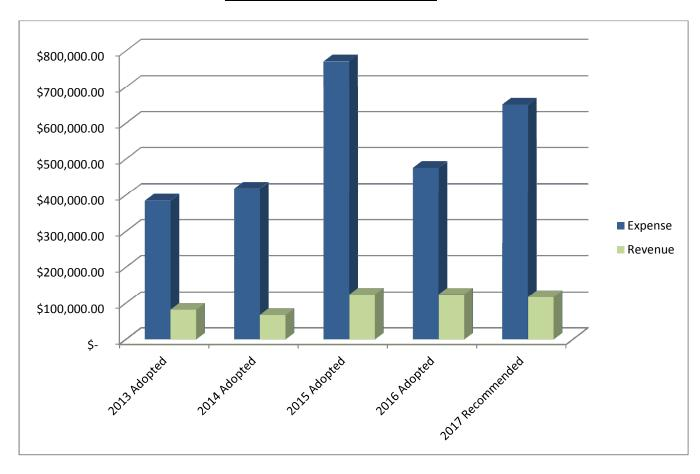
### A5610 Sullivan County International Airport

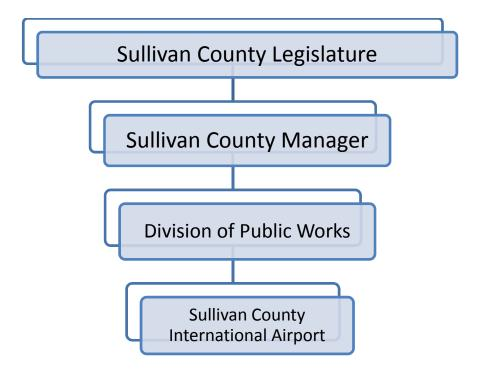
The Sullivan County International Airport Unit operates and maintains the Airport in conformance with the FAA Advisory Circulars, CFR Part 139 currently detailed in the Airport Certification Manual, the Airport Policy Manual, the Airport Security Plan, the FAA NYADO Sponsor's Guide and the FAA and NYSDOT Grant Assurances. They meet all requirements from the NYSDEC, National Weather Service (NWS), and Homeland Security, and provide weather observation data utilized by National Weather Service Binghamton office.

The Sullivan County International Airport receives outside funding for specific projects in the form of grants and programs from the Federal Government and the State. Funding formulas vary by program. It is a non-mandated department, however, as per resolution number 248-97, the County signed a Master Agreement with the FAA to operate the facility as an airport.

The Sullivan County International Airport provides airport facility and services to local and transient, corporate and private aircraft as well as offering businesses and the public an access to Sullivan County through aviation.

	2016 Amended	2017 Recommended
Budgetary Appropriations		
Personal Services	\$197,130	\$198,966
Fixed Equipment	\$0	\$170,000
Contract Services	\$151,992	\$148,850
Employee Benefits	\$127,407	\$133,910
Interfund Transfer	\$3,500	\$0
Total Budgetary Appropriations	\$480,029	\$651,726
Budgetary Revenues		
Departmental Revenue	\$124,700	\$117,100
Total Budgetary Revenues	\$124,700	\$117,100
County Share	\$355,329	\$534,626





### **Position Summary**

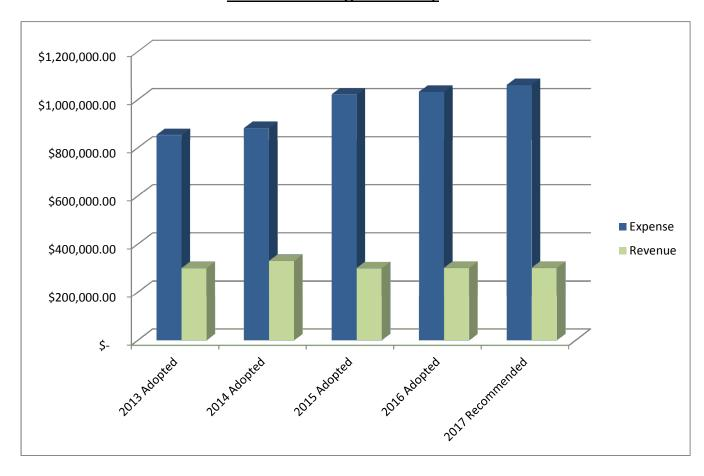
	AM ENDED 2016	REQUESTED 2017	RECOMMENDED 2017
AIRPORT SUPERINTENDENT	1	1	1
LABORER 1 SEAS	1	1	1
WEATHER OBSERVER	2	2	2
WEATHER OBSERVER PT	1	1	1
	5	5	5

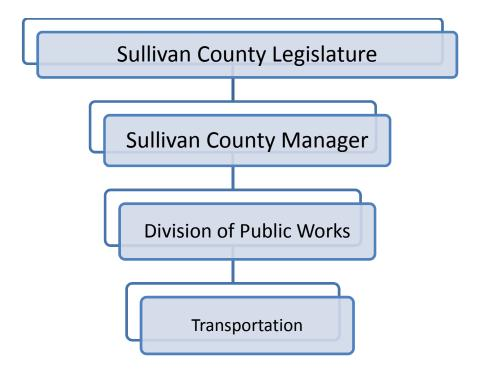
### A5680 Transportation

The Public Works Transportation Department provides daily transportation for Veterans to Castle Point and Albany VA hospitals. It also provides in-county medical transportation to seniors through an agreement with the Office for the Aging, and assists with the nutrition program including delivery of homebound meals. A shopping bus service with 2 bus routes daily throughout the County and 2 shopping bus routes are open to the general public.

Transportation receives funding through the State Transportation Operating Assistance (STOA) program administered by NYSDOT. It is a non-mandated department.

	2016 Amended	2017 Recommended
Budgetary Appropriations		
Personal Services	\$508,382	\$462,620
Fixed Equipment	\$50,819	\$0
Contract Services	\$316,547	\$361,679
Employee Benefits	\$210,366	\$237,490
Total Budgetary Appropriations	\$1,086,114	\$1,061,789
Budgetary Revenues		
Departmental Revenue	\$294,175	\$294,175
State Aid	\$7,500	\$7,500
Federal Aid	\$0	\$0
Total Budgetary Revenues	\$301,675	\$301,675
County Share	\$784,439	\$760,114





# **Position Summary**

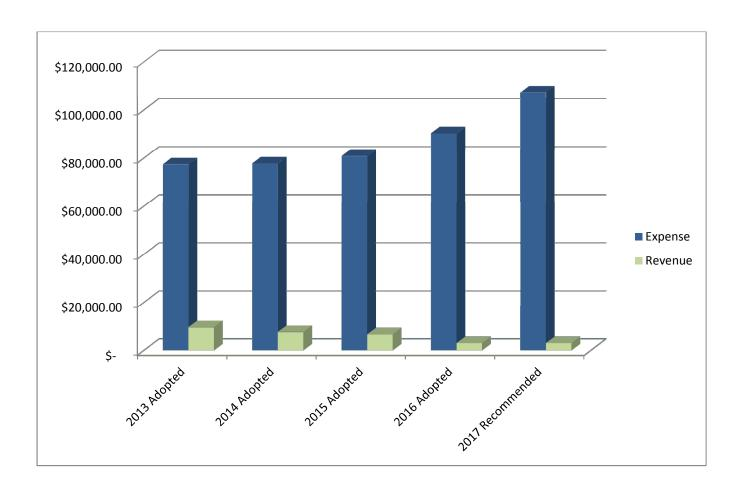
	AMENDED 2016	REQUESTED 2017	RECOMMENDED 2017
BUS DRIVER	3	3	3
BUS DRIVER RPT	6	6	6
DIRECTOR OF TRANSPORTATION	1	1	1
TRANSPORTATION SPECIALIST	1	1	1
VAN DRIVER	1	1	1
VAN DRIVER (CDL) PER DIEM	2	2	2
VAN DRIVER (NON CDL) PD	2	2	2
VAN DRIVER RPT	2	2	2
	18	18	18

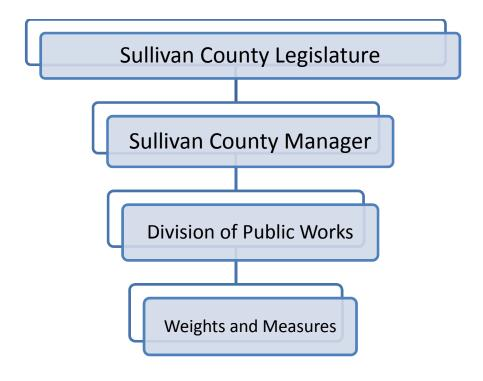
# A6610 Weights and Measures

Public Works Weights and Measures is responsible for monitoring trades in which goods are sold by weight and volume. They provide inspections to gas pumps, scales and other equipment utilized in measuring the quantities and qualities of goods to be sold.

Public Works Department of Weights and Measures receives no outside funding. The department is mandated by the NYS Department of Agriculture and Markets.

	2016 Amended	2017 Recommended
Budgetary Appropriations		
Personal Services	\$51,905	\$54,351
Contract Services	\$12,675	\$26,700
Employee Benefits	\$24,866	\$26,365
Total Budgetary Appropriations	\$89,446	\$107,416
Budgetary Revenues		
Departmental Revenue	\$0	\$0
State Aid	\$3,000	\$3,000
Total Budgetary Revenues	\$3,000	\$3,000
County Share	\$86,446	\$104,416





### **Position Summary**

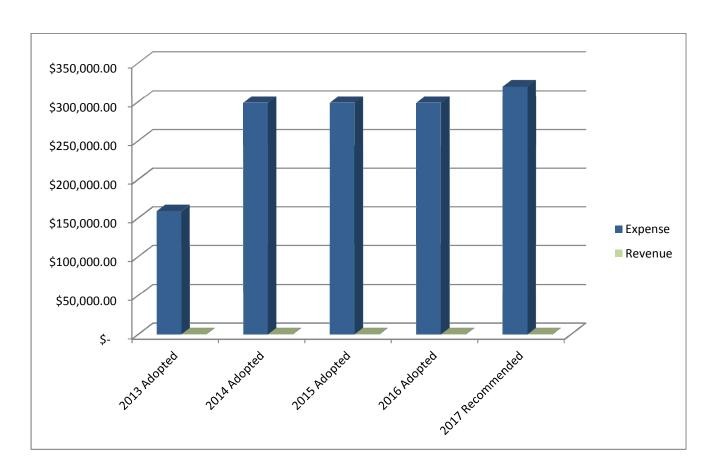
	AM ENDED	REQUESTED	RECOM M ENDED
	2016	2017	2017
MUNIC DIR WEIGHTS & MEASURES	1	1	1
	1	1	1

### A8745 Flood and Erosion Control

The Public Works Flood and Erosion Control budget organization funds the contracts between Sullivan County and the Sullivan County Soil and Water Conservation District for stream maintenance, bank stabilization and other field work for flood mitigation.

### **Budget Summary**

\$0 \$0	\$0 \$0
\$0	\$0
\$298,535	\$320,000
\$298,535	\$320,000
2016 Amended	2017 Recommended
	\$298,535

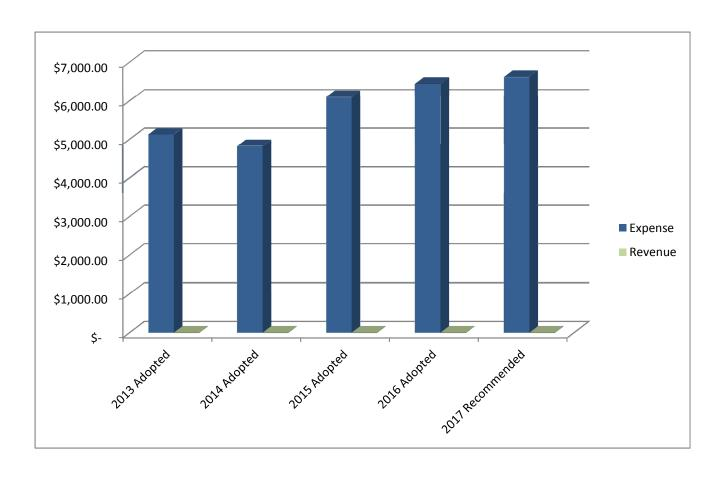


### A8810 Sullivan County Veterans Cemetery

The Sullivan County Veterans Cemetery budget organization funds the maintenance performed by the Division of Public Works at the Sullivan County Veterans Cemetery in Liberty, NY.

### **Budget Summary**

	2016 Amended	2017 Recommended
Budgetary Appropriations		
Personal Services	\$0	\$0
Contract Services	\$6,451	\$6,625
Total Budgetary Appropriations	\$6,451	\$6,625
County Share	\$6,4515	\$6,625

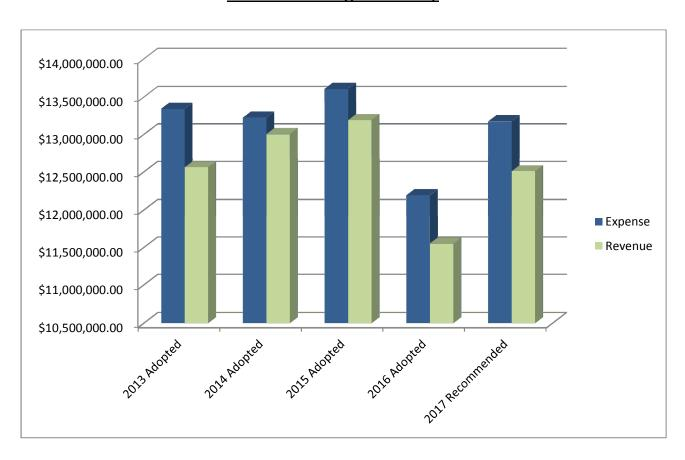


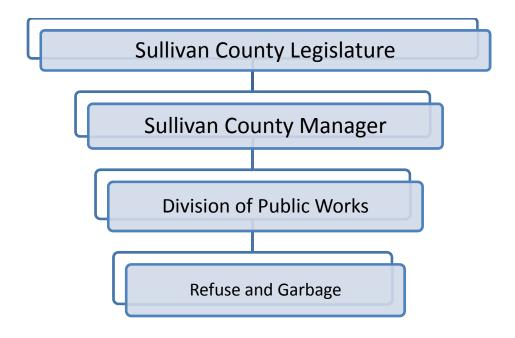
### CL8160 Refuse and Garbage

Sullivan County Public Works is responsible for the operation and maintenance of Sullivan County's six solid waste convenience stations, including Ferndale, Mamakating, Rockland, Interim Western Sullivan, Highland and Monticello Transfer Stations. It is also responsible for the landfill facility and equipment, waste transport, and a recycling program which includes the Materials Recovery Facility.

Refuse and Garbage receives funding through the collection of tipping fees, as well as the collection of the solid waste access fee which is collected from each parcel in Sullivan County which has the potential to generate solid waste. It is a non-mandated program.

	2016 Amended	2017 Recommended
Budgetary Appropriations		
Personal Services	\$1,009,827	\$1,031,380
Fixed Equipment	\$250,000	\$399,000
Contract Services	\$5,394,157	\$6,241,000
Debt Service	\$99,612	\$385,152
Employee Benefits	\$618,373	\$655,133
Interfund Transfer	\$4,830,203	\$4,462,705
Total Budgetary Appropriations	\$12,202,172	\$13,174,370
Budgetary Revenues		
Departmental Revenue	\$11,268,425	\$12,224,500
State Aid	\$32,500	\$32,500
Interfund Transfer	\$250,000	\$250,000
Total Budgetary Revenues	\$11,550,925	\$12,507,000
County Share	\$651,247	\$667,370





# **Position Summary**

	AM ENDED 2016	REQUESTED 2017	RECOM M ENDED 2017
BUILDING MAINTENANCE MECHANIC	1	1	1
DIR SOLID WASTE MANAGEMENT	1	1	1
MASTER MECAHNIC	1	1	1
RECYCLING COORD	1	1	1
SOLID WASTE OPERATOR	2	2	2
TRANSFER STATION OPERATOR	12	12	12
	18	18	18

### D3310-9998 County Road Fund

The County Road Fund includes all departments within Public Works whose focus is to maintain the County's system of highways and bridges. Departments include:

### Sign Shop/Traffic Control:

Sullivan County Public Works operates a Sign Shop in Barryville which fabricates and installs road signs, as well as stripes highways, parking lots, etc. This work is done not only for County signs and highways but the work is contracted out to other municipalities as well. Staff assigned to this operation are also involved in snow removal. The sign shop receives no outside funding. It is a non-mandated program.

### Engineering:

The Sullivan County Public Works Engineering Department is divided into several units to provide a multitude of functions. These units include Bridges, Buildings, Highways, and Lands & Claims/Permits. While the individual units work together, each also requires staff with specialized skills in order to perform its unique functions. The Engineering Department provides support for the DPW Operations staff through engineering assessment and design services for all County infrastructures, inclusive of but not limited to the County's 400 miles of highways, 400 bridges and 100 buildings. This includes the provision for construction oversight and materials testing. They also provide support to other County Departments for a variety of projects on request, such as the assistance provided to Emergency Management / Homeland Security with the County wide radio tower project, and the request to provide design services for a federally funded construction project at the Sullivan County Community College. The Engineering Department regularly provides project consultant management on federally and state funded projects. The Engineering Department receives some funding from reimbursements through FEMA, SOME, NYSDOT & FHWA for project administration, design and management. It is a non-mandated program.

### Road and Bridge Maintenance:

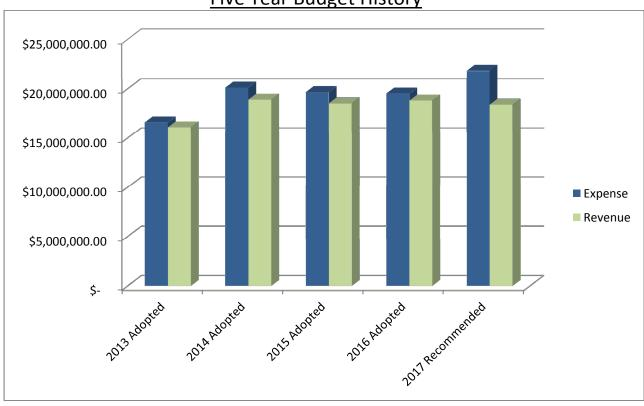
The Sullivan County Public Works Road and Bridge Maintenance department builds, maintains and repairs the County's approximately 400 miles of highways, 400 bridges, numerous culverts, a variety of retaining walls, diverse drainage structures and other County infrastructure. The Road and Bridge Maintenance department receives no outside funding. It is a non-mandated program.

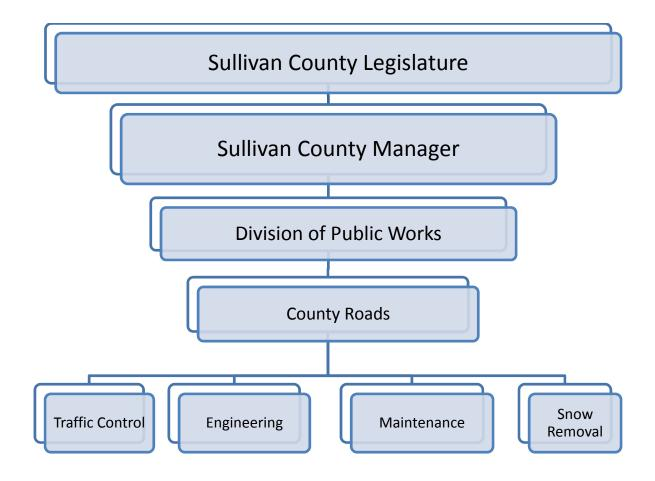
### Snow and Ice Removal:

Public Works Snow and Ice Removal consists of snow and ice control on approximately 400 miles of County highway. Approximately one-half of this mileage is maintained by County forces whereas the remaining half is maintained by towns under contract with the County. The Snow and Ice Removal department receives no outside funding. It is a non-mandated program.

	2016 Amended	2017 Recommended
Budgetary Appropriations		
Personal Services	\$4,131,863	\$4,459,991
Fixed Equipment	\$32,906	\$0
Contract Services	\$8,657,210	\$8,202,500
Debt Service	\$1,198,482	\$1,836,000
Employee Benefits	\$3,382,233	\$3,752,045
Interfund Transfer	\$2,120,179	\$3,600,222
Total Budgetary Appropriations	\$19,522,873	\$21,850,758
Budgetary Revenues		
Departmental Revenue	\$702,006	\$602,100
State Aid	\$3,394,023	\$4,123,000
Federal Aid	\$622,831	\$134,375
Interfund Transfer	\$14,077,866	\$13,541,332
Total Budgetary Revenues	\$18,796,726	\$18,400,807
County Share	\$726,147	\$3,449,951*

<sup>\*\$3,449,951</sup> from appropriated fund balance debt reserve allocated to repay debt.





# **Position Summary**

### TRAFFIC CONTROL

	AM ENDED 2016	REQUESTED 2017	RECOMMENDED 2017
ASST SIGN INSTALLER	1	1	1
SIGN FABRICATOR	1	1	1
SIGN INSTALLER	1	1	1
SIGN SHOP PAINTER II	1	1	1
SIGN SHOP SUPERVISOR	1	1	1
	5	5	5

### **ENGINEERING**

	AM ENDED 2016	REQUESTED 2017	RECOMMENDED 2017
BRIDGE ENGINEER	1	1	1
BUILDING ENGINEER	1	1	1
CIVIL ENGINEER	1	1	1
DEP. COMM PUB WKS-ENG	1	1	1
ENGINEERING TECHNICIAN	3	3	3
JUNIOR BUILDINGS ENGINEER	1	1	1
JUNIOR CIVIL ENGINEER	2	2	2
LAND & CLAIMS ADJUSTER	1	1	1
	11	11	11

### DPW - ROAD MAINTENANCE

2			
	AM ENDED 2016	REQUESTED 2017	RECOMMENDED 2017
BRIDGE CARPENTER	3	3	3
BRIDGE MAINTAINER II	2	2	2
CONSTRUCTION EQUIPMENT OP I	12	12	12
CONSTRUCTION EQUIPMENT OP II	2	2	2
GENERAL CONSTRUCTION SUPERVISO	1	1	1
HYDRAULIC EXCAVATION EQUIP OP	3	3	3
LABORER I	9	9	9
LABORER II	7	7	7
MOTOR EQUIPMENT OPERATOR	10	10	10
ROAD MAINTENANCE SUPERINTENDENT	1	1	1
ROAD MAINTENANCE SUPERVISOR	5	5	5
WELDER II	1	1	1
BRIDGE MAINTAINER I	1	1	1
	57	57	57
Department Total Position Count:	73	73	73

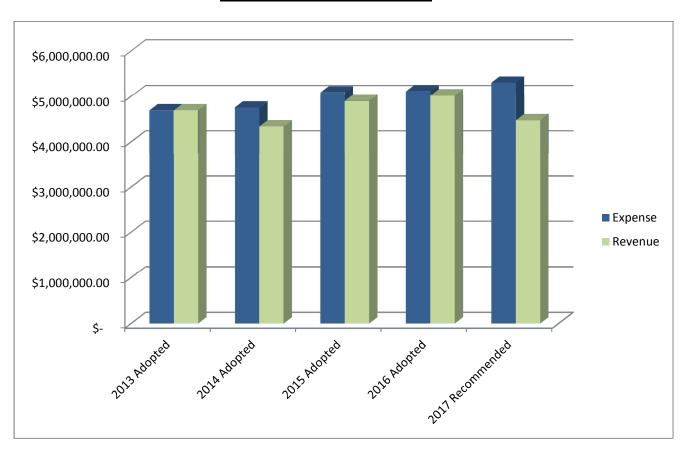
### DM 5130 Road Machinery/Shops

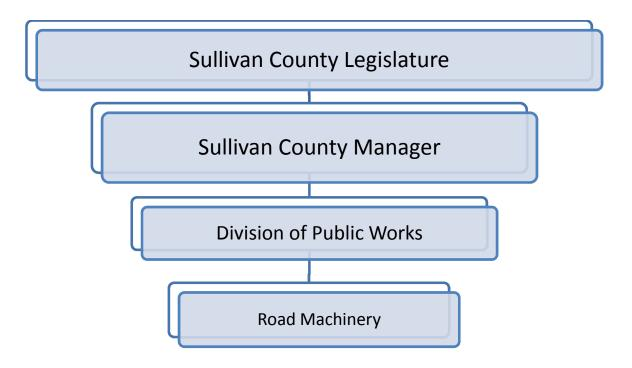
Public Works Road Machinery/Shops maintain, repair and inspect Public Works vehicles and equipment as well as vehicles for the Sheriff, Public Health Nursing, Transportation, Solid Waste, Weights and Measures, Emergency Services, etc. The road machinery operations of these shops were consolidated to one location, at the Maplewood facility on Route 17B. The Barryville facility will be maintained for the sign shop.

The Road Machinery/Shops department receives no outside funding. It is a non-mandated program.

	2016 Amended	2017 Recommended
Budgetary Appropriations		
Personal Services	\$1,148,260	\$1,115,063
Fixed Equipment	\$132,240	\$129,000
Contract Services	\$1,937,507	\$1,931,050
Debt Service	\$62,891	\$243,168
Employee Benefits	\$878,776	\$885,051
Interfund Transfer	\$883,911	\$1,002,893
Total Budgetary Appropriations	\$5,043,585	\$5,306,225
Budgetary Revenues		
Departmental Revenue	\$902,000	\$902,000
Interfund Transfer	\$3,892,565	\$3,566,907
Total Budgetary Revenues	\$4,794,565	\$4,468,907
County Share	\$249,020	\$837,318*

<sup>\*\$837,318</sup> from appropriated fund balance debt reserve allocated to repay debt.





# **Position Summary**

	AM ENDED 2016	REQUESTED 2017	RECOMMENDED 2017
AUTOMOTIVE BODY REPAIRER	1	1	1
AUTOMOTIVE EQUIPMENT ATTENDANT	1	1	1
AUTOMOTIVE MECHANIC	3	3	2
AUTOMOTIVE SHOP SUPERVISOR	1	1	1
MASTER MECHANIC	4	4	4
SENIOR MASTER MECHANIC	4	4	4
SENIOR STOCKKEEPER	1	1	1
STOCKKEEPER	1	1	1
WELDER I	1	1	1
CONSTRUCTION EQUIPMENT OP III	1	1	1
GARAGE SUPERINTENDENT	1	1	1
EQUIPMENT PAINTER	1	1	1
	20	20	19

# Miscellaneous

### A1910 Unallocated Insurance

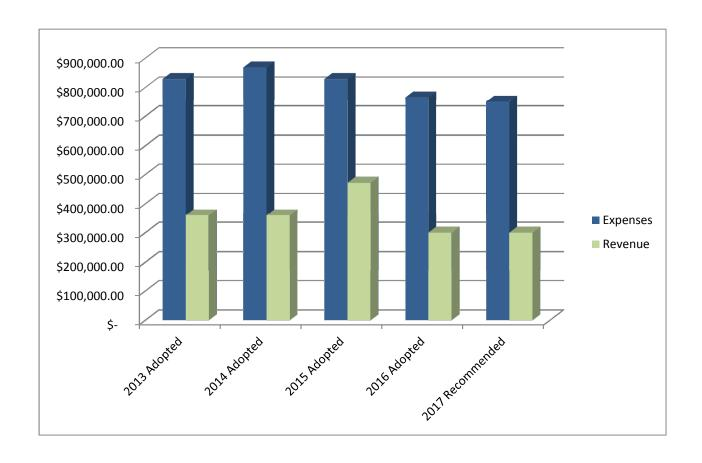
The Unallocated Insurance organization is utilized to pay for the various insurance policies of the county and for our insurance broker. Policies include:

- Property
- Liability
- Inland marine
- Excess property
- Boiler and machinery systems breakdown
- Commercial excess liability policy

All of the bills for these services are expensed to this organization. This organization bills back various departments for their share of the coverage. Not all of the organizations expenses are charged back to the departments.

While various departments are billed back for their share of coverage, ultimately the cost of unallocated insurance is 100% County Share

	2016 Amended	2017 Recommended
<b>Budgetary Appropriations</b>		
Contract Services	\$765 <i>,</i> 560	\$751,000
Total Budgetary Appropriations	\$765,560	\$751,000
Budgetary Revenues		
Departmental Revenue	\$300,000	\$300,000
Total Budgetary Revenues	\$300,000	\$300,000
County Share	\$465,560	\$451,000



#### A1920 Municipal Association Dues

The Municipal Association Dues organization provides funding for municipal dues to the New York State Association of Counties, National Association of Counties, Hudson Valley Regional Council, Coalition of Watershed Towns, ICLEI Local Government for Sustainability, and Pattern for Progress. All dues are 100% County share, and none of the agency payments are a mandated service.

#### New York State Association of Counties:

 The mission of NYSAC is to represent, educate, advocate for, and serve Member Counties and the thousands of elected and appointed county officials who serve the public.

#### National Association of Counties:

 NaCO is the only national organization that represents County governments before the Administration and Congress. NaCO provides essential services to the nation's 3,068 counties.

#### Hudson Valley Regional Council:

 Provides a comprehensive range of services associated with the growth and development of communities within the Hudson Valley. The Council acts as a link between local needs and federal/state funding programs. The Council creates a Comprehensive Economic Development Strategy (CEDS) for the region. The CEDS allows for Federal funding opportunities.

#### Coalition of Watershed Towns:

 The Coalition of Watershed Towns is an organization that represents and lobbies on behalf of towns in the NYC watershed.

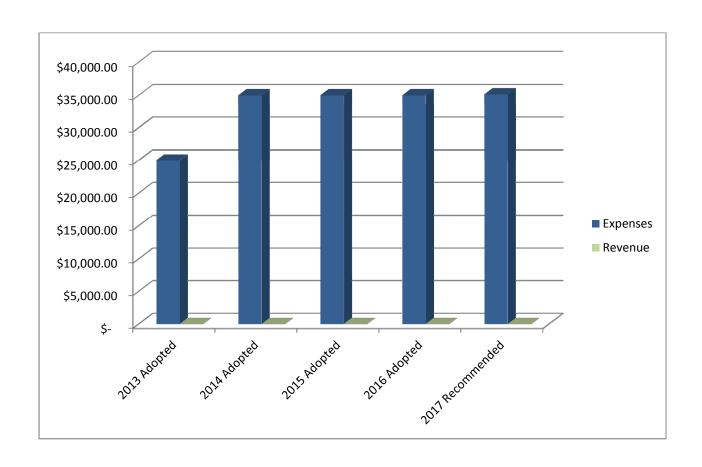
#### • ICLEI Local Governments for Sustainability

 ICLEI's mission is to build and serve a worldwide movement of local governments to achieve tangible improvements in global sustainability with special focus on environmental conditions through cumulative local actions.

#### • Pattern for Progress

• Pattern for Progress' mission is to promote regional, balanced and sustainable solutions that enhance the growth and vitality of the Hudson Valley.

County Share	\$35,150	\$35,150
Total Budgetary Appropriations	\$35,150	\$35,150
Contract Services	\$35,150	\$35,150
Budgetary Appropriations	2016 Amended	2017 Recommended

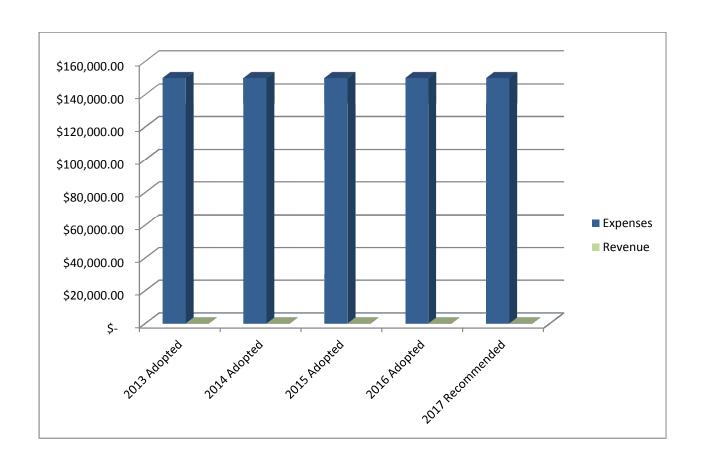


# A1930 Judgments and Claims

The Judgments and Claims organization is used to record expenses for judgments and settlements against the County.

Expenses associated with Judgments and Claims are 100% County cost with no outside funding. County law section 355 (d) requires a statement of the amount recommended as necessary to be appropriated for the payment of judgments against the county payable during the ensuing fiscal year.

	2016 Amended	2017 Recommended
Budgetary Appropriations Contract Services	\$576,000	\$150,000
Total Budgetary Appropriations	\$576,000	\$150,000
Budgetary Revenues		
Federal Aid	\$0	\$0
Total Budgetary Revenues	\$0	\$0
County Share	\$150,000	\$150,000



#### A1989-99 Other Government Support – Misc. Expense

The Miscellaneous Expense organization contains line items for the Refund of Real Property Taxes, Bond and Note Expense, and Contingency Appropriations.

This Budgetary Organization receives its funding from the County's general fund and is 100% County cost.

#### Refund of Real Property Taxes:

 The Refund of Real Property Taxes expense appropriation is used to record expenses associated with the cancellation of unenforceable taxes, correct errors in essential fact on tax rolls, correct clerical errors on tax rolls, and for the reduction in taxes associated with challenges to tax assessments.

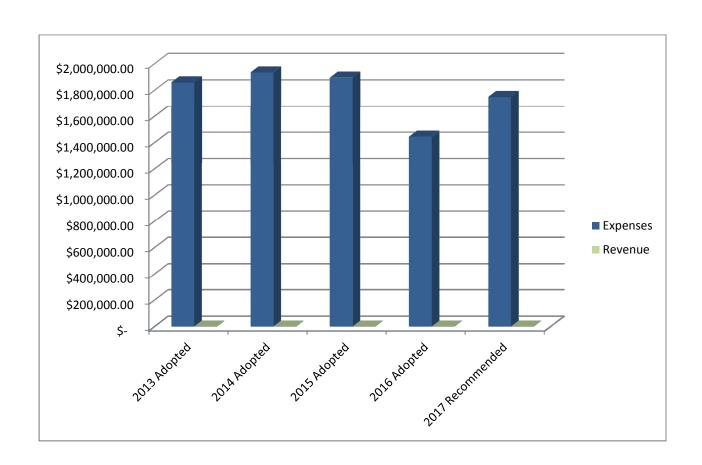
#### Bond & Note Expense:

 The Bond & Note Expense appropriation is used to record expenses associated with the issuance of debt obligations. These expenses typically include payment for bond advisors, the publication expense associated with the posting of bond notices of estoppels, the advertisement of the pending bond sale, and the printing of the bonds.

#### Contingency Appropriations

A contingency line item is included in the budget to provide funding for unexpected events. Statutory law provides specific limits on the amount that can be budgeted in this line item. County Law Section 365 (1) (3) authorizes contingency appropriations for Counties. Expenditures may not be charged directly to the contingency appropriation. The Legislature must first modify the budget by transferring from the contingency appropriation to the appropriation account needing funding. Using contingency appropriation does not increase the original budget, it reallocates funding.

County Share	\$1,272,752	\$1,750,000
Total Budgetary Appropriations	\$1,272,752	\$1,750,000
Contract Services	\$1,272,752	\$1,750,000
Budgetary Appropriations	2016 Amended	2017 Recommended

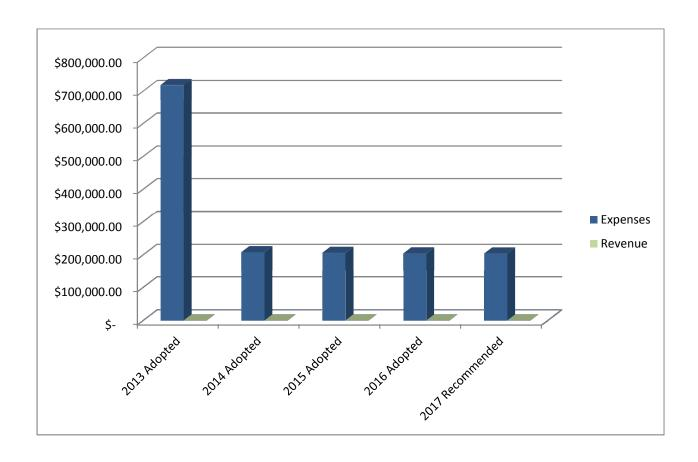


# A9730 Bond Anticipation Notes

This budget organization includes appropriations for principal and interest payments on short term borrowing or bonds.

# **Budget Summary**

County Share	\$203,989	\$204,000
Total Budgetary Appropriations	\$203,989	\$204,000
Debt Service	\$203,989	\$204,000
Budgetary Appropriations	2016 Amended	2017 Recommended
	2016 Amondad	2017 Pacammandad

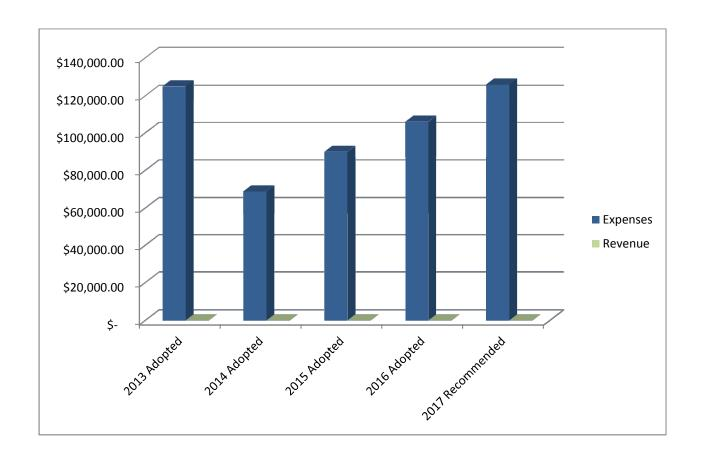


# A9760 Tax Anticipation Notes

This line includes short term bonds issued to provide cash flow until such time as other anticipated revenue is realized.

### **Budget Summary**

County Share	\$105,955	\$126,000
Total Budgetary Appropriations	\$105,955	\$126,000
Debt Service	\$105,955	\$126,000
Budgetary Appropriations		
	2016 Amended	2017 Recommended

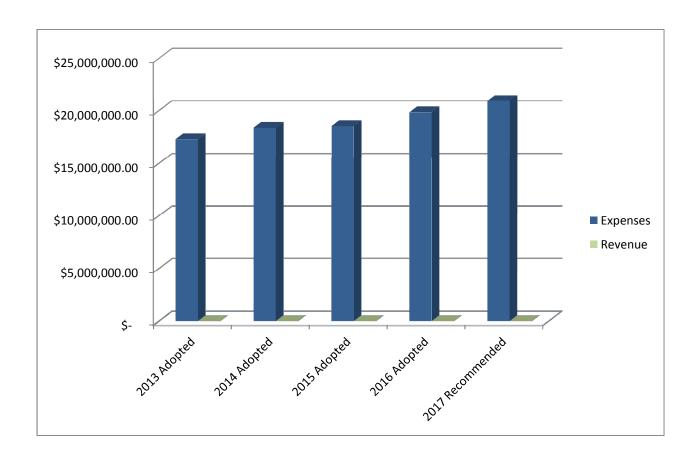


#### A9901 Interfund Transfers

This budget organization provides subsidies from the County's General Fund to its other operating funds, such as the County Road Fund and Road Machinery Fund.

# **Budget Summary**

County Share	\$19,618,740	\$20,952,487
Total Budgetary Appropriations	\$19,618,740	\$20,952,487
Interfund Transfer	\$19,618,740	\$20,952,487
Budgetary Appropriations	<u> 20207##E/facta</u>	2017 Recommended
	2016 Amended	2017 Recommended

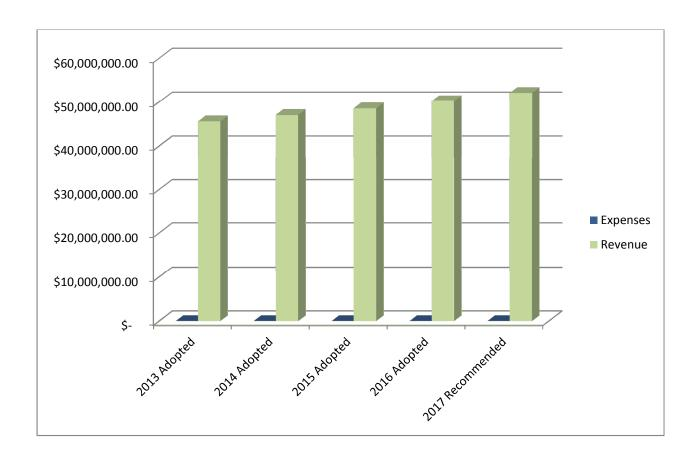


#### A9999 General Fund Revenues

This budget organization accounts for revenue not directly associated with a specific department, such as sales tax.

### **Budget Summary**

	•
656,226 \$52,	080,240
500,000 \$	500,000
\$2,476	\$1,644
153,750 \$51,	578,596
mended 2017 Recom	<u>mended</u>

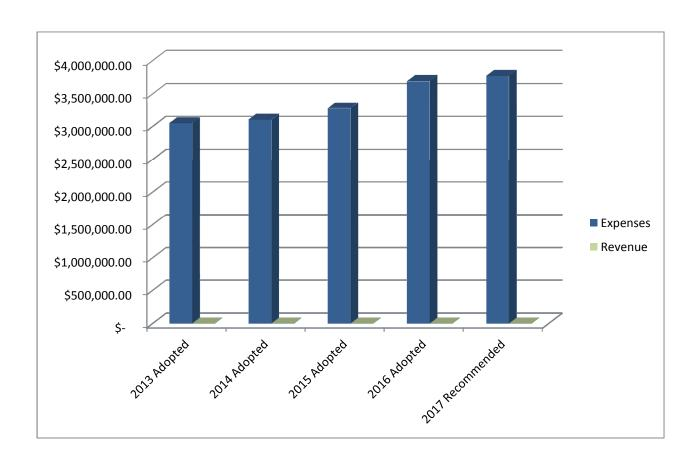


### **AXX89-98 Post Employment Benefits**

Post Employment Benefits are available to all retired County employees meeting who are eligible based on age and on years of service. These budget organizations also account for expenses related to employees who are separated from employment and are eligible for unemployment benefits. There are seven (7) budget organizations in the General Fund that account for post employment benefits, accounting for retirees based upon the governmental function of the department from which they retired:

- A1989-98 General Governmental Support
- A3989-98 Public Safety
- A4989-98 Health
- A5989-98 Transportation
- A6990-98 Economic Assistance
- A7989-98 Culture and Recreation
- A8989-98 Home and Community Services

County Share	\$3,692,488	\$3,772,247
Total Budgetary Appropriations	\$3,692,488	\$3,772,247
Employee Benefits	\$3,692,488	\$3,772,247
Budgetary Appropriations	2016 Amended	2017 Recommended



### V-Fund: Debt Service

# **Budget Summary**

	2016 Amended	2017 Recommended
Budgetary Appropriations		
Contract Services	\$4,339	\$2,912
Debt Service	\$8,728,263	\$12,157,156
Interfund Transfer	\$0	\$0
Total Budgetary Appropriations	\$8,732,602	\$12,160,068
Budgetary Revenues		
Departmental Revenue	\$0	\$0
Federal Aid	\$0	\$0
Interfund Transfer	\$8,732,602	\$12,160,068
Total Budgetary Revenues	\$8,732,602	\$12,160,068
County Share	\$0	\$0

