

LUIS A. ALVAREZ
TEL: 845-807-0435
CHAIRMAN



SULLIVAN COUNTY LEGISLATURE

SULLIVAN COUNTY GOVERNMENT CENTER 100 NORTH STREET, P.O. BOX 5012 MONTICELLO, NY 12701-5192

December 2019

Dear Neighbors and Friends:

We are pleased to present to you the 2020 Sullivan County Adopted Budget.

The County's finances remain on solid footing, and the Comptroller has once again confirmed that we are not under fiscal stress. Our job growth is at an all-time high, while our unemployment rate is near an all-time low. It is truly an exciting time to live in Sullivan County with the economic revitalization that has arrived.

Nevertheless, we took a conservatively prudent approach to the 2020 Budget, and we are gratified there was unanimous agreement amongst County legislators.

Significant changes in the 2020 Budget included increased funding for quality-of-life issues, including the incredibly popular Move Sullivan public transportation service. We continue to position the County to be well-prepared for growth, and we are focused on making all our communities attractive and vibrant places to live, work and visit. As you will see in the attached detail, this will be accomplished through strategic investments in staff, materials, facilities and equipment, without significantly increasing the burden on taxpayers.

The Legislature and the County Manager look forward to working with all County employees and citizens to carry out the goals and initiatives contained within this Adopted Budget. Let's Walk Together!

Cordially,

Luis A. Alvarez Legislature Chairman County of Sullivan

County Manager County of Sullivan

Joshua A. Potosek, MBA



GOVERNMENT FINANCE OFFICERS ASSOCIATION

Distinguished Budget Presentation Award

PRESENTED TO

County of Sullivan New York

For the Fiscal Year Beginning

January 1, 2019

Executive Director

Christopher P. Morrill

	<u>Page</u>
Sullivan County Legislators	9
Sullivan County Legislative Committees	10
Sullivan County Elected Officials	11
Reader's Guide	12
Introduction	13
County Organizational Chart	22
Budget Overview	25
Strategic Plan	27
Strategic Performance Measures	33
Priorities and Issues	37
Budget Calendar	46
Budget Timeline	47
Budget Adoption & Amendment Process	48
Fund Structures and Categories	51
Basis of Budgeting	53
Financial Policies	54
Fiscal Summary	59
Total Appropriations by Function	61
Expenses	63
Total Revenues by Type	66
Revenue	68
Summary of Budget - All Funds	76
Summary of Budget by Fund	77
Tax Cap Calculation	78
Consolidated Financial Schedule	79
3 Year Consolidated Financial Summary	80
2020-2025 Multi-Year Budget	81
2020-2025 Multi-Year Budget Assumptions	82
Contracting Agencies Budget Allocations Tax Exempt Report Summary	83
Authorized Positions: A Few Pointers	84 88
Authorized Position Counts by Department	89
Authorized Full Time Equivalents by Department	90
Capital Budget Summary and Discussion	93
Statement of Debt	98
Tax Anticipation Notes	99
Bonds	100
Total Annual Debt Service Payments	100
Authorizations	101
Impact of Debt on Operating Budget	104
milant or a part on a barramila parabor	'

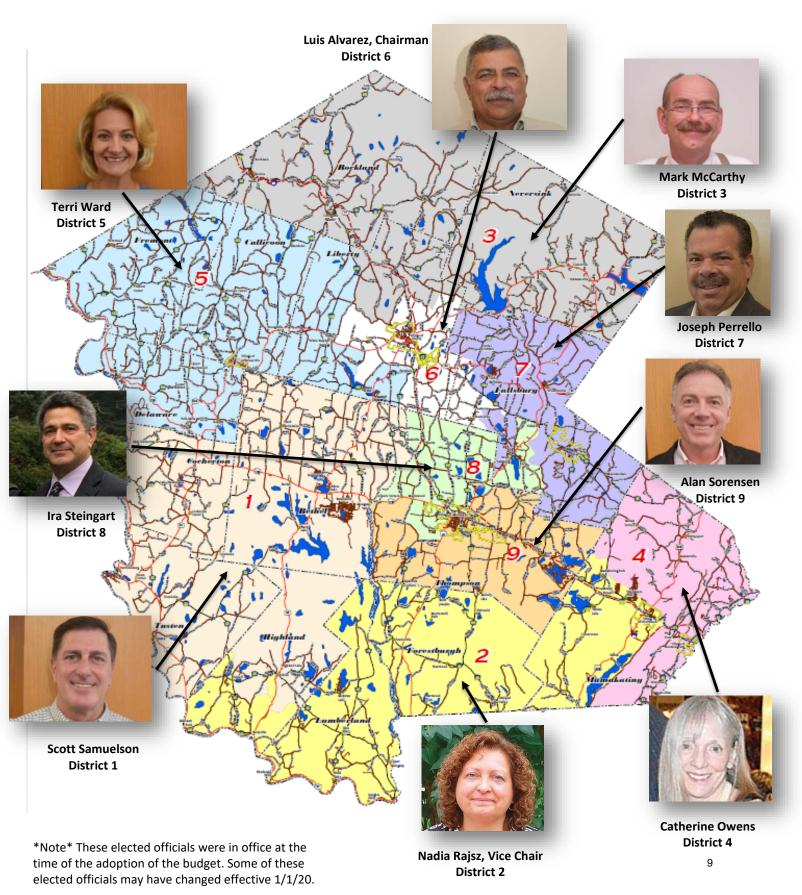
	<u>Page</u>
Department Summaries	105
Elected Officials	107
Coroners	109
District Attorney	111
Legislature	113
Sheriff	115
County Clerk	118
Treasurer	120
Legislative Appointments	123
Board of Elections	124
Human Rights	126
County Manager	128
County Attorney	130
Audit and Control	132
Public Works	133
Sullivan County Airport	134
Weights and Measures	136
County Road Fund	137
Buildings	140
DPW Administration	142
Road Machinery	144
Refuse and Garbage	146
Veterans Cemetary	148
Flood and Erosion	149
Public Safety	151
Public Safety E911	152
Public Safety Administration	154
Public Safety EMS	156
Fire Protection	158
Probation	159
Public Defense	161
Municipal Court	163
Stop DWI	164
Animal Control	165

	<u>Page</u>
Social Services	167
Family Services	168
,,	
Management and Budget	173
Office of Management and Budget	174
Health Finance	176
Risk Management	178
Grants Administration	180
Payroll	182
Purchasing and Central Services	184
Planning and Community Development	187
Planning Department	188
Real Property	190
Human Resources	193
Human Resources	194
Health and Wellness	197
Community Services	198
Public Health	202
Care Center at Sunset Lake	207
Community Resources	213
Center for Workforce Development	214
Office for the Aging	216
Transportation	219
Veterans	221
Youth Programs	223
-	
Environmental Sustainability, Beautification and Recreation	225
Sustainable Energy	226
Parks and Museums	228
Information Technology Services	231
Information Technology Services Information Technology	231
туоттиноп тестоюду	232

	<u>Page</u>
Miscellaneous	235
Unallocated Insurance	236
Municipal Association Dues	237
Judgments and Claims	238
Other Government Support - Misc. Expense	239
Community College Tuition	240
College Contribution	241
Safety Inspection Electrical	242
Public Information	243
Economic and Community Development	244
Other Home and Community Development	245
Bond Anticipation Notes	246
Tax Anticipation Notes	248
Interfund Transfers	249
General Fund Revenues	250
Post Employment Benefits	251
Debt Service (V-Fund)	252
Glossary	253

2020 ADOPTED BUDGET FOR SULLIVAN COUNTY

SULLIVAN COUNTY LEGISLATURE



2020 ADOPTED BUDGET FOR SULLIVAN COUNTY

CHAIRS OF STANDING COMMITTEES OF COUNTY LEGISLATURE

Luis Alvarez	• Executive Committee
Ira Steingart	Community & Economic Development Committee
Alan Sorensen	 Planning, Community Development and Real Property Committee and Capital Planning and Budget Committee
Catherine Owens	Government Services CommitteeSustainability Policy Committee
Nadia Rajsz	Health and Family Services CommitteePersonnel Committee
Scott Samuelson	Management and Budget Committee
Terri Ward	Public Safety and Law Enforcement Committee
Joseph Perrello	Public Works Committee
Mark McCarthy	Veterans Service Committee

^{*}Note* These elected officials were in office at the time of the adoption of the budget. Some of these elected officials may have changed effective 1/1/20.

2020 ADOPTED BUDGET FOR SULLIVAN COUNTY SULLIVAN COUNTY ELECTED OFFICIALS

County Treasurer • Nancy Buck **County Clerk** • Daniel L. Briggs **District Attorney** James R. Farrell Sherriff • Michael A. Schiff • Michael J. Speer • Elton Harris Coroners • Alan Kesten • Albee Bockman

^{*}Note* These elected officials were in office at the time of the adoption of the budget. Some of these elected officials may have changed effective 1/1/20.

READERS GUIDE

This 2020 Adopted Budget Executive Summary represents a supplement, intended to be used in conjunction with the 2020 Adopted Budget Detail, and meant to supply a rounded understanding of the workings of the Sullivan County Government. The summary below describes each section of the book to help the reader find and understand the information contained within.

Organization of the Budget Book

Executive Summary- Provides information about Sullivan County with regard to the geography, population, etc. Meant to give the reader an overview of the area itself.

County Org Chart- Illustrates the structure of the County, outlining various departments and who they report to.

Budget Overview- This section goes over the budget process, including an explanation of fund structures and through the process behind budget development. A strategy map outlines the priorities and issues for 2020 and clarifies the reasoning behind some of the spending for 2020. Included in the Budget Overview section are the following:

- 1. Strategy Map
- 2. Priorities and Issues
- 3. Budget Calendar and Timeline
- 4. Budget Adoption and Amendment Process
- 5. Sullivan County Fund Structure & Categories
- 6. Financial policies

Fiscal Summary- A breakdown and discussion of appropriations and revenues will be found here along with various financial reports. The Sullivan County Assessor's Exemption impact report is shown in this section, along with authorized positions and employee counts and any debt that the County is managing.

Department Summaries- An overview of each department by division, with the 2020 Adopted revenues and expenses, position counts and performance measures can be found here.

Glossary- The glossary can be found at the end of the book and is meant to clarify the meaning behind terminology commonly used in the world of budgeting, government and finance.



Executive Summary

<u>Introduction</u>

The Sullivan County Operating Budget document ("Budget") is meant to provide a roadmap for the delivery of services by Sullivan County departments and organizations for the upcoming fiscal year. The development of the Budget provides elected officials, administrators, department heads, and staff with the opportunity to assess current County operations, review relevant data, evaluate available resources and determine how to maintain and improve the delivery of services to the public that we serve.

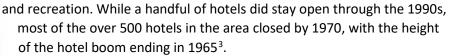
This document has been designed to provide the reader with a better understanding of County government operations, the issues that County officials are currently facing (and how they are addressing those issues), and how decisions for the County are made. We strive to make this document user friendly in order to ensure our citizens have the opportunity to become educated on matters pertaining to their local government.

Background

History

Founded in 1809, Sullivan County was originally part of neighboring Ulster County. Named for Major General John Sullivan, the County thrived at the height of the Industrial Revolution as factories and manufacturing began to enter the area, driven by water power along the streams, bringing a population increase as workers began to migrate into the County. Civil War-era Sullivan County saw a boom of business as local tanneries produced leather boots, bridles, holsters and belts for the army of the time. At the southeastern end of the County, the D & H Canal built up many towns as goods were transported up and down the waterways via towpaths. Progress gave way to change when the canal closed in 1898, giving the rail travel industry a boost. The O&W Railway was a popular mode of transportation at the time, making stops in Livingston Manor, Ferndale, Fallsburg and Monticello².

The conversion from manufacturing to tourism thrived with the ease of travel made possible by the rail industry in the early 20th century. Famously nicknamed the Borscht Belt, resort hotels featured many famous acts and thrived as a getaway for city dwellers of the time, seeking fresh air, open space



Perhaps the most famous event within Sullivan County occurred as a stroke of luck when the town of Woodstock, NY (located in Ulster County) decided it would not host the Woodstock Festival of 1969. Instead, the festival was moved to Max Yasgur's dairy farm in Bethel in

August of that year, with over 400,000 attendees and famous young legends performing such as Carlos Santana, Jimi Hendrix and Bob Dylan, just to name a few. Today, the site is

¹ Sullivan County NY Wikipedia page

² New York, Ontario and Western Railway Wikipedia page

³ Sullivan County Historical Society

home to Bethel Woods Center for the Arts, featuring a museum, 400-seat event gallery and 15,000 capacity outdoor staging area⁴.

The opening of a new Class III Gaming facility in the Town of Thompson, an indoor waterpark and hotel, as well as several other projects in various stages of development are providing a much-needed boost to the County's tourism and economy. Interest in buying locally produced foods has continued its surge in popularity, and agritourism has become a staple recreational option. Combined with steady growth in the healthcare industry, as well as investment in the expansion of several existing businesses, recent economic activity has given Sullivan County reason to be highly optimistic about its future⁵.

Geography



Sullivan County is a 968-square-mile rural county in New York State located approximately 90 miles northwest of New York City in the Catskill Mountains. Its western border is shared with Pennsylvania and is marked by the Delaware River. Neighboring counties include Delaware County to the north, Ulster County to the east and Orange County to the south. In addition to the Delaware River, notable features include the Catskill Park in the northeast, the Shawangunk Ridge and Bashakill Wetlands in the southeast, and farmland in the western and northwestern portion of the County⁶.

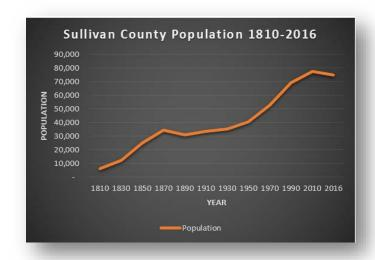
Population

Sullivan County has a full-time population of approximately 75,783. This number is estimated to

triple during the summer season, when the County experiences an influx of second homeowners and vacationers. The median household income was \$53,877 as of 2017, and 14.7% of the population was estimated to live below the poverty level for the same period. There were a total of 33,799 housing units in the County, and the median home value was \$167,900⁶.

In the early days of Sullivan County, the population was around 6,100 residents. That number slowly grew as manufacturing and tourism developed. In 2017, the American Community Survey estimated a population of

75,783, down 2.3% from the 2010 population of 77,520.

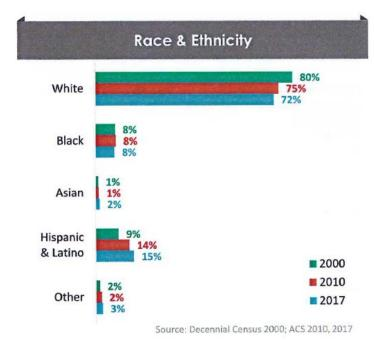


⁴ Bethel Woods Center for the Arts

⁵ Sullivan County Visitors Association

⁶ Pattern for Progress Data Profile

The racial/ethnic distribution is shown in the chart below, with 72% White, 8% African American, 2% Asian, 15% Latino and 3% of people identifying as having two or more races ⁷.



Education

With 8 school districts, making up 21 schools and servicing just under 10,000 students, Sullivan County has a well-oiled infrastructure for Kindergarten to Grade 12 education. Sullivan County Community College enrolls an average of 1,600 students at any time, with 71% of these students representing County residents. According to the 2016 U.S. Census, 73% of the population of Sullivan County have a high school diploma or higher, with 23% of the population obtaining a bachelor's degree or higher⁸.

Transportation

Our County Transportation Department offers open public transportation with two round-trip runs to

various County hot spots on Thursdays and Fridays⁹. There are several local taxi companies as well as medical transportation services available. In 2019, Sullivan County rolled out Move Sullivan, a convenient and reliable ride for Sullivan County residents and visitors with more than 15 stops and express and local routes¹⁰. A Shortline bus station servicing several locations within New York State is located in Monticello¹¹, home of the



County seat, and commuter rail services are available in nearby Orange County, approximately 27 miles away¹². Given that Sullivan County is fairly rural, having the means to provide your own transportation is the best way to get around the County. Nevertheless, mean travel time to work is 31 minutes, just under the New York State mean travel time of 32.3 minutes⁷.

Government

The Sullivan County Charter currently provides for a government consisting of nine elected County Legislators, each representing one legislative district within the County. The nine-member board of

⁷ Pattern for Progress Data Profile

⁸ New York Schools statistics

⁹ Sullivan County Government

¹⁰ Sullivan County Transportation

¹¹ CoachUSA

¹² NJ Transit

legislators appoints a County Manager to oversee the day-to-day County operations. County departments each fall into one of ten divisions, which are overseen by a Commissioner who reports directly to the County Manager:

- 1. Management and Budget
- 2. Public Works
- 3. Public Safety
- 4. Planning and Environmental Management
- 5. Health and Wellness
- 6. Environmental Sustainability, Beautification and Recreation
- 7. Social Services
- 8. Community Resources
- 9. Information Technology
- 10. Human Resources

The County Manager, with the assistance of his Commissioners and Department Heads, must ensure that County Operations are functioning in a manner that is consistent with the policy established by the County Legislature. An organizational chart of County operations is provided in the following section⁹.

Public Safety

In the area of public safety, Sullivan County has 42 fire departments and a 911 Call Center. There are 17 EMS providers handling 12,000 calls per year with an average response time of 13 minutes, with 1 company providing Medivac services with an average of 70 completed flights per year. There are 4 local police departments and 1 Countywide Sheriff's Office¹³.

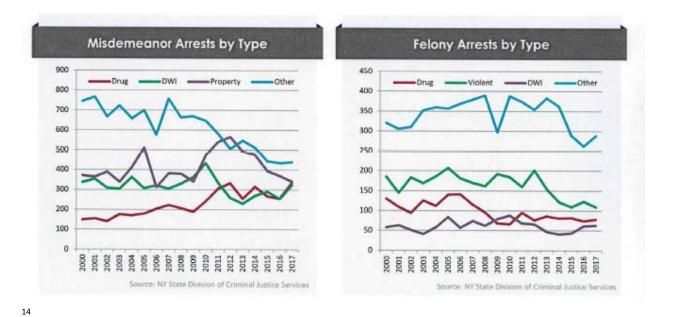
The Sullivan County District Attorney's Office currently employs one elected District Attorney with 10 Assistant District Attorneys. These attorneys are responsible for the prosecution and investigation of all criminal offenses within the County. Crime prevention, through public education and public speaking at schools and community gathering to educate and make residents aware of matters of public importance which impact their safety, are also of primary concern to the District Attorney's Office.



The Probation Department handles post-conviction proceedings, with 22 probation officers currently on staff.

As in other areas, Sullivan County deals with a prevalence of opioid abuse. Misdemeanor and Felony arrest trends are shown below:

¹³ Sullivan County, NY police, fire and EMS departments by Google maps



Health Care

Two hospitals in the area provide 24-hour emergency departments. Catskill Regional Medical Center has 2 locations, Harris and Callicoon. These locations serve in the following capacity on average:



Location	Patients/Year	Delivered by Ambulance
Harris	28,500	7,200
Callicoon	3,600	300

The Sullivan County Department of Public Health provides a variety of programs and health-related services in Sullivan County. Sullivan County Public Health Services works within the framework of the Ten Essential Public Health Services, from the National Public Health Performance Standards which outline the type of work expected of public health departments throughout the U.S. (Centers for Disease Control):

- 1. Monitor health status to identify and solve community health problems.
- 2. Diagnose and investigate health problems and health hazards in the community.
- 3. Inform, educate, and empower people about health issues.
- 4. Mobilize community partnerships and action to identify and solve health problems.
- 5. Develop policies and plans that support individual and community health efforts.
- 6. Enforce laws and regulations that protect health and ensure safety.
- 7. Link people to needed personal health services and assure the provision of health care when otherwise unavailable.

17

¹⁴ Pattern for Progress Data Profile

- 8. Assure a competent public and personal health care workforce.
- 9. Evaluate effectiveness, accessibility, and quality of personal and population-based health services.
- 10. Research for new insights and innovative solutions to health problems¹⁵.

Arts, Culture & Entertainment

Sullivan County is home to the original Woodstock site, now transformed into the Bethel Woods Center for the Arts since 2006. Their outdoor amphitheater houses several major concerts throughout the



summer season, with a capacity of 15,000. An outdoor terrace stage space can hold up to 1,000 people. A year-round museum exploring the 1969 Woodstock Music and Art Fair consists of audio/visual experiences, informative displays, and a collection of artifacts.

The Delaware Valley Arts Alliance, headquartered in Narrowsburg, serves as the official regranting organization for arts and culture groups Countywide, in addition to offering its own year-round slate of programs, exhibits and services. The Forestburgh Playhouse provides several Broadway-

quality shows featuring Actor's Equity performers throughout the summer season and has been in business since 1947. The Catskill Art Society, founded in 1971 and located in Livingston Manor, is home to a gallery, 56-seat performance space, pottery studio and more. Classes are offered in music, theatre, dance and film.

The North American Cultural Laboratory, or NaCL, Theatre, is a professional, non-profit theatre arts company that has developed 20 original ensemble theatre productions and countless public spectacles, located in Highland Lake. Nesin Cultural Arts in Monticello supports artistic growth, providing year-round education programs in music, dance and visual arts and presenting the professional Sullivan County Chamber Orchestra (SCCO) Concert Series. The Hurleyville Arts Centre offers weekly movies, yoga classes, live performances and family programs, in a beautiful state-of-the-art building located in the downtown Hurleyville.

Outdoor recreation opportunities exist in the form of hiking trails, local parks, a ski hill, several farms, rail trails and historical sites, such as the Stone Arch Bridge and Fort Delaware Museum of Colonial History¹⁶.

Economic Outlook

The 2016 U.S. Census estimated a civilian labor force of 59% of the total population of Sullivan County, or 44,132 people. Total retail sales per household were \$25,715, with gasoline stations and general merchandise stores reaping the most benefit. New York State Department of Labor statistics indicate that Sullivan County has a significantly lower rate of unemployment compared with other Counties within the state, currently trending under 4%. A look at private-sector jobs by area in New York State indicate that Sullivan County is gaining jobs far faster than the state rate of between 0.9% and 1.3%¹⁷.

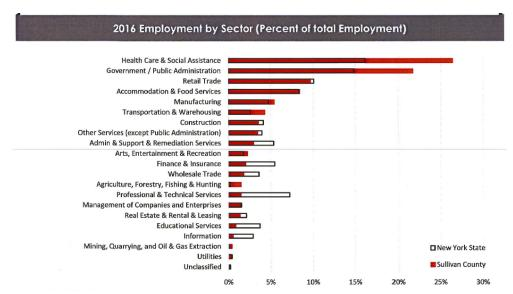
¹⁵ Sullivan County Government

¹⁶ Sullivan County Visitor's Association

¹⁷ Pattern for Progress Data Profile

The 2019 assessed values for property in Sullivan County totaled \$5.5 billion with a 2020 estimated property tax revenue of \$66 million expected¹⁸.

Employment by sector is broken down as follows:



In 2018, Resorts World Catskills opened a hotel and casino in the Town of Thompson. Close to 2,000 fulland part-time employment opportunities are expected upon full buildout of the entertainment complex. The property includes a 100,000-square-foot casino, including 150 live table games, a poker room and 1,600 slot machines. The hotel has 332 luxury suites with several bar and restaurant options. A spa, salon, two pools, two fitness centers, conference and meeting rooms, and a 2,000-seat theater with live entertainment are also included. ¹⁹

In 2019, the Kartrite Resort and Indoor Waterpark made its debut. A short drive from Resorts World Catskills, it offers 324 suites, an arcade, indoor waterpark, spa, hiking trails and restaurants²⁰.

YO1 Wellness Center is now open with a 68,000-square-foot wellness center with a spa, yoga and fitness center, nutrition center, 36 massage rooms, salon, exterior amphitheater and 131 lakeview guest rooms.

The County of Sullivan Industrial Development Agency promotes economic welfare, recreation opportunities, works to prevent unemployment and economic deterioration, ensures the prosperity of Sullivan County's inhabitants and promotes tourism and trade.

Industrial development agencies were created in New York State to attract and enhance industrial and economic development, help create jobs and maintain economic stability within municipal or regional boundaries. Because New York's Constitution prohibits municipalities from making gifts or loans to private companies or individuals, the creation of IDAs provided a viable mechanism to accomplish

¹⁸ Sullivan County 2019 Assessment Rolls

¹⁹ Resorts World Catskills

²⁰ TheKartrite.com

commercial, recreational, and industrial development goals. Support of a healthy economy and the creation and retention of jobs, on a local, regional and State level, is an important policy objective²¹.

Income

Median household income for Sullivan County is \$53,877 as of 2017. The poverty rate is 14.7% within the County, while the New York State poverty rate is 14.6%. Poverty status is determined by comparing annual income to a set of dollar values that vary by family size, number of children and the age of the household. If a family's before-tax money income is less than the dollar value of their threshold, then that family and every individual in it are considered to be in poverty. For people not living in families, poverty status is determined by comparing the individual's income to his or her poverty threshold²².

Household demographics with relation to income are as follows:



An assessment of the cost of survival, called the ALICE study, provided by the United Way, shows the following:

²¹ County of Sullivan IDA

²² Pattern for Progress Data Profile

ALICE Household Survival Budget

	Single Adult	Married Couple	One Adult and One School-Aged Child	Two Adults and Two School-Aged Children
Housing	\$712	\$746	\$746	\$898
Child Care	\$0	\$0	\$596	\$1,192
Food	\$182	\$414	\$344	\$691
Transportation	\$341	\$409	\$409	\$682
Health Care	\$213	\$425	\$487	\$792
Miscellaneous	\$183	\$247	\$310	\$503
Technology	\$55	\$75	\$55	\$75
Taxes	\$330	\$405	\$464	\$697
Monthly Total	\$2,016	\$2,721	\$3,411	\$5,530
Annual Total	\$24,192	\$32,652	\$40,932	\$66,360
Hourly Wage	\$12.10	\$16.33	\$20.47	\$33.18

Source: United Way, ALICE Project, 2016

Other Information

The SC Human Rights Commission is committed to improving the lives of all Sullivan County residents. The Commission currently has several initiatives in place to foster respect and understanding within our communities.

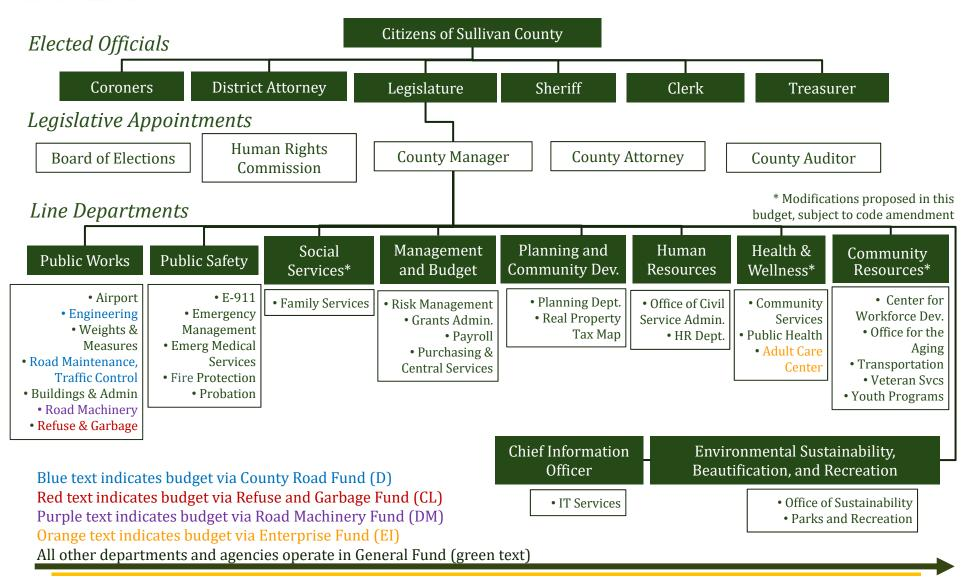
The Law Enforcement & Community Relations Initiative was created to facilitate opportunities for members of all communities to interact with local law enforcement and get to know each other. Meet and Greets are encouraged and held at festivals and community events. Cop Cafes are a simple but important way for the community to share a cup of coffee with law enforcement and present their concerns and ideas. This establishes better understanding, acceptance and builds trust.

The initiative also oversees an Anti-Bullying endeavor established to enable all residents of all ages to speak about their experiences and share the ramifications on their individual lives. Forums and brainstorming sessions continue to be given to assure that all people are respected. The Commission works with Sullivan County school districts and offers recommendations for human rights discussions.

Collaborations with multiple agencies throughout Sullivan County are under way to improve the health and well-being of county residents.




County Government Organization Chart *2020 Budget Proposed*





IMPORTANT TAKEAWAYS FROM THE ORGANIZATION CHART



- 1. The Org Chart is sorted in hierarchy, to illustrate the structure of County government. Towards the top, you can see elected officials report to the Citizens of Sullivan County. Under that are positions appointed by those elected parties. Commissioners and Line Departments report up to the County Manager's office.
- 2. The Fund Key represents the 5 funds currently utilized by Sullivan County where employees are housed. The majority of expenses are paid through the General Fund which is why the majority of departments are showing in green text.
- 3. Two larger segments of Sullivan County are Public Works and the Care Center at Sunset Lake. These two entities make up the remaining four funds shown. Public Works has some departments where appropriations are paid from the General Fund, but others who use the Refuse and Garbage Fund, County Road Fund and Road Machinery Fund. The Care Center at Sunset Lake uses the El Fund. This is an Enterprise Fund, meaning that it's run like a business and self-supporting for revenues and expenses.
- 4. The letters showing in the color key are GL indicators and really only helpful for internal use.



BUDGET OVERVIEW



2020 Strategic Business Plan

Fundamentals

<u>Our Values</u>: How we treat our neighbors and each other – *with dignity, courtesy, and respect for all* How we treat our work on behalf of taxpayers – *with rigor, transparency, and accountability*

<u>Our Mission</u>: Provide quality public services in a timely and competent manner in cooperation with community partners and local governments. Service delivery will be focused on increasing sustainability and resilience by improving infrastructure, keeping the community safe, enhancing public health and wellness, and enabling economic and community development.

Our Vision: By the end of the year, Sullivan County sees improved quality in our infrastructure, enhanced opportunity for local businesses, healthier, more vibrant communities, and a more responsive, professional government which supports the continuing rebirth of the Sullivan Catskills.

Goals and Strategies

Improve Infrastructure

- Complete road and bridge repairs
- Decrease ownership costs of buildings through effective maintenance plans
- Support future needs of County residents by developing a disciplined 10-year facility master plan

Enable Development

- Reduce blight through support of the Land Bank
- Support growth of Move Sullivan public transport service
- Promote local business and industry with support from community partners

Maintain Public Safety

- Support foster care and transitional housing
- Expand the reach of broadband internet and cell coverage
- Complete transition into the new Sullivan County Jail
- Increase Fire/EMS volunteers

Enhance Health and Wellness

- Reduce opioid deaths
- Focus on improving behavioral health
- Improve access to care for vulnerable citizens
- Enhance community partnerships that promote good health, good nutrition and fitness

- Enhance talent management
- Accelerate digitization of records and transition from paper to electronic forms
- Maintain control of the tax rate





Improve Infrastructure

Improve Infrastructure

- Complete road and bridge repairs
- Decrease ownership costs of buildings through effective maintenance plans
- Support future needs of County residents by developing a disciplined 10-year facility master plan

Enable Development

- Reduce blight through support of the Land Bank
- Support growth of *Move Sullivan* public transport service
- Promote local business and industry with support from community partners

Maintain Public Safety

- Support foster care and transitional housing
- Expand the reach of broadband internet and cellphone coverage
- Complete transition into the new Sullivan County Jail

Enhance Health and Wellness

- Reduce opioid deaths
- Focus on improving behavioral health
- Improve access to care for vulnerable citizens
- Enhance community partnerships that promote good health, good nutrition and fitness

- Enhance talent management
- Accelerate digitization of records and transition from paper to electronic forms
- Maintain control of the tax rate

- Key Performance Indicators:
 - · Miles of roads paved
 - Rail Trails added
 - Bridges repaired
 - Implementation of building management software
 - Completion of Facilities Master Plan
 - One plan for buildings, separate plan for parks



Enable Development

Improve Infrastructure

- Complete road and bridge repairs
- Decrease ownership costs of buildings through effective maintenance plans
- Support future needs of County residents by developing a disciplined 10-year facility master plan

Enable Development

- Reduce blight through support of the Land Bank
- Support growth of Move Sullivan public transport service
- Promote local business and industry with support from community partners

Maintain Public Safety

- Support foster care and transitional housing
- Expand the reach of broadband internet and cell coverage
- Complete transition into the new Sullivan County Jail
- Increase Fire/EMS volunteers

Enhance Health and Wellness

- Reduce opioid deaths
- Focus on improving behavioral health
- Improve access to care for vulnerable citizens
- Enhance community partnerships that promote good health, good nutrition and fitness

- Enhance talent management
- Accelerate digitization of records and transition from paper to electronic forms
- Maintain control of the tax rate

- Key Performance Indicators:
 - Properties developed by Sullivan County Land Bank
 - Condemned structures removed with support of Land Bank
 - Increasing ridership of Move Sullivan
 - Expansion of routes to unserved/underserved areas
 - Quality office space identified for SCVA
 - Continued increase business openings
 - Reduction of vacant business space in Liberty and Monticello
 - Provide support to municipalities and business owners



Maintain Public Safety

Improve Infrastructure

- Complete road and bridge repairs
- Decrease ownership costs of buildings through effective maintenance plans
- Support future needs of County residents by developing a disciplined 10-year facility master plan

Enable Development

- Reduce blight through support of the Land Bank
- Support growth of Move Sullivan public transport service
- Promote local business and industry with support from community partners

Maintain Public Safety

- Support foster care and transitional housing
- Expand the reach of broadband internet and cell coverage
- Complete transition into the new Sullivan County Jail
- Increase Fire/EMS volunteers

Enhance Health and Wellness

- Reduce opioid deaths
- Focus on improving behavioral health
- Improve access to care for vulnerable citizens
- Enhance community partnerships that promote good health, good nutrition and fitness

- Enhance talent management
- Accelerate digitization of records and transition from paper to electronic forms
- Maintain control of the tax rate

- Key Performance Indicators:
 - Construct transitional housing facility
 - Implement and expand pilot project for broadband access
 - Private commercial investment in broadband/cellphone access
 - Transfer patrol functions to new jail
 - · Transfer prisoners to new jail
 - Close the jail on Bushnell Avenue, Monticello
 - Demolish the jail on Bushnell Avenue, Monticello
 - Increase membership in volunteer fire departments and EMS



Enhance Health and Wellness

Improve Infrastructure

- Complete road and bridge repairs
- Decrease ownership costs of buildings through effective maintenance plans
- Support future needs of County residents by developing a disciplined 10-year facility master plan

Enable Development

- Reduce blight through support of the Land Bank
- Support growth of Move Sullivan public transport service
- Promote local business and industry with support from community partners

Maintain Public Safety

- Support foster care and transitional housing
- Expand the reach of broadband internet and cell coverage
- Complete transition into the new Sullivan County Jail
- Increase Fire/EMS volunteers

Enhance Health and Wellness

- Reduce opioid deaths
- Focus on improving behavioral health
- Improve access to care for vulnerable citizens
- Enhance community partnerships that promote good health, good nutrition and fitness

- Enhance talent management
- Accelerate digitization of records and transition from paper to electronic forms
- Maintain control of the tax rate

- Key Performance Indicators:
 - Reduce the number of opioid deaths/year
 - Reduce vacancies in community services positions
 - Reduce delays in DFS Medical Assistance programs
 - Implement Community First Choice Option program
 - Improve collaboration among community services, public health and social services departments



Deliver Efficiency and Effectiveness

Improve Infrastructure

- Complete road and bridge repairs
- Decrease ownership costs of buildings through effective maintenance plans
- Support future needs of County residents by developing a disciplined 10-year facility master plan

Enable Development

- Reduce blight through support of the Land Bank
- Support growth of Move Sullivan public transport service
- Promote local business and industry with support from community partners

Maintain Public Safety

- Support foster care and transitional housing
- Expand the reach of broadband internet and cell coverage
- Complete transition into the new Sullivan County Jail
- Increase Fire/EMS volunteers

Enhance Health and Wellness

- Reduce opioid deaths
- Focus on improving behavioral health
- Improve access to care for vulnerable citizens
- Enhance community partnerships that promote good health, good nutrition and fitness

- Enhance talent management
- Accelerate digitization of records and transition from paper to electronic forms
- Maintain control of the tax rate

- Key Performance Indicators:
 - Improved data collection regarding recruiting and resignation/retirement
 - Improved data collection regarding employee training
 - Reduce number of call-out sick days
 - Provide more computer-based training
 - Provide more in-person leadership and interpersonal relationship training
 - Digitize records across all departments
 - Ensure timely, error-free processing of transactions
 - Accounts payable, CCASL admission/discharge, social services billing
 - Sustain an excellent balance sheet
 - Reduce expenditures on contract medical care (nursing agency, specialists)
 - Ensure a net increase in fund halance

Department/Division	County Goal	Dept Goal in Accordance with County Goal	2020 Specific	How will this be measured?
		Efficient use of New World and department resources for accurate and	Re-evaluate decentralized AP process and work with ITS and	Barcode printer testing, back scanning completed, department review of
Audit	Provide Organizational Efficiency and Effectiveness	timely processing of County payables	NW Security team to revamp the flow of information	what is working and what is not.
CCASL	Provide Organizational Efficiency and Effectiveness	Maintain staff training in the most up to date care techniques	Complete Infection Prevention Certificate and Wound care training	Awaiting approval of funding for testing
CCASL	Provide Organizational Efficiency and Effectiveness	Continuous review of admission and discharge process for efficiency, timeliness in information processing and educating patients and their families.	Maintain daily focus group to assess admissions/discharges, departmental review on admissions/discharges	Review complaints and satisfaction surveys from families and d/c residents
	Manage Public Cafety and Law Cafegorouse	Establish a database for tracking overdose deaths and the commonality pertaining to each death	Expand tracking abilities through better use of Laserfiche applications, develop a drive containing case hile information that can be accessed by the Coroner's and District Attorneys Office as needed.	In 2018 there were 38 overdose cases, 40 in 2019. Counts and characteristics to be captured in 2020.
Coroner's	Manage Public Safety and Law Enforcement	Education of those who interact in the field of death investigation	New York State Association of County Coroners and Medical Examiners Educational Accreditation courses for Spring 2020	Upon one year of service, 54 credits of educational accreditation are needed. Every three years the Coroner needs a total of 36 credits to be re accredited.
Center for Workforce Development	Provide Organizational Efficiency and Effectiveness	Provide organizational efficiency and increased effectiveness by implementing a paperless environment for the Welfare to Work program. Improved statistics for Welfare to Work program.	*Working with OTDA, DFS, Welfare to Work program and IT to automate workflow processes and communication	*increase efficiency of overall workflow *reduction in misplaced/filed paperwork *increased /more effective communication between staff and agencies *lower costs of operations in staff time and supplies
DCS	Encourage Health and Wellness	Continued analysis of our programs and practices to best serve our population in Sullivan County	Integration treatment/recovery program practices, trauma team development for local children and youth, OASAS Narcan Trainings, PEER Connection Center	This will be measured by the number of residents served within these programs
DFS (Medical Assistance)	Encourage Health & Wellness	Ensure that Medical Assistance (MA) cases are reviewed in a timely manner so that residents can access medical services.	Process MA cases within 45 days of application.	The number of cases over 45 days will be reduced.
DFS (Contracts)	Encourage Health & Wellness	Implement new Community First Choice Option program (CFCO)	Participate in ongoing conference calls and presentations with Department of Health on implementation strategies.	Establish all required contracts for new program.
DFS (Contracts)	Provide Organizational Efficiency & Effectiveness	Continue to review areas of cost saving opportunities with contracted providers	Monitor providers associated with children's services and modify contracts to further hold agencies accountable for their contracted duties.	Quarterly reviews with program staff on effectiveness and annual review to prepare for 2021.
DFS (Accounting)	Provide Organizational Efficiency & Effectiveness	Continue to streamline and search for efficiencies within the unit	Finalize efficiencies with Rep Payee payment process as well as continue working with the Treasurer's Office and Audit to create paperless processes where applicable.	Ongoing dialogue with County Auditor, County Treasurer and Director of Purchasing on opportunities for new efficiencies.
DFS (Human Resources)	Provide Organizational Efficiency & Effectiveness	Employee Development and Technology	Continue to offer trainings that improve job performance and management skills. Work toward improving employee productivity by exploring new technology to improve all facets of DFS.	Improves job efficiency by giving skills and confidence, measuring increased productivity and accuracy. Improve job efficiency as well as accuracy and productivity.
DFS (Child Support)	Provide Organizational Efficiency & Effectiveness	Increase revenue for the County	Utilize reports available from the State in order to be proactive with caseloads	Increase collections and reduce the amount of outstanding arrears
DFS (Adult Services)	Encourage Health and Wellness	Connect vulnerable adults to appropriate providers	A decision regarding the need for ongoing Adult Services will occur within 60 days. During that timeframe, referrals for ongoing services will be made to appropriate community based agencies, in addition to meetings with family members, to create sustainable resources for vulnerable adults.	Bi-monthly reports will be reviewed in ASAP (Adult Services Automation Project
DFS (Children's Services)	Provide Organizational Efficiency & Effectiveness	Develop at least 2 agency operated foster homes for short term evaluation, respite and emergency foster care for children in crisis.	Improve preventive and foster care services to better evaluate children's needs and shorten length of stay in foster care from 2019 average of 30 months to 2020 average of 24 months and reduce children placements into residential care programs from 2019 rate of 12 to 2020 rate of 6.	20% reduction in length of stay in foster care and a 50% reduction of children placements in residential care programs.
DPW	Foster Infrastructure Investment	Maintenance and evaluation of constantly changing County buildings fleet.	Open new jail, facilitate demo of old jail, 518 Broadway retrofit and Stoloff environmental site assessment	
DPW	Foster Infrastructure Investment	Maintain standards of various State agencies with County operations	NYSOEC- Countywide Petroleum Bulk Storage Program; NYSOH- Operation of 2 public water supplies; PFOAs at SCIA spill prevention response training for DPW staff	
DPW	Foster Infrastructure Investment	Maintain County roads and bridges	Various Capital projects	Number of County roads and bridges being serviced out of total
Grants Administration (DGA)	Provide Organizational Efficiency and Effectiveness	Continue the DGA Records Inventory, Reconciliation and Retention Project	Continue to conduct review of the DGA office grant file	Number of filing cabinets freed up; and Cost and ution on addesign of pages files / folders
·	·	<u> </u>	cabinets to determine records eligible for shredding. This will	Cost reduction on ordering of paper files / folders.

Department/Division	County Goal	Dept Goal in Accordance with County Goal	2020 Specific	How will this be measured?
OSE	Foster Infrastructure Investment	Continued evaluation of environmentally efficient improvements and education Countywide	SolSmart Designation, Expand use of EV technology, Continued development of Climate Smart Communities and GHG Reporting and Reduction.	OSE established 2016 as its baseline for data comparisons. Of particular note in 2018, the SC Gov't Center had its first full year of data since the infrastructure upgrades. As compared to the baseline, we note the following metrics: • A reduction of 876,172 kWh (electric usage) • A reduction of 825,902 kBtu in fuel oil usage • A reduction of 178.9 metric tons CO2 E in greenhouse gas emissions • A 31% improvement in energy use intensity (EUI) • A 103% improvement in the building's Energy Star rating (from 36 in 2016 to 73 in 2018) The goal (and subsequent measurement) is to continue this kind of success in other facilities, and the process has already begun with the recent approval of the next NYPA contract to address the CCASL, Shared Health, Court House, and Government Center Annex.
			20 year Parks Master Plan	Master Plan development stages
Parks and Rec	Promote Community and Economic Development	Develop and enact long term plans for County parks in conjunction with County departments and townships	Trail Development and Promotion	Trail development and increased promotion of County Trails/O&W Rail Trail/Municipal Trails
			Roadside litter pluck program expansion	Increased participation / Litter removal totals
Personnel	Provide Organizational Efficiency and Effectiveness	Shares services with electronic 428s across County jurisdictions	41 jurisdictions to bring on including schools, villages and towns	How many jurisdictions come on board throughout the year. There will be minimal training involved to ensure that the appointing authorities and their support staff can manage the system; there will also have to be internal training for subordinate staff that is not actually involved with electronic 428's.
		Advance the Sullivan O&W Rail Trail	Develop "Friends of" group to promote trail, support fundraising, coordinated operations and maintenance	Establishment of legal entity able to seek funds and accept donations Group membership
Planning	Invest in Our Infrastructure		Continue/increase efforts to seek grant-funding for trail upgrades, acquisition and buildout	Complete at least one major grant proposal (CFA/OHRP)
			Implement new trail improvements with available County funding in partnership with contributions from host municipalities	· Improvements completed
		Provide technical assistance to municipalities to advance identified infrastructure projects	Identify and promote infrastructure funding opportunities, including CFA, USDA, EDA, TAP, others.	# of promotional activities (events, newsletters, other media) # of new funding applications
				Preliminary site plan approvals for the subject lots
			Continue to aggressively market and respond to inquiries	· Property sale
		Accelerate and expand activities of the Emerald Corporate Center Economic	regarding the sale of remaining Rock Hill property.	Number of inquiries
		Development Board.	Conduct predevelopment and permitting activities for the planned light industrial and business park off East Broadway in Monticello, pending NYSESD grant.	Progress on environmental assessments, plans and permits.
Planning Promote Community & Economic Development	Promote Community & Economic Development	Continue, increase and accelerate downtown revitalization activities in the County's main urban centers of Liberty and Monticello, as well as other village and hamlet centers.	Continue progress on implementation of the Grow the Gateways Plan for the gateway corridor encompassing downtown Monticello and surrounding areas in the Town of Thompson. Upcoming implementation tasks include East Broadway Zoning updates, issuing a call for designs for public art to improve the Exit 106 traffic circle, strategic code enforcement, and promoting new development incentives.	 Work products/deliverables associated with each strategy – e.g. adopted zoning updates, design selection and budget for traffic circle upgrades, code enforcement activity along Broadway, etc.
			Work with property owners to achieve private-sector building rehab using grants (NYS Main Street, HUD Hope VI) and incentives (485-a, Historic District Tax credits). Assist with	· Completed Main Street projects.
		obtaining income-eligible tenants and ground floor businesses.	 Execute "Race to the Space" program to attract ground floor businesses. 	
			Donalds to be dealers and the second of the	
			Provide technical assistance to downtown revitalization in Liberty, such as support for renewed CDC activities and	· DRI document

Department/Division	County Goal	Dept Goal in Accordance with County Goal	2020 Specific	How will this be measured?
		Facilitate place-making activities and events to create enhanced public	Continue to administer the Plans & Progress Small Grant and Sullivan Signs, with an emphasis on capital projects.	Number, distribution and quality of projects funded.
		spaces throughout the County and promote County pride.	Deepen and expand partnerships to leverage resources and support creative new projects inc. Sullivan Renaissance's revamped municipal program, Sneak Peek Sullivan,	· Number, quality of projects.
			partnerships with arts organizations, etc.	 Successful Sneak Peek inaugural event
			Increase the efficiency and effectiveness of the Sullivan County	 Disposition outcomes
			Land Bank Corporation.	Property maintenance
Planning	December Community & Foregonic Development and	Fight blight.	Execute related community development activities including the Zombie 2.0 grant, Rock the Block, SONYMA Community Spruce Up, etc.	· Project outcomes
Planning	Promote Community & Economic Development, cont.		Administer Sullivan County RUSt program to support demolition of unsafe structures.	· Degree of blight removal
			Continue grant seeking and fundraising efforts.	 Number of applications, awards.
			Manage the County's revolving loan portfolio for main street,	# of participants in entrepreneurial training program
			agricultural and food service businesses.	# of loan applications/ businesses launched
		Connect business setembing approximated development including	Provide technical assistance to businesses with respect to funding opportunities, loans, incentives, etc. Serve as lead	#, success of funding applications, business development
		Support business retention, expansion and development, including	applicant when required by funding agency.	 Complete farmland protection grant, CDGB small business
		agricultural businesses.	Promote business-friendly zoning and permitting practices through the County Business Friendly Zoning incentive program, technical assistance and training.	· # of BFZ projects, trainings
			Coordinate Ag Plan implementation with CCE.	· Farm #'s, acreage
	Promote Community & Economic Development, cont.	Implement the local waterfront revitalization plan for the Upper Delaware River.	Convene implementation committee. Identify and advance projects in addition to the River Access improvements noted above (see Infrastructure).	TBD
		Support the County and local municipalities in adapting to climate change.	Prepare County Resiliency Plan under NYS Department of State	· Progress on plan
			Mitigation plan, funded separately.	 Stakeholder engagement
			wiitigation plan, funded separately.	· Plan quality
	Provide public safety and law enforcement		Schedule municipal board trainings and public education	· # programs
			programs on topics relating to resiliency.	Program evaluation forms
Planning		Promote and facilitate increased and strategic code enforcement efforts throughout the County.	Zombie grant program, partnerships, education and training, Grow the Gateways implementation, RUSt program.	See notes for these programs above under Ec & Community Dev.
rianning		Improve walkability throughout the County.	Complete Streets efforts – Kauneonga Lake study, Sullivan 180	· Efforts to implement Kauneonga Lake plan (2020 TAP, signage)
		improve walkability throughout the country.	partnership, 239 reviews, technical assistance and training, etc.	 Sullivan 180 policy product
				· Other TBD
	Promote enhanced health, wellness and quality of life.	Facilitate placemaking projects.	Partnerships with SC arts organizations, Plans & Progress projects, SC Land Bank vacant lots, ets.	· Projects and events
		Support health & wellness initiatives of SC Public Health, Sullivan 180, CCE	Facilitate downtown YMCA project through Plans & Progress	· Project plans
		and others.	grant and technical assistance.	 Launch of capital campaign
		Protect water quality.	Participate in William Penn Foundation initiatives for protecting water quality in the Pocono-Kittatiny watershed that encompasses the western part of the County.	TBD – possibilities inc. zoning amendments, education and training programs.
		Provide planning services to County agencies and departments.	Participate in the facility master plan being spearheaded by	· Plan quality, effectiveness
		Trovide planning services to county agencies and departments.	OMB.	· Stakeholder buy-in
				# of training hours
				· # of attendees
Planning	Provide organizational efficiency and effectiveness.		Board member training and education.	Degree of municipal representation
i idining		Promote efficiency and quality in local development review processes.		· Program evaluations
				Applications and projects.
			Business Friendly Zoning program. Techincal assistance - e.g. Forestburgh zoning update.	* * * * * * * * * * * * * * * * * * * *
				· Adoption of zoning amendments
Probation	Provide Organizational Efficiency and Effectiveness	Maintain up to date training for all new and existing staff as required	New Hire Probation Officer Trainee mandatory training	Completion of Fundamentals of Probation Practice
Public Safety	Provide Organizational Efficiency and Effectiveness	Coordinate County Public Safety (Emergency Management, E911, Fire Protection, Fire Training and EMS) for budgeting, training and efficiency	Possible Public Safety Building, research Comprehensive Emergency Management Plan and Hazard Mitigation Plan, Resiliency Grant	Time savings for employees. A more efficient use of storage and better organization among Public Safety personell.

Department/Division	County Goal	Dept Goal in Accordance with County Goal	2020 Specific	How will this be measured?
Public Safety	Manage Public Safety and Law Enforcement	Continuous development of emergency response resources	Create a Special Operations Response Trailer capable of bringing additional response equipment and supplies to long-term emergency scenes, create a rehabilitation team and response trailer for response to emergency scenes to rehab firefighters and other first responders during extreme conditions.	Reduce injuries and/or hospitalizations to first responders
Public Safety	Manage Public Safety and Law Enforcement	Evolution and efficiency of EMS coordination	Continued development of our EMS capibilities	SUNY New Paltz Comprehensive EMS Study of Sullivan County with communication of results to EMS agencies countywide.
Purchasing	Provide Organizational Efficiency and Effectiveness	Maintain efficient purchasing practices through the oversight and review of space, policies and standard language present in bid documents, ERP training and department outreach	The implimentation of Bid Net; Electronic filing and archiving; Continuing to train County employees on the procedure for requisition process in New World; Redesign the Central Serivces Mailroom to provide easier access for mail retrieval and delivery and enhance safeguarding all mail material; update the bid contract boiler plate to include contract wording revisions and insurance requirements;	These goals will be measured by: (A) the fluency of the requisition process in New World by providing department staff the knowledge of how to enter, review and monitor their orders; (B) Bidnet will provide an increase in vendor outreach and an increase in project interest and bid submissions; (C) electronic filing and archiving will be measured in our ability to reduce the use of paper and will save money; (D) Redesign of the mailroom will provide all day access to mailboxes for each department while maintaining the intergrity and secruity of the mail documents and the mailroom; (E) Revisions to the bid boiler plate, contract and insurance document will provide easier review for vendors and make clear the requirement from the County
RPS Promote Community and Economic Developmen	Promote Community and Economic Development	Provide professional services to our local assessors by supporting, advising, and assisting them in the preparation and maintenance of the assessment rolls.	Tax Map Maintenance	# of Deeds and subdivision maps processed. Maintenance also includes updating records associated with parcels. An aid for assessors in maintaining equitable assessments throughout the County. Accurate mapping to be used as base maps for GIS and as a tool for the general public and professionals within the real property field.
			Begin Condominium Integration	# of municipalities completed. Ease of use when editing, using online county web apps, and researching using the county parcel viewer.
			Tax software	Finding or creating new software, testing of said software, implementation of software, roll out to employees and towns.
Treasurer	Provide Organizational Efficiency and Effectiveness	To provide an efficient, paperless office through the use of technology to best serve the public and create the efficient use of time among employees	ACH Payment setup	Identify Vendor Group for initial implementation and bank, work with bank and new world to set up ACH Payments, collect needed information from vendors, set up vendors (audit), test ach vendors, begin processing payments
			Revision of Installment agreement rules and regulations	Working with county attorney to identify issues with current agreement. Create new agreement and roll out to the public.
	Provide Organizational Efficiency and Effectiveness Veterans	Enhance data recovery and record retention	Work with ITS and Laserfiche to develop Vet App/Laserfiche interface.	Scan all archives of Vet records
Veterans		Efficient and accurate filing of forms with VA	Streamlined cloud based program for VA applications	Get this program up and running. Projected to cut down on man hours by a minimum of one hour a day per person
	Foster Infrastructure Investment	More efficient use of space for donation and surplus materials	Current storage of wheelchairs, lifts, etc housed in small spaces all over the County. Achieve storage location in one place in close proximity to Government Center.	Have all materials in one place by the end of 2020.



Priorities and Issues

The Sullivan County 2020 Adopted Budget was developed amidst historically low unemployment and increased sales tax revenue, but costs have kept pace with, and in some areas outpaced, those gains. Sullivan County's economy continues a long-desired and long-deserved upward trend, but residents and businesses in this rural part of New York State still cannot bear a significant increase in taxes.

Thus the 2020 Budget allocates funds prudently and efficiently, even while the County leads the State in economic growth. Taxpayers demand no less.

The \$233 million 2020 Adopted Budget proposes a modest \$1.6 million increase in the tax levy, underneath the State-mandated cap, and less than the increase for 2019. The estimated tax rate increase is 1.59%, which is **below** the average of the past four years (1.735%). This is thanks in part to an expected increase in sales taxes (from \$46.6 million budgeted this year to \$49 million in 2020) and gaming revenue (from \$2 million this year to \$2.6 million in 2020).

The Adopted Budget does not reduce staff or services and, in fact, provides funding for several new programs, renovations and initiatives to ensure Sullivan County adeptly serves its population and continues to attract private investment.

The strategic focus areas in which resource allocations are proposed are as follows:

- Infrastructure Investment
- Community and Economic Development
- Public Safety
- Health and Wellness
- Organizational Efficiency and Effectiveness

INFRASTRUCTURE INVESTMENT

Roads and Bridges

The County currently maintains 385 centerline miles of highways and 400 bridges. The 2020 Budget provides \$4.6 million for roadwork, although only approximately \$2 million of that will be local share. An additional \$2 million is earmarked for bonding for work on six bridges Countywide.

Buildings

Spurred by a mandate from the NYS Office of Court Administration to expand the available space at the County Courthouse, the 2020 Budget provides \$250,000 for a space utilization study that aims to create a comprehensive Facilities Master Plan for the Government Center, Courthouse, Social Services Campus, Airport, Emergency Services Training Facility, Transportation Facility and the Division of Public Works' primary operations center in Maplewood.

The use of these facilities has evolved over the years, with space decisions often made on a case-by-case basis, rather than an overarching approach to maximize space and cost efficiencies. This study, for which a vendor has already been selected, will create a plan that considers the County's current and future needs, identifies available spaces, evaluates aging building stock, and makes recommendations for best uses.

Room for the State-mandated addition at the Courthouse will be created by the demolition of the old Jail and Bushnell Building (see "Jail & Sheriff's Administration Building" section), and it is the County's intent to consider its own space needs, in addition to the Courts', in the plans for that addition.

The 2020 Budget sets aside \$500,000 for a Homeless Housing Intake & Processing Center at the Social Services Campus in Liberty. Even with preventive measures to cut down on evictions and move individuals and families expeditiously into permanent housing, the dependence on emergency housing remains steady (averaging at least one new case every day). A 24/7/365 transitional shelter for the homeless thus makes sense not only from a moral standpoint but from a practical one. Such a center, located close to the facilities where the homeless will receive services, will provide temporary quarters for single adults and childless couples for at least a day or weekend, giving County staff time to evaluate and respond to their needs. It will not be long-term, and security will be present at all times to ensure the safety of the individuals therein and the surrounding community.

In 2018, the County acquired a nearby office building – 518 Broadway – in which to relocate County offices. The 2020 Budget allocates \$1 million to renovate the structure accordingly, which will provide for much-needed building updates, improved occupant health, and a high-performance level of energy efficiency.

The Care Center at Sunset Lake's 30-year-old domestic hot water system is scheduled to be replaced in 2020 with a modern system – \$400,000 in grant funding will cover the costs of upgrading this critical infrastructure to a reliable and energy/cost-efficient system.

Sullivan County Airport

Long underutilized, the Sullivan County International Airport is being positioned to become a hub of investment and activity. To that end, the 2020 Budget anticipates the award of \$3.6 million from the U.S. Department of Transportation, announced earlier in 2019, for the complete rehabilitation and repaving of the existing runway.

A complete listing of all 2020 proposed capital projects can be found in the capital budget narrative.

COMMUNITY AND ECONOMIC DEVELOPMENT

Our efforts in community and economic development represent our commitment to the continued success of our communities. With visitors and new residents constantly headed this way, it remains critical for Sullivan County to put its best foot forward.

Move Sullivan Public Transportation

The Move Sullivan public bus transportation initiative has been an incredible success, with three buses handling more than 500 riders virtually every week since the service's debut in August 2019. Serving the population, healthcare and employment centers of the County in Monticello, Liberty, Loch Sheldrake, Harris, Hurleyville and Fallsburg, the transportation service has quickly become a valued and crucial part of local residents' commutes, shopping trips and doctors' visits. Demand is now poised to exceed 700 riders per week.

As such, the 2020 Budget sets aside \$300,000 for the purchase of two new buses, which will reduce the existing cost of contracting vehicles and also create an opportunity for advertisers to promote services and programs on those buses – a source of revenue that could further offset costs.

Additionally, responding to numerous requests from the public, the service is proposed to be expanded via a further \$150,000 in the 2020 Budget. Legislators will determine whether that funding extends existing hours of service or opens up a new route, but it is expected that any expansion will be met with success.

Broadband Pilot Project

High-speed, or broadband, Internet access can no longer be considered a luxury but a necessity. Yet the challenge of providing such access to the far-flung reaches of Sullivan County has stymied private companies for more than a decade.

Thanks to the now-completed \$10 million effort to build a completely digital emergency communications system, the County is in a position to step in where private interests have not. Through the cooperation of our Information Technology Services and Public Safety divisions, the County's newly installed Monticello tower is being outfitted with equipment that will provide high-speed wireless Internet service at competitive rates through a County-created nonprofit to the general public within a four-mile radius (generally encompassing the Village of Monticello and surrounding areas). This pilot effort should be in operation in mid-2020.

As in 2019, the 2020 Budget allocates \$200,000 toward the venture. In 2020, however, that funding will be used to erect a second tower on the eastern end of Monticello, in order to provide complete signal coverage to the County Seat.

The intent is to continue expanding this service, if successful. Considering many of the County's other towers are located in areas unserved or underserved by cable and telephone networks, this initiative could transform work and life opportunities across the County.

Sullivan County Land Bank

While the State's \$1 million in startup funding successfully launched the Sullivan County Land Bank, the initiative requires ongoing investment from the County as well to reach its goals. The program continues to be successful, with 59 properties currently in inventory, two of which have been sold and five more of which are pending sale.

Thus the 2020 Budget continues 2019's \$100,000 allocation in order to further acquire, rehabilitate/demolish, and sell eyesore properties in Monticello and Liberty.

RUSt Program

Having debuted in the summer of 2018, the Removing Unsafe Structures (RUSt) Program continues to be a success, awarding a total of \$188,875 to four municipalities for 14 demolitions in 2019 to date. The result is the removal of blighted buildings and an increase in the real estate value and beauty of local communities, so the County aims to continue that success in 2020 by increasing the available funding to \$300,000.

Energy Code Training

Contractors now have more options than ever before to build homes, businesses and other structures in energy-efficient and environmentally friendly ways. Yet the rapid proliferation of these materials and technologies has created challenges for local building inspectors and code enforcement officers, who have many other obligations vying for their time.

As it is clear new construction methods will continue to appear locally, the 2020 Budget dedicates \$10,000 toward the development of an Energy Code Training Program for local municipal officials. The Office of Sustainable Energy will work with the State to develop and accredit this program, with a goal to provide continuing education credits to those who take the training.

Old Route 17 Shovel-Ready Corridor

Shovel-ready sites are the most attractive parcels to developers, but they must be located within a commercial zone close to an efficient highway network. That is the key impetus behind the Old Route 17 Shovel-Ready Corridor — an ongoing study of properties along Old Route 17 and modern 17 in the towns of Liberty and Thompson, between Ferndale and Harris, for which the 2020 Budget provides \$200,000 for the needed environmental analysis. The goal of both the County and the Partnership for Economic Development is to create a series of shovel-ready sites in an area conducive to commercial development.

Discretionary Programs

A portion of every County Budget is set aside for the Legislature to fund – in its discretion – community institutions such as the Delaware Valley Arts Alliance, the Upper Delaware Scenic Byway, the Sportsmen's Federation, and others.

This competitive-application program will receive \$300,000 in the 2020 Budget.

Plans and Progress Small Grants Program

The purpose of the Plans & Progress Small Grant Program is to assist local municipalities, as well as community and not-for-profit organizations throughout Sullivan County, with capital projects related to tourism, community and economic development, image enhancement, and other County goals.

The County will continue to fund the Plans and Progress Small Grant Program in 2020 at \$100,000. It is important that we support local projects that have a positive impact on their communities and Sullivan County as a whole.

PUBLIC SAFETY

Sullivan County faces its share of crime, drug abuse, accidents and emergencies. As such, it is the County's firm responsibility to respond quickly, appropriately and effectively to that which endangers public safety.

Jail & Sheriff's Administration Building

The 2020 Budget funds the debt service associated with the nearly completed construction of the new Jail and Sheriff's Administration facility. Slated to open in stages over the next few months, the complex will provide an efficient, modern, and safe working environment for the Sheriff and his staff.

The 2020 Budget also makes provision for one month of simultaneous operations of the new and old Jails in manpower, maintenance and utilities.

As soon as practicable after the closure of the old Jail, it and the Bushnell Building (currently housing the Patrol Division of the Sheriff's Office) will be demolished, for which the 2020 Budget includes bonding in the amount of \$1.5 million. The future use of the property will likely include an addition to the County Courthouse (see "Buildings" section).

HEALTH AND WELLNESS

Sullivan County is fortunate to be situated amidst the rejuvenating splendor of nature, from our lakes and waterfalls to our mountains and forests. But the human component also requires services and activities, at reasonable cost, to truly thrive, and it is Sullivan County government's intention to meet that need.

Composting Countywide

Composting is both a key part of the recycling effort and an easy, inexpensive and environmentally friendly way to dispose of trash that would otherwise needlessly fill landfills. And the important lessons in proper waste management begin at home.

In keeping with the County's new Organics Waste Plan, the 2020 Budget includes \$24,000 to initiate a pilot residential composting program. Green bins will be placed at the County's transfer stations, where residents who choose to participate may drop off their organic waste. The County will then ship that waste to a regional composting facility.

This will be a voluntary program for residents. It may be expanded so that commercial businesses and organizations can participate, which is under consideration in an ongoing grant-funded study to also determine the efficacy of conducting the composting in-house, rather than shipping out of the County.

Expanding Our Trail System

A bevy of public trails has opened up previously unexplored corners of Sullivan County to the general public, and the 2020 Budget intends to sustain that momentum.

The growing O&W Rail Trail system will be allocated \$60,000 for improvements in 2020, while \$10,000 is earmarked for a trail circumnavigating Lake Superior in Bethel.

Care Center Staffing

Four Certified Nursing Assistants, one Licensed Practical Nurse and two Behavioral Technicians are proposed to be added to the staff of the Care Center at Sunset Lake. While these additions increase costs by \$459,824, they are expected to markedly improve revenue at the Care Center; thus, the 2020 Budget anticipates nearly \$273,000 in net savings.

Highland River Access

A \$487,008 project to create/improve access to the Delaware River in Barryville in the Town of Highland will receive \$227,008 in County funding, as it is the County's strong desire to increase tourism and use of this incredible natural resource, which forms nearly the entire southern and western borders of Sullivan.

ORGANIZATIONAL EFFICIENCY AND EFFECTIVENESS

Taxpayers rightfully expect their government to operate efficiently and effectively. Doing so takes more than promises but the dedication of funding, of time and of personnel to the policies and programs the people demand.

Restructuring County Government

County Government has evolved more rapidly in the past few decades than ever before, yet the structure of the organization has not fully adapted to meet present needs. To that end, the 2020 Budget proposes the following Divisional and position changes:

- Division of Health and Wellness (replacing a portion of the Division of Health & Family Services), incorporating Public Health Services, the Department of Community Services and the Care Center at Sunset Lake
- Division of Family Services (replacing the remaining portion of the Division of Health & Family Services), incorporating the Department of Family Services
- Division of Community Resources, incorporating the Veterans Service Agency, the Transportation
 Department, the Youth Bureau, the Office for the Aging and the Center for Workforce
 Development
- A Deputy Commissioner of Human Resources, who will support modernization of policies and compliance measures needed to create a more productive and efficient work environment
- A Deputy Director of Probation, to ensure management continuity, succession planning, and training for probation officers
- A "floating" Fiscal Administrative Officer, available to assist offices when and where necessary. Instead of funding multiple administrative positions across government, this will enable the County to have an internal consulting capability that will reduce the need for expensive external consultants and to match expertise to projects which are temporary or seasonal in nature

The 2020 Budget anticipates the costs of the above to be mitigated by other positional changes and the inherent efficiencies in allowing management to focus on strategic goals and performance management of staff.

Electric Vehicles

The County's Office of Sustainable Energy and Division of Public Works this year installed publicly available electric vehicle (EV) charging stations in the parking lot of the Government Center in Monticello. As electric vehicles continue their push into the mainstream, the County intends to take full advantage of existing grant programs that can provide funding for the establishment of a robust network of charging stations. The 2020 Budget sets aside \$10,000 as the match for a State grant to purchase and install this infrastructure.

EV charging stations will be needed not just for a public that is purchasing more electric vehicles every year but for the County itself, as the County's vehicle fleet will soon see siblings to the sole hybrid electric sedan used by employees.

Compensation

The County's "human capital" – its employees – are the most critical resource available to taxpayers and citizens. However, the amounts non-union employees are paid have evolved independently of one another, leading to disparity in salaries. The County also tends to lose valuable workers due to non-competitive pay rates with neighboring municipalities. These issues are being investigated by an outside firm currently conducting a compensation parity study, and the 2020 Budget makes provision for the to-be-released recommendations of this study, in order to create an equitable and fair salary schedule Countywide.

In the meantime, non-union management employees who did not receive a raise during contract negotiations will see their salaries increase by \$1,500 apiece, in order to maintain the existing parity.

CONCLUSION

This Adopted Budget came about with serious scrutiny of need versus capability. Programs and services are proposed to be expanded, and divisions and departments will be restructured to be more efficient and effective. While the 2020 Budget proposes a tax increase, it is slight, thanks not only to judicious expenditures but increased sales tax and gambling revenues, reflective of a general uplift in the local and regional economies. This allows the proposed Budget to focus particularly on the development of our internal workforce and on investment in and enhancement of residents' quality of life.

It has been a long time since Sullivan County stood at the top of the State in job increases and opportunities, including in manufacturing. And it is not an exaggeration to say Sullivan County's tourism has vaulted to the top Statewide, easily exceeding any other upstate region in growth. The 2018 Oxford Tourism Study showed a 14.5% increase in visitor spending over 2017. With \$515 million in visitor spending, Sullivan County collected over \$33 million in local taxes and \$28 million in State taxes in the past year. Thanks to the innovative and experienced leadership of the Sullivan Catskills Visitors Association and the Sullivan County Partnership for Economic Development, the 2020 Budget anticipates that growth will continue.

This budget builds on a year where we have finally begun to experience the kind of growth of which we long dreamed. We are leading the State in job growth and low unemployment, but we also are leading in poor health outcomes and the per-capita tax burden. If the 2020s are to be as transformative as we desire, it is incumbent upon County government to prudently handle the influx of people and progress without overburdening taxpayers.

I am confident this 2020 Budget, as proposed, positions Sullivan County for growth and progress in a fiscally sound and responsible manner.

Joshua A. Potosek County Manager December 2019



Sullivan County

Budget Calendar

For Fiscal Year 2020

Date	Activity
February 1-28	Analysis of actual costs from prior year begins
March 1-31	Capital Plan instructions sent to departments
April 1-30	First quarter data available, trend analysis begins
May 1-31	Capital Plan requests received, compiled and reviewed
June 1st	Capital Plan requests submitted to legislature
June 1-30	Operating budget instructions sent to departments
July-September	Budget requests received/compiled. Review begins
July 1-31	Second quarter analysis begins
August-September	Meetings between department heads and budget staff commence
September 30th	Outside agency requests provided to Legislature for review
September 1-30	Tentative Budget formatting begins
October 21st	County Treasurer certifies revenues
November 1st	Tentative Budget submitted to Legislature for review
November 1-30	Legislature reviews Tentative Budget
December 1-31	Two public hearings for comment on Tentative Budget
December 20th	Legislature submits amendments to budget and operating budget adopted.

Decembe

At least 2 public hearings held for comment on Tentative Budget.
Legislature amends
Tentative Budget & Operating budget adopted by December 20th.

January Fiscal Year Begins

February

Actual costs from prior year become available for analysis

<u>November</u> Legislature reviews Tentative Budget

October

Revenues certified by
County Treasurer. Tentative
Budget finalized and filed
with Legislature by October
31st. Outside agency
requests included with
budget.

Budget Timeline

<u>April</u>

Capital Plan instructions sent to

First quarter data available; analysis begins to identify trends that may impac operating budget

view of budget request: and budget meetings continue. Outside gencies submit requests by 9/30. Formatting

<u>August</u>

Review of budget requests continues; department heads meet with budget staff. Outside agency requests provided to Legislature.

July

Budget requests received/compiled, review begins. Second quarter data available for analysis.

June

Capital Plan requests submitted to Legislature no later than June 1st.

Operating budget instructions sent to departments.

Ma

received from departments, compiled

Budget Adoption and Amendment Process

Operating Budget Adoption

The Sullivan County operating budget includes the General Fund (A), County Road Fund (D), Refuse and Garbage Fund (CL), Road Machinery Fund (DM), Debt Service Fund (V), and the Sullivan County Adult Care Center Fund (EI).

- During the month of June, operating budget instructions are sent to County departments and external agencies that receive County funding.
- During the month of July, operating budget requests from County departments and external agencies are received. External agencies have a deadline of September 30 to submit their budget requests to the County Manager, in accordance with Resolution 327 of 201.
- The County Manager submits the outside agency requests to the Sullivan County Legislature at the same time that the Tentative Budget is submitted.
- During the month of August, September, and October, the County Manager and Management and Budget staff review budget requests and meet with departments to discuss their requests.
- The Sullivan County Charter requires that the County Manager file the tentative operating budget no later than Nov 15 of each year. The Sullivan County Legislature has requested that it be submitted by October 21 to allow for more time to review the tentative budget.
- The Sullivan County Charter requires that the Sullivan County Treasurer certify revenues for the upcoming budget year no later than October 21 of each year. If the Sullivan County Treasurer, County Manager, and Commissioner of Management and Budget disagree on the revenue estimates, a public hearing is required. After the public hearing, the Sullivan County Legislature is required to determine the estimate of revenues.
- During the period of October 21 through December 20, the Sullivan County Legislature, normally
 through the Management and Budget Committee, reviews the tentative budget. The
 Management and Budget Committee meet with commissioners, department heads, and
 external agencies to discuss their budget request and the County Manager's recommendation
 for their department or agency.
- The Sullivan County Legislature holds two public hearings on the tentative budget to obtain taxpayer comments.
- All line item changes are made through majority vote by the County Legislature.
- After the two public hearings and on or before December 20, the Legislature holds a meeting to consider the adoption of the budget.
- The County Legislature has established legal control of the budget at the departmental level of expenditures and revenues. Transfers within departments can be performed administratively so long as total revenues or total expenses are not increasing. Transfers that require increases in total revenues or total expenses require a majority vote of the Legislature.

Operating Budget Amendment Process

Throughout the year, departments may have a necessity to make changes to their budget as the need arises. As noted above, transfers within departments can be performed administratively so long as total revenues or total expenses are not increasing. Transfers that require increases in total revenues or total expenses require a majority vote of the Legislature.

Transfers within departments

Typically, a department will decide to move money from one budget area to another, to cover expenses. An example would be moving money from office supplies to advertising, once you know that you are finished with all advertising spending for the year and you have a surplus. This can be accomplished via email to the Office of Management and Budget, with details regarding the "to" and "from" for the funds to be reallocated. No resolution is needed to make a change of this nature.

Transfers requiring increases in total revenue/expense

When a department needs to make a change to their adopted budget which will increase in expenses or revenues, a formal resolution is needed to accomplish this. A common example of monetary changes occurs when a department receives more revenue than expected. This will change their overall budget and need to be modified in order to properly convey the state of the department. The initial request will be sent to the Office of Management and Budget for review, then go on to the Management and Budget Committee of the Legislature. This will include the details regarding all general ledger changes for review. If the Management and Budget Committee approves the resolution, it will then go to the full Legislature for final approval.

Capital Plan Budget Adoption Process

- During the month of March, capital plan instructions are sent to County departments.
- During the month of May, the capital plan department requests are submitted to the Management and Budget office.
- The Sullivan County Charter requires that the capital plan department requests are submitted to the Sullivan County Legislature no later than June 1.
- During the months of July, August, September, and October, the Capital Planning and Budgeting Committee meet with commissioners, department heads, and external agencies to discuss their budget request.
- The County Manager includes the tentative capital budget in the operating budget submission to the Legislature. This is submitted no later than October 21.
- During the period of October 21 through December 20, the Sullivan County Legislature, through
 the Capital Planning and Budgeting Committee, reviews the tentative capital budget. The
 Management and Budget Committee meet with commissioners and department heads to
 discuss their budget requests and the County Manager's recommendation for their department.
- The Sullivan County Legislature holds two public hearings on the tentative capital budget to obtain taxpayer comments.

- All line item changes are made through majority vote by the County Legislature.
- After the two public hearings and on or before December 20, the Legislature holds a meeting to consider the adoption of the capital budget.
- The County Legislature has established legal control of the capital budget at the project level of
 expenditures. Transfers within projects can be performed administratively so long as total
 expenses do not increase. Transfers that require increases in total expenses require a twothirds majority vote of the Legislature.

Sullivan County Fund Structure & Categories

- A. **Governmental Funds:** Governmental funds are those through which most general government functions are financed. The acquisition, use of balances of expendable financial resources, and the related liabilities are accounted for through governmental funds. The following are the County's Major governmental funds:
 - a. General Fund: The general fund constitutes the primary operating fund of the County and is used to account for and report all financial resources not accounted for and reported in another fund.
 - b. **Special Revenue Funds:** Special Revenue Funds are used to account for and report the proceeds of specific revenue sources that are restricted or committed to expenditures for specified purposes other than debt service or capital projects.
 - i. County Road Fund: The County road fund is used to account for the maintenance and repair of County roads and bridges and snow removal costs, as defined in New York State Highway Law, and is funded by New York State Revenue and local support.
 - ii. Refuse and Garbage Fund: The refuse and garbage fund is used to account for the activity of the County's solid waste operations, and is funded primarily by user fees.
 - c. Capital Projects Fund: The capital projects fund is used to account for and report financial resources that are restricted, committed, or assigned to expenditures for capital outlay, including the acquisition or construction of major capital facilities and other capital assets, other than those financed by proprietary funds.

The following are the non-major governmental funds:

- d. **Special Revenue Funds:** Special Revenue Funds are used to account for and report the proceeds of specific revenue sources that are restricted or committed to expenditures for specified purposes other than debt service or capital projects.
 - i. Road Machinery Fund: The road machinery fund is used to account for the purchase, repair and maintenance of highway machinery, tools and equipment for the construction, purchase and maintenance of buildings for the storage and repair of highway machinery and equipment.
 - ii. **Community Development Fund:** The community development fund is used to account for projects financed by entitlements from the U.S. Department of Housing and Urban Development.

- e. **Debt Service Fund:** The debt service fund is provided to account for and report financial resources that are restricted, committed, or assigned to expenditures for principal and interest and for financial resources that are being accumulated for principal and interest maturing in future years.
- B. Proprietary Funds: Proprietary funds include enterprise and internal service funds.
 - a. Enterprise Funds: Enterprise funds are used to account for operations that are financed and operated in a manner similar to private enterprises or where the governing body has decided that periodic determination of revenues earned, expenses incurred and/or net income is necessary for management accountability. Enterprise funds are used to account for operations that provide services to the public.
 - i. Sullivan County Adult Care Center: The Adult Care Center is a skilled nursing facility established and operated under provisions of Article 6 of the General Municipal Law.
 - ii. Sullivan County Tobacco Asset Securitization Corporation: The Sullivan County Tobacco Securitization Corporation holds bonds that are payable by revenues from tobacco manufacturers that participated in the Master Settlement Agreement.
 - b. **Internal Service Funds:** Internal service funds are used to account for those operations that provide services to other departments or agencies of the government, or to other governments, on a cost reimbursement basis.
 - i. Workers' Compensation Benefits Fund: The Workers' Compensation Fund is used to account for the revenues and expenses of all of the participating jurisdictions in the plan.
 - ii. **Self-Insured Dental Fund:** The Self-Insured Dental Fund is used to account for the expenses and revenues of the County's dental plan for employees.
- C. **Fiduciary Funds:** Fiduciary funds are used to account for assets held by the County in an agency capacity on behalf of others.
 - a. **Trust and Agency:** The trust and agency fund is used to account for payroll withholdings and various other deposits that are payable to other individuals or entities.

Funds Subject to Appropriation

The Sullivan County operating budget includes the General Fund (A), County Road Fund (D), Refuse and Garbage Fund (CL), Road Machinery Fund (DM), Debt Service Fund (V), and the Sullivan County Adult

Care Center Fund (EI). The Workers' Compensation Fund budget is adopted by the Legislature separate from the operating budget. The Sullivan County Tobacco Asset Securitization Corporation has a board, separate and distinct, from the Sullivan County Legislature, which adopts their own budget on an annual basis. The Community Development Fund budget is determined by grant related revenue that is accepted through resolution by the Sullivan County Legislature. The Capital Project Fund budget is determined by the adoption of the capital plan and through bond resolutions or transfers of money from other funds.

Basis of Budgeting

The governmental funds (A, D, CL, DM, and V) are budgeted and recorded in the financial statements based upon the modified accrual basis of accounting. Revenue is recognized as soon as they are both measurable and available. Revenue is considered to be available when it is collectible within the current period or soon enough thereafter to pay liabilities of the current period. A ninety day availability period is used for revenue recognition for all governmental fund revenue except property taxes. Property taxes are considered to be available if collected within sixty days of the fiscal year end. Expenditures generally are recoded when a liability is incurred. However, certain expenditures, such as debt services expenditures, compensated absences, certain pension costs, landfill closure costs, certain claims and postemployment benefit obligation are recorded only when payment is due.

The proprietary fund (EI) is budgeted on a modified accrual basis of accounting. The audited financial statements are recorded on a full accrual basis. The budget does not appropriate money for future debt service payments, the unfunded portion of post-retirement benefits, future pension obligation, and depreciation. Under a full accrual basis of accounting, revenue is recorded when earned and expenses are recorded when a liability is incurred, regardless of the timing of related cash flows.

Financial Policies

Capital Budget and Planning

The Sullivan County Legislature has adopted a Capital Planning & Budget Policy (resolution 322 of 2007) which shall be a plan of capital projects proposed to be undertaken during the succeeding six-year period.

Policy:

- The County Manager shall annually cause the Capital Program to be prepared and shall submit said Capital Program to the County Legislature together with the Tentative Budget.
- The Capital Program shall be a plan of capital projects proposed to be undertaken during the succeeding six-year period.
- The Capital Program shall be arranged in such a manner as to indicate the order of priority of each project, and to state for each project:
 - o a description of the proposed project and the estimated total cost thereof;
 - o the proposed method of financing, indicating the amount proposed to be financed by direct budgetary appropriation or duly established reserve funds; the amount, if any, estimated to be received from the federal and/or state governments; and the amount to be financed by the issuance of obligations, showing the proposed type or types of obligations, together with the period of probable usefulness for which they are proposed to be issued;
 - o an estimate of the effect, if any, upon operating costs of the municipal corporation within each of the three fiscal years following completion of the project.
- The Tentative Budget shall include the amount proposed for the Capital Program to be financed by direct budgetary appropriation during the fiscal year to which such Tentative Budget pertains.
- There shall be included in the budget message, if any, a general summary of the financial requirements for the Capital Program for the fiscal year to which the budget message relates. Additional comments and recommendations of any other board, officer or agency may also be included in the budget message.
- The County Legislature shall annually, as applicable, adopt the Capital Program after review and revisions, if any. The provisions of any law relating to a public hearing on the tentative budget, and to the adoption of the budget, shall apply to the Capital Program.
- At any time during the fiscal year for which the Capital Program was adopted, the County
 Legislature by the affirmative vote of a majority of its total membership, may amend the Capital
 Program by adding, modifying or abandoning capital projects, or by the affirmative of two-thirds
 of its total membership, may modify the methods of financing. No capital project shall be
 authorized or undertaken unless it is included in the Capital Program as adopted or amended.
- Nothing in this section shall be construed to authorize the County to incur indebtedness for which obligations may be issued except as provided by the Local Finance Law.

Debt Management & Investment

The Sullivan County Legislature has adopted an Investment and Debt Management Policy (resolution 180 of 2013) which aims to standardize and support the issuance and management of debt by the County of Sullivan ("County"). Their primary objective is to establish conditions for the use of debt and to create procedures and policies that minimize the County's debt service and issuance costs, maintain the highest practical credit rating, and provide full and complete financial disclosure and reporting. The policies apply to all general obligation debt issued by the County.

Purpose:

The County recognizes that the foundation of any well-managed debt program is a comprehensive debt policy. A debt policy sets forth the parameters for issuing debt and managing outstanding debt. It provides guidance to decision makers regarding the timing and purposes for which debt may be issued, types and amounts of permissible debt, methods of sale that may be used and structural features that may be incorporated. The debt policy should recognize a binding commitment to full and timely repayment of all debt as an intrinsic requirement for entry into capital markets. Adherence to a debt policy helps to ensure that a government maintains a sound debt position and that credit quality is protected. Adoption of and compliance with a sound debt policy bestows significant benefits including:

- The enhancement of the quality of decisions by imposing order and discipline;
- The promotion of consistency and continuity in decision making;
- The expression and demonstration of commitment to long-term financial planning objectives;
- The enhancement of the County's profile and recognition and for fiscal responsibility by the rating agencies and the general public in reviewing the credit quality of the County.

Fund Balance

The Sullivan County Legislature has adopted a Fund Balance Policy (resolution 198 of 2013) which targets a specific fund balance level in the General Fund to ensure accounting and fiscal stability. The fund balance policy is important because:

- Fund balance size and stability are important factors to credit markets when they determine the credit rating of Sullivan County debt instruments, which in turn affects the interest rate that taxpayers must pay for borrowed funds for many years;
- An adequate fund balance enables the County to respond to unforeseen negative events and to level out the impact of those events on taxpayers and service-delivery recipients;
- An adequate fund balance makes possible a cash position that is viewed by credit markets as healthy and avoids unnecessary staff time for accounting;
- Adequate reserves avoid the costs of borrowing, and generate interest earnings;
- Fund balance policy should ensure the County maintains adequate fund balance and reserves to provide the capacity to provide sufficient cash flow for daily financial needs, and to provide adequate reserves to offset significant economic downturns or revenue shortfalls.

All of the above results in lower taxes over the long run. Proposals to reduce the fund balances below target levels in order to avoid higher taxes should always be viewed in this light, lower taxes once can mean repeated future tax increases.

Policy:

- When resources have been spent, the County deems that they have been first spent from the highest constraint level available; therefore, they are considered to have been spent in the following order: restricted, committed, assigned and unassigned.
- The County will maintain an adequate fund balance in its general fund to provide flexibility and to mitigate current and future risks (e.g., revenue shortfalls and unanticipated expenditures), to ensure stable tax rates, to provide for one time opportunities, and to retain favorable credit ratings. The County will endeavor to maintain assigned and unassigned fund balances in its general fund of five percent (5%) of regular general fund operating expenditures.
- The actual level of fund balance in the County's general fund is determined in its annual financial statement, several months after the end of the fiscal year. The County's budgeting process, which culminates both in the establishment of the following year's tax rate and the use of any appropriated fund balance, begins approximately two years in advance of the financial statement that will show the budgets results. Because of this time lag and because of the uncertainties of the budgeting process (such as the amounts of appropriated fund balance actually used each year), it is not possible to guarantee in advance a specific level of fund balance at the close of any fiscal year.

Operating Budget

The County must adopt an operating budget no later than December 20th of the year immediately preceding the fiscal year for which the document is developed. The Operating Budget is developed with the following guidelines:

- Maintain at least 5% fund balance levels in the General Fund in accordance with the adopted Fund Balance Policy.
- The County will rely on internally generated funds and/or grants and contributions from other governments (i.e. federal, state and local) to finance its capital needs whenever available. Debt will be issued for a capital project when it is an appropriate means to achieve a fair allocation of costs between current and future beneficiaries.
- Adopt operating budgets that are balanced. A balanced budget would include expenses that are fully covered by budgeted revenues and that limit the reliance of one-shot revenues to fund ongoing expenditures.
- Continually address fees for services to ensure that they are adequately funding operations.
- Strive to submit a budget that is at or lower than the New York State imposed Tax Cap.
- Budget revenues and expenses conservatively, so as to not create budget shortfalls.

Long-Range Financial Planning

Long range financial planning allows the County to evaluate the long term impacts of present day decisions. Long range financial planning is achieved through the following:

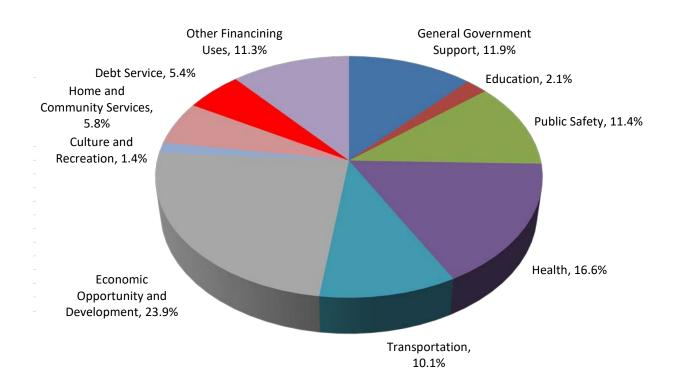
- Include a 6 year multiyear budget as part of the Tentative Operating Budget, incorporating
 projected revenues and expenses and debt service costs associated with the Tentative Capital
 Budget.
- Include a 6 year multiyear capital budget as part of the Tentative Operating Budget.
- Maintain adequate fund balance levels in the General Fund in accordance with the adopted Fund Balance Policy.
- Analyze services provided by the County to determine where cost efficiencies and/or consolidation of services can be implemented.
- Analyze services provided to determine potential of shared services with other municipalities.
- Continually monitor the local, regional, and national economy to determine any potential impacts on economically sensitive revenues.
- Analyze the impact and affordability of debt issuance in relation to the New York State Constitutional Debt Limit.
- Analyze the impact and affordability of the tax levy in relation to the New York State Constitutional Tax Limit.
- Strive to adopt an operating budget that stays within the New York State Tax Cap while maintaining vital services.



FISCAL SUMMARY



Total Appropriations by Function 2020 Adopted Budget



			Special Revenue				
		County Road	Fund (Refuse	Enterprise Fund	Road Machinery	Debt Service	
	General Fund	Fund	and Garbage)	(ACC)	Fund	Fund	Total All Funds
Expenditures- By Function							
General Government Support	35,236,135	-	-	-	-		35,236,135
Education	5,675,000	-	-	-	-		5,675,000
Public Safety	29,721,372	925,943	-	-	-		30,647,315
Health	24,903,075	-	-	19,698,701	-		44,601,776
Transportation	2,520,026	12,865,682	-	-	5,098,940		20,484,648
Economic Opportunity and Development	64,733,002	-	-	-	-		64,733,002
Culture and Recreation	3,860,547	-	-	-	-		3,860,547
Home and Community Services	2,458,599	-	13,139,153	-	-		15,597,752
Debt Service	69,859	929,277	-	-	184,156	13,342,353	14,525,645
Other Financing Uses	27,331,655	3,806,961	-	-	693,269		31,831,885
Total Expenditures	\$ 196,509,270	\$ 18,527,863	\$ 13,139,153	\$ 19,698,701	\$ 5,976,365	\$ 13,342,353	\$ 267,193,705

Five Year Trend

Expenditures- By Function	2016	2017	2018	2019	2020
General Government Support	26,750,952	28,627,395	32,548,242	31,711,598	35,236,135
Education	5,750,000	5,800,000	5,675,000	5,675,000	5,675,000
Public Safety	26,523,403	27,561,330	28,835,438	30,452,920	30,647,315
Health	43,108,308	43,617,383	44,013,641	44,433,489	44,601,776
Transportation	21,162,476	25,495,406	22,709,098	27,067,129	20,484,648
Economic Opportunity and Development	60,587,360	59,959,559	61,958,563	64,016,036	64,733,002
Culture and Recreation	3,798,782	4,038,532	3,736,178	3,765,038	3,860,547
Home and Community Services	13,929,282	15,209,797	16,411,002	15,647,928	15,597,752
Debt Service	10,616,190	15,544,680	14,251,167	14,410,079	14,525,645
Other Financing Uses	22,842,830	28,778,996	30,468,802	30,318,513	31,831,885
Total Expenditures	235,069,583	254,633,078	260,607,131	267,497,730	267,193,705

Expenditures- By Function	2017	2018	2019	2020
General Government Support	7.01%	13.70%	-2.57%	11.11%
Education	0.87%	-2.16%	0.00%	0.00%
Public Safety	3.91%	4.62%	5.61%	0.64%
Health	1.18%	0.91%	0.95%	0.38%
Transportation	20.47%	-10.93%	19.19%	-24.32%
Economic Opportunity and Development	-1.04%	3.33%	3.32%	1.12%
Culture and Recreation	6.31%	-7.49%	0.77%	2.54%
Home and Community Services	9.19%	7.90%	-4.65%	-0.32%
Debt Service	46.42%	-8.32%	1.12%	0.80%
Other Financing Uses	25.99%	5.87%	-0.49%	4.99%
Total Expenditures	8.32%	2.35%	2.64%	-0.11%

Definition of Expenditures

These categories are established by the New York State Comptroller's office and include the following*:

Expenditure Function	What is included under this heading?
General Government Support	Expenses for legislative, judicial, and executive functions, and centralized
	services including finance, clerks, elections, etc.
Education	For counties this will include expenditures for community colleges
Public Safety	Generally, this includes all expenditures for the protection of persons and
	property, such as sheriff and police departments, fire protection, animal
	control, and traffic control
Health	Includes public health programs, mental health and addiction control
	programs, public hospitals, nursing homes, etc.
Transportation	Includes highway expenditures (in towns and counties, these are usually in
	a separate fund) and public transportation
Economic Assistance and Opportunity	Includes social service expenditures (this is where Medicaid – a major
	county expenditure – is shown), job training, industrial development,
	veterans services, etc.
Culture and Recreation	Includes parks, recreation, libraries, historians, etc.
Home and Community Service	Includes zoning and planning, sewage and water, sanitation, power, urban
	renewal, conservation, cemeteries, etc.
Employee Benefits	Includes items such as health insurance, retirement, unemployment
	insurance, etc.
Debt Service	Reflects principal and interest payments on local government debt
Interfund Transfer	Used to show transfer of any money between local government funds

^{*}Source: Office of the New York State Comptroller: Citizens Guide to Local Budgets

Expenses

The following operational expenses represent those areas with significant, recurring increases that will impact the 2020 Operating budget as well as future budgets.

Employee Related Costs

Employee related costs total \$106 million and represent 39.7% of total appropriations. Salaries and Wages total \$63.6 million and employee benefits total \$42.4 million. Employee benefits as a percentage of wages equal 66.7%.

The elevated and rapidly increasing cost of health benefits has made it difficult to be able to adequately compensate our County employees while holding spending to a level that is responsible to the taxpayers of Sullivan County. The County and seven bargaining Unions have completed negotiations for contracts of various lengths in 2018 and 2019, with two of these unions coming back for the 2020 period to negotiate their next contract. Within 2019 all full-time employees make a wage of \$15 or more, ahead of the New York State mandated raise to minimum wage by 2021 more NYC with the rest of the state to follow in the years after.

Sullivan County participates in the New York Health Insurance Plan (NYSHIP). This plan (or a plan that is comparable) is required to be provided to County employees as detailed in the various collective bargaining agreements. NYSHIP administers the program and determines the applicable employer contribution rates. The adopted budget anticipates a 6% increase in contribution rates for active and retired employees for 2020. The 2019 budget anticipated total employer contributions of \$26.5 million. The 2020 adopted budget anticipates contributions of \$26.8 million representing an increase of \$300,000.

Sullivan County employees are participants in the New York State Retirement System. The New York State Comptroller is the sole trustee of the plan. He and his office administer the program and set employer contribution rates as a percentage of payroll, with a goal of ensuring that the plan is fully funded. The plan is heavily invested in the stock and bond markets. As these markets underperform employer contribution rates can increase dramatically. This was evidenced during the last global recession when contribution rates went from the low single digits to over twenty percent. The adopted budget appropriates \$9.04 million for pension contributions. This represents an average contribution rate of 14.3% of payroll.

Sullivan County along with all of the towns and villages in the county are part of a self-insured Worker's Compensation plan. Total plan contributions from all entities for the year are set at \$3.65 million. This represents the same dollar level as 2019. Total plan contributions are set based upon estimated claim expenses and administrative costs. The County's portion of the plan costs is \$1.38 million.

New York State Mandates

New York State mandates various programs that County governments must run. However the State does not fully fund the costs of the programs. Examples of such programs are the Early Intervention program in Public Health, Social Service Programs, and the County Jail. The costs of these mandates equal \$28.9 million. In addition to the requirement that each county maintain these programs, New York State bills its counties for a portion of the state's share of Medicaid. In 2020 that bill equals \$21.68 million. Mandated programs and our share of Medicaid costs represents 76% of the 2020 tax levy.

County of Sullivan Employee Workforce Costs 2015-2020 Adopted Budgets								
Employee Costs	2015	2016	2017	2018	2019	2020	Five Yr Inc	Avg Yrly Inc
All Positions at Adoption	1171	1194	1211	1220	1240	1262		
Salaries and Wages								
Salaries	48,754,371	50,385,600	52,387,074	53,063,436	55,801,127	59,822,219	6,686,532	33.10%
Overtime	1,659,048	1,901,461	2,011,150	2,245,100	2,449,370	2,424,020	907,520	16.86%
Longevity	1,238,260	1,218,750	1,168,990	1,140,905	1,077,575	1,061,306	(165,855)	21.34%
Shift Differential	408,597	384,151	307,265	400,429	299,461	269,141	(113,340)	24.61%
Other Pay	286,155	554,645	487,394	621,383	365,366	303,750	102,956	3.42%
Total Salaries and Wages	52,346,431	54,444,607	56,361,873	57,471,253	59,992,899	63,880,436	7,417,813	31.10%
Employee Benefits Health Insurance								
Active Employees	15,248,503	16,668,529	17,474,045	20,521,976	20,920,467	20,888,276	5,639,773	5.40%
Retired Employees	4,657,203	5,086,088	5,188,272	5,677,759	5,490,760	5,903,085	1,245,882	4.22%
Buyout	93,750	79,500	87,000	51,750	117,000	95,881	2,131	0.44%
Pension	8,545,052	8,830,839	8,939,788	8,782,416	8,982,053	9,043,464	498,412	1.10%
Workers Comp	2,617,131	2,712,055	2,610,138	2,101,685	1,350,023	1,388,082	(1,229,049)	-17.71%
FICA & Medicare	4,018,390	4,205,746	4,318,297	4,439,566	4,650,992	4,929,516	911,126	3.70%
Disability	156,964	133,003	114,853	115,779	111,294	107,635	(49,329)	-9.17%
Unemployment	-	25,000	-	25,000	25,000	-	-	0.00%
Other	2,621	565	-	1,728	44,200	-	(2,621)	0.00%
Total Employee Benefits	35,339,614	37,741,325	38,732,393	41,717,659	41,691,789	42,355,939	7,016,325	3.31%
Total Salaries and Wages	87,686,045	92,185,932	95,094,266	99,188,912	101,684,688	106,236,375	18,550,330	3.49%

Other Non-Positional Increases in Expenditures (*)

Economic Development:

 Municipal Blight program (RUST) – Increased funding to \$300,000 for Municipalities who condemn and demolish buildings. The County will allow them to dispose of the debris at the Monticello Transfer Station without charge

Transportation, Parks, and Sustainable Energy:

- \$10,000 to initialize a trail project at Lake Superior State Park
- \$150,000 to enhance Public Transportation routes that were developed in 2019
- \$10,000 toward the development of an Energy Code Training Program for local municipal officials. This program will provide training for building inspectors and code enforcement officers to enable them to keep pace with technology available for energy efficiencies

Information Technology:

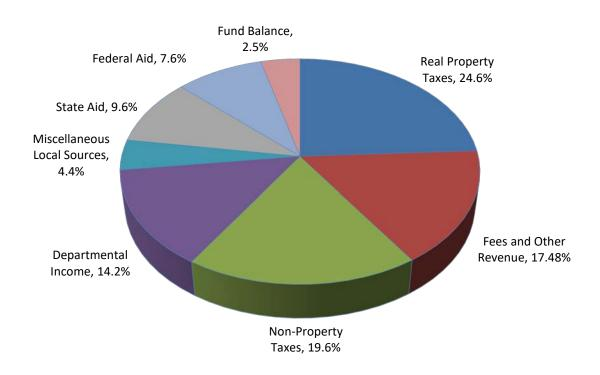
Added \$200,000 to better enable our broadband capabilities

Health and Wellness:

- Included \$25,000 to pilot a Residential Composting Initiative as part of the county's new Organics Waste Plan. This is a voluntary program for residents who may make use of green bins at county transfer stations to drop off their organic waste.
- (*) Does not include Capital Expenditures; these are addressed in the Capital Budget Narrative



Total Revenues by Type 2020 Adopted Budget



	General Fund	County Road Fund	Special Revenue Fund (Refuse and Garbage)	Enterprise Fund (ACC)	Road Machinery Fund	Debt Service Fund	Total All Funds
Revenues							
Real Property Taxes *	65,615,677	-	-	-	-	-	65,615,677
Fees and Other Revenue 1	12,275,392	15,867,858	480,000	249,927	4,467,641	13,342,353	46,683,171
Non-Property Taxes	52,432,000	-	-	-	-	-	52,432,000
Department Income	17,822,953	-	7,475,000	11,861,757	750,000	-	37,909,710
Miscellaneous Local Sources	3,433,884	5,000	4,000,000	4,216,800	2,000	-	11,657,684
State Aid	23,074,198	2,600,000	49,000	-	-	-	25,723,198
Federal Aid	20,410,166	-	-	-	-	-	20,410,166
Fund Balance	1,445,000	55,005	1,135,153	3,370,217	756,724	-	6,762,099
Total Revenues	\$ 196,509,270	\$ 18,527,863	\$ 13,139,153	\$ 19,698,701	\$ 5,976,365	\$ 13,342,353	\$ 267,193,705

^{*} Total Tax Levy less a \$750,000 allowance for uncollectible taxes

¹ Fees and Other Revenue section includes Other Tax Items, Intergovernmental Charges, User of Money and Property, Licenses and Property, Fine and Forfeitures and Sales of Property and Compensation for Loss.

Five Year Trend

Revenues	2016	2017	2018	2019	2020
Real Property Taxes	56,646,957	58,264,118	62,147,972	63,963,292	65,615,677
Fees and Other Revenue	36,694,346	43,079,725	46,405,514	44,106,005	46,683,171
Non-Property Taxes	39,042,000	42,162,000	45,532,000	49,462,000	52,432,000
Department Income	38,665,257	39,228,574	37,415,737	37,571,152	37,909,710
Miscellaneous Local Sources	14,645,257	15,599,632	15,796,346	11,440,770	11,657,684
State Aid	23,897,938	26,296,712	24,321,265	25,766,951	25,723,198
Federal Aid	18,840,120	18,038,322	20,022,254	23,905,246	20,410,166
Fund Balance	6,637,708	11,963,995	8,966,043	11,282,314	6,762,099
Total Revenues	235,069,583	254,633,078	260,607,131	267,497,730	267,193,705

Revenues	2017	2018	2019	2020
Real Property Taxes	2.85%	6.67%	2.92%	2.58%
Fees and Other Revenue	17.40%	7.72%	-4.96%	5.84%
Non-Property Taxes	7.99%	7.99%	8.63%	6.00%
Department Income	1.46%	-4.62%	0.42%	0.90%
Miscellaneous Local Sources	6.52%	1.26%	-27.57%	1.90%
State Aid	10.04%	-7.51%	5.94%	-0.17%
Federal Aid	-4.26%	11.00%	19.39%	-14.62%
Fund Balance	80.24%	-25.06%	25.83%	-40.06%
Total Revenues	8.32%	2.35%	2.64%	-0.11%

Definition of Revenues

These categories are established by the New York State Comptroller's office and include the following*:

Revenue Category	What is included under this heading?
Real Property Taxes	Includes revenue from property tax assessments, payments in lieu of taxes, and other property tax items. It is the main source of locally raised revenue for most local governments.
Fees and Other Revenue	Monies collected for the use of money and property, licenses and permits, fines and forfeitures and the sale of property and compensation for loss.
Non-Property Taxes	Includes sales taxes, utility taxes, and any other locally imposed tax. Sales taxes provide a major source of revenue for counties, cities, and some other local governments.
Department Income	Includes fees paid for local services, tolls, fines, etc.
Miscellaneous Local Sources	Charges paid by other governments for services provided.
State Aid	Includes all aid provided to local governments from the State. State aid makes up a substantial portion of the revenues of some local governments, in many cases paying for some part of State-mandated programs.
Federal Aid	Includes all aid provided to local governments from the federal government.
Fund Balance	Includes any revenue transferred from other funds of the local government, and any proceeds from borrowing.

^{*}Source: Office of the New York State Comptroller: Citizens Guide to Local Budgets

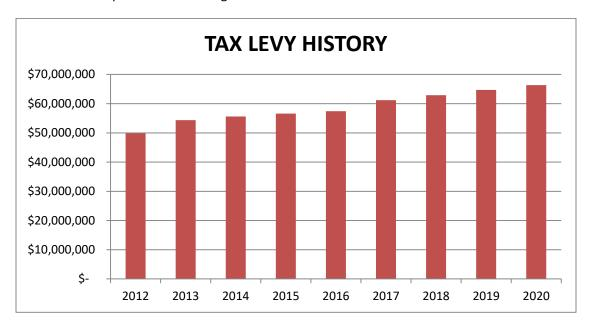
Revenue

Property Tax

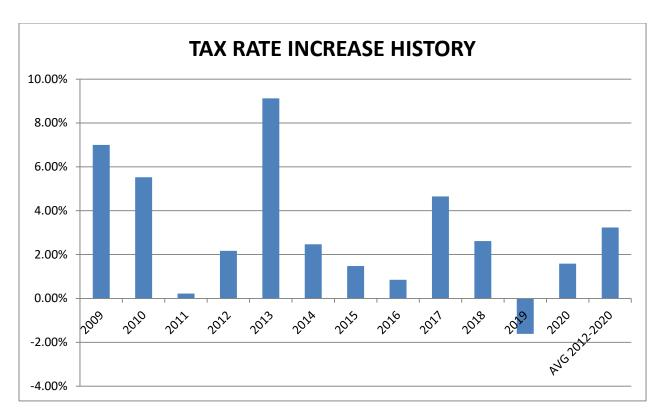
Property Taxes are the largest source of revenue for the County and the only primary revenue that we have direct control over.

The property tax levy for 2020 is \$66,365,677 and the tax rate per thousand is 12.02. This represents a tax rate increase of 1.59%. For every \$100,000 worth of assessment the annual increase in taxes would be approximately \$19.00 per year.

The tax levies for the period 2012 through 2020 are listed below.



The tax rate increases for the period 2012 through 2020 are listed below.



New York State Tax Cap - Tax Levy/Tax Rate

On June 24, 2011 the New York State Property Tax Cap program was enacted and became effective for the 2012 Sullivan County Budget. In 2016 the law was extended by New York State for another five year period. The law requires that municipalities raise taxes no more than 2 percent or the rate of inflation, whichever is less. The County cannot legally adopt a budget that has a tax levy above the tax cap threshold unless a two thirds majority of the Legislature has enacted a local law for such a purpose. The Legislature adopted a tax cap override for the 2017 budget due to the construction of a new county jail. There are other factors that can result in an actual levy growth higher than 2 percent or inflation. Examples could be an increase in the quantity change factor for the county or a change in Payment in Lieu of Taxes. The allowable tax levy growth for Sullivan County equates to 2.5% for 2020. Increasing the tax levy up to the tax cap would increase the levy by \$1.65 million. The Adopted Budget includes a growth in the levy of from \$64.7 to \$66.3 million. For every \$100,000 worth of assessment the annual decrease in taxes would be approximately \$19.00 per year.

Sales Tax

Sales tax is the County's second largest revenue source behind property taxes. Taxable sales in Sullivan County are charged an 8% sales tax rate. New York State and the County each retain 4%. The only exception to this is the State does not charge their portion of sales tax on clothing and footwear with a cost of under \$110. All Counties in New York State are authorized to charge a 3% sales tax. Every two years Sullivan County must request special State legislation to be able to continue to charge an

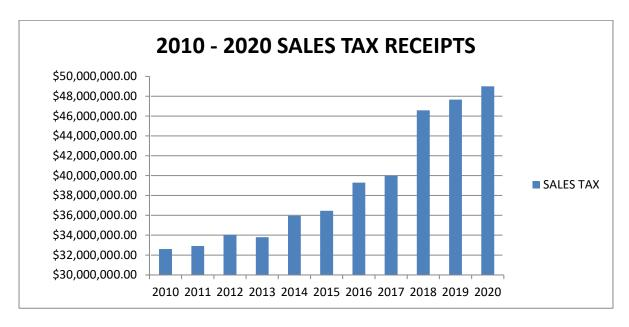
additional 1%. The rate for Sullivan County increased from 3% to 3.5% on June 1, 2003. The rate increased again on June 1, 2007 from 3.5% to 4%.

The County collected \$37.1 million in sales tax in 2019 so far. Through the first payment for the month of November the County has seen a 2.32% increase in collections as compared to 2018. At this percentage increase, the County would collect approximately \$47.7 million in 2019. This is just an estimate and by no means represents actual collections.

Sales tax receipts will reflect what is happening in the local economy as well as the national economy. Collections plummeted during the recent recession, dropping from a high of \$36.4 million to a low of \$32.6 million in 2010. With economic activity accelerating in the County, sales tax has steadily been increasing.

The 2020 Adopted Budget anticipates \$49 million in sales tax. This is an increase of \$2.35 million over the 2019 Adopted budget and represents an increase of 2.8% over the anticipated 2019 collections. Final 2019 figures will not be known until March of 2020 as we get final data from the State on 2019 taxable sales. The anticipated growth in sales tax is due the economic development projects that have opened in 2019 and 2020.

Historic sales tax collections are graphed below for the period that the County has had a 4% rate. 2010 through 2018 represent actual receipts. 2019 reflects collections of \$47 million based upon the percentage increase we have seen through the first payment in October.



The 2020 budget is anticipating collecting \$49 million.

It is likely that the County will see an increase in sales tax growth next year and in the future due to the economic prospects on the horizon. However, it is fiscally prudent to budget this revenue item relatively conservatively as it is sensitive to what is happening in the national and regional economy.

National Economic Indicators

- GDP
- Inflation
- Consumer Spending
- Consumer Debt load

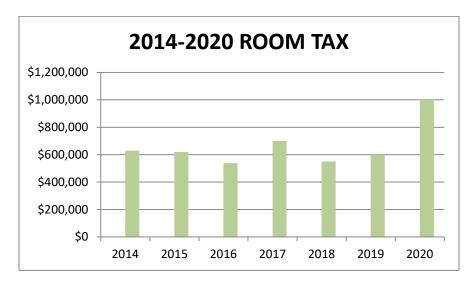
Sullivan County Economic Indicators

- Unemployment Rate
- Job Growth

Room Tax

New York State Law allows the County to charge a 5% room and occupancy tax rate. This revenue stream is relatively stable and does not fluctuate significantly, at least historically. With more lodging facilities scheduled to open in the near future, it is certain this revenue stream will see a significant increase.

At least 85% of the money must be used to promote tourism related activities within the County. The 2020 Budget anticipates \$1,800,000. The following graph depicts 2011 through 2018 actual receipts and 2019 and 2020 budget figures.

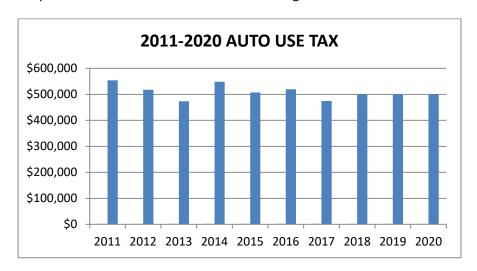


Auto Use Tax

New York State Tax Law section 1201 (e) allows Counties to impose a vehicle use tax on individuals and businesses when registering a vehicle with the New York State Department of Motor Vehicles. In accordance with Tax Law section 1201 (e) Sullivan County imposes a fee of \$5 per year for vehicles weighing 3,500 lbs. and under and \$10 per year for vehicles over 3,500 lbs. In fiscal year 2016 Sullivan County received \$512,916 through this revenue source. The 2020 budget conservatively anticipates

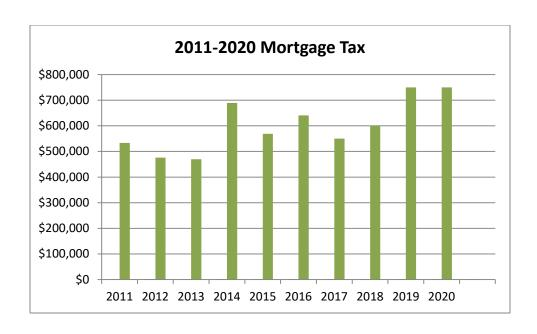
\$500,000. The following graph depicts 2011 through 2018 actual receipts and 2019 and 2020 budget figures.

Currently, several Counties have been authorized by New York State to set their vehicle use tax at a rate higher than what is authorized in law. These three counties charge \$15 for vehicles weighing 3,500 lbs. and under and \$30 per year for vehicles over 3,500 lbs. If Sullivan were authorized to increase our fee to \$15 and \$30 we would receive over \$1,500,000 giving us an additional \$1,000,000 in revenue to be able to fund the repair and maintenance of our road and bridge infrastructure.



Mortgage Tax

Sullivan County imposes a mortgage tax on mortgages issued for property located within Sullivan County. The tax rate is 1 percent of original principle. Principle that is refinanced is not taxed a second time. Similar to sales tax, mortgage tax is economically sensitive. In 2008 the County collected over \$1.1 million in mortgage tax. Since then, the County has experienced a dramatic reduction in mortgage tax collections. The collections have stabilized and growth is anticipated as the economy improves. The 2020 Budget takes a conservative approach and anticipates \$750,000. The following graph depicts 2011 through 2018 actual receipts and 2019 and 2020 budget figures.



State Aid & Federal Aid

State Aid and Federal Aid are generally received by the County as reimbursement for providing services, most notably in the Division of Health and Family Services. Typically, the County receives this based upon units of service. The State and Federal government will reimburse the County for a percentage of what it costs to provide a specific service. The level of aid will go up and down in proportion to the amount of services being provided. These revenues are continuously monitored and adjustments are made when funding methodologies change.

Departmental Income

Various County departments collect fees for providing services. Fees range from tipping fees at the landfill, to pavilion rental fees at various County parks. These fees are analyzed yearly to determine if they are competitive and appropriate for the service being provided. All fees in the 2020 Adopted Budget are being held constant as compared to 2019.

The other large portion of departmental income is revenues related to services provided in the health related programs. The County provides various health and mental health related services. The County charges fees for utilizing those services either to the individual or to an insurance carrier.

Fund Balance

Fund balance can be considered a source of funds to mitigate unforeseen cost increases or revenue shortfalls. Fund balance is useful in times of emergency or an economic downturn. It is generally recommended that between 5 and 15 percent of fund balance should be maintained as a percentage of appropriations.

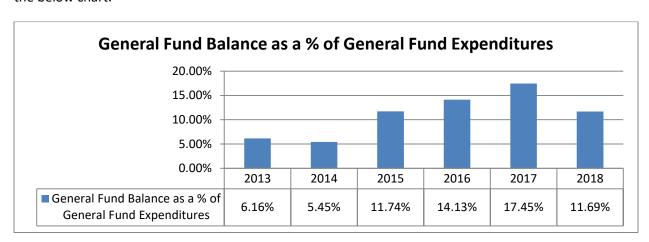
FUND BALANCE DEFINITIONS:

GASB has replaced the earlier reserved and unreserved fund balance classifications with the following:

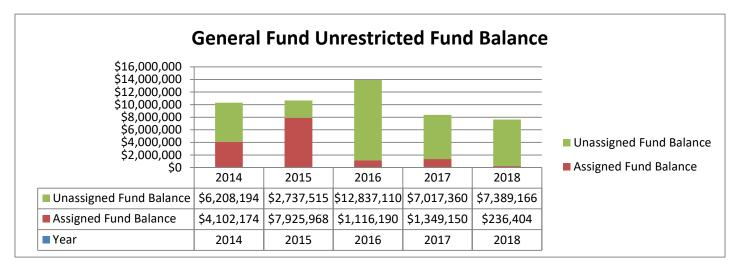
- A. **FUND BALANCE**: Consists of the measurement of available resources and represents the difference between total assets and total liabilities.
- B. **NONSPENDABLE:** Consists of assets that are inherently non-spendable in the current period either because of their form or because they must be maintained intact, including prepaid items, inventories, long-term portions of loans receivable, financial assets held for resale, and principle of endowments.
- C. <u>RESTRICTED</u>: Consists of amounts that are subject to externally enforceable legal purpose restrictions imposed by creditors, or laws and regulations of other governments; or through constitutional provisions or enabling legislation.
- D. <u>COMMITTED</u>: Consists of amounts that are subject to a purpose constraint imposed by a formal action of the government's highest level of decision-making authority before the end of the fiscal year, and the same level of formal action is required to remove the constraint.
- E. <u>ASSIGNED</u>: Consists of amounts that are subject to a purpose constraint that represents an intended use established by the government's highest decision-making authority, or by their designated body or official. The purpose of the assignment must be narrower than the purpose of the general fund, and in funds other than the general fund assigned fund balance represents the residual amount of fund balance.
- F. <u>UNASSIGNED</u>: Represents the residual classification for the government's general fund, and could report a surplus or a deficit. In funds other than the general fund, the unassigned classification should be used only to report a deficit balance resulting from overspending for the specific purposes for which amounts had been restricted, committed or assigned.

Fund Balance was \$30.73 million. Of that amount \$10.97 million is classified as Assigned, and \$14.9 million is classified as Unassigned. Total General Fund Expenditures in 2018 were \$156 million, resulting in 19.7% General Fund, Fund Balance as a percent of General the 2018 audited financial statements detail that the county's total General Fund Assigned/Unassigned Fund Expenditures.

The five year history of General Fund Balance as a percent of General Fund Expenditures is detailed in the below chart.



Unrestricted Fund Balance is made up of Assigned and Unassigned Fund Balance. The five year history of both is detailed in the chart below.



During the recession it was necessary to appropriate fund balance to avoid drastic cuts in services and to avoid large tax increases. The 2020 budget appropriates \$1 million unassigned fund balance in the General Fund. A portion of this is allocated to offset special projects. There are also appropriations of assigned fund balances for road surface treating, and landfill closure projects in the general fund. These are one time appropriations for a specific purpose and not used to offset general operating expenses. There is also an appropriation from the Debt Reserve in the General Fund to be utilized for making debt service payments. The Solid Waste Fund is appropriating fund balance to help support operations. The necessity to use fund balance in this fund will greatly diminish and not be needed as long term debt expires and is not replaced. It is anticipated that the Solid Waste Access fee will dramatically be reduced. The County Road Fund and Road Machinery Fund are appropriated fund balance to support their operations.

2020 Adopted Budget for Sullivan County

Summary of Budget - All Funds

Total Appropriations - Excluding Interfund Items	233,270,953
Less: Estimated Revenues - Excluding Interfund Items	160,893,177
Appropriated Fund Balance - Landfill Closure Appropriated Fund Balance-Road Machinery Fund Appropriated Fund Balance-County Road Appropriated Fund Balance-Adult Care Center Appropriated Fund Balance-Refuse and Garbage Appropriated Fund Balance-Casino Resort Mitigation Appropriated Fund Balance - Unassigned	445,000 51,764 55,005 3,370,217 1,135,153 704,960 1,000,000
	167,655,276
Real Property Tax Levy For Current Budget	65,615,677
Add: Allowance for Uncollectible Taxes*	750,000
Total Tax Levy	66,365,677
Medicaid Welfare Mandates Other State Mandates County Levy	21,688,864 10,047,010 18,814,109 15,815,694

^{*}Tax Levy Delineation is required by Local Law #3 of 2011

^{*}Chapter 350, Laws of 1978, effective 10/1/1978, requires counties to provide a reserve for taxes at least equal

2020 Adopted Budget for Sullivan County

Summary of Budget - By Fund

	Total	General Fund	County Road Fund	Road Machinery Fund	Enterprise Fund Adult Care Center	Refuse & Garbage Fund	Debt Service Fund
Appropriations - Excluding Interfund Items	233,270,953	169,177,615	14,720,902	5,283,096	19,698,701	11,048,286	13,342,353
Interfund Appropriations	33,922,752	27,331,655	3,806,961	693,269		2,090,867	
Total Appropriations	267,193,705	196,509,270	18,527,863	5,976,365	19,698,701	13,139,153	13,342,353
Less: Estimated Revenues, other than Real Estate Taxes and excluding Interfund Items	160,893,177	129,448,593	2,805,100	752,000	16,328,484	11,559,000	
Interfund Revenue, etc. Appropriated Fund Balance - Landfill Closure	33,922,752 445,000	445,000	15,667,758	4,467,641		445,000	13,342,353
Appropriated Fund Balance - Road Machinery Appropriated Fund Balance - County Road	51,764 55,005		55,005	51,764			
Appropriated Fund Balance - Adult Care Center Appropriated Fund Balance - Refuse & Garbage	3,370,217 1,135,153		,		3,370,217	1 125 152	
Appropriated Fund Balance - Refuse & Garbage Appropriated Fund Balance - Casino Resort Mitigation Appropriated Fund Balance - Unassigned	704,960 1,000,000	1,000,000		704,960		1,135,153	
Total Revenues, etc.	201,578,028	130,893,593	18,527,863	5,976,365	19,698,701	13,139,153	13,342,353
Appropriations to be raised by Real Property Tax	65,615,677	65,615,677					
Allowance for Uncollectible Taxes	750,000	750,000					
Total Tax Levy	66,365,677	66,365,677					
Medicaid Welfare Mandates Other State Mandates County Levy	21,688,864 10,047,010 18,814,109 15,815,694						

2020 Adopted Budget for Sullivan County

2020 TAX CAP CALCULATION		
2019 Tax Levy		\$66,126,530.95
Tax Base Growth Factor*	х	1.0067
	=	\$66,569,578.71
Estimated PILOTS in 2019	+	\$1,527,671.00
	=	\$68,097,249.71
Allowable Levy Growth (1.02%)**	x	1.02
	=	\$69,459,194.70
Estimated PILOTS in 2020	-	\$1,728,053.00
Available Carryover	+	\$84,541.00
Maximum Tax Levy to remain within the cap	=	\$67,815,682.70
Allowable Increase in Tax Levy within the Tax Cap before chargebacks		\$1,689,151.75
Chargeback - 2020 Town Portion of Worker's Comp Costs	_	\$1,223,641.00
Chargebacks - Other (Estimated)	-	\$137,328.00
2020 Total Tax Levy Cap after chargebacks	=	\$66,454,713.70
2019 Total Tax Levy after chargebacks	-	\$64,713,292.00
Allowable Increase in Tax Levy within the Tax Cap after chargebacks		\$1,741,421.70
2020 Adopted Tax Levy		\$66,365,677.00
* Provided by NYS Taxation & Finance		
** Provided by NYS Comptroller's Office		

Summary of Financial Sources and Uses 2020 Adopted Budget

			Special Revenue Fund				
	General Fund	County Road Fund	(Refuse and Garbage)	Enterprise Fund (ACC)	Road Machinery Fund	Debt Service Fund	Total All Funds
Revenues							
Real Property Taxes (*)	65,615,67	7 -	-	-	-	-	65,615,677
Other Tax Items	8,015,24	3					8,015,243
Non-Property Taxes	52,432,00	-	-	-	-	-	52,432,000
Departmental Income	17,822,95	-	7,475,000	11,861,757	750,000	-	37,909,710
Intergovernmental Charges	645,33	9 195,000					840,339
Use of Money and Property	244,94	0		2,500			247,440
Licenses and Permits	2,702,10	5,000					2,707,100
Fines and Forfeitures	211,10	0					211,100
Sales of Property and Compensation for Loss	456,67	100	35,000				491,770
Miscellaneous Local Sources	3,433,88	5,000	4,000,000	4,216,800	2,000	=	11,657,684
Interfund Revenue	-	-	-	247,427	-	-	247,427
State Aid	23,074,19	2,600,000	49,000	-	-	-	25,723,198
Federal Aid	20,410,16		-	-	-	-	20,410,166
Transfers	-	15,667,758	445,000	-	4,467,641	13,342,353	33,922,752
Fund Balance	1,445,00	55,005	1,135,153	3,370,217	756,724	-	6,762,099
Total Revenues	\$ 196,509,27	0 \$ 18,527,863	\$ 13,139,153	\$ 19,698,701	\$ 5,976,365	\$ 13,342,353	\$ 267,193,705
Expenditures - By Function							
General Government Support	35,236,13	-	-	-	-	-	35,236,135
Education	5,675,00	-	-	-	-	-	5,675,000
Public Safety	29,721,37	925,943	-	-	-	-	30,647,315
Health	24,903,07	-	-	19,698,701	-	-	44,601,776
Transportation	2,520,02	12,865,682	-	-	5,098,940	-	20,484,648
Economic Opportunity and Development	64,733,00	-	-	-	-	-	64,733,002
Culture and Recreation	3,860,54	7 -	-	-	-	-	3,860,547
Home and Community Services	2,458,59	9	13,139,153	-	-	-	15,597,752
Debt Service	69,85	9 929,277	-	-	184,156	13,342,353	14,525,645
Other Financining Uses	27,331,65	3,806,961	-	-	693,269	-	31,831,885
Total Expenditures	\$ 196,509,27	18,527,863	\$ 13,139,153	\$ 19,698,701	\$ 5,976,365	\$ 13,342,353	\$ 267,193,705
<u> </u>	_	•	1	1	1	1	
Expenditures - By Category							
Personal Services	49,009,24		1,166,752	8,233,855	1,167,208	=	63,880,436
Fixed Equipment	994,10		470,000	9,837	793,000	-	2,266,937
Contracted Services	87,636,25		8,586,026	6,056,850	2,182,920	-	110,241,996
Employee Benefits	31,468,15	3,708,306	825,508	5,398,159	955,812	-	42,355,939
Debt Service	-	-	-	-	-	-	
Principal	-	800,000	-	-	167,500	8,810,000	9,777,500
Interest	69,85		-	-	16,656	4,532,353	4,748,145
Transfers	27,331,65		2,090,867	-	693,269	-	33,922,752
Total Expenditures	\$ 196,509,27	18,527,863	\$ 13,139,153	\$ 19,698,701	\$ 5,976,365	\$ 13,342,353	\$ 267,193,705
E 101		_	1	T	T	1	1
Fund Balance	20 720 00	272 710	2 000 007	(10.703)	900.303		
2019 Beginning Balance	30,729,90	·	3,909,007	(10,782)	806,262	_	
Appropriated Fund Balance	1,445,00	·	1,135,153	3,370,217	51,764	-	
2019 Surplus/(Deficit)	3,500,00		900,000	453,805	150,000	-	
Change in Balance	2,055,00	60,995	(235,153)	(2,916,412)	98,236	-	

^(*) Total Tax Levy less a \$750,000 allowance for uncollectible taxes

Summary of Financial Resources and Uses 2018 - 2020

*in thousands of dollars

							Special Rev	enue Fund (Refuse and												
	G	eneral Fund		Cou	unty Road Fu	ınd		Garbage)		Ente	rprise Fund	(ACC)	Road	Machinery	y Fund	De	ebt Service F	und	Ī	Total All Fund	ds
		2019	2020		2019	2020		2019	2020		2019	2020		2019	2020		2019	2020		2019	2020
		Amended	Adopted	2018	Amended	Adopted	2018	Amended	Adopted	2018	Amended	Adopted	2018	Amended	Adopted	2018	Amended	Adopted	2018	Amended	Adopted
	2018 Actual	Budget	Budget	Actual	Budget	Budget	Actual	Budget	Budget	Actual	Budget	Budget	Actual	Budget	Budget	Actual	Budget	Budget	Actual	Budget	Budget
Revenues																					
Real Property Taxes (*)	62,523	63,963	65,616				-	-	-	-	-	-	-	-	-	-	-	-	62,523	63,963	65,616
Other Tax Items	7,706	6,837	8,015																7,706	6,837	8,015
Non-Property Taxes	49,628	49,791	52,432																49,628	49,791	52,432
Departmental Income	15,937	19,049	17,823				6,900	6,797	7,475	10,542	11,323	11,861	719	900	750				34,098	38,069	37,909
Intergovernmental Charges	406	626	645	843	605	195													1,249	1,231	840
Use of Money and Property	442	181	245	-			2			2	3	3				41			487	184	248
Licenses and Property	1,387	2,052	2,702	5	5	5													1,392	2,057	2,707
Fines and Forfeitures	450	166	211		-														450	166	211
Sales of Property and Compenstation for Loss	25	318	456		-		248	115	35				215						488	433	491
Miscellaneous Local Sources	4,478	3,351	3,434	33	30	5	5,870	3,843	4,000	3,354	4,217	4,217	10	2	2				13,745	11,443	11,658
Interfund Revenue										225	225	248							225	225	248
State Aid	20,357	21,813	23,074	2,830	4,528	2,600	17	49	49										23,204	26,390	25,723
Federal Aid	16,477	19,814	20,410	220	4,557											144			16,841	24,371	
Miscellaneous																			-	-	
Transfers	533	-		14,749	14,218	15,668	1,686	1,027	445	20	-		3,432	3,728	4,468	14,342	14,237	13,342	34,762	33,210	33,923
Other Financing Sources				, -	, -	-,	,	,-					-, -	-,	,	,-	, -	-,-	-	-	-
Fund Balance	2,268	4,831	1.446	901	1,183	54	(1,800)	1,791	1,135	5,157	3,522	3,370	681	2.470	757				7.207	13,797	6,762
Total Revenues	\$ 182,617		\$196,509			\$ 18,527			\$ 13,139	\$ 19,300		\$ 19,699		\$ 7,100		\$14,527	\$ 14,237	\$ 13,342	\$ 254,005		
	•															•					
Expenditures - By Function																					
General Government Support	30,785	32,705	35,236																30,785	32,705	35,236
Education	5,695	5,675	5,675																5,695	5,675	5,675
Public Safety	27,617	29,913	29,721	842	876	926													28,459	30,789	30,647
Health	24,355	25,299	24,903							19,300	19,290	19,699							43,655	44,589	44,602
Transportation	1,690	2,418	2,520	15,287	20,505	12,865							4,095	6,111	5,099				21,072	29,034	20,484
Econ. Opportunity and Development	60,942	64,806	64,733																60,942	64,806	64,733
Culture and Recreation	3,301	3,767	3,860																3,301	3,767	3,860
Home and Community Services	1,904	2,453	2,459				12,923	13,622	13,139										14,827	16,075	
Debt Service	-	-	70		32	929				-			-	141	184	14,486	14,237	13,342	14,486	14,410	14,525
Other Financing Uses	26,328	25,756	27,332	3,452	3,713	3,807							962	848	694	41			30,783	30,317	31,833
Total Expenditures	\$ 182,617	\$ 192,792	\$196,509	\$ 19,581	\$ 25,126	\$ 18,527	\$ 12,923	\$ 13,622	\$ 13,139	\$ 19,300	\$ 19,290	\$ 19,699	\$ 5,057	\$ 7,100	\$ 5,977	\$14,527	\$ 14,237	\$ 13,342	\$ 254,005	\$ 272,167	\$ 267,193
Expenditures - By Category																					
Personal Services	41,970	46,031	49,009	4,220	4,448	4,303	1,013	1,084	1,167	7,063	7,465	8,234	1,028	1,140	1,167				55,294	60,168	63,880
Fixed Equipment	2,180	1,564	994				51	1,227	470	454	-	10	107	2,039	793				2,792	4,830	2,267
Contracted Services	83,771	88,475	87,636	8,323	13,309	5,780	7,156	7,693	8,586	6,591	6,339	6,057	2,036	2,041	2,183	10	-		107,887	117,857	110,242
Employee Benefits	28,269	30,965	31,468	3,586	3,624	3,708	725	726	825	5,192	5,486	5,398	925	890	956				38,697	41,691	42,355
Debt Service																			-	-	-
Principal	-	-	-	-		800	-			-			-	134	168	9,620	9,520	8,810	9,620	9,654	9,778
Interest	-	-	70	-	32	129	-			-			-	7	17	4,856	4,717	4,532	4,856	4,756	
Transfers	26,427	25,757	27,332	3,452	3,713	3,807	3,978	2,892	2,091				961	849	693	41		,	34,859	33,211	33,923

Total Expenditures \$
(*) \$750,000 allowance for uncollectible taxes additiona

Sullivan County Multiyear Budget

2020-2025

	2020 Adopted Budget	2021	2022	2023	2024	2025
Revenues						
Real Property Taxes (*)	65,615,677	66,927,991	68,266,551	69,631,882	71,024,520	72,445,010
Other Tax Items	8,015,243	8,015,243	8,015,243	8,015,243	8,015,243	8,015,243
Non-Property Taxes	52,432,000	53,873,880	55,355,412	56,877,686	58,441,822	60,048,972
Departmental Income	17,822,953	17,822,953	17,822,953	17,822,953	17,822,953	17,822,953
Intergovernmental Charges	645,339	645,339	645,339	645,339	645,339	645,339
Use of Money and Property	244,940	244,940	244,940	244,940	244,940	244,940
Licenses and Permits	2,702,100	2,702,100	2,702,100	2,702,100	2,702,100	2,702,100
Fines and Forfeitures	211,100	211,100	211,100	211,100	211,100	211,100
Sales of Property and Compensation for Loss	456,670	456,670	456,670	456,670	456,670	456,670
Miscellaneous Local Sources	3,433,884	3,433,884	3,433,884	3,433,884	3,433,884	3,433,884
Interfund Revenue						
State Aid	23,074,198	23,074,198	23,074,198	23,074,198	23,074,198	23,074,198
Federal Aid	20,410,166	20,410,166	20,410,166	20,410,166	20,410,166	20,410,166
Miscellaneous						
Transfers						
Other Financing Sources						
Fund Balance	1,445,000					
Total Revenues	\$ 196,509,270	\$ 197,818,464	\$ 200,638,556	\$ 203,526,161	\$ 206,482,935	\$ 209,510,575
Expenditures - By Category						
Personal Services	49,009,247	49,989,432	50,989,221	52,009,005	53,049,185	54,110,169
Fixed Equipment	994,100	994,100	994,100	994,100	994,100	994,100
Contracted Services	87,636,255	88,950,799	90,285,061	91,639,337	93,013,927	94,409,136
Employee Benefits	31,468,154	33,041,562	34,693,640	36,428,322	38,249,738	40,162,225
Debt Service						
Principal						
Interest	69,859					
Transfers	27,331,655	28,397,590	29,505,096	30,655,795	31,851,371	33,093,574
Total Expenditures	\$ 196,509,270	\$ 201,373,483	\$ 206,467,118	\$ 211,726,559	\$ 217,158,321	\$ 222,769,204
Debt Schedule Additions/(Subtractions)						
Changes in Debt Payments - Existing Schedule	-	(83,769)	(71,728)	(119,469)	(88,981)	(2,576,004)
2020 Borrowing	-	141,907	506,253	506,253	506,253	506,253
2021 Borrowing	-		•	•	•	
2022 Borrowing	-	_	-	-	_	-
2023 Borrowing	-	_	_	-	_	-
2024 Borrowing	-	_	-	-	_	-
Total New Debt - Adopted Capital Budget	-	141,907	506,253	506,253	506,253	506,253
Total Net New Debt Payment	\$ -	\$ 58,138	\$ 434,525	\$ 386,784	\$ 417,272	\$ (2,069,751)
(*) \$750,000 allowance for uncollectible taxes addi	l. '	,	,,,==	,	. ,	. ()/

^{(*) \$750,000} allowance for uncollectible taxes additional

Assumptions Used For Multiyear Budget

Revenues

- Real Property Tax: 2% Annual Growth
- Other Property Tax Items: 0% Growth
- Non-Property Tax Items: 2021 through 2025 2.75% Annual Growth
- Departmental Income: 0% based upon historic trend
- Intergovernmental Charges: 0% based upon historic trend
- Use of Money and Property: 0% based upon historic trend
- Licenses and Permits: 0% based upon historic trend
- Fines and Forfeitures: 0% based upon historic trend
- Sale of Property and Comp. for Loss: 0% based upon historic trend
- Misc. Local Sources: 0% based upon historic trend
- State and Federal Aid: 0%
- Casino Resort Mitigation Payment: 2019 \$2 million; 2020 through 2024 \$2.5 million based upon New York State Department of Budget estimates
- Fund Balance

Expenses:

- Personal Services: 2% growth
- Fixed Equipment: 0%
- Contracted Services: 1.5% growth based upon historic average
- Employee Benefits: 5% growth based upon historic average
- Debt Service (BANs): Payments based upon proposed capital plan.
- Transfers: 3.9 % growth based upon historic average
- Debt Schedule: Payments based upon proposed capital plan

2020 ADOPTED BUDGET FOR SULLIVAN COUNTY

CONTRACTING AGENCIES BUDGET ALLOCATIONS

		2017	2018	2019	2020
AGENCY	Account Number	ADOPTED	ADOPTED	ADOPTED	ADOPTED
Partnership for Economic Development	A-6989-40-4009	\$75,000	\$125,000	\$125,000	\$125,000
Soil and Water Conservation District	A-8745-40-4040	\$220,000	\$220,000	\$230,000	\$240,000
Sullivan County Conflict Legal Aid	A-1170-40-4008	\$350,000	\$350,000	\$350,000	\$350,000
Cornell Cooperative Extension	A-8989-99-40-4035	\$415,000	\$460,000	\$540,000	\$540,000
Sullivan County Legal Aid Panel Inc	A-1170-40-4008	\$741,657	\$741,657	\$1,032,757	\$1,980,896
Sullivan County Visitors Association	A-6410-40-4011	\$575,000	\$745,000	\$1,135,000	\$1,595,000
Sullivan County Community College - Contribution	A-2495-46-4605	\$4,300,000	\$4,300,000	\$4,300,000	\$4,300,000
TOTAL		\$6,676,657	\$6,941,657	\$7,712,757	\$9,130,896

Legislative Discretionary Funding

GRAND TOTAL

	2017	2018	2019	2020
AGENCY	ADOPTED	ADOPTED	ADOPTED	ADOPTED
Boys and Girls Club ¹	\$98,043	\$98,043	\$8,000	\$8,000
C.A.T.S.	\$15,000	\$15,000	\$0	\$0
CACHE	\$18,360	\$0	\$0	\$0
Catholic Charities of Orange, Sullivan and Ulster	\$0	\$0	\$0	\$9,500
Delaware Highlands Conservancy(The Eagle Institute)	\$7,000	\$7,000	\$7,000	\$7,000
Delaware Valley Arts Alliance	\$36,500	\$36,500	\$36,500	\$36,500
Dream Tank	\$33,048	\$33,048	\$33,048	\$33,048
Head Start	\$60,000	\$60,000	\$60,000	\$70,000
Hospice of Orange and Sullivan Counties	\$20,000	\$20,000	\$20,000	\$20,000
Library Alliance	\$9,551	\$0	\$0	\$0
Literacy Volunteers	\$5,000	\$5,000	\$5,000	\$5,000
National Alliance on Mental Illness	\$0	\$0	\$37,000	\$0
Nesin Cultural Arts, Inc.	\$0	\$0	\$0	\$10,000
Nonprofit Leadership Summit	\$6,500	\$6,500	\$0	\$0
Pattern for Progress	\$0	\$14,041	\$0	\$0
Sullivan County Public Library Alliance	\$0	\$0	\$0	\$5,000
Sullivan County Sportsmen's Federation	\$20,000	\$20,000	\$20,000	\$20,000
Ulster County Community Action Community	\$0	\$0	\$0	\$25,000
United Way of Sullivan County	\$0	\$20,000	\$20,000	\$20,000
Upper Delaware Scenic Byway	\$20,000	\$20,000	\$20,000	\$25,000
Wurtsboro Arts Alliance	\$0	\$0	\$0	\$5,000
YMCA of Middletown NY INC	\$16,500	\$15,300	\$0	\$0
TOTAL	\$365,502	\$370,432	\$266,548	\$ 299,048

\$7,042,159 \$7,312,089 \$7,979,305 \$9,429,944

NYS - Real Property System County of Sullivan

Assessor's Report - 2019 - Current Year File S495 Exemption Impact Report County Summary

RPS221/V04/L001 Date/Time - 10/9/2019 09:47:41

Total Assessed Value 7,152,355,387

Equalized Total Assessed Value 10,489,827,368

Exemption Code	Exemption Name	Statutory Authority	Number of Exemptions	Total Equalized Value of Exemptions	Percent of Value Exempted
10100	SPEC DIST USED FOR PURPOSE ESTAB	RPTL 410	89	21,939,063	0.21
10110	O/S SPEC DIST - SEWER OR WATER	RPTL 410-a	œ	459,986	0.00
12100	NYS - GENERALLY	RPTL 404(1)	105	291,044,502	2.77
12350	PUBLIC AUTHORITY - STATE	RPTL 412	7	177,952	0.00
13100	CO - GENERALLY	RPTL 406(1)	86	150,692,117	1.44
13101	CO - GENERALLY	RPTL 406(1)	15	102,056	0.00
13240	CO O/S LIMITS - SEWER OR WATER	RPTL 406(3)	~	151,512	0.00
13350	CITY - GENERALLY	RPTL 406(1)	2	5,922,797	0.08
13500	TOWN - GENERALLY	RPTL 406(1)	356	98,935,570	0.94
13510	TOWN - CEMETERY LAND	RPTL 446	တ	150,764	0.00
13570	TOWN O/S LIMITS - SPECIFIED USES	RPTL 406(2)	9	17,870	0.00
13650	VG - GENERALLY	RPTL 406(1)	87	13,975,563	0.13
13730	VG O/S LIMITS - SPECIFIED USES	RPTL 406(2)	က	227,791	0.00
13740	VG O/S LIMITS - SEWER OR WATER	RPTL 406(3)	25	7,929,255	0.08
13741	VG O/S LIMITS - SEWER OR WATER	RPTL 406(3)	2	419,628	0.00
13742	VG O/S LIMITS - SEWER OR WATER	RPTL 406(3)	2	2,282,519	0.02
13800	SCHOOL DISTRICT	RPTL 408	35	168,622,191	1.61
13850	BOCES	RPTL 408		6,067,106	90:0
13870	SPEC DIST USED FOR PURPOSE ESTAB	RPTL 410	29	21,123,680	0.20
13890	PUBLIC AUTHORITY - LOCAL	RPTL 412	2	3,055,116	0.03
14100	USA - GENERALLY	RPTL 400(1)	თ	7,284,994	0.07
14110	USA - SPECIFIED USES	STATE L 54	∞	2,344,116	0.02
18020	MUNICIPAL INDUSTRIAL DEV AGENCY	RPTL 412-a	201	622,448,054	5.93
18060	URBAN REN: OWNER-MUN U R AGENCY	GEN MUNY 555 & 560	4	32,034	0.00
18080	MUN HSNG AUTH-FEDERAL/MUN AIDED	PUB HSNG L 52(3)&(5)	т	4,013,385	0.04
21600	RES OF CLERGY - RELIG CORP OWNER	RPTL 462	15	2,088,897	0.02
25110	NONPROF CORP - RELIG(CONST PROT)	RPTL 420-a	552	297,757,399	2.84
25120	NONPROF CORP - EDUCL(CONST PROT)	RPTL 420-a	207	173,787,706	1.66
25130	NONPROF CORP - CHAR (CONST PROT)	RPTL 420-a	48	26,823,440	0.26
25210	NONPROF CORP - HOSPITAL	RPTL 420-a	S	50,746,363	0.48
25220	NONPROF CORP-CEMETERY	RPTL 420(1)(a)	S	91,842	0.00
25230	NONPROF CORP - MORAL/MENTAL IMP	RPTL 420-a	92	28,939,010	0.28
25300	NONPROF CORP - SPECIFIED USES	RPTL 420-b	49	21,375,297	0.20

Assessor's Report - 2019 - Current Year File S495 Exemption Impact Report County Summary

NYS - Real Property System County of Sullivan

RPS221/V04/L001 Date/Time - 10/9/2019 09:47:41 7,152,355,387 Total Assessed Value

Equalized Total Assessed Value

10,489,827,368

Exemption Code	Exemption Name	Statutory Authority	Number of Exemptions	Total Equalized Value of Exemptions	Percent of Value Exempted
25600	NONPROFIT HEALTH MAINTENANCE ORG	RPTL 486-a	2	557,966	0.01
.25900	SYSTEM CODE	STATUTORY AUTH NOT DEFINED	31	1,113,984	0.01
26050	AGRICULTURAL SOCIETY	RPTL 450	τ	376,712	00:00
26100	VETERANS ORGANIZATION	RPTL 452	9	597,677	0.01
. 26250	HISTORICAL SOCIETY	RPTL 444		103,490	00'0
26400	INC VOLUNTEER FIRE CO OR DEPT	RPTL 464(2)	20	7,254,320	0.07
26600	CORP/ASSN DEV GOOD SPORTSMANSHIP	RPTL 476	****	344,841	00.00
27350	PRIVATELY OWNED CEMETERY LAND	RPTL 446	189	3,969,015	0.04
28120	NOT-FOR-PROFIT HOUSING CO	RPTL 422		589,070	0.01
29700	PROP WITHDRAWN FROM FORECLOSURE	RPTL 1138	17	677,325	0.01
32252	NYS OWNED REFORESTATION LAND	RPTL 534	7	1,052,061	0.01
32301	NYS LAND TAXABLE FOR SCHOOL ONLY	RPTL 536	12	1,593,390	0.02
33200	TAX SALE - COUNTY OWNED	RPTL 406(5)	თ	450,312	00.00
33201	TAX SALE - COUNTY OWNED	RPTL 406(5)	195	8,170,042	0.08
33701	TAX SALE - VG OWNED	RPTL 406(5)	10	871,528	0.01
41101	VETS EX BASED ON ELIGIBLE FUNDS	RPTL 458(1)	72	1,880,453	0.02
41120	ALT VET EX-WAR PERIOD-NON-COMBAT	RPTL 458-a	1,222	24,444,161	0.23
41121	ALT VET EX-WAR PERIOD-NON-COMBAT	RPTL 458-a	34	655,870	0.01
41130	ALT VET EX-WAR PERIOD-COMBAT	RPTL 458-a	936	30,911,536	0.29
41131	ALT VET EX-WAR PERIOD-COMBAT	RPTL 458-a	31	974,239	0.01
41140	ALT VET EX-WAR PERIOD-DISABILITY	RPTL 458-a	454	16,557,495	0.16
41141	ALT VET EX-WAR PERIOD-DISABILITY	RPTL 458-a	#	417,920	0.00
41160	COLD WAR VETERANS (15%)	RPTL 458-b	ν	11,571	00.00
41161	COLD WAR VETERANS (15%)	RPTL 458-b	265	3,185,037	0.03
41162	COLD WAR VETERANS (15%)	RPTL 458-b	80	914,541	0.01
41171	COLD WAR VETERANS (DISABLED)	RPTL 458-b	28	489,299	0.00
41172	COLD WAR VETERANS (DISABLED)	RPTL 458-b	က	43,815	0.00
41300	PARAPLEGIC VETS	RPTL 458(3)		196,047	0.00
41400	CLERGY	RPTL 460	21	48,126	0.00
41690	VOLUNTEER FIREFIGHTERS AND AMBULANCE	RPTL 466-c,d,e,f,g,h&i	186	560,333	0.01
41691	VOLUNTEER FIREFIGHTERS AND AMBULANCE	RPTL 466-c,d,e,f,g,h&i	99	200,498	00.00
41692	VOLUNTEER FIREFIGHTERS AND AMBULANCE	RPTL 466-c,d,e,f,g,h&i	6	26,841	00:00
41700	AGRICULTURAL BUILDING	RPTL 483	63	3,348,193	0.03

NYS - Real Property System County of Sullivan

Assessor's Report - 2019 - Current Year File S495 Exemption Impact Report County Summary

Date/Time - 10/9/2019 09:47:41 7,152,355,387 RPS221/V04/L001

Total Assessed Value

10,489,827,368 Equalized Total Assessed Value

Percent of Value Exempted	0.47	0.02	0.20	0.18	0.00	0.01	0.00	0.01	0.01	0.00	0.00	0.01	0.19	0.02	0.88	0.01	0.02	0.01	0.04	0.10	90.0	0.12	00.0	00.0	000	00:00	00:00
Total Equalized Value of Exemptions	49,769,843	2,390,906	21,361,415	19,000,389	126,084	874,577	244,166	1,454,384	966'089	7,500	6,607	783,429	20,276,792	2,108,055	91,960,669	1,243,652	1,802,866	543,564	3,946,470	10,012,326	6,372,799	12,236,148	484.704	39,605	31,633	399,827	0
Number of Exemptions	1,005	50	396	508	9	53	Ø	29	30	4		12	ဖ	26	789	ស	42	ဖ	~	4	4	152	16	-	က	7	=======================================
Statutory Authority	AG-MKTS L 305	AG MKTS L 306	RPTL 467	RPTL 467	RPTL 467	RPTL 483-a	RPTL 483-c	RPTL 421-f	RPTL 421-f	RPTL 421-f	RPTL 464(1)	RPTL S499-qqqq	RPTL 489-dⅆ	RPTL 480	RPTL 480-a	RPTL 485-a	RPTL 485-b	RPTL 485-b	GEN MUNY L 696	P H F1 L 577,654-a	P H FI L 125 & 127	RPTL 487	RPTL 487	RPTL 487	RPTL 487	STATUTORY AUTH NOT DEFINED	STATUTORY AUTH NOT DEFINED
Exemption Name	AGRICULTURAL DISTRICT	AGRIC LAND-INDIV NOT IN AG DIST	PERSONS AGE 65 OR OVER	PERSONS AGE 65 OR OVER	PERSONS AGE 65 OR OVER	SILOS, MANURE STORAGE TANKS,	TEMPORARY GREENHOUSES	HOME IMPROVEMENTS	HOME IMPROVEMENTS	HOME IMPROVEMENTS	INC ASSN OF VOLUNTEER FIREMEN	Mass Telecomm Ceiling	RAILROAD - PARTIALLY EXEMPT	FOREST/REF LAND - FISHER ACT	FOREST LAND CERTD AFTER 8/74	STEEL MFG PROP - CITY POP<50000	BUSINESS INVESTMENT PROPERTY POST 8/5	BUSINESS INVESTMENT PROPERTY POST 8/5	URB DEV ACTION AREA PROJECT	HOUSING DEVELOPMENT FUND CO	REDEVELOPMENT HOUSING CO	SOLAR OR WIND ENERGY SYSTEM	SYSTEM CODE	SYSTEM CODE			
Exemption Code	41720	41730	41800	41801	41802	42100	42120	44210	44211	44212	46450	47100	47200	47450	47460	47550	47610	47611	48100	48660	48670	49500	49501	49502	49505	20000	50001

Assessor's Report - 2019 - Current Year File S495 Exemption Impact Report County Summary

Date/Time - 10/9/2019 09:47:41 Total Assessed Value 7,152,355,387 RPS221/V04/L001

10,489,827,368

Equalized Total Assessed Value

Exemption Code	Exemption Exemption Code Name	Statutory Authority	Number of Exemptions	Total Equalized Value of Exemptions	Percent of Value Exempted
50005	SYSTEM CODE	STATUTORY AUTH NOT DEFINED	4	0	00.0
Total Exemptions Exc System Exemptions:	Total Exemptions Exclusive of System Exemptions:		9 244	620 376 605 6	
Total System Exemptions:	Exemptions:		22	300,01,01,000	0000
Totals:			9,266	2,391,776,689	22.80
					In the control of the

Values have been equalized using the Uniform Percentage of Value. The Exempt amounts do not take into consideration, payments in lieu of taxes or other payments

for municipal services.

Amount, if any, attributable to payments in lieu of taxes:

87

Authorized Positions: A Few Pointers

The next few pages will outline the total authorized positions within each County department and the authorized full time equivelents for each County department.

You may be asking yourself, what's the difference?

Authorized Position Counts: This indicates the count of positions within a department. For example, if the Parks and Rec Department has 36 Full Time and 1 Shared authorized position, the count for their department will be 36.5. **Authorized Positions- Full Time Equivelents:** This considers all positions and the work schedule of said position.

The calculation is as follows: Full Time = 1, Regular Part Time = .5, Temporary Full Time = .5, Part Time, Per Diem or 3 month Temps = .2, Seasonal= .25

An example of this is evident in Parks and Recreation. You can see that the Postiion Counts total is 36.50, while the FTE is only 11.60.

Parks and Recreation has 3 Full Time Employees, 30 Seasonal Employees, 1 Shared employee valued at 0.5 and and 3 Part Time or Per Diem Employees. The exact calculation is as follows:

Employee Type	Count	Value	Total
Seasonal	30	0.25	7.5
Full Time	3	1	3
Shared Position	0.5	1	0.5
PD or PT	3	0.2	0.6
Totals	36.5		11.6

Dept#	Department Name	2018 Adopted Position Count 18.0	Position Counts	
Division of	Environmental, Sustainability, Beautification		10.00	17.00
A-7110	Parks and Recreation	35.0	36.50	36.50
A-8090	Office of Sustainable Energy	2.00	3.00	3.00
	Division Total	37.00	39.50	39.50

		2018 Adopted	2019 Adopted	2020 Adopted
Dept#	Department Name	FTE	FTE	FTE
Division of	Environmental, Sustainability, Beautification	on and Recreation		
A-7110	Parks and Recreation	11.10	11.60	11.60
A-8090	Office of Sustainable Energy	2.00	2.00	2.00
	Division Total	13.10	13.60	13.60

Authorized Position Counts by Department

Dept #	Department Name	2018 Adopted Position Counts	2019 Adopted Position Counts	2020 Adopted Position Counts
Elected Officia	·			
A-1010	County Legislature	11.00	11.00	11.00
A-1185	Coroners ⁹	4.50	4.58	4.58
A-1165	District Attorney	20.00	18.00	21.00
A-3150	Sheriff's Office- Jail ¹⁰	114.80	112.80	116.82
A-3110-29	Sheriff's Office- Patrol	50.00	57.00	60.00
A-3110-30	Sheriff's Office- Civil	13.20	13.20	13.18
A-3110-31	Sheriff's Office- Security	8.00	7.00	7.00
A-1410-10	County Clerk- Main Unit	16.50	15.42	15.42
A-1410-11	County Clerk- DMV	10.00	12.00	12.00
A-1325-1330	County Treasurer	13.00	13.00	13.00
	Elected Officials Totals	261.00	264.00	274.00
Legislative App	oointments			
A-1420	County Attorney	7.00	7.00	7.00
A-1230	County Manager ¹	4.00	5.00	7.00
A-1450	Elections	6.00	6.00	6.00
A-1320	Audit and Control	7.00	7.00	7.00
A-8040	Human Rights Commission	1.00	1.00	1.00
	Legislative Appointment Totals	25.00	26.00	28.00
Line Departme	ents			
Division of Pub	lic Works			
A-1490	Public Works Administration	7.00	7.00	7.00
A-1620	Public Works Building Department	36.00	41.00	41.00
A-5610	Sullivan County International Airport	5.00	6.00	6.00
A-6610	Consumer Affairs- Weights and Measures	1.00	1.00	1.00
CL-8160	Public Works- Refuse and Garbage	19.00	19.00	19.00
D-3310	County Road Fund-Public Works- Traffic Control	5.00	7.00	7.00
D-5110	County Road Fund-Public Works- Road Maintenance	57.00	57.00	57.00
D-5020	County Road Fund-Public Works- Engineering	10.00	10.00	7.00
DM-5130	Public Works- Road Machinery	19.00	19.00	19.00
	Division Total	159.00	167.00	164.00
Division of Pub	•			
A-1170	Public Defense	0.00	1.00	1.00
A-3010	Public Safety Administration	2.75	3.75	3.69
A-3010-212	Public Safety Administration - EMS	0.00	4.00	4.00
A-3020	Public Safety Communications E911	21.00	22.00	22.00
A-3140	Department of Probation	30.00	33.00	33.00
A-3410	Fire Protection	7.25	7.25	7.31
	Division Total	61.00	71.00	71.00
Division of Soc				
A-6010-6142	Department of Family Services ¹¹	189.00	192.00	197.00
	Division Total	189.00	192.00	197.00

Dept #	Department Name	2018 Adopted Position Counts	2019 Adopted Position Counts	2020 Adopted Position Counts
Division of Ma	anagement and Budget			
A-1340	Management and Budget	6.00	6.00	6.00
A-1341	Grants Administration	2.00	2.00	2.00
A-1342	Risk Management	4.50	4.00	4.00
A-1343	Payroll	3.00	4.00	3.00
A-1344	Health Finance ⁵	13.00	14.00	15.00
A-1460	Records Management	2.00	2.00	2.00
A-6989	Economic and Community Development	0.00	0.00	0.00
A-1345-1610	Purchasing and Central Services ⁶	5.50	5.50	5.50
	Division Total	36.00	37.50	37.50
Division of Pla	nning and Community Development			
A-1355	Real Property Tax Map	6.00	6.00	7.00
A-8020-90	Planning and Community Development	8.00	8.00	9.00
	Division Total	14.00	14.00	16.00
Division of Hu	man Resources			
A-1430	Human Resources ⁴	7.00	7.00	11.00
	Division Total	7.00	7.00	11.00
Division of He	alth and Wellness			
A-4010-4082	Department of Public Health Services ²	76.00	77.00	74.00
A-4220-4322	Department of Community Services	63.00	57.00	54.00
EI-6020	Sullivan County Adult Care Center ³	181.00	180.00	186.00
	Division Total	320.00	314.00	314.00
Division of Co	mmunity Resources			
A-6293	Center for Workforce Development ⁸	38.00	35.00	37.00
A-7310	Youth Programs	2.00	2.00	2.00
A-7610	Office for the Aging	30.00	32.00	33.00
A-6510	Veterans Service Agency	5.00	5.00	5.00
A-5680	Transportation	18.00	18.00	16.00
	Division Total	93.00	92.00	93.00
Division of Inf	ormation Technology			
A-1680	Information Technology Services ⁷	18.00	16.00	17.00
	Division Total	18.00	16.00	17.00
Division of En	vironmental, Sustainability, Beautification and Recreation			
A-7110	Parks and Recreation	35.00	36.50	36.50
A-8090	Office of Sustainable Energy	2.00	3.00	3.00
	Division Total	37.00	39.50	39.50
	Total Position Counts	1220.00	1240.00	1262.00
	Total Total County	1220.00	12-70.00	1202.00

¹ Shifted one Marketing position under County Manager, from Family Services

² Added Commissioner of Health and Wellness, eliminated some unused positions

³ Added four new Nursing Assistants, one LPN and two Behavior Techs

⁴ Added new Deputy Director of Human Resources and shifted two HR related positions from Family Services

⁵ Added Senior Fiscal Administrative Officer

⁶ Position is split between Parks and Purchasing department 50/50

⁷ Added Client Support Tech Asst II

⁸ Added Commissioner of Citizen Services to support division restructure

⁹ Position shared with County Clerk 58/42

 $^{^{10}}$ Jail Administrator position split between Civil Division and Jail 18/82

¹¹ Added Full Charge Bookkeeper, Administrative Secretary, Sr Family Services Investigator, Case Supervisor and 4 Grade A Supervisors.

	Authorized Position FTE's by Depar	tment		
		2018	2019	2020
		Adopted	Adopted	Adopted
Dept #	Department Name	FTE	FTE	FTE
Elected Officia	ls			
A-1010	County Legislature	11.00	11.00	11.00
A-1185	Coroners	1.30	1.38	1.38
A-1165	District Attorney	20.00	18.00	21.00
A-3150	Sheriff's Office- Jail	114.80	111.40	113.60
A-3110-29	Sheriff's Office- Patrol	50.00	57.00	60.00
A-3110-30	Sheriff's Office- Civil	13.20	13.20	13.00
A-3110-31	Sheriff's Office- Security	8.00	7.00	7.00
A-1410-10	County Clerk- Main Unit	16.50	15.42	17.42
A-1410-11	County Clerk- DMV	10.00	12.00	10.00
A-1325-1330	County Treasurer	13.00	13.00	13.00
	Elected Officials Totals	257.80	259.40	267.40
Legislative App	pointments			
A-1420	County Attorney	5.70	5.75	6.20
A-1230	County Manager	4.00	5.00	6.20
A-1450	Elections	6.00	6.00	6.00
A-1320	Audit and Control	7.00	7.00	7.00
A-8040	Human Rights Commission	0.50	0.50	0.50
	Legislative Appointments Totals	23.20	24.25	25.90
Line Departme				
Division of Pub				
A-1490	Public Works Administration	7.00	7.00	7.00
A-1620	Public Works Building Department	33.75	33.75	38.75
A-5610	Sullivan County International Airport	3.45	4.45	4.45
A-6610	Consumer Affairs- Weights and Measures	1.00	1.00	1.00
CL-8160	Public Works- Refuse and Garbage	18.20	18.25	18.25
D-3310	County Road Fund-Public Works- Traffic Control	5.00	5.50	5.50
D-5110	County Road Fund-Public Works- Road Maintenance	57.00	57.00	57.00
D-5020	County Road Fund-Public Works- Engineering	10.00	10.00	7.00
DM-5130	Public Works- Road Machinery	19.00	19.00	19.00
	Division Total	154.40	155.95	157.95
Division of Pub	·			
A-1170	Public Defense	0.00	1.00	1.00
A-3010	Public Safety Administration	1.95	2.40	2.40
A-3010-212	Public Safety Administration - EMS	0.00	0.80	0.80
A-3020	Public Safety Communications E911	18.90	19.90	19.90
A-3140	Department of Probation	29.00	32.50	32.50
A-3410	Fire Protection	1.50	1.60	1.60
	Division Total	51.35	58.20	58.20

		2018	2019	2020
		Adopted	Adopted	Adopted
Dept #	Department Name	FTE	FTE	FTE
Division of Ma	nagement and Budget			
A-1340	Management and Budget	6.00	6.00	6.00
A-1341	Grants Administration	2.00	2.00	2.00
A-1342	Risk Management	4.50	3.50	3.50
A-1343	Payroll	3.00	4.00	3.00
A-1344	Health Finance	13.00	14.00	15.00
A-1345-1610	Purchasing and Central Services	5.50	5.50	5.50
A-1460	Records Management	2.00	2.00	2.00
A-6989	Economic and Community Development	0.00	0.00	0.00
	Division Total	36.00	37.00	37.00
Division of Pla	nning and Community Development			
A-1355	Real Property Tax Map	6.00	6.00	6.20
A-8020-90	Planning and Community Development	7.20	7.20	7.40
	Division Total	13.20	13.20	13.60
Division of Hu	man Resources			
A-1430	Human Resources	7.00	7.00	11.00
	Division Total	7.00	7.00	11.00
Division of Hea	alth and Wellness			
A-4010-4082	Department of Public Health Services	69.40	71.60	70.00
A-4220-4322	Department of Community Services	60.20	55.20	53.20
EI-6020	Sullivan County Adult Care Center	172.40	171.40	176.80
	Division Total	302.00	298.20	300.00
Division of Cor	mmunity Resources			
A-6293	Center for Workforce Development	18.00	17.00	19.00
A-7310	Youth Programs	2.00	2.00	2.00
A-7610	Office for the Aging	21.55	23.80	24.80
A-6510	Veterans Service Agency	5.00	5.00	5.00
A-5680	Transportation	10.80	10.80	10.30
	Division Total	57.35	58.60	61.10
Division of Info	ormation Technology			
A-1680	Information Technology Services	18.00	16.00	17.00
	Division Total	18.00	16.00	17.00
Division of Soc	cial Services			
A-6010-6142	Department of Family Services	186.50	191.00	195.00
	Division Total	186.50	191.00	195.00
Division of Env	vironmental, Sustainability, Beautification and Rec	reation		
A-7110	Parks and Recreation	11.10	11.60	11.60
A-8090	Office of Sustainable Energy	2.00	2.00	2.00
	Division Total	13.10	13.60	13.60
	Total Full Time Equivelents	1119.90	1132.40	1157.75

2020 Adopted Capital Budget - Summary

	Total	Acquisition				State		Federal						
		Cost		Operating		Short Term		Long Term	Existing	R	eimbursement	Re	eimbursement	Other
Equipment														
Equipment Adult Care Center	\$	65,000	Ф	65,000	Ф	- :	Ф	- \$	_	\$		\$	- \$	
Board of Elections	\$	78,500		78,500			φ \$	- \$ - \$		\$	-	\$	- \$	_
Division of Public Works	\$	138,000		100,000			\$	- \$				\$	- \$	38,000
Division of Public Works - Airport	\$	100,000	φ	100,000	\$		\$	- \$		\$		\$	- \$	-
Division of Public Works - Solid Waste	\$		ψ	_	\$		\$	- \$		\$	_	\$	- \$ - \$	_
Sheriff's Dept.	\$	170,000	φ	_	\$		Ψ	- \$		\$		\$	170,000 \$	_
•	·				*	- ,	Ψ	Ť		•		•		
Total Equipment	\$	451,500	\$	243,500	\$	- ;	\$	- \$	-	\$	-	\$	170,000 \$	38,000
Vehicles	•	055.000		500 000	•		_			•		•	•	405.000
Division of Public Works	\$	655,000	\$	520,000		- :		- \$		Ψ.	-	\$	- \$	135,000
Division of Public Works - Solid Waste	\$	400,000	\$	400.000	\$		\$	- \$		\$	-	\$	- \$	-
Sheriff's Dept.	\$	180,000		180,000			\$	- \$		Ψ.	-	\$	- \$	-
Transportation	\$	300,000	Ф	300,000	ф	- ;	\$	- \$	-	\$	-	\$	- \$	-
Total Vehicles	\$	1,135,000	\$	1,000,000	\$	- ;	\$	- \$	-	\$	-	\$	- \$	135,000
Post discour														
Buildings	œ.	0.745.000	ф	250,000	Φ	407.540	ው	2 500 000 ф	040 000	Φ		Φ	ф	0.557.454
Division of Public Works	\$	8,715,000		250,000		497,546		3,500,000 \$			470.000	\$	- \$	3,557,454
Division of Public Works - Airport Division of Public Works - Solid Waste	\$ \$	6,831,169		26,600			\$ \$	- \$ - \$		\$	176,600	\$	6,477,969 \$ - \$	150,000
		555,000	\$ \$	110,000	Ф \$		Ф \$	¥	-	\$ \$	-	Ф \$	- \$ - \$	445,000
Emergency Mgmt- Public Safety Parks	\$ \$	-	Φ	-	\$		Ф \$	- \$ - \$	-	\$	-	\$,	-
	\$	402.000	Φ	-	_	- :	_	Ψ	-		-	\$		255 000
Planning	Ъ	482,008	Ф	-	\$	- ;	Ф	227,008 \$	-	ф	-	Ф	- \$	255,000
Total Buildings	\$	16,583,177	\$	386,600	\$	497,546	\$	3,727,008 \$	910,000	\$	176,600	\$	6,477,969 \$	4,407,454
Highways and Bridges														
Highways and Bridges	•	7 000 000			•	0.000.000	_	0.000.000 #		•	0.000.000	•	•	
DPW	\$	7,200,000	\$	-	\$	2,000,000	\$	2,600,000 \$	-	\$	2,600,000	\$	- \$	-
	\$	7,200,000	\$		\$	2,000,000	\$	2,600,000 \$	_	\$	2,600,000	\$	- \$	
	-	1,200,000	_			_,,	<u> </u>	_,, +		<u> </u>	_,,,	<u> </u>	-	
Flood Remediation & Stream Maintenance	\$	100,000	\$	100,000	\$	- ;	\$	- \$	-	\$	-	\$	- \$	-
2020 Grand Total	\$	25,469,677	\$	1,730,100	\$	2,497,546	\$	6,327,008 \$	910,000	\$	2,776,600	\$	6,647,969 \$	4,580,454



Capital Budget

Sullivan County defines a capital expenditure as any movable or fixed unit of furniture or furnishings, an instrument, a machine, an apparatus, or a set of articles which meet <u>all</u> of the following conditions:

- It retains its original shape and appearance in use.
- It is non-expendable; that is, if the article is damaged or some of its parts are lost or worn out, it is usually more feasible to repair it rather than replace it with an entirely new unit.
- It represents an investment of money over \$25,000, which makes it feasible and advisable to capitalize the item, and has a life expectancy of greater than one year.
- It does not lose its identity through incorporation into a different or more complex unit or substance.

Capital expenditures also include any vehicle purchase, as well as any major improvements to County vehicles, regardless of price.

The 2020 Capital Budget anticipates spending \$25.47 million in total. The largest single investment is for highway infrastructure: \$8.82 million is requested in new debt authorizations between short-term and long-term debt. \$1.73 million of the capital budget is included in the 2020 Adopted operating budget. The balance comes from existing bond authority, fund balance, previously borrowed funds, and State and Federal aid.

RECURRING CAPITAL EXPENDITURES

Recurring capital expenditures are those that are generally made on an annual basis. Recurring capital expenditures for Sullivan County include:

- Road and bridge repair
- Vehicle purchases
- Heavy equipment purchases
- Building repairs
- Flood remediation

NON-RECURRING CAPITAL EXPENDITURES

Non-recurring capital expenditures are those that are infrequent in nature and not normally part of the capital budget. The following non-recurring capital expenditures have been included in the 2020 Adopted Capital Budget:

Care Center at Sunset Lake

Caring for our older residents and those in poor health is important. That's why we are investing in upgrades to the Care Center at Sunset Lake for 2020 which will improve not only the efficiency of the infrastructure on site, but take the safety of our staff and quality of life for its residents into consideration. The following capital expenditures are slated for 2020:

- New beds, mattresses, wardrobes, nightstands and dressers: \$40,000 (using operating budget funds).
- The replacement of a gas double-deck convection oven in the kitchen: \$15,000.
- Replacement of all shelving in the storeroom: \$10,000 (from operating).
- Replacing the domestic hot water system: \$400,000 (fully funded through the Climate Smart Communities Program and a State grant).

Government Center and Annex

As our buildings age, regular maintenance is required to continue to operate in a safe and efficient manner. Upgrades to the Government Center and its Annex building will help keep maintenance costs down and will also cause decreased operating expenses throughout the building in the form of energy efficiency. The following are proposed for 2020:

- Upgrading electrical system and providing standby power generation in support of government functions: \$730,000 (combination of grants and bonding).
- Upgrading lighting and HVAC at the Annex and other locations: \$2,925,000 (funded through the New York Power Authority).
- Replacing roof of Annex: \$400,000 (funded through existing debt).

Communications

A chief concern throughout Sullivan County is the presence – or lack thereof – of cell and high-speed Internet service. Signal availability and reliability are key to attracting and encouraging growth in both the commercial and residential sectors. As such, a wireless broadband project has been initiated by the County to test its ability to provide high-speed Internet services to unserved/underserved areas. The following expenditure for 2020 is directly related to that effort:

• Adding a tower to the Monticello area in the vicinity of the County Landfill: \$200,000 (funded through bonding).

518 Broadway, Monticello

The County in 2018 acquired a former medical office complex on Broadway in Monticello and plans to utilize it to relieve crowded office conditions in the nearby Government Center. The 2020 Capital Budget proposes the following:

Renovations of 518 Broadway: \$1,000,000 (funded through bonding).

Old Sullivan County Jail

With the new Sullivan County Jail and Sheriff's Office nearly complete, the 110-year-old existing County Jail and the even older Bushnell Building housing the Sheriff's Patrol Division are slated to be torn down, making way for a State-mandated addition to the adjacent County Courthouse. As such, the 2020 Budget proposes:

Demolishing and removing the old Jail: \$1,500,000 (funded through bonding).

Sullivan County Landfill and Transfer Stations

The Sullivan County Landfill, located in Monticello, is currently closed. However, ongoing maintenance and monitoring is required. Preventing unwanted visitors to the landfill requires a means to keep them out and preserve the safety of the property and prevention of theft. Circumventing highly toxic leachate liquid from making contact with our soil, water, etc. is vital. Sullivan County also operates and maintains several transfer stations throughout the County. With that in mind, the following is proposed for 2020:

Replacing the electrical main line: \$150,000

Piloting an organics management program through composting: \$25,000

Security upgrades: \$35,000

• Replacing the leachate line: \$60,000

Renovating the maintenance building: \$15,000

• Replacing a gas flare: \$30,000

Replacing a discharge control tank: \$25,000

Stabilizing slopes: \$120,000Riser improvements: \$25,000

Replacing HVAC at the scalehouse: \$35,000

Re-roofing various facilities: \$25,000

Sullivan County International Airport

The Sullivan County International Airport has much greater capacity than is currently used, but the aging infrastructure must be upgraded to make it truly attractive to further private investment and use. With that in mind, the following capital improvements are proposed in the 2020 Budget:

- Rehabilitating the runway: \$3,300,000 (mainly through State and Federal funds, with a County share of \$15,000).
- Rehabilitating the taxiway: \$3,531,169 (mainly through State and Federal funds, with a County share of \$11,600)

Parks and Recreation

Sullivan County is filled with beautiful sites to be enjoyed: Fort Delaware, Lake Superior Park, the O&W Rail Trail and the Stone Arch Bridge, to name a few. In an effort to encourage usage and awareness of these facilities, an investment in these sites is necessary. Bringing a love of recreation together with a love of healthier outdoor activities was the genesis behind the following 2020 Budget item:

- Expanding the Delaware River access point in Barryville in the Town of Highland: \$487,008 (County share of \$227,008, with the remaining via a grant).
- Enhancing a hiking trail around Lake Superior State Park in Bethel: \$10,000.

Move Sullivan Public Transportation

Having debuted just this August, the Move Sullivan public bus transportation system has proven far more successful than anticipated, with close to 700 riders per week currently. Thus the 2020 Budget seeks to expand that success:

• Purchasing two new buses: \$300,000 (funded from operating funds).

Transitional Homeless Housing & Intake Center

With the need for emergency housing remaining constant, it behooves Sullivan County to erect a facility that can provide that housing within proximity of the personnel who can provide the programs these citizens need. The 2020 Budget therefore proposes the following at the Social Services Campus in Liberty:

Construction of a Transitional Homeless Housing & Intake Center: \$500,000 (funded via bonding).

Visitors Center

The Legislature has approved the acquisition of more than 20 acres in Rock Hill for the construction of a Visitors Center.

Engineering costs to design/construct Visitors Center: \$300,000 (funded with bonding).

The 2020-2025 Capital Plan in its entirety has been made available in the Sullivan County Adopted Budget Detail document, which is provided simultaneously with this Executive Summary.

2020 ADOPTED BUDGET FOR SULLIVAN COUNTY STATEMENT OF DEBT – AS OF DECEMBER 31, 2019 - NOTES

BANs Outstanding	Date of Issue	Rates	Scheduled Pmt	Due Date
2018 Highway Equipment	4/9/2019	2.50%	\$ 167,500	4/9/2020
2018 Road Reconstruction	4/9/2019	2.50%	\$ 800,000	4/9/2020
2019 Road Reconstruction	4/9/2019	2.50%	\$	4/6/2020
Building Purchase and Recon	4/9/2019	2.50%	\$	4/6/2020

Total BANs Outstanding at December 31, 2019

\$8,680,000

The above statement is required to be included in the Budget pursuant to Section 355(1)(g) of County Law.

2020 ADOPTED BUDGET FOR SULLIVAN COUNTY

STATEMENT OF DEBT – AS OF DECEMBER 31, 2019 – TAX ANTICIPATION NOTES

TANs Outstanding	Date of Issue	Rates	Amount	<u>Due Date</u>
2019 TAN	11/14/19		\$8,000,000	
Total Notes Outstanding at Decen	nber 31, 2019		\$8,000,000	

The above statement is required to be included in the Budget pursuant to Section 355(1)(g) of County Law.

2020 BUDGET FOR SULLIVAN COUNTY STATEMENT OF DEBT - AS OF DECEMBER 31, 2019 - NOTES

BOND ANTICIPATION NOTES OUTSTANDING	DATE OF ISSUE	RATES%	AMOUNT	DUE DATE	 YMENT
2018 HIGHWAY EQUIPMENT	4/9/2019	2.50%	\$ 670,000	4/9/2020	\$ 167,500
2018 ROAD RECON	4/9/2019	2.50%	\$ 3,200,000	4/9/2020	\$ 800,000
2019 ROAD RECON	4/9/2019	2.50%	\$ 2,000,000	4/6/2020	\$ -
BUILDING PURCHASE AND RECON	4/9/2019	2.50%	\$ 2,810,000	4/8/2020	\$ -
TOTAL BANS OUTSTANDING AT DECEMBER 31, 201	19		\$ 8,680,000		\$ 967,500
TAX ANTICIPATION NOTES 2019 TAN	11/14/2019		\$ 8,000,000		
TOTAL TANS OUTSTANDING AT DECEMBER 31, 201	9		\$ 8,000,000		

2020 BUDGET FOR SULLIVAN COUNTY STATEMENT OF DEBT - AS OF DECEMBER 31, 2019 - BONDS

BOND OUTSTANDING	ORIGINAL ISSUE	DATE OF	RATE %	TOTAL BOND SALE	TOTAL BALANCE STILL DUE	PRINCIPAL PAYABLE 2020	ANNUAL PAYMENT SCHEDULE	
PUBLIC IMPROVEMENT SCCC RENOVATION 08 ROAD & BRIDGE RECONSTRUCTION DPW EQUIPMENT DPW EQUIPMENT SCCC RENOVATION LANDFILL PHASE II 10 ROAD PAVING 10 BRIDGE RECONSRUCTION LANDFILL EQUIPMENT 10 DPW EQUIPMENT 10 DPW EQUIPMENT	\$544,338 \$2,765,577 \$1,897,407 \$167,967 \$72,951 \$583,219 \$388,813 \$7,406,649 \$777,626 \$758,185 \$1,773,959 \$48,310	2010	3.110% - 5.932%	\$17,185,000	\$7,255,000	\$1,335,000	\$1,335,000 IN 2020 \$1,385,000 IN 2021 \$1,455,000 IN 2022 \$1,510,000 IN 2023 \$1,570,000 IN 2024	5.282% 5.110% 5.932% 5.932% 5.932%
PUBLIC IMPROVEMENT CO. JAIL LAND PURCHASE CO. JAIL LAND PURCHASE(2) TRANSFER STATION & MRF	\$1,175,000 \$820,000 \$7,500,000	2012	1.5% - 3.0%	\$9,495,000	\$4,855,000	\$640,000	\$640,000 IN 2020 \$660,000 IN 2021 \$680,000 IN 2022 \$695,000 IN 2023 \$710,000 IN 2024 \$725,000 IN 2025 \$745,000 IN 2026	2.000% 2.125% 2.250% 2.250% 2.500% 2.750% 3.000%
2001 DPW BUILDING 2001 LANDFILL CLOSURE 2001 LANDFILL CLOSURE 2001 PARKING AREAS 2001 SCCC CLASSROOM MODIFICATION 2001 SCCC ELEVATORS 2001 SCCC HEAT PUMP SYSTEM 2001 SCCC MECHANICAL PLUMBING 2001 SCCC TECHNOLOGY IMPROVE 2001 SIDEWALKS 2003 BUILDING RENOVATIONS 2003 DPW FACILITY 2003 CANDFILL LAND PURCHASE 2003 LANDFILL LAND PURCHASE 2003 LANDFILL MATERIALS FACILITY 2003 PARKING LOTS 2003 POLE BARN 2003 RECONSTRUCT DPW FACILITY 2003 ROAD MACHINERY EQUIPMENT 2003 ROAD MACHINERY EQUIPMENT 2003 SCCC FACILITY RECONSTRUCT 2005 DPE EQUIPMENT 2005 LANDFILL CLOSURE 02-02 & 02-03 2005 LANDFILL CLOSURE 1 & 2 2005 LANDFILL CLOSURE ! & 2 2005 ROAD RECONSTRUCT 2007 ROAD RECONSTRUCT 2007 NEW FIRE TRAINING SYSTEM 2007 NEW LANDFILL CELL 6 2007 NEW LANDFILL CELL 6 2007 NEW LANDFILL CELL 6-02, 6-03 & 6/05 2007 NEW LANDFILL CLOSURE 3-5 2007 NEW LANDFILL CELL GAS SYSTEM	\$ 2,228,132	2013	1% - 5%	\$17,880,000	\$3,755,000	\$1,185,000	\$1,185,000 IN 2020 \$1,250,000 IN 2021 \$1,320,000 IN 2022	5.000% 5.000% 5.000%
HURLEYVILLE MUSEUM TRANSPORTATION VEHICLES AIRPORT COMMUNICATIONS UPGRADE SOLID WASTE EQUIPMENT ROADS/BRIDGES	\$ 439,000 \$ 215,000 \$ 80,000 \$ 77,000 \$ 1,920,000 \$ 817,000 \$ 6,122,000 \$ 1,645,000	2014	2.0%-2.25%	\$11,315,000	\$6,070,000	\$1,155,000	\$1,155,000 IN 2020 \$1,185,000 IN 2021 \$1,215,000 IN 2022 \$1,245,000 IN 2023 \$1,270,000 IN 2024	2.000% 2.000% 2.000% 2.125% 2.250%
BLDG RECONSTRUCTION DPW EQUIPMENT HIGHWAY BRIDGE RECONS	\$ 174,000.00 \$ 1,559,000.00 \$ 1,137,000.00 \$ 6,300,000.00 \$ 6,878,000.00	2016	2.0%-5.0%	\$23,822,000	\$19,540,000	\$1,585,000	\$ 1,585,000 IN 2020 \$ 1,620,000 IN 2021 \$ 1,655,000 IN 2022 \$ 1,695,000 IN 2023 \$ 1,730,000 IN 2024 \$ 1,770,000 IN 2025	5.00% 5.00% 5.00% 5.00% 4.00% 4.00%

2020 BUDGET FOR SULLIVAN COUNTY STATEMENT OF DEBT - AS OF DECEMBER 31, 2019 - BONDS

JAIL CONSTRUCTION

ROAD RECONSTRUCTION	\$ 7,774,000.00	\$ \$ \$ \$	1,810,000 1,855,000 1,895,000 1,940,000 1,985,000	IN 2027 IN 2028 IN 2029	2.00% 2.00% 2.00% 2.25% 2.25%

\$85,000,000 \$81,035,000

\$2,065,000

\$2,065,000 IN 2020

3.00%

2016 3.00%-3.25%

2020 BUDGET FOR SULLIVAN COUNTY STATEMENT OF DEBT - AS OF DECEMBER 31, 2019 - BONDS

CAPITAL PROJECT PLANS AUTHORIZED BUT UNISSUED

	AS C	OF 12/31/18		12/31/2019
PROJECT		RE	SOLUTION	
PUBLIC SAFETY COMMUNICATIONS UPGRADE	\$	960	74-13 \$	960
HIGHWAY/BRIDGE CONSTRUCTION	\$	3,875	451-14 \$	3,875
BRIDGE RECONSTRUCTION	\$	6,000,000	499-17 \$	-
ROAD RECONSTRUCTION	\$	2,000,000	498-18	
RECONSTRUCT BUILDINGS/FACILITIES	\$	1,860,000	499-18	
STOLOFF BUILDING AND LAND PURCHASE	\$	950,000	500-18	
TOTAL	\$	10,814,835	\$	4,835

^{**}CREATED ON 10/8/19**

DEBT PAYMENTS BY YEAR

YEAR	AMOUNT
2020	\$ 8,810,000.00
2021	\$ 9,070,000.00
2022	\$ 9,360,000.00
2023	\$ 8,310,000.00
2024	\$ 8,525,000.00
2025	\$ 5,995,000.00
2026	\$ 6,125,000.00
2027	\$ 5,525,000.00
2028	\$ 5,645,000.00
2029	\$ 5,770,000.00
2030	\$ 5,895,000.00
2031	\$ 3,995,000.00
2032	\$ 4,080,000.00
2033	\$ 4,170,000.00
2034	\$ 4,260,000.00
2035	\$ 4,360,000.00
2036	\$ 4,455,000.00
2037	\$ 4,105,000.00
2038	\$ 4,195,000.00
2039	\$ 3,455,000.00
2040	\$ 3,550,000.00
2041	\$ 3,645,000.00
2042	\$ 3,745,000.00
2043	\$ 3,850,000.00
2044	\$ 3,955,000.00
2045	\$ 4,065,000.00
2046	\$ 4,175,000.00

\$ 143,090,000.00



DEPARTMENT SUMMARIES



Elected Officials



A1185 Coroners

Department Description

The Sullivan County Coroner's Office is responsible to make inquiry into unnatural deaths within the County, as well as to make inquiry into deaths natural or unnatural occurring to an inmate of a correctional facility in Sullivan County.

The Coroner's Office is comprised of 4 elected officials who are responsible for the investigation of deaths occurring in Sullivan County. Their work requires them to be on call 24 hours a day, 365 days a year. The Coroner's are paid on a per diem basis when engaged, use their personal vehicles and are reimbursed for mileage.

The Coroner's Office is responsible for determining the manner of death in cases in which the death is due to:

- Homicide or suspected homicide, or any death caused by violence
- Suicide or suspected suicide
- Accidental death, no matter what the nature of the accident, or when the accident occurred, whether it be one minute or one year preceding death including any death resulting from an injury or fall
- Deaths in public places of apparently healthy people without the attendance of a physician.
- All deaths occurring in an Emergency Department or Urgent Care Facility
- Poisoning or suspected poisoning
- Occupational hazard
- Drugs
- Hospital deaths occurring within 24 hours of admittance or discharge
- Acute alcoholism
- All deaths occurring in an operating room
- All D.O.A. where no physicians diagnosis can be ascertained
- All prisoners or those in police custody

The Sullivan County Coroners receives a small amount of reimbursement from the State for autopsies, but is generally County share. The Sullivan County Coroners is mandated by County Law Article 17a, and all duties are listed in section 671.

Core Services

In the course of their duties, the Coroner's direct the tasks of many forensic professionals with whom the Coroner's Office subcontracts. These professionals include investigators, pathologists, toxicologists, technicians, physicians, and local funeral homes.

Some of the tasks the Coroner performs are:

- Initiating investigations at crime scenes to determine cause of death
- Assisting in the collection of physical and pathological evidence
- Requesting and studying the medical histories of the deceased to aid in the cause and manner of death
- Conferring with public health and law enforcement agencies
- Conducting preliminary examinations to locate signs of trauma
- Completing death certificates including cause and manner of death

- Interviewing witnesses who were present at the time of death
- Completing reports required to perform investigations or finalize cases.
- Testifying in court.
- Ordering and attending autopsies
- Notification of next of kin
- Communication with various agencies including DFS, CPS and other County Agencies

The Coroner's are aided by a dedicated assistant who endeavor's to make their jobs easier and more rewarding. The Coroner's Assistant is responsible for the daily operations of the office, filing and preparing paperwork, reports and vouchers, maintain and ordering of supplies. The Coroner's Assistant works part time in the Coroner's Office and Part time in the County Clerk's Office. All costs related to the Coroner's Assistant are split between the two Offices.

Position Summary

Position Name	Amended 2019	Requested 2020	Recomm 2020	Adopted 2020
Administrative Secretary	0	1	0	0
Coroner	4	4	4	4
Coroner/County Clerk's Aide	0.58	0	0.58	0.58
Grand Total	4.58	5	4.58	4.58

Revenue	FY2017 Actual	FY2018 Actual	FY2019 Amended	FY2020 Adopted
Departmental Revenue	0	0	0	0
State Aid	0	0	3,000	3,000
Total Revenue	0	0	3,000	3,000
Expenditures	FY2017 Actual	FY2018 Actual	FY2019 Amended	FY2020 Adopted
Personal Services	43,500	58,549	65,734	68,639
Employment Benefits	90,315	108,556	121,221	125,477
Contract Services	239,751	265,005	252,988	255,330
Fixed Equipment	0	0	0	0
Total Expenditures	373,566	432,110	436,943	446,446



A1165 District Attorney

Department Description

The Sullivan County District Attorney's Office prosecutes all criminal cases that occur within Sullivan County. The Office also handles all criminal appellate cases in both State and Federal Courts.

The Office is committed to ensuring that offenders are held accountable and responsible for their criminal conduct. It is also committed to assuring that the victims' voices are heard throughout the course of the criminal process. It is their duty and obligation to protect the innocent, enhance public safety and make our streets and homes safe and secure for the citizens of the county.

The Sullivan County District Attorney's Office receives State aid in the form of grants for Stop DWI, DA Salary Reimbursement and Aid to Prosecution. In addition, the District Attorney expenses related to the Fraud Investigation Team and Family Violence Response Team are being reimbursed through a revenue stream from the Department of Family Services, with reimbursement from state and federal sources. The office is mandated by County Law 700 & N.Y. Const. art. XIII, §13.

Core Services

Functions of the District Attorney's Office include:

- Prosecution and investigation of all criminal offenses in Sullivan County, NY
- Crime prevention, through public education and public speaking at schools and community gathering to educate and make residents aware of matters of public importance which impact their safety

The budget for the District Attorney consists primarily of personal services and employee benefits. A small amount of funding is used for office supplies, travel/county fleet chargebacks, postage, and printing.

Position Summary

Position Name	Amended 2019	Requested 2020	Recom 2020	Adopted 2020
Administrative Specialist	2	2	2	2
Asst District Attorney I	1	1	1	1
Asst District Attorney II	1	1	1	1
Asst District Attorney III	1	1	1	1
Asst District Attorney IV	1	1	1	1
Asst District Attorney V	1	1	1	1
Asst District Attorney VI	1	1	1	1
Asst District Attorney VII	1	1	1	1
Asst District Attorney VIII	1	1	1	1
Asst District Attorney IX	1	1	1	1
Asst District Attorney X	1	1	1	1
CAC Coordinator	1	1	1	1
Conf Sec District Attorney	1	1	1	1
Crime Victim Svs Advocate	0	1	1	1
District Attorney	1	1	1	1
District Attorney Inv	4	4	4	4
Task Force Officer	1	1	1	1
Grand Total	20	21	21	21

Revenue	FY2017 Actual	FY2018 Actual	FY2019 Amended	FY2020 Adopted
Departmental Income	63,732	473,424	205,223	298,602
State Aid	126,158	141,197	121,756	121,756
Federal Aid	30,381	3,652	0	89,731
Total Revenue	220,271	618,273	326,979	510,092
Expenditures	FY2017 Actual	FY2018 Actual	FY2019 Amended	FY2020 Adopted
Personal Services	1,143,875	1,285,001	1,349,653	1,549,204
Employment Benefits	425,804	541,947	595,403	698,949
Contract Services	200,869	224,427	197,533	109,502
Fixed Equipment	0	0	0	0
Total Expenditures	1,770,546	2,051,375	2,142,589	2,357,655



A1010 Legislature

Department Description

The Sullivan County Legislature is the governing body for the County. It consists of nine elected legislators, one of which serves as the Chairman and another who serves as the Vice Chairman.

The Legislature is responsible for setting County policy, creating local laws and passing resolutions. The full board of legislators meets once a month (every third Thursday); standing committee meetings occur on the first and second Thursday of each month. The Sullivan County Legislature receives no outside funding and is 100% County cost. It is required by the Sullivan County Charter.

Core Services

Functions of the Sullivan County Legislature include:

- Establishment of County Policy
- Authorization of resolutions
- Establishment of local laws
- County redistricting as per state law

The budget for the Legislature consists primarily of personal services and employee benefits. A small amount of funding is used for office supplies, travel/county fleet chargebacks, postage, and printing.

Position Name	Amended 2019	Requested 2020	Recom 2020	Adopted 2020
Chairperson of Legislature	1	1	1	1
Clerk to Legislature	1	1	1	1
Legislative Sec	1	1	1	1
Legislator	8	8	8	8
Totals	11	11	11	11

Revenue	FY2017 Actual	FY2018 Actual	FY2019 Amended	FY2020 Adopted
Departmental Income	30	740	0	0
State Aid	0	0	0	0
Federal Aid	0	0	0	0
Total Revenue	30	740	0	0
Expenditures	FY2017 Actual	FY2018 Actual	FY2019 Amended	FY2020 Adopted
Personal Services	329,747	326,151	328,626	376,526
Employment Benefits	228,133	242,137	255,271	299,044
Contract Services	31,382	25,200	47,401	37,487
Fixed Equipment	0	0	0	0
Total Expenditures	589,262	593,489	631,298	713,057



A3110 Sheriff

Department Description

It is the mission of the Sullivan County Sheriff's Office to provide professional, high quality and effective law enforcement services in partnership with criminal justice entities, county, local government and the public. We believe that our work has a vital and positive impact on the quality of life in our communities.

To demonstrate our commitment to our profession both on and off duty, we subscribe to the following values:

- Pride The Sheriff's Office recognizes that its employees are the vital component to the successful
 delivery of police, correctional and civil law enforcement services. We believe that we can achieve our
 highest potential by actively involving our employees in problem solving and improving the services we
 provide, by taking ownership and pride in our delivery of services.
- Integrity Integrity is defined as being honest, moral, upright and sincere. Public trust can only exist with our exhibiting integrity and respect as individuals and as an organization. The foundation of the Sheriff's Office is the high level of integrity of its employees and the courage of its management to hold employees to that standard.
- *Professionalism* Recognizing the changing and diverse needs of the community, the Sheriff's Office promotes and encourages a policy of individual and organizational professional excellence which is delivered and enhanced through continuing education and regular training.
- Fairness Members shall uphold laws in an ethical, impartial, courteous and professional manner while respecting the rights and dignity of all persons. We shall strive to achieve a balance in the exercise of our powers which reflects both the spirit and the letter of the law.

The Sullivan County Sheriff's Office receives some outside funding through grants, forfeitures and fees, however, the allowable uses for these funds are limited. Primarily, the Sheriff's Office is funded directly from the County.

The Sheriff's Office provides road patrol as required by the Sullivan County Charter. The Civil department is mandated under NYS County Law. The County Jail is mandated by the State and overseen by the NYS Commission on Corrections. Operations at the Jail are very strictly regulated and it is the only department under the Sheriff that has mandated staffing levels.

Core Services

Functions of the Sullivan County Sheriff's Office include:

- Patrol Tasks include but are not limited to road patrols, investigations, youth outreach, and responding to emergency requests.
- Civil Tasks include but are not limited to collection of fees, poundage and expenses with respect to all civil processes, and enforcement of civil arrest warrants.
- Security Provide security at County facilities including the Government Center in Monticello and Travis Building/Family Services in Liberty
- Corrections/Jail Receive and safely keep all prisoners lawfully committed to his custody; maintain facility
 and staffing in accordance with rules and regulations as established by the NYS Commission on
 Corrections

Position Name	Amended 2019	Requested 2020	Recom 2020	Adopted 2020
	SH - Patrol			
Chief Dep Patrol Div/Int	1	1	1	1
Affairs	1	1	T	1
Dep Sheriff	42	42	42	42
Dep Sheriff Corporal	4	4	4	4
Dep Sheriff Lieutenant	2	2	2	2
Dep Sheriff Sergeant	9	9	9	9
Emerg Svcs Dispatcher	2	2	2	2
SH – Patrol Total	60	60	60	60
	SH – Civil			
Account Clerk/Typist	1	1	1	1
Civil Dep	1	1	1	1
Conf Sec Sheriff	1	1	1	1
Jail Administrator	0.2	0.2	0.2	0.2
Sheriff	1	1	1	1
Shfs Dept Accounts Payable	1	1	1	1
Coord	1	1	1	
Sr Account Clerk/Typist	6	6	6	6
Sr Fiscal Administrative	1	1	1	1
Officer	1	1	1	
Undersheriff	1	1	1	1
SH – Civil Total	13.2	13.2	13.2	13.2
	SH - Security			
Correction Corporal	1	1	1	1
Correction Officer	7	7	7	7
SH – Security Total	8	8	8	8
	SH – Jail			
Cook	2	2	2	2
Cook Mgr	1	1	1	1
Correction Captain	1	1	1	1
Correction Corporal	8	8	8	8
Correction Lieutenant	1	1	1	1
Correction Officer	82	82	82	82
Correction Sergeant	7	7	7	7
Food Svc Helper	2	2	2	2
Jail Administrator	0.8	0.8	0.8	0.8
Nurse Practitioner	1	1	1	1
Physician	1	1	1	1
Registered Professional Nurse	5	5	5	5
Sr Account Clerk/Typist	1	1	1	1
Supvr Jail Nursing Svcs	1	1	1	1
SH – Jail Total	113.8	113.8	113.8	113.8

Revenue	FY2017 Actual	FY2018 Actual	FY2019 Amended	FY2020 Adopted
Departmental Income	1,218,653	1,564,063	1,604,190	1,848,431
State Aid	0	5,378	2,000	4,000
Federal Aid	0	39,269	193,500	188,000
Total Revenue	1,267,703	1,608,710	1,799,690	2,040,431
Expenditures	FY2017 Actual	FY2018 Actual	FY2019 Amended	FY2020 Adopted
Personal Services	11,632,329	12,311,197	12,598,470	13,321,250
Employment Benefits	6,188,557	6,736,968	12,598,470	7,065,988
Contract Services	2,161,583	2,199,772	2,747,860	2,661,925
Fixed Equipment	163,293	201,755	311,292	255,000
Total Expenditures	20,145,762	21,449,692	22,736,969	23,304,163



A1410 County Clerk's Office/ A1460 Records Management

Department Description

The mission of the County Clerk's Office is to provide the public at large, as well as users, with cost effective and efficient delivery of services, and provide said services in a timely and courteous manner.

It is composed of two distinct units, the Main Unit and the Department of Motor Vehicles. The County Clerk also oversees the Office of Records Management. The County Clerk Main Unit is the Constitutional office for recordings and filings. The Department of Motor Vehicle is the County's local agent for the NYS Department of Motor Vehicles. The Office of Records Management is responsible for storing all records, and coordinating the maintenance and destruction of records according to State Laws.

The County Clerk's Office receives funding from several sources of revenue, including fees for transactions such as filings, recordings, permits, licenses, and registrations. The County Clerk's Office Main Unit is mandated by the New York State Constitution. The Department of Motor Vehicles and the Office of Records Management are not mandated.

Core Services

Functions of the County Clerk Main Unit include:

- Filing and recording of official records and documents including deeds, real property proceedings, maps, and civil proceedings
- Processing and issuing passports
- Processing and issuing pistol permits
- Notary services
- Precious gems law
- Administers F.A.V.O.R. program
- Issuance of peddlers permits
- Issuance of DBA
- Naturalization documents

Functions of the Department of Motor Vehicles include:

 Responsibilities related to all transactions and services related to the NYS Department of Motor Vehicles, including driver's license transactions, vehicle registration, issuance of license plates, etc.

Functions of the Records Management Department include:

Systematic maintenance, retrieval, and disposing of records in accordance with NYS Archives

Position Summary

Position Name	Amended 2019	Requested 2020	Recom 2020	Adopted 2020		
	CC Main Uni	t				
Coroner/County Clerks Aide	0.42	0	0.42	0.42		
County Clerk	1	1	1	1		
County Clerk Worker I	6	6	6	6		
County Clerk Worker II	4	4	4	4		
County Clerk Worker III	2	2	2	2		
Deputy County Clerk I	1	1	1	1		
Fiscal Administrative Officer	1	1	1	1		
CC Main Unit Totals	15.42	15	15.42	15.42		
	CC DMV					
County Clerk Worker I	4	4	4	4		
County Clerk Worker II	5	5	5	5		
County Clerk Worker III	2	2	2	2		
Dept of Motor Vehicle Admin	1	1	1	1		
CC DMV Totals	12	12	12	12		
	Records Management					
Records Mgt Survey Tech	2	2	2	2		
Records Management Totals	2	2	2	2		
Grand Totals	29.42	29	29.42	29.42		

Revenue	FY2017 Actual	FY2018 Actual	FY2019 Amended	FY2020 Adopted
Departmental Revenue	1,678,258	1,633,893	1,636,175	1,573,675
State Aid	21,088	30,444	0	0
Total Revenue	1,699,346	1,664,337	1,636,175	1,573,675
Expenditures	FY2017 Actual	FY2018 Actual	FY2019 Amended	FY2020 Adopted
Personal Services	1,178,532	1,179,163	1,233,754	1,366,761
Employment Benefits	741,877	806,079	846,937	910,177
Contract Services	330,603	137,075	160,611	145,114
Fixed Equipment	0	0	0	0
Total Expenditures	2,251,012	2,122,318	2,241,302	2,422,552



A1325-1330 Treasurer

Department Description

The mission of the Sullivan County Treasurer is to collect and enforce delinquent taxes efficiently, effectively and in a fair manner to the public; and to manage the County's finances, help the County's fiscal records and help formulate policy for fiscal matters, spending and debt management.

The County Treasurer is statutorily the Chief Fiscal Officer of the County and the real property delinquent tax collection and enforcement officer. The office is comprised of several departments: accounting, real property tax collection, real property tax administration, room tax enforcement, and solid waste revenue collection.

The Sullivan County Treasurer's Office receives funding through buyer premiums collected from the public auction of properties, as well as administrative fees assessed for processing and advertising delinquent properties. The User Fee Unit is funded through the County's Refuse and Garbage Fund and thus is not charged to the General Fund. The Sullivan County Treasurer's Office is mandated by the County charter.

Core Services

The functions of the Sullivan County Treasurer's Office are numerous.

They include:

1325-14 - Accounting Department

- o Maintain General Ledger Accounts
- o Process all County payables
- o Maintain Federal and State Receivables
- Cash Management, Receipts and all bank reconciliations
- o Prepare Annual Financial reports required by the State and Federal Government
- Manage all aspects of County debt
- Assist all County Departments in analysis, reconciliations and all year-end processes

1325-15 - Room Tax

 Create and maintain all Room Tax Facilities and records as well as process all quarterly room tax returns and payments

1330-204 - Real Property

- Assist all interested parties regarding delinquent taxes for 15 Towns and 12 School Districts, in person, by phone, fax and email
- o Maintain annual Tax Rolls for 15 Towns
- o Prepare Tax Installment Contracts and post daily receipts for the same
- o Post daily receipts to unpaid tax and installment software
- Prepare and file all lists and documents required under RPTL Article Eleven starting with the filing of a
 List of Delinquent Taxes 10 months after lien date and concluding with foreclosure
- o Prepare deeds and other required documents for tax-acquired property
- Abstractor prepares standard searches for each parcel contained on List of Delinquent Taxes
- o Property Examiner researches all of the parcels contained on the List of Delinquent taxes

1330-205 - Solid Waste User Fee Unit

- Maintain and record all Landfill Accounts receivables, inclusive of the monthly billing to haulers, annual compliance policies, and daily hauler activity.
- o Prepare and maintain hauler license/user permit renewal applications

Position Name	Amended 2019	Requested 2020	Recom 2020	Adopted 2020
	TR - Accounting			
County Treasurer	0.4	0.4	0.4	0.4
Deputy County Treasurer	0.4	0.4	0.4	0.4
Fiscal Admin Officer	0	1	0	1
Senior Accountant	1	1	1	1
Senior Fiscal Admin Officer	1	1	1	1
Staff Accountant	1	0	1	0
TR Accounting Totals	3.8	3.8	3.8	3.8
TR-	 Room Tax Collec 	tion		
County Treasurer	0.1	0.1	0.1	0.1
Deputy County Treasurer	0.1	0.1	0.1	.01
Junior Accountant	1	1	1	1
TR – Room Tax Collection Totals	1.2	1.2	1.2	1.2
	Property Tax Unit			
Abstractor	1	1	1	1
County Treasurer	0.4	0.4	0.4	0.4
Deputy County Treasurer	0.4	0.4	0.4	0.4
Prop Tax Supvr/Tax Enforce Coord	1	1	1	1
Real Prop Exam/Appraiser	1	1	1	1
Real Prop Tax Svcs Specialist	1	1	1	1
Tax Clerk II	1	1	1	1
Tax Clerk III	1	1	1	1
Property Tax Unit Totals	6.8	6.8	6.8	6.8
	User Fee Unit			
County Treasurer	0.1	0.1	0.1	0.1
Deputy County Treasurer	0.1	0.1	0.1	0.1
Junior Accountant	1	1	1	1
User Fee Unit Totals	1.2	1.2	1.2	1.2
Grand Totals	13	13	13	13

Revenue	FY2017 Actual	FY2018 Actual	FY2019 Amended	FY2020 Adopted
Departmental Income	1,184,671	1,089,147	1,317,950	966,267
State Aid	0	0	0	0
Federal Aid	0	0	0	0
Total Revenue	1,184,671	1,089,147	1,317,950	966,267
Expenditures	FY2017 Actual	FY2018 Actual	FY2019 Amended	FY2020 Adopted
Personal Services	687,422	713,831	720,335	764,767
Employment Benefits	445,232	476,753	479,747	499,438
Contract Services	706,726	497,313	810,298	424,888
Fixed Equipment	0	0	0	0
Total Expenditures	1,839,381	1,687,897	2,010,380	1,689,093



Legislative Appointments



A1450 Board of Elections

Department Description

The Sullivan County Board of Elections' mission is to afford every eligible person in Sullivan County the opportunity to vote in all Elections for which they are qualified to vote in, according to Federal and State constitutional mandates.

The BOE receives its revenues primarily from local tax dollars. The BOE continues to make every effort to save money, solicit grant funds and keep all legislators apprised of the ever rising cost of running elections.

Sullivan County Board of Elections is a mandated office. All functions of the BOE are mandated by the Federal and NY State Constitutions and Election Laws.

The function of the Board of Elections is to provide residents that qualify, with the opportunity to vote is a professional process required by the Federal and State Governments.

Position Name	Amended 2019	Requested 2020	Recom 2020	Adopted 2020
Comm Elections	2	2	2	2
Dep Comm Elections	2	2	2	2
Senior Clerk	2	2	2	2
Grand Total	6	6	6	6

Revenue	FY2017 Actual	FY2018 Actual	FY2019 Amended	FY2020 Adopted
Departmental Income	8,469	7,758	6,500	6,500
State Aid	7,576	0	80,000	0
Federal Aid	0	0	0	0
Total Revenue	16,045	7,758	86,500	6,500
Expenditures	FY2017 Actual	FY2018 Actual	FY2019 Amended	FY2020 Adopted
Personal Services	357,440	391,713	388,774	427,974
Employment Benefits	148,812	169,666	169,279	168,246
Contract Services	114,265	94,350	237,468	225,990
Fixed Equipment	0	45,000	106,500	0
Total Expenditures	620,518	700,729	902,021	822,210



A8040 Human Rights Commission

Department Description

The mission of the Human Rights Commission, created in October of 2005, is to foster good relationships among communities and groups of people in Sullivan County.

The Human Rights Commission has nine members, all of whom are appointed by the Sullivan County Legislature. The County maintains one part time employee who is responsible for day to day tasks associated with the Commission, such as receiving calls, e-mails, complaints, etc.

The Human Rights Commission receives no outside funding and is 100% County share. It is a non-mandated office.

Core Services

Functions of the Human Rights Commission include:

- Foster mutual respect and understanding in the general population for the rights of all persons in Sullivan County
- Encourage equality of treatment for, and discourage discrimination against, a person on the basis of race, color, religion, creed, national origin, gender, age, disability, actual or perceived sexual orientation/preference, marital status, or criminal conviction only to the extent provided by Correction Law 752
- Inquire into incidents of tension and conflict among or between various racial, religious and nationality groups and to act to relieve this tension
- · Conduct and recommend programs in education to increase goodwill among inhabitants of the county
- Receive complaints of alleged discrimination because of race, color, religion, creed, national origin, gender, age, disability, actual or perceived sexual orientation/preference, marital status, or criminal conviction only to the extent provided by Correction Law 752 and to attempt to resolve such conflicts through direct intervention or referral.

Position Name	Amended 2019	Requested 2020	Recom 2020	Adopted 2020
Exec Dir Human Rights Comm	1	1	1	1
Grand Total	1	1	1	1

Revenue	FY2017 Actual	FY2018 Actual	FY2019 Amended	FY2020 Adopted
Departmental Income	0	0	0	0
State Aid	0	0	0	0
Federal Aid	0	0	0	0
Total Revenue	0	0	0	0
Expenditures	FY2017 Actual	FY2018 Actual	FY2019 Amended	FY2020 Adopted
Personal Services	28,388	33,516	34,035	34,296
Employment Benefits	7,307	8,166	13,489	8,328
Contract Services	7,186	2,618	11,184	10,000
Fixed Equipment	0	0	0	0
Total Expenditures	42,881	44,301	58,708	52,624



A1230 County Manager

Department Description

The County Manager is the full-time Chief Executive and Administrative Head of the County of Sullivan. He is responsible for the supervision of all county departments, offices, agencies and administrative units, except as otherwise provided by New York State law or the County Charter. The County Manager also serves as the Chief Budget Officer and is responsible for the preparation of the operating and capital budgets for the County.

The County Manager's Office receives no outside funding and is 100% County cost. It is mandated by the Sullivan County Charter and Administrative Code.

Core Services

Functions of the Sullivan County Manager's Office include:

- Supervision of all county departments, offices, agencies and administrative units, except as otherwise provided by New York State law or the County Charter
- Serves as Chief Budget Officer and is responsible for preparing the Tentative Operating Budget annually in conjunction with the Office of Management and Budget
- Identifies areas of operations where efficiencies may be achieved and implement proper mechanisms to achieve these efficiencies
- Attend all monthly meetings of the Sullivan County Legislature and its Standing Committees
- Execute directives and contracts for the provision of services in line with the policies set forth by the Sullivan County Legislature
- Executive Assistant serves as FOIL officer and provides all documentation requested under the Freedom of Information Law

Position Name	Amended 2019	Requested 2020	Recom 2020	Adopted 2020
Assistant County Manager	1	1	1	1
County Manager	1	1	1	1
Deputy County Manager	1	1	1	1
Director of Communications	1	1	1	1
Exec Asst to County Manager	1	1	1	1
Marketing Outreach Coord	1	1	1	1
Student Intern	1	1	1	1
Totals	7	7	7	7

Revenue	FY2017 Actual	FY2018 Actual	FY2019 Amended	FY2020 Adopted
Departmental Income	181	334	0	79,000
State Aid	0	0	0	0
Federal Aid	0	0	0	0
Total Revenue	181	334	0	79,000
Expenditures	FY2017 Actual	FY2018 Actual	FY2019 Amended	FY2020 Adopted
Personal Services	314,244	364,699	451,174	523,941
Employment Benefits	109,473	151,232	200,467	232,589
Contract Services	203,427	196,809	190,178	155,108
Fixed Equipment	0	0	0	0
Total Expenditures	627,145	712,740	841,819	911,638



A1420 County Attorney

Department Description

The County Attorney is the County's civil counsel. The County Attorney's Office represents the County, its entities and, with respect to conduct in their governmental capacities, all of the County's officials, officers and employees.

The County Attorney may be compared to the General Counsel of a private corporation or to the Corporation Counsel of a City. With the exception of matters handled by the County's Family Services Attorneys, who report to the Commissioner of Family Services, the County Attorney's Office, either directly, or through of-counsel relationships, is responsible for all of the County's civil legal work.

The County Attorney's Office receives no funding from outside agencies; however, it does receive funding through chargebacks to other County agencies.

The position of County Attorney is required by the County Charter, which further stipulates that the individual appointed as County Attorney work full time for the County and have no outside employment. The County Attorney has a fixed term coinciding with the term of the Legislature.

Core Services

Functions of the County Attorney's Office include:

- Advising and representing the County Legislature, County Manager, Commissioners, Department Heads and County employees
- Provide daily general legal services to County officials, divisions, departments and employees
- Preparation and review of Resolutions
- Preparation of Local Laws to accommodate the changing needs of the County
- Review of contracts, preparation of contracts
- Assisting departments with respect to disciplinary matters, including, prosecution and settlement
- Assistance with real property issues including tax foreclosures, tax certioraris, bankruptcies, environmental and tax exemption claims
- Litigation
- Coordination with the County Manager to update policies and the Code

Position Name	Amended 2019	Requested 2020	Recom 2020	Adopted 2020
Administrative Secretary	1	1	1	1
Asst County Attorney I	2	2	2	2
Conf Sec County Attorney	1	1	1	1
County Attorney	1	1	1	1
Deputy County Attorney	1	1	1	1
Spec Counsel Workers Comp	1	1	1	1
Totals	7	7	7	7

Revenue	FY2017 Actual	FY2018 Actual	FY2019 Amended	FY2020 Adopted
Departmental Income	37,436	1,515	37,006	37,006
State Aid	0	0	0	0
Federal Aid	0	0	0	0
Total Revenue	37,436	1,515	37,006	37,006
Expenditures	FY2017 Actual	FY2018 Actual	FY2019 Amended	FY2020 Adopted
Personal Services	493,098	500,314	539,375	546,246
Employment Benefits	234,779	223,616	214,880	264,578
Contract Services	382,792	395,581	305,997	300,547
Fixed Equipment	0	0	0	0
Total Expenditures	1,110,669	1,119,510	1,060,252	1,111,371



A1320 Audit and Control

Department Description

The mission of the Office of Audit and Control is to fulfill the duties set forth in the Charter and Administrative Code.

One of the major responsibilities is to audit and process all lawful claims or charges against the County or against funds for which the County is responsible. It is also to promote accountability throughout the County government. Audit provides and will continue to provide various types of audit functions and services to all of our County departments as well as to the taxpayers of Sullivan County by keeping watchful eyes on expenditures that flow through our office. Audit serves the public interest by providing the Legislature, County Manager and other county management with reliable information, unbiased analysis and objective recommendations.

The Office of Audit and Control receives no outside funding and is 100% County cost. It is mandated by the County Charter.

Position Summary

Position Name	Amended 2019	Requested 2020	Recom 2020	Adopted 2020
Accounts Payable Coord	2	2	2	2
Audit Clerk	1	1	1	1
County Auditor	1	1	1	1
Sr Audit Clerk	2	2	2	2
Staff Auditor	1	1	1	1
Grand Totals	7	7	7	7

Revenue	FY2017 Actual	FY2018 Actual	FY2019 Amended	FY2020 Adopted
Departmental Income	32,327	0	0	0
State Aid	0	0	0	0
Federal Aid	0	0	0	0
Total Revenue	32,327	0	0	0
Expenditures	FY2017 Actual	FY2018 Actual	FY2019 Amended	FY2020 Adopted
Personal Services	321,509	353,467	359,246	379,136
Employment Benefits	211,574	258,306	267,781	272,694
Contract Services	171,997	172,510	170,956	129,766
Fixed Equipment	0	0	0	0
Total Expenditures	705,081	784,283	797,983	781,596



Division of Public Works



A5610 Sullivan County International Airport

Department Description

The mission of the Sullivan County International Airport is to provide safe and convenient general and commercial aviation access to the County.

The Sullivan County International Airport Unit operates and maintains the Airport in conformance with the FAA Advisory Circulars, CFR Part 139 currently detailed in the Airport Certification Manual, the Airport Policy Manual, the Airport Security Plan, the FAA NYADO Sponsor's Guide and the FAA and NYSDOT Grant Assurances. They meet all requirements from the NYSDEC, National Weather Service (NWS), and Homeland Security, and provide weather observation data utilized by National Weather Service Binghamton office.

The Sullivan County International Airport receives outside funding for specific projects in the form of grants and programs from the Federal Government and the State. Funding formulas vary by program. It is a non-mandated department, however, as per resolution number 248-97, the County signed a Master Agreement with the FAA to operate the facility as an airport.

The Sullivan County International Airport provides airport facility and services to local and transient, corporate and private aircraft, as well as offering businesses and the public an access to Sullivan County through aviation.

Position Name	Amended 2019	Requested 2020	Recom 2020	Adopted 2020
Airport Attendant	0	1	0	0
Airport Superintendent	1	1	1	1
Laborer I	1	1	1	1
Weather Observer	3	3	3	3
Weather Observer PD	1	0	0	0
Grand Total	6	6	5	5

Revenue	FY2017 Actual	FY2018 Actual	FY2019 Amended	FY2020 Adopted
Departmental Income	65,010	89,148	474,461	460,600
State Aid	0	0	0	0
Federal Aid	0	0	0	0
Total Revenue	65,010	89,148	474,461	460,600
Expenditures	FY2017 Actual	FY2018 Actual	FY2019 Amended	FY2020 Adopted
Personal Services	133,915	192,398	257,497	244,667
Employment Benefits	100,449	116,302	183,247	157,964
Contract Services	137,620	443,658	480,591	351,225
Fixed Equipment	0	0	195,000	26,600
Total Expenditures	371,983	851,358	1,209,335	780,456



A6610 Weights and Measures

Department Description

The mission of Public Works Weights and Measures is to monitor trades in which goods are sold by weight and volume.

This office provides inspections to gas pumps, scales and other equipment utilized in measuring the quantities and qualities of goods to be sold.

Public Works Department of Weights and Measures receives no outside funding. The department is mandated by the NYS Department of Agriculture and Markets.

Position Summary

Position Name	Amended 2019	Requested 2020	Recom 2020	Adopted 2020
Municipal Dir Weights and Measures	1	1	1	1
Grand Total	1	1	1	1

Revenue	FY2017 Actual	FY2018 Actual	FY2019 Amended	FY2020 Adopted
Departmental Income	2,235	2,069	3,000	3,000
State Aid	0	0	0	0
Federal Aid	0	0	0	0
Total Revenue	2,235	2,069	3,000	3,000
Expenditures	FY2017 Actual	FY2018 Actual	FY2019 Amended	FY2020 Adopted
Personal Services	54,555	54,655	54,755	55,926
Employment Benefits	28,238	29,571	25,195	25,746
Contract Services	25,889	4,803	5,975	5,925
Fixed Equipment	0	0	0	0
Total Expenditures	108,682	89,029	85,925	87,597



D3310-9998 County Road Fund

Department Description

The mission of the County Road Fund organizations is to maintain the County's network of highway infrastructure.

The County Road Fund includes all departments within Public Works whose focus is to maintain the County's system of highways and bridges. Departments include:

Sign Shop/Traffic Control:

Sullivan County Public Works operates a Sign Shop in Barryville which fabricates and installs road signs, as well as stripes highways, parking lots, etc. This work is done not only for County signs and highways but the work is contracted out to other municipalities as well. Staff assigned to this operation are also involved in snow removal. The sign shop receives no outside funding. It is a non-mandated program.

Engineering:

The Sullivan County Public Works Engineering Department is divided into several units to provide a multitude of functions. These units include Bridges, Buildings, Highways, and Lands & Claims/Permits. While the individual units work together, each also requires staff with specialized skills in order to perform its unique functions. The Engineering Department provides support for the DPW Operations staff through engineering assessment and design services for all County infrastructures, inclusive of but not limited to the County's 400 miles of highways, 400 bridges and 100 buildings. This includes the provision for construction oversight and materials testing. They also provide support to other County Departments for a variety of projects on request, such as the assistance provided to Emergency Management / Homeland Security with the County wide radio tower project, and the request to provide design services for a federally funded construction project at the Sullivan County Community College. The Engineering Department regularly provides project consultant management on federally and state funded projects. The Engineering Department receives some funding from reimbursements through FEMA, SOME, NYSDOT & FHWA for project administration, design and management. It is a non-mandated program.

Road and Bridge Maintenance:

The Sullivan County Public Works Road and Bridge Maintenance department builds, maintains and repairs the County's approximately 400 miles of highways, 400 bridges, numerous culverts, a variety of retaining walls, diverse drainage structures and other County infrastructure. The Road and Bridge Maintenance department receives no outside funding. It is a non-mandated program.

Snow and Ice Removal:

Public Works Snow and Ice Removal consists of snow and ice control on approximately 400 miles of County highway. Approximately one-half of this mileage is maintained by County forces whereas the remaining half is maintained by towns under contract with the County. The Snow and Ice Removal department receives no outside funding. It is a non-mandated program.

Position Name	Amended 2019	Requested 2020	Recom 2020	Adopted 2020		
Traffic Control						
Assistant Sign Installer	1	1	1	1		
Laborer I	0	1	0	0		
Laborer I Seas	2	2	2	2		
Sign Fabricator	2	2	2	2		
Sign Installer	1	1	1	1		
Sign Shop Supervisor	1	1	1	1		
Traffic Control Totals	7	8	7	7		
	Engine	eering				
Bridge Engineer	1	1	1	1		
Civil Engineer	1	1	1	1		
Engineering Aide	1	1	1	1		
Engineering Tech	2	2	2	2		
Junior Civil Engineer	2	2	2	2		
Engineering Totals	7	7	7	7		
	Road Mai	ntenance				
Bridge Carpenter	2	2	2	2		
Bridge Maintainer I	1	1	1	1		
Bridge Maintainer II	2	2	2	2		
Construction Equipment Op I	12	12	12	12		
Construction Equipment Op II	2	2	2	2		
Construction Equipment Op III	1	1	1	1		
General Construction Spvsr	2	2	2	2		
Hydra Exca Equipment Op	3	3	3	3		
Laborer I	9	10	9	9		
Laborer II	6	6	6	6		
Motor Equipment Operator	10	10	10	10		
Road Maintenance Superintendent	1	1	1	1		
Road Maintenance Spvsr	5	5	5	5		
Welder II	1	1	1	1		
Road Maintenance Totals	57	58	57	57		
Grand Totals	71	73	71	71		

Revenue	FY2017 Actual	FY2018 Actual	FY2019 Amended	FY2020 Adopted
Departmental Income	19,538,801	15,629,916	14,760,145	15,872,858
State Aid	4,272,297	2,829,879	5,088,565	2,600,000
Federal Aid	245,649	220,050	2,156,600	0
Total Revenue	24,056,747	18,679,845	22,005,310	18,472,858
Expenditures	FY2017 Actual	FY2018 Actual	FY2019 Amended	FY2020 Adopted
Personal Services	3,738,307	4,220,496	4,447,868	4,303,374
Employment Benefits	3,247,379	3,585,624	3,624,019	3,708,306
Contract Services	13,129,691	8,322,624	11,370,814	5,779,945
Fixed Equipment	0	0	0	0
Interfund Transfers	3,502,305	3,452,014	3,713,230	3,806,961
Total Expenditures	23,617,682	19,580,758	23,155,931	17,598,586



A1620 Public Works Buildings Department

Department Description

The mission of the Public Works Building Unit is to maintain all county owned facilities and grounds.

The Public Works Buildings Department is responsible for the maintenance and repair of all County owned facilities, including Storm Stations, Radio Towers, the Monticello Government Complex, the Liberty Health and Human Services Complex, Adult Care Center, Courthouse, Jail, Patrol Building, and Bus Garage.

The Building Department receives some outside funding through grants as they become available and are awarded. It is a non-mandated department. Revenue is primarily departmental chargebacks.

Functions of Public Works Buildings Department include maintenance and repair all one hundred-plus County buildings. Work ranges from custodial work to repair and maintenance of plumbing, electrical, heating and cooling systems. Employees also plow and shovel snow, cut the grass and remove the trash.

Position Name	Amended 2019	Requested 2020	Recom 2020	Adopted 2020		
DPW – Gov't Center						
Custodial Supervisor	1	1	1	1		
Maintenance Assistant	1	1	1	1		
Laborer I	1	1	1	1		
DPW – Gov't Center Totals	3	3	3	3		
	DPW – Sher	iff's Complex				
Building Maint Mechanic	2	2	2	2		
DPW – Sheriff's Complex Totals	2	2	2	2		
DPW – Liberty Campus						
Building Maint Mechanic	2	2	2	2		
Custodial Worker	2	2	2	2		
Housekeeping Supvr	1	1	1	1		
Laborer I Seas	1	1	1	1		
Laborer II	1	1	1	1		
DPW – Liberty Campus Totals	7	7	7	7		
	DPW – Mis	sc Locations				
Building Engineer	1	1	1	1		
Building Maint Mechanic	2	2	2	2		
Building Maint Supvsr	1	1	1	1		
Carpenter	1	1	1	1		
Electrician	1	1	1	1		
Facil Bridge Superintendent	1	1	1	1		

Grounds Maint Worker II	1	1	1	1		
Junior Buildings Engineer	1	1	1	1		
Laborer I Seas	1	1	1	1		
Maintenance Assistant	2	3	2	2		
Perm & Envir Compliance Coord	1	1	1	1		
DPW – Misc Locations Totals	13	14	13	13		
	DPW – Adul	t Care Center				
Asst Housekeeping Supvr	1	1	1	1		
Custodial Worker	11	11	11	11		
Maintenance Assistant	1	1	1	1		
DPW – Adult Care Center	13	13	13	13		
	DPW – Co	ourt House				
Custodial Worker	2	2	2	2		
DPW – Court House Totals	2	2	2	2		
DPW – Sheriff – Jail						
Building Maint Mechanic	1	1	1	1		
DPW - Sheriff - Jail Totals	1	1	1	1		
Grand Totals	41	42	41	41		

Revenue	FY2017 Actual	FY2018 Actual	FY2019 Amended	FY2020 Adopted
Departmental Income	3,803,490	2,505,051	2,080,003	2,063,393
State Aid	240,920	301,850	248,225	620,847
Federal Aid	0	0	0	0
Total Revenue	4,044,610	2,806,901	2,328,228	2,684,240
Expenditures	FY2017 Actual	FY2018 Actual	FY2019 Amended	FY2020 Adopted
Personal Services	1,546,696	1,543,776	1,830,685	2,166,938
Employment Benefits	1,029,456	1,104,480	1,275,989	1,477,255
Contract Services	2,111,415	2,499,026	3,239,897	3,032,664
Fixed Equipment	0	1,822,316	307,505	400,000
Total Expenditures	4,687,566	6,969,598	6,654,076	7,076,857



A1490 Public Works Administration

Department Description

The mission of Public Works Administration is to provide administrative support to all other departments within the division.

Public Works Administration receives no outside funding and is a non-mandated office. The budget for this organization includes the salary of the Division Commissioner.

Core Services

Functions of Public Works Administration include:

- Front counter activities
- Answering main phone lines
- Processing of employees' payroll
- Chargeback billing to towns/villages for services such as road striping, SCCC for snow removal and internal departments for Maintenance in Lieu of Rent, etc.
- Labor and equipment tracking for reimbursement from Federal and State sources;
- 428 forms, paperwork for medical leaves and insurance changes
- Capital project tracking; voucher preparation
- Revenue entries
- Federal and State drawdowns for the Airport and Court System reimbursements
- Entry of all operations requisitions and processing of all operations vouchers
- Pricing open bid and State contract purchases; preparing deposits
- Processing inter-department billing for fuel and repairs

Position Name	Amended 2019	Requested 2020	Recom 2020	Adopted 2020
Account Clerk	0	1	0	0
Comm Public Works	1	1	1	1
Dep Comm Public Works –	1	1	1	1
Operations	T	1	1	
Executive Secretary	1	1	1	1
Principal Account Clerk	1	1	1	1
Sr Account Clerk/Typist	3	3	3	3
Grand Total	7	8	7	7

Revenue	FY2017 Actual	FY2018 Actual	FY2019 Amended	FY2020 Adopted
Departmental Income	5,581	9,479	11,450	11,450
State Aid	0	2,500	0	0
Federal Aid	0	0	0	0
Total Revenue	5,581	11,979	11,450	11,450
Expenditures	FY2017 Actual	FY2018 Actual	FY2019 Amended	FY2020 Adopted
Personal Services	403,774	490,928	498,956	501,559
Employment Benefits	230,671	277,033	273,425	307,660
Contract Services	216,064	209,358	311,377	356,175
Fixed Equipment	0	0	0	0
Total Expenditures	850,509	977,320	1,083,758	1,165,394



DM5130 Road Machinery/Shops

Department Description

The mission of the garages and fleet management area of DPW is to inspect, repair, and maintain the county's equipment and vehicle fleets.

Public Works Road Machinery/Shops maintain, repair and inspect Public Works vehicles and equipment as well as vehicles for the Sheriff, Public Health Nursing, Transportation, Solid Waste, Weights and Measures, Emergency Services, etc. This includes over 140 autos, 10 buses, 165 trucks, 55 trailers, 140 pieces of off road construction equipment, as well as numerous plows, mowers and other specialized pieces of equipment and attachments. The road machinery operations of these shops were consolidated to one location, at the Maplewood facility on Route 17B. The Barryville facility will be maintained for the sign shop.

The Road Machinery/Shops department receives no outside funding. It is a non-mandated program.

Position Name	Amended 2019	Requested 2020	Recom 2020	Adopted 2020
Account Clerk	0	1	0	0
Automotive Body Repairer	1	1	1	1
Automotive Equip Attendant	1	2	1	1
Automotive Mechanic	2	2	2	2
Automotive Shop Supvr	1	1	1	1
Equipment Painter	1	1	1	1
Garage Superintendent	1	1	1	1
Master Mechanic	5	5	5	5
Senior Master Mechanic	4	4	4	4
Senior Stockkeeper	1	1	1	1
Stockkeeper	1	1	1	1
Welder I	1	1	1	1
Grand Total	19	21	19	19

Revenue	FY2017 Actual	FY2018 Actual	FY2019 Amended	FY2020 Adopted
Departmental Income	4,827,203	4,375,998	4,658,291	5,219,641
State Aid	0	0	0	0
Federal Aid	0	0	0	0
Total Revenue	4,827,203	4,375,998	4,658,291	5,219,641
Expenditures	FY2017 Actual	FY2018 Actual	FY2019 Amended	FY2020 Adopted
Personal Services	1,035,244	1,027,835	1,140,256	1,167,208
Employment Benefits	841,942	924,820	890,334	955,812
Contract Services	1,585,329	2,035,749	2,068,679	2,182,920
Fixed Equipment	30,102	106,730	2,039,324	793,000
Interfund Transfers	1,050,321	961,768	848,790	693,269
Debt Service	243,168	0	140,759	184,156
Total Expenditures	4,786,107	5,056,902	7,128,142	5,976,365



CL8160 Refuse and Garbage

Department Description

The mission of the Department of Solid Waste is to uphold its commitment to responsive stewardship of the environment through its operations and to promote recycling throughout the County through a combination of outreach, education and enforcement of the County's recycling laws.

Sullivan County Public Works is responsible for the operation and maintenance of Sullivan County's six solid waste convenience stations, including Ferndale, Mamakating, Rockland, Interim Western Sullivan, Highland and Monticello Transfer Stations. It is also responsible for the landfill facility and equipment, waste transport, and a recycling program which includes the Materials Recovery Facility.

Refuse and Garbage receives funding through the collection of tipping fees, as well as the collection of the solid waste access fee which is collected from each parcel in Sullivan County which has the potential to generate solid waste. It is a non-mandated program.

Position Name	Amended 2019	Requested 2020	Recom 2020	Adopted 2020
Building Maint Mechanic	1	1	1	1
Dir Solid Waste Mgt	1	1	1	1
Laborer I Seas	1	1	1	1
Maintenance Asst	1	1	1	1
Recycling Coord	1	1	1	1
Solid Waste Operator	3	3	3	3
Transfer Station Operator	11	11	11	11
Grand Total	19	19	19	19

Revenue	FY2017 Actual	FY2018 Actual	FY2019 Amended	FY2020 Adopted
Departmental Income	13,240,400	14,704,930	11,782,861	11,955,000
State Aid	73,912	17,076	49,000	49,000
Federal Aid	0	0	0	0
Total Revenue	13,314,312	14,722,006	11,831,861	12,004,000
Expenditures	FY2017 Actual	FY2018 Actual	FY2019 Amended	FY2020 Adopted
Personal Services	1,013,074	1,013,060	1,084,131	1,166,752
Employment Benefits	578,927	619,107	625,001	724,080
Contract Services	5,974,222	7,155,670	7,690,168	8,586,026
Fixed Equipment	289,837	51,271	1,227,235	470,000
Total Expenditures	12,798,417	12,923,189	13,619,885	13,139,153



A8810 Sullivan County Veterans Cemetery

Department Description

The Sullivan County Veterans Cemetery budget organization funds the maintenance performed by the Division of Public Works at the Sullivan County Veterans Cemetery in Liberty, NY.

Revenue	FY2017 Actual	FY2018 Actual	FY2019 Amended	FY2020 Adopted
Departmental Income	0	0	0	0
State Aid	0	0	0	0
Federal Aid	0	0	0	0
Total Revenue	0	0	0	0
Expenditures	FY2017 Actual	FY2018 Actual	FY2019 Amended	FY2020 Adopted
Personal Services	0	0	0	0
Employment Benefits	0	0	0	0
Contract Services	6,628	7,807	11,875	15,175
Fixed Equipment	0	0	0	0
Total Expenditures	6,628	7,807	11,875	15,175



A8745 Flood and Erosion Control

Department Description

The Public Works Flood and Erosion Control budget organization funds the contracts between Sullivan County and the Sullivan County Soil and Water Conservation District for stream maintenance, bank stabilization and other field work for flood mitigation.

Revenue	FY2017 Actual	FY2018 Actual	FY2019 Amended	FY2020 Adopted
Departmental Income	0	0	0	0
State Aid	0	0	0	0
Federal Aid	0	0	0	0
Total Revenue	0	0	0	0
Expenditures	FY2017 Actual	FY2018 Actual	FY2019 Amended	FY2020 Adopted
Personal Services	0	0	0	0
Employment Benefits	0	0	0	0
Contract Services	290,573	247,345	330,000	340,000
Fixed Equipment	0	0	0	0
Total Expenditures	290,573	247,345	330,000	340,000



Division of Public Safety



A3020 Public Safety Communications/E-911

Department Description

The mission of Sullivan County 9-1-1 is to provide all residents of and visitors to Sullivan County with professional, expedient and efficient 9-1-1 dispatch services for all Fire, EMS, and Police emergency calls, and to answer all non-emergency calls promptly and courteously and either resolve the caller's issue or refer the caller to the appropriate person or agency who can resolve the issue.

In addition to dispatch of emergency services personnel, Sullivan County 9-1-1 will also handle the dispatch of coroners, utility companies, Medevac, local, state & federal resources. The department acts as the afterhours contact for Division of Public Works related calls. It provides resource management for emergency services agencies & personnel, providing on-scene communications support in the event of a mobile command post activation and staffing the Emergency Operation Center as necessary during major events.

The department receives its revenues primarily from local tax dollars. A modest reimbursement of certain 911 expenses is received from the NYS Department of State as part of the monies collected under the E911 wireless surcharge program. Sullivan County E-911 is a non-mandated service.

Core Services

Functions of Sullivan County E-911 Communications include:

- E911 call taking & dispatch of emergency personnel, utility companies, local, state & federal resources
- After hours contact for DPW related calls
- Resource management for emergency services agencies & personnel.

Position Name	Amended 2019	Requested 2020	Recom 2020	Adopted 2020
Administrative Assistant	1	1	1	1
E-911 Coordinator	1	1	1	1
Emerg Svcs Dispatcher	11	11	11	11
Emerg Svcs Dispatcher PD	2	2	2	2
Emerg Svcs Dispatcher RPT	1	1	1	1
Emerg Svcs Dispatcher Trainee	1	1	1	1
Sr Emerg Svcs Dispatcher	5	5	5	5
Grand Total	22	22	22	22

Revenue	FY2017 Actual	FY2018 Actual	FY2019 Amended	FY2020 Adopted
Departmental Income	266,281	341,296	285,000	305,000
State Aid	265,553	858,642	754,100	150,000
Federal Aid	137	95,437	0	0
Total Revenue	531,971	1,295,375	1,039,100	455,000
Expenditures	FY2017 Actual	FY2018 Actual	FY2019 Amended	FY2020 Adopted
Personal Services	888,254	948,384	1,039,576	1,095,954
Employment Benefits	500,327	536,237	592,433	648,442
Contract Services	128,309	383,614	804,824	273,358
Fixed Equipment	27,027	36,699	118,686	0
Total Expenditures	1,543,917	1,904,934	2,555,519	2,017,754



A3010 Public Safety Administration (Office of Emergency Management)

Department Description

The mission of the Sullivan County Office of Emergency Management and Homeland Security (Public Safety Administration) is to act as the lead agency for the response of county resources to assist all residents and visitors during a natural or manmade disaster and incidents that involve Homeland Security, and to act as the liaison for county government with other Federal, State and Local governments, non-governmental organizations and the New York State Office of Emergency Management (State OEM) during an emergency incident.

NYS OEM receives federal grants for emergency and homeland security equipment.

The Office of Emergency Management and Homeland Security is a non-mandated office, however, it is responsible to ensure compliance with Federal NIMS (National Incident Management System) training requirements under Homeland Security Presidential Directive 5 NIMS and the NRF (National Response Framework).

Core Services

Functions of the Office of Emergency Management/Homeland Security include:

- Provide and operate the County Emergency Operations Center (EOC) during storms, disasters, and other emergencies as well as work with the county 911 Center to alert citizens through notifications by way of the NY ALERT system.
- Produce, through the Local Emergency Planning Committee (LEPC), the Comprehensive Emergency Management Plan (SCEMP) for emergency response; and provide training to all municipal and elected officials in federal mandated NIMS and Incident Command System (ICS) training.
- Operate the County Emergency Services Training Center which has classrooms, a training tower and associated area for driver training. The Training Center is used for police, fire, EMS and other agency training.
- Maintain mobile command truck, which can be deployed to multi-agency incidents; maintain a
 hazardous materials response trailer and equipment for large hazmat calls; and maintain special
 operations trailers and equipment.

Position Name	Amended 2019	Requested 2020	Recom 2020	Adopted 2020
Comm Public Safety	1	1	1	1
Emerg Svcs Trn Ctr Facilitator PD	2	2	2	2
Emerg Svcs Trng Str Coord	0.6955	0.6955	0.6955	0.6955
Grand Total	3.6955	3.6955	3.6955	3.6955

Revenue	FY2017 Actual	FY2018 Actual	FY2019 Amended	FY2020 Adopted
Departmental Income	0	1,001	0	0
State Aid	0	22,190	0	0
Federal Aid	23,241	93,464	53,775	0
Total Revenue	23,241	116,655	53,775	0
Expenditures	FY2017 Actual	FY2018 Actual	FY2019 Amended	FY2020 Adopted
Personal Services	57,802	125,648	129,776	133,532
Employment Benefits	32,344	32,005	41,122	45,851
Contract Services	110,862	130,025	60,643	41,820
Fixed Equipment	2,575	43,940	101,163	0
Total Expenditures	203,583	331,619	332,704	221,203



A3010-212 Public Safety Administration – Emergency Medical Services

Department Description

It is the mission of the Sullivan County Bureau of Emergency Medical Services to provide the leadership, support, education and cooperation necessary to enable the Emergency Medical Service Agencies serving Sullivan County to provide the best emergency medical care possible through a lasting and professional partnership with the men and women of the Sullivan County Emergency Medical Services System.

In 2017, the Mutual Aid Plan was finalized and adopted between Sullivan County and local EMS organizations. In 2018, training, equipment and a stipend for a coordinator will be included in the budget.

EMS Coordinators are available as a resource to access information and contacts, bring ideas and issues to the Legislature and County government and disseminate information from the State Bureau of EMS.

Core Services

Functions of the Office of Emergency Management-Emergency Medical Services:

- Provide the residents of Sullivan County with shorter wait times for emergency services. With 28,500 patients served in Harris and 3,600 patient served at the Callicoon campus of Catskill Regional Medical Center, a need for increased healthy outcomes and shorter wait times for emergency services is paramount.
- An average of 200 Medevac requests with around 50 completed flights per year.
- To arrive on the scene of major incidents to assist the EMS officer leading the operation in whatever way they can.

Position Name	Amended 2019	Requested 2020	Recom 2020	Adopted 2020
Deputy EMS Coordinator	3	3	3	3
EMS Coordinator	1	1	1	1
Grand Total	4	4	4	4

Revenue	FY2017 Actual	FY2018 Actual	FY2019 Amended	FY2020 Adopted
Departmental Income	0	0	0	0
State Aid	0	0	0	0
Federal Aid	0	0	0	0
Total Revenue	0	0	0	0
Expenditures	FY2017 Actual	FY2018 Actual	FY2019 Amended	FY2020 Adopted
Personal Services	0	0	13,000	13,000
Employment Benefits	0	0	0	7,476
Contract Services	0	603	10,500	11,000
Fixed Equipment	0	0	0	0
Total Expenditures	0	603	23,500	31,476



A3410 Fire Protection

Department Description

The Bureau of Fire is charged with the oversight of the Sullivan County Fire Mutual Aid Plan, administers fire training programs, organizes and supervises special teams for fire investigation, wild land search and rescue, and hazardous materials and serves as a liaison with the water rescue and recovery team.

The Fire Coordinator is the county liaison to the New York State Office of Fire Prevention and Control and other agencies in matters that affect fire issues and incidents.

New York State Office of Fire Prevention and Control (OFPC) provide State Fire Instructors to train firefighters and other first responders in the county.

The Bureau of Fire receives no outside funding and is 100% County share. The Bureau of Fire is a non-mandated program.

Position Summary

Position Name	Amended 2019	Requested 2020	Recom 2020	Adopted 2020
Deputy Fire Coord PT	6	6	6	6
Fire Coordinator	0.3045	0.3045	0.3045	0.3045
Typist PT	1	1	1	1
Grand Total	7.3045	7.3045	7.3045	7.3045

Revenue	FY2017 Actual	FY2018 Actual	FY2019 Amended	FY2020 Adopted
Departmental Income	0	0	0	0
State Aid	4,958	4,056	0	0
Federal Aid	0	0	0	0
Total Revenue	4,958	4,056	0	0
Expenditures	FY2017 Actual	FY2018 Actual	FY2019 Amended	FY2020 Adopted
Personal Services	50,644	58,206	56,253	60,197
Employment Benefits	8,639	11,711	15,114	15,762
Contract Services	58,836	19,553	43,517	37,800
Fixed Equipment	0	0	0	0
Total Expenditures	118,118	89,470	114,884	113,759



A3140 Probation

Department Description

The mission of the Sullivan County Probation Department is to take a proactive approach to law enforcement and treatment strategies in the rehabilitation and monitoring of offenders in the community.

A continuum of comprehensive services is used to facilitate the re-socialization of offenders to preserve public safety. Partnerships and cooperation with other law enforcement and other agencies are constantly being developed and fostered to better ensure the safety and quality of life for the citizens of Sullivan County.

The Department receives revenues from several sources: state reimbursement, Stop DWI funds, chargebacks to other County departments, supervision fees, surcharge collections, and Pre-Trial and ATI (Alternatives to Incarceration) funds. The Department of Probation is mandated under the New York Consolidated Laws, Executive – Article 12.

Core Services

Functions of the Sullivan County Probation Department include:

- Public Safety/monitoring felony and misdemeanor probationers (sex offenders, DWI, violent felons, youthful offenders)
- Family Court intake for domestic violence victims and juvenile delinquent complaints
- Preparation of pre-sentence and pre-plea reports for county, family and justice courts
- Restitution and fee/fine collection for all courts, as well as disbursement of funds to crime victims
- Obtain DNA samples from offenders and submit to the NYS DNA database
- Alternatives to Incarceration program (reduces jail population, allows for the jail to become eligible for Article 13A classification, and as a result maintain a reduced classification level)
- Pre-Trial Release program (reduces jail population, allows defendants who cannot post bail the opportunity to be screened and interviewed for release on their own recognizance)

Position Summary

Position Name	Amended 2019	Requested 2020	Recom 2020	Adopted 2020
	Prob –	Main Unit		
Account Clerk/Database	2	2	2	2
Clerk	1	1	1	1
Deputy Probation Director	0	0	1	1
Full Charge Bookkeeper	1	1	1	1
Prob Dir II	1	1	1	1
Probation Officer	12	12	12	12
Probation Officer Trainee	5	5	5	5
Probation Supervisor	3	3	3	3
Sr Probation Officer	3	3	3	3
Typist	1	1	1	1
Prob – Main Unit Totals	29	29	30	30
	Prob – Alternati	ves to Incarceration		
Senior Probation Officer	1	1	1	1
Prob - ATI Totals	1	1	1	1
	Prob – Pro	Trial Release		
Probation Officer	1	1	1	1
Senior Probation Officer	1	1	1	1
Prob – Pre Trial Release Totals	2	2	2	2
Grand Totals	32	32	33	33

Revenue	FY2017 Actual	FY2018 Actual	FY2019 Amended	FY2020 Adopted
Departmental Income	122,268	115,310	99,600	99,600
State Aid	3,032	2,658	6,500	6,500
Federal Aid	232,020	236,108	377,144	389,677
Total Revenue	357,320	354,075	483,244	495,777
Expenditures	FY2017 Actual	FY2018 Actual	FY2019 Amended	FY2020 Adopted
Personal Services	1,401,214	1,499,216	1,852,925	1,737,539
Employment Benefits	733,809	772,561	986,391	862,988
Contract Services	369,721	314,574	153,379	122,575
Fixed Equipment	0	0	1,530	2,000
Total Expenditures	2,504,744	2,586,352	2,994,225	2,725,102



A1170 Public Defense

Department Description

According to New York State Law, "The governing body of each county and the governing body of the city in which a county is wholly contained shall place in operation throughout the county, a plan for providing counsel to persons charged with a crime or who are entitled to counsel pursuant to section two hundred sixty-two or section eleven hundred twenty of the family court act, article six-C of the correction law, section four hundred seven of the surrogate's court procedure act or article ten of the mental hygiene law, who are financially unable to obtain counsel. Each plan shall also provide for investigative, expert and other services necessary for an adequate defense." The County provides these services via contract to the Sullivan County Legal Aid Panel and the Sullivan County Conflict Legal Aid.

The County receives reimbursement for a portion of the services provided via State funding for the provision of indigent legal services from the Indigent Legal Services Fund. Provision of indigent legal services is mandated by NYS County Law section 722.

The main function of Public Defense is the provision of legal defense services for those who cannot afford an attorney.

The budget for Public Defense consists primarily of contractual services with two agencies that provide the services mandated by New York State. A small amount of funding is used for services related to the provision of legal defense, such as assigned counsel and stenographic services.

Position Name	Amended 2019	Requested 2020	Recom 2020	Adopted 2020
Admin of Assigned Counsel PT	1	1	1	1
Grand Total	1	1	1	1

Revenue	FY2017 Actual	FY2018 Actual	FY2019 Amended	FY2020 Adopted
Departmental Income	0	0	0	0
State Aid	216,102	700,745	61,880	1,462,585
Federal Aid	0	0	0	0
Total Revenue	216,102	700,745	61,880	1,462,585
Expenditures	FY2017 Actual	FY2018 Actual	FY2019 Amended	FY2020 Adopted
Personal Services	0	0	79,560	90,000
Employment Benefits	0	0	44,200	0
Contract Services	1,695,814	1,974,329	1,382,757	2,748,396
Fixed Equipment	0	0	0	0
Total Expenditures	1,695,814	1,974,329	1,506,517	2,838,396



A1110 Municipal Court

Department Description

The Municipal Court organization is utilized to meet the requirements of New York State General Municipal Law section 99L (C). The Law requires the County to pay Town and Village Courts a fee of ten dollars for all services and cases in which the court acts upon a felony complaint. These expenses are recorded through the Municipal Courts budget organization.

Revenue	FY2017 Actual	FY2018 Actual	FY2019 Amended	FY2020 Adopted
Departmental Income	0	0	0	0
State Aid	0	0	0	0
Federal Aid	0	0	0	0
Total Revenue	0	0	0	0
Expenditures	FY2017 Actual	FY2018 Actual	FY2019 Amended	FY2020 Adopted
Personal Services	0	0	0	0
Employment Benefits	0	0	0	0
Contract Services	4,810	5,780	5,500	5,500
Fixed Equipment	0	0	0	0
Total Expenditures	4,810	5,780	5,500	5,500



A3315 Stop DWI

Department Description

Sullivan County Stop DWI is part of a statewide program under the Governor's Highway Safety Commission to educate the public on the negative effects of driving while intoxicated, which could lead to motor vehicle accidents that cause injury and death to our citizens. Its goal is to provide for the education, training, and rehabilitation of DWI drivers.

Stop DWI is fully funded through the Governor's Highway Safety Commission and revenues are collected at the Victim Impact Panel sessions. It is a non-mandated program.

Revenue	FY2017 Actual	FY2018 Actual	FY2019 Amended	FY2020 Adopted
Departmental Income	153,328	174,4287	162,685	211,100
State Aid	0	44,677	17,315	15,000
Federal Aid	0	0	0	0
Total Revenue	153,328	219,105	180,000	226,100
Expenditures	FY2017 Actual	FY2018 Actual	FY2019 Amended	FY2020 Adopted
Personal Services	0	0	0	0
Employment Benefits	0	0	0	0
Contract Services	221,585	233,623	166,151	226,100
Fixed Equipment	0	0	14,300	0
Total Expenditures	221,585	233,623	180,451	226,100



A3520 Animal Control

Department Description

The purpose of Animal Control is to provide support of animal recovery to the County Public Health Office, Sheriff's Office and Probation Department. Assistance is provided through the appointment of a County animal control officer (contractor), who will recover animals for the County agencies if no owner or volunteer is willing to assist the County for the animals' safety and health, while the owner is being processed, or charged for a crime, and will be not available to take care of their animal(s).

There is no source of outside funding for Animal Control and the program is 100% County cost. Animal Control is a non-mandated program.

Revenue	FY2017 Actual	FY2018 Actual	FY2019 Amended	FY2020 Adopted
Departmental Income	0	0	0	0
State Aid	0	0	0	0
Federal Aid	0	0	0	0
Total Revenue	0	0	0	0
Expenditures	FY2017 Actual	FY2018 Actual	FY2019 Amended	FY2020 Adopted
Personal Services	0	0	0	0
Employment Benefits	0	0	0	0
Contract Services	0	7,041	3,000	57,500
Fixed Equipment	0	0	0	0
Total Expenditures	0	7,041	3,000	57,500



Division of Social Services



A6010-6142 Family Services

Department Description

The mission of the Department of Family Services is to promote the well-being and safety of our children, families and communities, and to remain in compliance with Federal and State regulations and mandates.

The Department of Family Services is committed to providing the required services to eligible clients as required by regulations. Family Services administers State mandated programs. Family Services is required to develop an Integrated County Plan every three years and must be in compliance with the Administration for Children and Families Review requirements.

Family Services receives a significant amount of State and Federal funding for the programs that it administers. The amount of funding received is dependent on the program. As an example, the cost of food stamps is 100% funded by the Federal government. However, the County covers a portion of the cost for administration of this program. The figures in the pages that follow reflect the total amount of county funding provided to each program.

Programs administered by the Department of Family Services are mandated by various State and Federal regulations.

Core Services

Functions of the Department of Family Services and Budget include:

- Administration
 - Contracts & contract monitoring
 - Annual plans, policies & procedures
 - o Personnel
 - Switchboard
 - o Mail run
 - Director of department and Division Commissioner
- Accounting
 - o Accounts Payable & Accounts Receivable
 - o C/R, Trust Accounts
 - Repayment of assistance
 - State billing
 - Grant monitoring
 - o Payroll
 - o Flexible Fund Plan
 - o Budgeting
 - o Expense reports
 - o Chargebacks
 - o Process BICS payments & reports
 - o CCTA, monitoring payments of contracts and State changes
 - o Handicapped children payments
 - School district billings
 - Statement of assistance for court
 - Time studies
 - o Cost analysis

- Local impact
- MIS Records
 - o Data entry of every application for assistance
 - o Scanning of Medical Assistance/Temporary Assistance/Food Stamps/HEAP cases
 - Maintain records according to state standards
 - o Retrieval of records as needed
 - o Run WMS reports, COGNOS reports (Services cases)
 - o Recertification apps, 3209 authorizations
 - Maintenance of W9 records
 - Data imaging
- Food Stamps
 - Provide food assistance to reduce hunger and malnutrition by supplementing the food purchasing of eligible low income (eligible) individuals
- Administration, screening, referral and case management for various programs offered by the department, including required employment programs associated with various assistance programs
- Medical Assistance Program
 - Determination of Medicaid eligibility: SSI cases, Foster Care cases, Nursing Home, Community Services, Medicare, restricted recipient program
 - Document processing
 - o Eligibility recertification
 - Spend downs
 - Coverage issues
 - o Insurance providers
 - SSA contact/DCAP
 - o Health Insurance Premiums assistance
 - County share of Medicaid program
- Required employment programs associated with various assistance programs
- Family Services Legal Department
 - Legal advice in all areas of family court law; represent DFS in Child Protective Services cases, removal of children, PINS, Juvenile Delinquent proceedings, petitions written, Foster Care actions
 - TPR petitions
 - o Adult Services: fair hearings, guardianships
 - o Support cases
 - o Fraud cases
 - O HIPAA compliance office for County
- Special Investigations Unit
 - o Investigations of eligibility on all applications
 - o Allegations of fraud
 - o Recoupment
 - o Front End Detections
 - Burials
- Child Support Enforcement Unit/Support Collections
 - Establish support
 - Enforce and collect support in private support cases and in cases involving children in foster care and receiving public assistance
 - o Locate missing parents
 - Establish paternity
 - Medical support
 - o Investigation of financials, credit bureau checks, IRS tax refund offset, Lottery intercepts, Property executions, ETC.
- Child Protective Services
 - Investigate all reports of child abuse and maltreatment and determine if report is indicated

- Provide rehabilitative services to indicated case to remediate family problems and prevent further occurrences (services are CPS cases with preventive unit)
- Child Welfare Preventive Services
 - Case management services to maintain child in the home which must include day care, homemaker services, parent training, parent aid, transportation, clinical services, housing services, subsidies, 24 hour emergency services (cash, goods shelter)
- Children Services/Foster Care/Handicapped CSE Schools/Independent Living
 - Case management
 - o Transportation
 - o Supervision
 - o Legal petitions
 - o Court reports
 - Foster home recruitment and training
 - o Residential arrangements for court ordered placements
 - Regulatory reports and contacts
 - o Adoption activities
 - o Home studies/reports
 - Locate discharge resources
 - Assure medical and education needs
- Adult Services
 - o Adult Protective
 - o Representative Payee (assigned by Social Security Administration)
 - o Long Term Home Health Care
 - o PCA
 - o Guardianships
 - Information/referral
 - o Case management
 - o Transportation
 - Application assistance
 - o HEAP/Temporary Assistance/Housing
- Foster Care
- Day Care
 - o Financial assistance provided to eligible families in need of employment and/or treatment
- Service Contracts
 - o Preventive Services
 - Rehabilitative Services
 - o Detention Prevention
 - Parent Training & Aid
- Family Assistance
 - o Temporary Assistance provided to eligible households that have a minor dependent child living with a parent or caretaker relative
 - Includes many types of assistance, including fuel, housing assistance, can include multiple types of aid (Food Stamps, Medical Assistance, daycare transportation, etc.), supplemental to rent, security deposits, etc.
- Juvenile Delinquent Care
 - o Court ordered placements
 - o Case management
 - o After-care
 - Non-secure detention residential placements
- State Training School
 - Youth in custody of OCFS and placed in secure facilities
- Safety Net

- o Temporary assistance to eligible individuals with no minors in household only when standard of need may not be met by other programs
- o Cash and non-cash assistance
- o CASE type 12 drug/alcohol
- Shelter and utility assistance (exceptions HIV dx)
- Emergency Aid for Adults
 - o Emergency assistance to individuals
 - o Families for single type issues/events
 - o May assist with utilities when HEAP is not open, etc.
 - o Non-recurring expense
 - Veteran burials
- Home Energy Assistance Program (HEAP)
 - Federally funded home energy assistance program to assist low-income (eligible) households in meeting energy expenses

Position Name	Amended 2019	Requested 2020	Recom 2020	Adopted 2020		
	DFS General	Administration				
Administrative Aide	1	1	1	1		
Comm Div Health & Family Svcs	1	1	1	1		
Contract Monitor	1	1	1	1		
Dep Comm of Family Svcs	2	2	1	1		
Div Contract Compliance Officer	1	1	1	1		
Sec II Comm Health Family Svcs	1	1	1	1		
Typist	1	1	1	1		
DFS General Admin Totals	8	8	7	7		
	DFS Ac	counting				
Fiscal Administrative Officer	1	1	1	1		
Full Charge Bookkeeper	0	1	1	1		
Principal Account Clerk/ DB	1	1	1	1		
Spec	1	-	-			
Senior Account Clerk/Database	6	6	6	6		
Senior Fiscal Admin Officer	1	1	1	1		
DFS Accounting Totals	9	10	10	10		
	DFS MIS	S/Records				
Account Clerk/Database	2	2	2	2		
Help Desk/Doc Coord	1	1	1	1		
Records Management clerk	2	2	2	2		
Sr Database Clerk	1	1	1	1		
DFS MIS/Records Totals	6	6	6	6		
DFS Temporary Assistance						
Account Clerk	1	1	1	1		
Account Clerk/Database	3	3	3	3		
Clerk	3	3	3	3		
Clerk TFT	4	4	4	4		

Dir Temp Assistance	1	1	1	1
Driver/Courier	1	1	1	1
Employment Svcs Coordinator	1	1	1	1
Family Svcs Case Manager	1	1	1	1
Head Social Welfare Exam	1	1	1	1
Housing Coordinator	1	1	1	1
Principal Social Welfare Exam	3	3	3	3
Records Mgt Clerk	2	2	2	2
Senior Social Welfare Examiner	2	2	2	2
Social Welfare Examiner	17	17	17	17
Sr Account Clerk/Database	2	2	2	2
Sr Social Welfare Examiner	6	6	6	6
DFS Temporary Assistance Totals	49	49	49	49
Grand Totals	72	73	72	72

Revenue	FY2017 Actual	FY2018 Actual	FY2019 Amended	FY2020 Adopted
Departmental Income	2,025,548	1,706,252	2,468,550	2,209,850
State Aid	8,047,358	8,532,624	9,039,457	8,944,436
Federal Aid	15,285,785	13,829,520	16,336,950	16,469,586
Total Revenue	25,358,691	24,068,396	27,844,957	27,623,872
Expenditures	FY2017 Actual	FY2018 Actual	FY2019 Amended	FY2020 Adopted
Personal Services	7,774,112	7,883,352	8,608,505	9,141,951
Employment Benefits	4,563,022	4,828,025	5,584,999	5,237,755
Contract Services	43,416,327	43,420,109	45,160,070	44,712,049
Fixed Equipment	0	0	0	0
Total Expenditures	55,753,461	56,131,486	59,353,574	59,091,755



Division of Management and Budget



A1340 Management and Budget

Department Description

The Sullivan County Office of Management and Budget exists to support Sullivan County's fiscal integrity, accountability, and performance.

This mission is accomplished by providing budgeting, fiscal, analytical, operational policy and management support to the County Manager, Board of Legislators, Commissioners and Departments. It is our mission to ensure that the financial investment of all Sullivan County taxpayers is managed in a responsible manner.

The Office of Management and Budget receives no outside funding and is 100% County cost. It is a non-mandated office.

Core Services

Functions of the Office of Management and Budget include:

- Prepare the County's Tentative Operating Budget annually in conjunction with the Sullivan County Manager
- Compile and provide data to the Sullivan County Legislature as requested during their review of the Tentative Budget
- Complete and file the County's Capital Plan
- Prepare the annual Tax Levy
- Compile monthly budget modifications and verify sufficient funds exist in the Adopted Operating Budget to cover the modifications
- Assist with the County's Annual Audit
- Assist other County departments with various projects, such as the upgrade of the Public Safety communication infrastructure
- Investigate financial impact of special projects as needed, such as financial impacts of capital projects

Position Name	Amended 2019	Requested 2020	Recom 2020	Adopted 2020
Budget Analyst	2	2	2	2
Comm Mgt & Budget	1	1	1	1
Exec Sec to Comm Mgt & Budget	1	1	1	1
Financial Analyst	1	1	1	1
Fiscal Admin Officer	1	1	1	1
Grand Total	6	6	6	6

Revenue	FY2017 Actual	FY2018 Actual	FY2019 Amended	FY2020 Adopted
Departmental Income	13,463	10,683	4,300	47,500
State Aid	0	0	0	0
Federal Aid	0	0	0	0
Total Revenue	13,463	10,683	4,300	47,500
Expenditures	FY2017 Actual	FY2018 Actual	FY2019 Amended	FY2020 Adopted
Personal Services	311,945	349,917	391,400	393,401
Employment Benefits	181,197	226,093	265,158	257,920
Contract Services	38,397	322,194	328,822	323,250
Fixed Equipment	0	0	0	0
Total Expenditures	531,540	898,205	985,380	974,571



A1344 Health Finance

Department Description

The Sullivan County Health Finance Department exists to support the financial needs of the Adult Care Center, Department of Community Services, and the Department of Public Health.

The Health Finance Department receives funding from the State and Federal government for the administration of the health programs of the three departments. It is a non-mandated office.

Core Services

Functions of the Health Finance Department include:

- Billing to Federal and State governments and insurance companies for reimbursement of the costs of providing services within the Adult Care Center, Community Services and Public Health departments
- Monitoring of the operating budget for respective departments, the participation in the completion of the annual audit, federal single audit, and various cost reports.

Position Name	Amended 2019	Requested 2020	Recom 2020	Adopted 2020
Account Clerk/Database	1	1	1	1
Financial Analyst	0	1	0	0
Medical Billing Coord	1	1	1	1
Principal Account Clerk	6	6	6	6
Sr Account Clerk	5	5	5	5
Sr Fiscal Admin Officer	1	1	2	2
Grand Total	14	15	15	15

Revenue	FY2017 Actual	FY2018 Actual	FY2019 Amended	FY2020 Adopted
Departmental Income	118,632	120,215	127,768	129,834
State Aid	0	0	0	0
Federal Aid	0	0	0	0
Total Revenue	118,632	120,215	127,768	129,834
Expenditures	FY2017 Actual	FY2018 Actual	FY2019 Amended	FY2020 Adopted
Personal Services	71,944	72,046	79,477	153,077
Employment Benefits	54,062	57,057	47,671	83,703
Contract Services	0	0	0	0
Fixed Equipment	0	0	0	0
Total Expenditures	126,006	129,103	127,148	236,780



A1342 Risk Management

Department Description

The mission of the Department of Risk Management and Insurance is to coordinate employee and retiree benefits, administration of the County's Workers' compensation insurance fund, and oversee property casualty insurance.

The Department of Risk Management and Insurance receives funding through chargebacks to other County agencies. It is responsible for several mandated programs including benefits administration as per the County's collective bargaining agreements, and maintenance of Worker's Compensation insurance as per WCL §3; WCL §50; Chapter 43, and Article I of the Sullivan County Code.

Core Services

Functions of the Office of Risk Management and Insurance include:

- Administration/coordination of Health, Dental, Vision, AFLAC, Retiree Benefits, COBRA
- Liaison with benefit providers, brokers and bargaining units
- Administer/process monthly billing
- Administration of Medicare Part B reimbursements
- Provide customer service to employees, retirees and their dependents
- Accounting functions regarding the County Health account
- Reconciliation of all payroll deduction discrepancy reports
- Determination/payment of buyouts
- Maintain schedule of County owned/leased buildings, vehicles and equipment for insurance purposes
- Review coverage and secure quotations for renewal programs for each policy maintained by and for the County of Sullivan
- Monitor performance of our insurance brokers and companies
- Subrogate against others for damage to County property
- Procures policies in addition to the property casualty insurance
- Administration of Workers Compensation fund; ongoing monitoring of claims; conversion of WC incident reports to C-2 forms and data entry; quarterly activity checks; processing employer reimbursements; processing Special Funds checks; Processing POMCO check register; coordination of pre-employment physicals for all entities; preparing WC apportionment

Position Name	Amended 2019	Requested 2020	Recom 2020	Adopted 2020
Asst Dir Risk Mgt & Insur	1	1	1	1
Dir Risk Mgt & Insurance	1	1	1	1
Employee Benefits Admin	1	1	1	1
Risk Mgt & Ins Prog Coord	1	1	1	1
Grand Totals	4	4	4	4

Revenue	FY2017 Actual	FY2018 Actual	FY2019 Amended	FY2020 Adopted
Departmental Income	134,000	143,528	236,736	227,890
State Aid	0	0	0	0
Federal Aid	0	0	0	0
Total Revenue	134,000	143,528	236,736	227,890
Expenditures	FY2017 Actual	FY2018 Actual	FY2019 Amended	FY2020 Adopted
Personal Services	201,994	203,733	209,146	216,107
Employment Benefits	90,246	94,937	103,047	93,089
Contract Services	44,397	46,451	139,338	132,488
Fixed Equipment	0	0	0	0
Total Expenditures	336,637	345,120	451,531	441,684



A1341 Grants Administration

Department Description

The mission of the Department of Grants Administration is to facilitate access to discretionary external funding for Sullivan County Government Departments, while improving the administration and management of existing grant / funding sources.

The Department receives its funding from the County's general fund and is 100% County cost. It is not a mandated office.

The budget for Grants Administration consists primarily of personal services and employee benefits (>95%), with a small amount of funding provided for office supplies, travel/county fleet chargebacks, postage, and printing.

Core Services

Functions of Grants Administration include:

- Conduct research to identify/pursue funding sources for various priorities as identified by the County Legislature, County Manager, and Department heads
- Collaborate with numerous County departments, municipalities and outside agencies, in the identification, procurement of funding, and advisement of administration and post award documentation
- Support/assist in the management of the fiscal and operational administration of funded programs
- Track, inventory, and report on all County department funding secured
- Provide technical and research assistance to all County departments, municipalities and external agencies
 who request demographic/other statistical information to support grant applications, establish
 government policies, and stimulate the economy
- Effectively communicate the fiscal requirements and impacts to the County Manager and Division of Management & Budget relative to funding secured
- Address "pop-in" inquiries from the County public on potential sources of funding to meet their individual
 or business needs

Position Name	Amended 2019	Requested 2020	Recom 2020	Adopted 2020
Grants Admin Svry Asst	1	1	1	1
Grants Admin Supervisor	1	1	1	1
Grand Total	2	2	2	2

Revenue	FY2017 Actual	FY2018 Actual	FY2019 Amended	FY2020 Adopted
Departmental Income	0	250	0	0
State Aid	0	0	0	0
Federal Aid	0	0	0	0
Total Revenue	0	250	0	0
Expenditures	FY2017 Actual	FY2018 Actual	FY2019 Amended	FY2020 Adopted
Personal Services	118,692	119,509	119,693	124,406
Employment Benefits	75,357	77,726	72,360	74,483
Contract Services	10,370	2,794	2,990	3,490
Fixed Equipment	0	0	0	0
Total Expenditures	204,420	200,029	195,043	202,379



A1343 Payroll

Department Description

The mission of the Sullivan County Office of Payroll is to process biweekly payroll for all County employees, provide software support for countywide timekeeping and financial software systems, and provide reports for various entities.

The Payroll Department is responsible for all payroll functions of the County, including withholding tax, pension contributions, employer taxes, any garnishments, or other court orders associated with payroll regarding a County employee; the time-keeping system; and ensuring coordination and compliance with the County's financial software management system.

Payroll receives its funding from the County's general fund and is 100% County cost. It is not a mandated office.

Core Services

Functions of the Payroll Department include:

- Process biweekly payroll including payment of all biweekly payroll taxes
- Reconcile and pay all employee deductions including union dues, retirement contribution, retirement loans, garnishments, credit union deposits, etc.
- Reconciliation of all federal and state quarterly and annual reports, such as NYS 45 and W-2 reports
- Reconciliation and filing of monthly NYS Retirement report
- Maintain the New World employee database, and answer all correspondence regarding employment verification, unemployment, NYS Retirement inquiries, etc.
- Provide software support for the County wide timekeeping system (Kronos), New World Human Resources module, and New World financial module
- Act as liaison between software vendor, MIS and departments to implement conversions
- Crystal Report writing for various entities including unions, departments, auditors, FOIL requests, etc.

Position Name	Amended 2019	Requested 2020	Recom 2020	Adopted 2020
Payroll Coord/SW Support Tech	1	1	1	1
Payroll Support Tech	0	1	0	0
Principal Payroll Clerk	2	3	2	2
Senior Payroll Clerk	1	0	0	0
Grand Total	4	5	3	3

Revenue	FY2017 Actual	FY2018 Actual	FY2019 Amended	FY2020 Adopted
Departmental Income	0	0	0	0
State Aid	0	0	0	0
Federal Aid	0	0	0	0
Total Revenue	0	0	0	0
Expenditures	FY2017 Actual	FY2018 Actual	FY2019 Amended	FY2020 Adopted
Personal Services	167,001	194,831	143,965	156,542
Employment Benefits	75,710	118,183	104,616	106,105
Contract Services	16,597	7,378	6,675	10,585
Fixed Equipment	0	0	0	0
Total Expenditures	259,308	320,392	255,256	273,232



A1345-1610 Purchasing and Central Services

Department Description

The mission of the Sullivan County Department of Purchasing is to establish, coordinate and administer purchasing policies for Sullivan County. The Sullivan County Department of Central Services provides mail services and supplies to the departments and agencies of Sullivan County.

The Sullivan County Office of Purchasing provides quality goods and services, at the lowest possible cost, meeting the needs of the Departments and Agencies. The Sullivan County Office of Central Services provides mail/courier services five days per week to the Government Center, Jail/Courthouse Complex and the Human Services Complex in Liberty, NY.

The Office of Purchasing receives no outside funding and is 100% County cost. The Office of Central Services receives no outside funding and is 100% County cost, however, a majority of the cost is charged back to County departments and is included in their budgets. Both are non-mandated offices.

Core Services

Functions of the Office of Purchasing include:

- Provide a procurement process that includes research, development, writing, execution and award of various bids, RFP's, quotes and everyday purchase orders for all necessary services, items and materials
- Processes and files all contracts that follow procurement guidelines

Functions of the Office of Central Services include:

- Mail is sorted, delivered and processed daily
- Mailroom services are currently outsourced to the Kristt Company, which provides one employee and includes transportation for all pickups and delivery

Position Name	Amended 2019	Requested 2020	Recom 2020	Adopted 2020
Account Clerk/Database	0.5	0.5	0.5	0.5
Asst Dir Purchasing Central Svcs	1	1	1	1
Dir Purchasing & Central Svcs	1	1	1	1
Purchasing Coordinator	3	3	3	3
Grand Total	5.5	5.5	5.5	5.5

Revenue	FY2017 Actual	FY2018 Actual	FY2019 Amended	FY2020 Adopted
Departmental Income	151,372	157,937	211,098	211,210
State Aid	0	0	0	0
Federal Aid	0	0	0	0
Total Revenue	151,372	157,937	211,098	211,210
Expenditures	FY2017 Actual	FY2018 Actual	FY2019 Amended	FY2020 Adopted
Personal Services	219,440	257,841	291,671	307,595
Employment Benefits	104,628	112,255	116,988	120,615
Contract Services	274,782	253,891	255,200	255,020
Fixed Equipment	0	0	0	0
Total Expenditures	598,849	623,988	663,859	683,230



Division of Planning and Community Development



A8020-90 Planning and Community Development

Department Description

The mission of the Sullivan county Division of Planning & Community Development is to improve the quality of life for residents of the County by encouraging community and economic development and by providing innovative training, technical assistance and collaborative service delivery in the areas of comprehensive land use and environmental impact assessment and remediation.

Planning serves as a catalyst to promote and support community and economic development throughout the County, targeting the creation of new jobs and improving our tax base.

The Sullivan County Department of Planning receives some outside funding in the form of grants, as well as administrative fees for grant implementation and contracts with local municipalities. The majority of the department's budget is county share.

Planning is a non-mandated office but performs several mandated tasks, including continued administrative duties for the Empire Zone program, staffing for REAP Board, hazard mitigation coordinator, NYS Ag District 30-Day and 8-year review, General Municipal Law 239 Reviews, municipal training (not required of department but mandated for Town/Village officials), open space and farmland protection planning (not mandated but encouraged) and continued administrative duties for the Revolving Loan Fund.

Core Services

Functions of the Department of Planning and Community Development include:

- Economic development
- Community development
- Agricultural economic development
- Grant management
- State mandated reviews (SEQR, SHPO, etc.)
- Hazard Mitigation Planning
- Municipal assistance
- NYS Agricultural District reviews
- General Municipal Law 239 I, M & N reviews
- Municipal training
- Environmental management
- Open space and farmland protection
- Revolving loan program.

Position Summary

Position Name	Amended 2019	Requested 2020	Recom 2020	Adopted 2020
Account Clerk/Database	1	1	1	1
Comm Dev Grants Planner	1	1	1	1
Comm of Planning & Envir Mgt	1	1	1	1
County Historian	1	1	1	1
Deputy Comm Planning & Envr Mgt	1	1	1	1
Planner	1	1	1	1
Principal Account Clerk	0	1	0	0
Research Analyst	0	1	0	0
Senior Planner	2	2	2	2
Student Intern	1	1	1	1
Grand Total	9	11	9	9

Revenue	FY2017 Actual	FY2018 Actual	FY2019 Amended	FY2020 Adopted
Departmental Income	29,946	14,129	160	5,165
State Aid	0	23,633	78,361	250,000
Federal Aid	0	85,373	34,015	0
Total Revenue	29,946	123,134	112,536	255,165
Expenditures	FY2017 Actual	FY2018 Actual	FY2019 Amended	FY2020 Adopted
Personal Services	358,342	385,384	436,820	468,005
Employment Benefits	202,150	217,572	254,116	251,545
Contract Services	292,455	259,955	596,960	240,560
Fixed Equipment	0	0	0	0
Total Expenditures	852,948	862,912	1,287,896	960,110



A1355 Real Property Tax Services

Department Description

The mission of the Real Property Tax Services Office is to fulfill the requirements of the New York State Law and Regulations to achieve and maintain equitable assessments throughout the County of Sullivan and to ensure the enforcement of liens created upon the levy of taxes.

This office provides assessment and tax related services to both county and town officials as well as the public. The main goal is to create and preserve tax equity within and between municipalities. In accordance with state mandates, this office provides assessment and taxation related services to both county and town officials and members of the public. We are charged with the responsibility of maintaining tax maps and updating all ownership information for all real property within the boundaries of the County of Sullivan.

The Real Property Tax Services Office charges outlays related to vendor services back to the towns. It also receives a small amount of revenue through the sale of maps and GIS data. The Real Property Tax Services Office performs mandated services under sections 1530 and 1532 of the Real Property Tax Law of the State of New York.

Core Services

Functions of the Department of Real Property Tax Services include:

- Review all deeds/maps, and other documents filed in the S.C. Clerk's office
- Search title to properties conveyed to ensure accurate property grantor information
- Review descriptions contained in deeds of conveyance and maps
- Make changes to County property ownership records and tax maps
- Convert paper tax maps/maintain digital GIS maps
- Notices sent to title companies, attorneys, property owners, etc.
- Forward change in ownership information, deeds and changes to the tax maps to assessors for update
- Provision of new paper tax maps to assessors
- Correction of errors processing
- Provide training to assessors/Boards of Assessment Review
- Prepare reports for various departments (i.e. tax levy information)
- Digital Tax map sales and sales to public
- Creation of digital layers for the various GIS users
- Maintenance of Agricultural Districts and preparation of maps for mandated reviews
- Analyze Census data
- Provide FEMA flood maps for insurance purposes
- Coordinate with towns and villages to update and improve Zoning maps
- Provide necessary GIS data to reduce outside vendor costs to the County
- Provide large map scanning services for other County departments
- Provide technical GIS assistance to the public, municipalities and county departments
- Continue to improve the quality and structure of GIS data
- Manage the system of E-911 addresses.

Position Summary

Position Name	Amended 2019	Requested 2020	Recom 2020	Adopted 2020
Dep Dir Real Property Tax Svcs III	1	1	1	1
Dir Real Property Tax Svs III	1	1	1	1
GIS Coordinator	1	1	1	1
GIS Specialist	1	1	1	1
Real Property Tax Svs Aide	1	1	1	1
Student Intern	1	1	1	1
Tax Map/GIS Tech	1	1	1	1
Tax Map/GIS Trainee	0	1	0	0
Grand Total	7	8	7	7

Revenue	FY2017 Actual	FY2018 Actual	FY2019 Amended	FY2020 Adopted
Departmental Income	79,378	69,445	69,525	69,370
State Aid	0	0	0	0
Federal Aid	0	0	0	0
Total Revenue	79,378	69,445	69,525	69,370
Expenditures	FY2017 Actual	FY2018 Actual	FY2019 Amended	FY2020 Adopted
Personal Services	355,250	312,065	352,315	373,086
Employment Benefits	194,543	181,778	189,015	198,222
Contract Services	84,707	53,869	57,390	57,686
Fixed Equipment	0	0	0	0
Total Expenditures	634,500	547,712	598,720	628,994



Division of Human Resources



A1430 Human Resources

Department Description

The mission of the Department of Human Resources is to coordinate all employee related issues, including but not limited to Civil Service Administration, EEOC related matters, interpretation and negotiation of employee collective bargaining agreement, and drafting and enforcing employment policies.

The Department of Human Resources receives funding from Civil Service Exam fees, as well as through chargebacks to other County agencies. It is responsible for several mandated programs including Civil Service Administration as per Article 5, Section 6 of the New York State Constitution and the Civil Service Law of the State of New York.

Core Services

Functions of the Department of Human Resources include:

- Administration of the State and County Civil Service Laws, Rules and Regulations for 41 Jurisdictions within Sullivan County
- Drafting Job Descriptions/ Duties
- Certifying payroll
- Creation/ maintenance of Roster Cards
- Ensuring that titles are created and filled in compliance with Civil Service Law
- Certification of Lists
- Assist with issues such as layoffs
- Assist with canvassing, interviewing and hiring of employees
- Assists in orientation of all new County employees
- Administration of Civil Service Exams
- Preparing/reporting employee information to NYS Retirement System and for Unemployment vendor
- Investigation and resolution of EEOC complaints
- Administration, coordination and eligibility determines for Family Medical Leave Applications.

Position Name	Amended 2019	Requested 2020	Recom 2020	Adopted 2020
Administrative Sec	1	1	2	2
Commissioner of HR	1	1	1	1
Dep Com of Human Resources	0	0	1	1
Dep Dir of Human Resources	1	1	1	1
Personnel Asst	2	2	1	1
Personnel Officer	1	1	1	1
Principal Personnel Asst	2	2	2	2
Staff Dev/HR Manager	0	0	1	1
Grand Totals	8	8	10	10

Revenue	FY2017 Actual	FY2018 Actual	FY2019 Amended	FY2020 Adopted
Departmental Income	23,780	13,217	27,500	87,033
State Aid	0	0	0	0
Federal Aid	0	0	0	0
Total Revenue	23,780	13,217	27,500	87,033
Expenditures	FY2017 Actual	FY2018 Actual	FY2019 Amended	FY2020 Adopted
Personal Services	319,731	365,579	372,463	631,264
Employment Benefits	169,286	215,227	219,655	341,001
Contract Services	104,920	76,959	96,028	78,987
Fixed Equipment	0	0	0	0
Total Expenditures	593,936	657,765	688,146	1,051,252



Division of Health and Wellness



A4220-4322 Community Services

Department Description

The mission of the Sullivan County Department of Community Services is to ensure that Sullivan County residents who are developmentally disabled, mentally ill, or chemically dependent receive services to facilitate their recovery or improve the quality of their lives.

The Sullivan County Department of Community Services aims to achieve its mission by monitoring and providing technical assistance to behavior health services providers who are licensed and registered by the Office of Mental Health, the Office of Alcoholism and Substance Abuse Services, and the Office of Mental Retardation and Developmental Disabilities.

The Department receives outside funding from the State, as well as through billing for its services (Medicare, Medicaid, third party insurance, and self-pay). Functions of the Local Government Unit (LGU) are mandated, as well as the Director position. Regulatory review, coordination of services, and planning activities are all LGU functions.

Core Services

Functions of the Community Services department include:

- OASAS Chemical Dependency
 - o Provides evaluations for Sullivan County Family Court, Legal Aid Bureau, local Town, Village, County Courts, Probation, Parole, Family Services, local schools, & self-referred clients.
 - Coordinates alcohol/drug abuse treatment with Mental Health & Forensic services.
 - Specializes in group counseling for clients affected by alcoholism/drug addiction, and clients with the dual diagnosis of mental illness & chemical abuse.
 - o SCADAS provides comprehensive drug/alcohol evaluations, referrals, treatment, & aftercare planning as requested by individuals, legal(s), medical, families, etc.
- Administration/Local Government Unit
 - o Dues to NYS Conference of Local Mental Health Directors.
 - Regulatory review, state agency policy and regulatory coordination, legislative lobbying, DOH managed care, behavioral health organization development, state-wide and county planning process development and implementation.
 - Behavioral health information clearinghouse.
 - Coordinating and drafting of the Mental Hygiene Plan annually.
 - Oversight of various agencies that receive state funding through the County Local Government Unit for alcohol and substance abuse prevention, advocacy, peer advocate services, mental health services, etc.
 - o Monitoring of providers for compliance with program delivery and fiscal viability.
 - Numerous task forces, committees, and coalitions throughout Sullivan County and Orange County.
 - Assists individuals to access services when experiencing obstacles, aides in collaboration and coordination of services between agencies, acts as a liaison between state agencies and local provider/agencies.
 - Monitors for and researches grant opportunities to enhance and/or develop needed services in our community.
 - o Provide Quality Assurance through ongoing Continuous Quality Improvement Initiative which coordinates ongoing trainings for staff, employee empowerment, enhanced communication

- between departments, data informed practice, recovery oriented services, client safety and satisfaction, and staff safety and satisfaction.
- Provides support and governance for all Corporate Compliance activities of the Department.
- SC Mental Health Clinic, Jail, Forensic & SA
 - O Develop and deliver high quality treatment services whereby people with a variety of mental disturbances reduce their need for hospital and institutional care, attain a positive self-image, contribute to their community, and develop coping skills sufficient for a happy and healthy life through Individual Psychotherapy, Family Counseling, Group Therapy, Medication Therapy, Psychiatric Evaluations, Consultation & Education, Psychological Testing, Forensics Evaluations (Court ordered).
 - Sullivan County Department of Community Services Mental Health clinicians work closely with the staff of New York State Parole, Sullivan County Probation, Sullivan County Drug Court, Sullivan County Court, Local, Town, & Municipal Courts, Sullivan County Family Court, and, the Sullivan County Jail, with an emphasis on care coordination, communication, and community safety.
 - Adult Criminal Court Evaluations and Family Court Evaluations.
- Clinical Satellite Outreach to Schools (Treatment Reaching Youth, TRY)
 - Access to MH services for children/families with financial and transportation issues.
- Case Management
 - o Intensive Case Management and Supportive Case Management (both Children & Adult)
 - Adult Single Point Of Access (SPOA)/SPOA Children & Youth
 - o CSS Evaluation
 - Support Services (Alt Crisis), Intensive Case Management Adult, Transition Management, Non-Medicaid Care Coordination, & CCSI
- Continuing Day Treatment and Transportation
 - Bus transport & Day program offering a wide array of psychiatric and rehabilitation services for SPMI (Severely and Persistently Mentally III) clients.
- Contracted Services
 - o Dispenses Service dollars to CCSI participants to remain in the community
 - Provide support to administrators, teachers, Committee on Special Education members,
 Committee on Preschool Special Education members
 - The Partnership of Professionals & Parents (POPP) is supported by a county grant, as well as from District support; provides consultation & information in the area of educational supports, IDEA regulations, & Section 504 for parents with disabled children
 - Provide training to administrators, teachers, other school staff on educational supports, IDEA regulations & Section 504
 - O Provide training & support groups in collaboration with Sullivan County agencies

Position Name	Amended 2019	Downstad 2020	Recom 2020	Adopted 2020
Position Name	Addiction Co	Requested 2020	Recom 2020	Adopted 2020
Addiction Svcs Counselor I	3	1	1	1
Addiction Svcs Counselor II	1	3	3	3
Addiction Svcs Counselor III	1	1	3 1	1
Asst Social Worker I	1	1	1	1
Addiction Control Totals	6	6	6	6
	CS – Alcohol Addic		· · ·	· ·
Drinking Driver Prof Couns	1	1	1	1
CS – Alcohol Addiction Control	_	1		1
Totals	1	1	1	1
	mmunity Services	Administration		
Account Clerk	3	3	3	3
Account Clerk/Typist	1	1	1	1
Account Clerk/Database	1	1	1	1
Administrative Assistant	1	1	1	1
Community Svcs Coord	1	1	1	1
Custodian	1	1	1	1
Database Clerk	2	2	1	1
Director Community Svcs	1	1	1	1
Princ Acct Clerk/Database Spec	1	1	1	1
Principal Account Clerk	1	1	1	1
Record Acct & Med Billing	1	1	1	1
Sr Account Clerk	1	1	1	1
Sr Account Clerk/Database	1	1	1	1
Sr Comm Svcs Coord	1	1	1	1
Sr Typist	1	1	1	1
CS Administration Totals	18	18	17	17
	CS – Mental Hea	alth Clinic		
Asst Social Worker I	1	1	1	1
Clinical Program Manager	1	1	1	1
Com Mental Health Nurse	3	3	3	3
Staff Social Worker I	7	7	6	6
Staff Social Worker II	2	2	2	2
CS – Mental Health Clinic Totals	14	14	13	13
C	S – Treatment Rea	ching Youth		
Staff Social Worker I	2	2	2	2
Staff Social Worker II	1	1	1	1
CS – Treatment Reaching Youth	3	3	3	3
Totals	3	3	3	3
	CS – Case Mana	agement		
Asst Social Worker I	2	2	2	2
Asst Social Worker II	8	8	8	8
Asst Social Worker III	2	2	2	2
Clinical Prog Coord II	1	1	1	1
CS – Case Management Totals	13	13	13	13

CS – MH Contin Day/Psych Treatment					
Administrator of Rehab Svcs	1	1	1	1	
Staff Social Worker II	1	1	1	1	
CS – MH Contin Day/Psych Treatment Totals	2	2	2	2	
Grand Totals	57	57	55	55	

Revenue	FY2017 Actual	FY2018 Actual	FY2019 Amended	FY2020 Adopted
Departmental Income	585,780	2,261,022	2,570,954	2,477,052
State Aid	6,333,615	5,687,637	5,685,003	5,645,694
Federal Aid	734,575	-28,143	280,000	280,000
Total Revenue	7,653,969	7,920,516	8,535,957	8,402,746
Expenditures	FY2017 Actual	FY2018 Actual	FY2019 Amended	FY2020 Adopted
Personal Services	2,300,623	2,354,539	2,661,953	2,720,631
Employment Benefits	1,449,719	1,504,701	1,740,832	1,657,404
Contract Services	6,274,226	7,074,049	5,431,808	5,466,086
Fixed Equipment	0	0	0	0
Total Expenditures	10,024,568	10,933,288	9,834,593	9,844,121



A4010-4082 Public Health

Department Description

The mission of Sullivan County Public Health is to keep the residents of Sullivan County safe and healthy through the provision of various programs and health related services.

Public Health Services (PHS) provides a variety of programs and health related services in Sullivan County. Sullivan County Public Health Services works within the framework of the Ten Essential Public Health Services, from the National Public Health Performance Standards which outline the type of work expected of public health departments throughout the U.S. (Centers for Disease Control):

- 1. Monitor health status to identify and solve community health problems.
- 2. Diagnose and investigate health problems and health hazards in the community.
- 3. Inform, educate, and empower people about health issues.
- 4. Mobilize community partnerships and action to identify and solve health problems.
- 5. Develop policies and plans that support individual and community health efforts.
- 6. Enforce laws and regulations that protect health and ensure safety.
- 7. Link people to needed personal health services and assure the provision of health care when otherwise unavailable.
- 8. Assure competent public and personal health care workforce.
- 9. Evaluate effectiveness, accessibility, and quality of personal and population-based health services.
- 10. Research for new insights and innovative solutions to health problems.

Public Health receives outside funding from several sources, including State and Federal aid, as well as grants and third party payers. Article 6 state aid is provided for items such as bilingual outreach, maternal child health care activities, community health assessment, and the Community Health Improvement Plan which replaced the Municipal Public Health Services plan starting in 2013, as well as Diagnostic and Treatment. Medicaid, Medicare and private insurance provide revenue to the CHHA (Medicaid also covers portions of Long Term Home Health Care, and Early Care receives funding from both Medicaid and private insurance). Grants through various state and federal agencies fund programs such as Child Safety Seat, Healthy Families, Rural Health Network, Physically Handicap Children, and WIC.

Core Services

Several programs administered by Public Health are mandated by various State and Federal regulations, including Diagnostic and Treatment, Early Care, overall administration, the community health assessment, the Community Health Improvement Plan, and WIC (must be provided to county residents by the county or another entity).

Programs and Functions of Public Health include:

Main Unit and Certified Home Health Agency (CHHA)

- o Provides episodic, short term nursing, home health aides & multiple therapies for residents recovering from or have a newly diagnosed illness or injury, or who are disabled and/or chronically ill & have an acute episode with a change in health status.
- O CHHA visits include maternal child health skilled nursing visits to high risk pregnant women, infants, babies & children with serious health challenges.
- The Main Unit program administration includes costs for space & staff activities for more than one program: Community Health Assessment, Community Health Improvement Plan (CHIP), Point of Distribution Drills for public health emergency preparedness, flu clinics, immunization clinics, rabies clinics & provide support in cases of surge capacity need. In 2014, Public Health Main Unit and the CHHA will be separated into two distinct organizations in the operating budget.

Long Term Home Health Care

- This program provides coordinated services at home to Sullivan County residents who would otherwise require placement in a residential health care facility.
- O Services include nursing, personal care aides, physical, occupational, and/or speech therapy, homebound meals, and personal alarm system.
- o The LTHHCP can eliminate or delay the need to move into a nursing home.

Child Safety Seat Program

o Car seat checks, car seats, and car seat installation for eligible infants and children.

Healthy Families

 Child abuse prevention program consists of intensive work with at-risk families to build parenting skills, develop goals, promote healthy growth & development, & foster parent-child interaction and trusting relationships.

Rural Health Network

- Prevention and reduction of chronic disease and reduction of disparate health outcomes from chronic disease.
- Smoking cessation, health education and worksite wellness promotion, including improving nutrition and policies that promote wellness, and increasing access to healthy food including area farmer's markets.
- Promote mental health and prevent substance abuse, specifically in regard to the abuse of prescription drugs.
- Community education and outreach, promotion of prescription drug take back days throughout the county, coordination of county wide task force to address training and education, and awareness.

Physically Handicapped Children's Program

- Identification and referral to needed programs.
- Very limited financial assistance for medical care & support services to eligible individuals under 21 years of age who have physical disabilities & are ineligible for other medical payment programs.
- Diagnostic and Treatment program (epidemiology)

- Responsibility to monitor communicable diseases in Sullivan County, investigate & respond to outbreaks to reduce further spread of disease.
- Implement health education programs about these health risks, & provide preventive treatment for many of the more dangerous contagious illnesses such as rabies, tuberculosis, & meningitis.
- Provides childhood immunization clinics, flu clinics, animal rabies vaccination clinics, HIV counseling & testing, sexually transmitted infection diagnosis & treatment, lead poisoning prevention & case management, tuberculosis control, health emergency planning, & more.
- o Preventing & responding to chronic disease such as diabetes, asthma, cancer, etc.

Early Care

- o Early Intervention, Child Find, Children with Special Health Care Needs & Special Education Pre-School Services programs collectively comprise the Early Care Program.
- o Early Care identifies & evaluates, through screening & evaluations, those infants, toddlers & preschoolers whose healthy development is compromised.
- Provides for appropriate intervention to improve child & family development.
 Intervention can include special education, speech therapy, occupational & physical therapy & case management.
- Women, Infants and Children Program (WIC)
 - o Service Provided: Nutritional counseling & support through healthy food and formula vouchers, education & breastfeeding support for eligible Sullivan County residents.

Position Name	Amended 2019	Requested 2020	Recom 2020	Adopted 2020		
PH – Agency Admin						
Administrative Assistant	1	1	1	1		
Commissioner of Health and Wellness	0	0	1	1		
Deputy Public Health Dir	1	1	1	1		
Dir of Patient Svcs Trainee	1	1	1	1		
Public Health Dir	1	1	1	1		
Senior Typist	1	1	1	1		
Training & Quality Improv Coord	1	1	0	1		
PH – Agency Admin Totals	6	6	6	7		
	PH – Core	Programs				
Bilingual Outreach Worker	1	1	1	1		
Com Health Nurse (PH)	2	2	2	2		
PH – Core Programs Totals	3	3	3	3		
PH – CHHA						
Com Health Nurse (PH)	4	4	4	4		
Home Care Med Social Wrkr	1	1	1	1		
Home Health Aide	4	4	2	2		
Intake Office Coord	1	1	1	1		

PH Occupational Thoropist	1	1	1	1
PH Occupational Therapist Public Health Nurse	4	1 4	4	4
	1	1	1	1
Public Health Physical Ther	9	9	9	9
Registered Prof Nurse Registered Prof Nurse PD	1	1	0	0
Sr Typist	1	1	1	1
Supv Comm Health Nurse (PH)	1	1	1	1
Supv Public Health Nurse	3	3	3	3
PH – CHHA Totals	31	31	28	28
FII - CHITA TOTAIS		ealth Care	20	20
Data Entry Operator	1	1	1	1
PHS Prog Coord	1	1	1	1
Registered Prof Nurse	2	2	0	0
PH – LT Health Care Totals	4	4	2	2
FII El licaltii Cale I Otais	-	y Beginnings		
Family Support Worker	5	y beginnings 5	5	5
Family Support Worker (Spanish)	1	1	1	1
Healthy Families Prog Mgr	1	1	1	1
Healthy Families Supvr	1	1	1	1
PH – Healthy Beginnings Totals	8	8	8	8
The ficultity beginnings totals	PH – Rural He	-		
Public Health Educator	1	1	1	1
PH – Rural Health Networks Totals	1	1	1	1
THE RELEASE FOR THE PARTY OF TH	_	nd Treatment	-	_
Account Clerk/Database	1	1	1	1
Com Health Nurse (PH)	3	3	3	3
PHS Program Coord	1	1	1	1
Public Health Educator	1	1	1	1
Public Health Nurse	2	2	2	2
Public Health Nurse PD	3	3	3	3
Registered Prof Nurse PD	1	1	1	1
Supv Com Health Nurse (PHN)	1	1	1	1
Diagnostic and Treatment Totals	13	13	13	13
		vention Children		
Coord Children with Spec Needs	1	1	1	1
Early Intervention Svcs Coord	3	3	3	3
Early Care/Intervention Children	4	4	4	4
Totals			4	4
		'IC		
Breastfeeding Peer Counselor PT	2	2	2	2
Nutrition Assistant	1	1	1	1
Nutritionist	3	3	3	3
Sr Nutrition Asst	2	2	2	2
WIC Prog Coord	1	1	1	1
WIC Totals	9	9	9	9
Grand Totals	79	79	74	75

Revenue	FY2017 Actual	FY2018 Actual	FY2019 Amended	FY2020 Adopted
Departmental Income	3,067,072	2,640,478	4,457,991	3,313,398
State Aid	2,829,658	3,040,645	4,657,307	4,758,334
Federal Aid	1,067,484	1,027,516	1,202,166	1,194,584
Total Revenue	6,964,214	6,708,640	10,317,464	9,266,316
Expenditures	FY2017 Actual	FY2018 Actual	FY2019 Amended	FY2020 Adopted
Personal Services	3,606,698	3,602,238	4,365,080	4,486,242
Employment Benefits	2,216,419	2,167,925	2,579,787	2,496,101
Contract Services	7,020,152	7,155,745	8,125,662	7,552,038
Fixed Equipment	0	0	0	0
Total Expenditures	12,843,268	12,925,909	15,070,529	14,534,381



El6020 Care Center at Sunset Lake

Department Description

The mission of the Sullivan County Care Center at Sunset Lake is to provide necessary long term care services to County residents who can no longer stay in the community.

The Sullivan County Care Center at Sunset Lake provides residential services for up to 160 individuals who require either long-term care or short-term rehabilitative services. The CCASL strives to assure that the residents are able to maintain the highest quality of life as well as the greatest degree of independence through individualized care plans. An Adult Day Health Program is provided for those people who can remain safely at home with the support of the program and its coordination with other community health care services. Daily meals are prepared for the Office for the Aging Meals-on-Wheels program.

The Care Center at Sunset Lake receives funding by billing Medicare, Medicaid, Private Insurance, and private payees for services rendered. There is a County subsidy associated with providing the services of the nursing home which varies from year to year. Several variables affect this subsidy, including the number of beds filled as well as the source of payment (i.e.: private insurance will cover a greater share of the actual cost of care as opposed to Medicaid).

The Care Center at Sunset Lake is a non-mandated service; however, as the County chooses to own and operate the facility, all operations are strictly regulated by the NYS Department of Health.

Core Services

Functions of the Care Center at Sunset Lake include:

Nursing

- Comprised of registered nurses, licensed practical nurses, and certified nurse's aides as well as domestic aides
- Maintain the residents' personal space by making beds, providing residents with personal care items and accompanying them on medical appointments as needed
- Provide direct care to the residents, including feeding, bathing, dressing, socialization, etc.
- Assess patient care needs and implement care plans to address these needs
- o Coordinate care plans with clinical departments
- o Delegate assignments to, and supervise, direct care staff
- Administer medication and treatments, and provide assistance with all activities of daily living
- o Interact with the residents and their family members in order to educate them as well as provide support

Dietary

- Includes the dietician, dietetic supervisor, cooks, and food service workers
- Plans, directs, and oversees the dietary/food service program
- o Assesses the nutritional needs of the residents/registrants of the facility and the ADHP
- o Plans diets based on the physical and medical needs of each individual

Nursing Administration

 Director of Nursing & Assistant Director of Nursing direct all phases of the nursing services

- Work with the Administrator & Department Heads to establish policies/procedures to insure that competent care is being provided
- Supervise & evaluate the nursing staff
- Plan & direct in-service training, including the orientation of new staff
- o Assists in keeping & reviewing records/reports required by licensing & payer agencies
- Assures that staffing is adequate to meet the needs of the facility
- o Participates in ordering necessary medical/clinical supplies needed for resident care

Activities

- o Plans, directs, & provides a diversified program of activities geared to interests and needs, as well as physical, mental, & psychosocial well-being of the residents
- o Develops, maintains & reviews care plans

Social Services

- o Social Worker & case workers participate in the intake/screening of new residents
- o Participate in addressing individual, group, & family needs residents
- o Develop care plans for residents' emotional, mental, & physical needs
- Work with community agencies to initiate safe discharges from the facility
- o Coordinate/participate in resident council & address concerns

Watchperson/Operations & Maintenance

- o Patrols building/making rounds
- Monitors visitors
- o Monitors residents while in the lobby and/or on the patio
- o Monitor residents who need to be supervised while smoking
- o Transport specimen to the lab at CRMC as needed
- o Participate in fire drills/emergencies by announcing location of incident and communicating with fire dept./police/etc.

Central Supply/Laundry

- Order and distribute supplies;
- Monitoring inventory
- o Assist in recording of supply charges against various departments
- Supervision of laundry workers
- Washing, drying, and folding resident personal clothing
- o Return clothing to resident rooms/distributing sheets, blankets, pillows, etc.
- Label personal clothing items for all residents
- Maintains record of items brought in upon admission and received during stay

• Adult Day Health Care Program

- o RN Coordinator supervises LPN & CAN
- Assures that high standards of care are maintained that meet all CMS, DOH regulations
 & guidelines
- o Provides supervision of nursing services provided to registrants
- o Monitor medication regimens
- Schedules MD appointments as necessary
- Interviews potential admissions & completes necessary documentation when they are admitted to the program
- o Schedule regular care plan meetings with the registrant and/or family
- o Communicate with other community agencies who are involved in meeting the individual needs of the registrants
- o CNA facilitates activities for the registrants and, with assistance from the nurses, provides personal care to registrants as needed

Lunch and snacks are provided to the registrants as part of the daily schedule

Fiscal/General Accounting

- Develop, oversee, and audit fiscal policies
- o Perform accounting, auditing, budget maintenance, and other fiscal related duties
- o Prepare and present reports with respect to the facility's operations and budget
- Conducts cost analysis
- o Maintain an accounts receivable system involving resident billing
- Maintain system of records on employee payroll
- Process, sort, and index bills and receipts and maintain resident personal needs accounts
- Work closely with other departments and vendors to obtain supplies and services
- Participate in paperwork necessary for bid specifications

Administration

- o Includes the Administrator and the Administrative Secretary
- Administrator is a mandated position by CMS/DOH and responsibilities include planning, organizing, directing, managing, and implementing all facets of the nursing home
- o Decisions regarding operations, programming, employment, & integration of services
- Participate in the preparation of the annual budget and the maintenance of supporting records
- Periodically inspects the building, equipment, and service areas and directs repairs as needed
- Works closely with department heads to assure that CMS/DOH regulations and guidelines are being met
- The Administrative Secretary coordinates communication between departments and processes record keeping to ensure efficiency
- Supervises the maintenance of timekeeping and payroll functions
- o Assists in providing general orientation to new staff
- Completes assignments delegated by the Administrator which includes communication with staff and other agencies, acting as a liaison for same, and providing direction to other clerical staff.

Therapy

 Includes Prime Rehab's contract with the facility which covers physical, occupational, and speech therapy

Position Name	Amended 2019	Requested 2020	Recom 2020	Adopted 2020	
	ACC – Nursing	Administration			
Asst Director Nursing Services	1	1	1	1	
Director of Nursing Services	1	1	1	1	
Nursing Admin Totals	2	2	2	2	
	ACC – Inser	vice Training			
ACC Program Coordinator	1	1	1	1	
Inservice Training Totals	1	1	1	1	
	ACC -	Nursing			
ACC Program Coordinator	1	1	1	1	
Behavioral Tech	0	4	2	2	
Domestic Aide	4	4	4	4	
Head Nurse/Unit Leader	4	4	4	4	
House Manager	2	2	2	2	
Licensed Practical Nurse	18	20	19	19	
Nurse Practitioner	0	1	0	0	
Nursing Assistant	63	69	67	67	
Nursing Assistant RPT	9	9	9	9	
Registered Prof Nurse	10	10	10	10	
Registered Prof Nurse PD	1	1	1	1	
Registered Prof Nurse PT	1	1	1	1	
Nursing Totals	113	126	120	120	
	ACC – Adı	ult Day Care			
ACC Program Coordinator	1	1	1	1	
Licensed Practical Nurse	1	1	1	1	
Nursing Assistant	1	1	1	1	
Adult Day Care Totals	3	3	3	3	
	ACC – Central	Medical Supply			
Coord Supply & Inventory Control	1	1	1	1	
Supply & Inventory Control Clrk	1	1	1	1	
Central Medical Supply Totals	2	2	2	2	
ACC – Activities					
Activities Director	1	1	1	1	
Leisure Time Activities Aide	6	6	6	6	
Activities Totals	7	7	7	7	
	ACC - Phys	sical Therapy			
Dir Rehab Services	1	1	1	1	
Physical Therapy Totals	1	1	1	1	

ACC – Social Services					
Caseworker	2	2	2	2	
Supv Social Worker (ACC)	1	1	1	1	
Social Services Totals	3	3	3	3	
Ac					
Clerk	0	1	0	0	
Dietetic Svcs Asst	1	1	1	1	
Dietetic Svcs Supervisor	1	1	1	1	
Dietician	1	1	1	1	
Dietary Servicers –Supv Totals	3	4	3	3	
	ACC – Dietary Servi	ces			
Asst Cook	3	3	3	3	
Asst Cook PD	1	1	1	1	
Cook	1	1	1	1	
Food Svc Helper - ACC	17	17	17	17	
Food Svc Helper – ACC RPT	1	1	1	1	
Dietary Servicers Totals	23	23	23	23	
	ACC – Meals on Wh	eels			
Asst Cook	1	1	1	1	
Food Svc Helper - ACC	1	1	1	1	
Meals on Wheels Totals	2	2	2	2	
ACC -	- Operations and Ma	intenance			
Building Safety Monitor	3	3	3	3	
Building Safety Monitor PD	1	1	1	1	
Building Safety Monitor RPT	1	1	1	1	
Operations and Maint Totals	5	5	5	5	
	ACC – Laundry and L	inen			
Laundry Worker	3	3	3	3	
Laundry Worker RPT	1	1	1	1	
Laundry and Linen Totals	4	4	4	4	
	ACC – Fiscal Service	es			
Fiscal Administrative Officer	1	1	1	1	
Fiscal Services Totals	1	1	1	1	
	ACC – General Accou	nting			
Med Coding & Billing Specialist	1	1	1	1	
Senior Account Clerk	1	1	1	1	
General Accounting Totals	2	2	2	2	
A	CC – Administrative (Offices			
ACC Staffing Svcs Prog Coord	1	1	1	1	
Administrative Assistant	1	1	1	1	
Administrator ACC	1	1	1	1	
Ward Clerk	4	6	4	4	
Administrative Offices Totals	7	9	7	7	

Revenue	FY2017 Actual	FY2018 Actual	FY2019 Amended	FY2020 Adopted
Departmental Income	24,150,485	14,144,016	15,767,836	16,328,484
State Aid	0	0	0	0
Federal Aid	0	0	0	0
Total Revenue	24,150,485	14,144,016	15,767,836	16,328,484
Expenditures	FY2017 Actual	FY2018 Actual	FY2019 Amended	FY2020 Adopted
Personal Services	6,829,079	7,062,896	7,464,881	8,233,855
Employment Benefits	4,136,015	5,192,088	5,485,480	5,398,159
Contract Services	5,703,163	6,209,014	6,339,076	6,056,850
Fixed Equipment	391,207	835,816	0	9,837
Debt Service	590,292	0	0	0
Total Expenditures	17,649,756	19,299,814	19,289,437	19,698,701



Division of Citizen Services



A6293 Center for Workforce Development

Department Description

The mission of the Sullivan County Center for Workforce Development is to be the recognized leader in providing high quality employment related resources and services to our community's individuals and businesses.

CWD currently oversees and implements employment and training related programs. In addition, the Center for Workforce Development staffs the Workforce Development Board. CWD works closely with the NYS Department of Labor staff and other local partners to provide services to individuals and businesses in Sullivan County. CWD also manages the One Stop Center and is an integral member of the One Stop Operating Consortia.

The Center for Workforce Development is primarily funded with federal dollars. Federal funding is passed to the NYS Department of Labor, which in turn passes the funding through to the County. The Federal Workforce Investment Act mandates the creation of a local Workforce Investment Board. One Board for each Workforce Investment Area is required, and Sullivan County remains its own workforce area. Board responsibilities include development and oversight of local One Stop system, selection and certification of One Stop operator and center(s), oversight of Youth Council (Emerging Worker Council), partnering with economic development efforts, setting benchmarks for the system, and ensuring compliance with Federal and State rules and regulations. The Workforce Investment Act requires the creation of at least one physical One Stop Center. Mandated programs include Title I Administration, Adult, Dislocated Worker and Youth Programs, Welfare to Work, and Title V Senior Community Service Employment Program.

Core Services

Functions of the Center for Workforce Development include:

- Administration: The administration funds cover the fiscal duties required under the Workforce Investment
 Act. This includes the filing of monthly state reports, processing of vouchers, auditing of outside contracts,
 drawing down of funds, procurement, meeting with state monitors/auditors and other related fiscal
 functions.
- Title I Adult Program & Dislocated Worker: Assist individuals in achieving self-sufficiency by providing opportunities to increase their income through higher wage employment, education and/or training, as well as to assist individuals who have been laid off to rapidly reattach to the workforce.
- *Title I Youth Program:* Provide youth with opportunities for education, training and employment. Focus is on education and skills development. Employment is a focus for older youth.
- TANF/SN Employment & Training Program (Welfare to Work): Assist individuals in transitioning off of
 public assistance and into the labor force while complying with mandated activities. Applicants/recipients
 of public assistance receive orientation, assessment of skills, development of Individual Employment Plan,
 direct job referrals, placement in education and /or occupational skills training, placement in work
 experience, monitoring and case management, coordination of supportive services such as transportation
 and child care.
- *Title V Senior Community Service Program:* Provide part time paid public sector work experience, job referral and placement services, and case management services.
- Summer Youth Employment Program: Six weeks of paid work experience and work readiness skills development
- Catskill Ramapo Library System: Provides job search, resume review, preparation and career counseling to Sullivan County residents at various libraries.
- Sullivan Renaissance Youth Internship Program: Provides paid internships to youth to work for various groups participating in the Sullivan Renaissance beautification program.

Position Summary

Position Name	Amended 2019	Requested 2020	Recom 2020	Adopted 2020
Administrative Assistant	1	1	1	1
Asst Dir of Workforce Dev	1	1	1	1
Clerk	1	1	1	1
Comm of Citizen Services	0	0	1	1
Crew Leader	3	3	2	2
CWD Projects Coordinator	1	1	1	1
Dir CWD	1	1	1	1
Empl & Training Specialist	5	5	5	5
Empl & Training Spvr	1	1	1	1
Full Charge Bookkeeper	1	1	1	1
Job Developer	0	1	0	0
Senior Crew Leader	3	3	3	3
Youth Intern	18	18	17	17
Grand Total	36	37	35	35

Revenue	FY2017 Actual	FY2018 Actual	FY2019 Amended	FY2020 Adopted
Departmental Income	439,413	451,166	441,620	449,219
State Aid	0	0	0	0
Federal Aid	754,206	691,694	1,026,474	1,208,289
Total Revenue	1,193,618	1,142,860	1,468,094	1,657,508
Expenditures	FY2017 Actual	FY2018 Actual	FY2019 Amended	FY2020 Adopted
Personal Services	673,255	617,124	868,127	903,129
Employment Benefits	273,848	267,603	313,442	397,457
Contract Services	630,629	510,588	416,034	514,140
Fixed Equipment	0	0	50,000	0
Total Expenditures	1,577,733	1,395,315	1,647,603	1,814,726



A7610 Office for the Aging

Department Description

The mission of the Sullivan County Office for the Aging is to provide information and assistance, inhome and other supportive services to the elderly and their caregivers to enable the elderly to continue to live as independently as possible in their homes and communities.

The Office for the Aging provides many services to Sullivan County residents or property owners 60 years of age and older & who are registered with our office. Some examples are: meals both congregate & home bound, transportation both shopping & medical, legal services, caregiver services, assistive equipment loan, volunteer services, homemaker services, case management, Medicare insurance counseling, information & assistance, HEAP & the Point of Entry program. Our services are ongoing, funded yearly by the New York State Office for the Aging based on allocations by population, & there is no charge to our clients. As our senior population is growing we hope to be able to continue to provide these much needed services to our community.

The Office for the Aging receives funding for its programs from federal and state sources, as well as local donations. It is responsible for the administration of one mandated program, Point of Entry, which is mandated by NYS Elder Law 203 (8).

Core Services

Functions of the Office for the Aging include:

- AAA Transportation
 - o Supplemental program to cover costs of medical transportation & special needs transportation which includes some ambulette transports out of the county.
- Caregiver Resource Center
 - This service provides information & counseling to caregivers through a contract with the Cornell Cooperative Extension.
- Community Services for the Elderly (CSE)
 - Medical Transportation, Information & Assistance, & Case Management
- Nutrition Program Congregate Service Initiative (CSI)
 - Required Dietician provides Nutrition Education & development of menus
- Expanded In-home Services for the Elderly Program (EISEP)
 - o Homecare, medical alerts, medical equipment & case management
 - o Program is designed to help keep seniors in their own homes.
- Health Insurance Information, Counseling and Assistance Program (HIICAP)
 - Health insurance counseling & referral program
 - o Provides key assistance to seniors who are Medicare eligible
- MIPPA SHIP/ADRC
 - o Outreach, Information & Assistance with Medicare Beneficiaries, LIS/MSP & Part D counseling
 - Medicare preventive Services.
- Nutrition Services Incentive Program (NSIP)
 - o Reimburses 69 cents per meal for eligible meals served to both congregate & home bound clients
- Point of Entry
 - o Assist clients, regardless of age, with information for all aspects of Long Term Care
- Retired Senior Volunteer Program (Federal)
 - o Reimburses administrative costs associated with the volunteer program
- Retired Senior Volunteer Program (State)
 - Reimburses some costs for volunteers providing medical transportation out of the County

- Supplemental Nutrition Assistance Program (SNAP)
 - Home delivered meals to home bound clients
 - o Provides a valuable service to our most vulnerable clients, who often do not see anyone other than the driver who delivers their meal
 - o Majority of clients are checked on daily Monday thru Friday
- Title III B
 - Shopping bus service; legal services; case management; information & assistance.
- Title III C-1
 - o Serving congregate meals to clients at 13 Nutrition Sites.
- Title III C-2
 - o Home delivered meals to home bound clients
 - o Provides a valuable service to our most vulnerable clients, who often do not see anyone other than the driver who delivers their meal
 - o Majority of clients are checked on daily Monday thru Friday
- Title III D
 - o Evidence-Based Disease & Disability Prevention Program
 - o Must provide a service as outlined by NYSOFA which may include fall prevention, physical activities, nutrition & diet.
- Title III E
 - o Caregiver services through Cornell Cooperative Extension
 - o Medical alerts
 - o Information & assistance

Position Summary

Position Name	Amended 2019	Requested 2020	Recom 2020	Adopted 2020
	AG – N	Main Unit		
Account Clerk/Database	0	1	0	0
Aging Services Assistant	1	1	1	1
Aging Services Specialist	4	4	4	4
Case Management Spec – EISIP	1	1	1	1
Case Management Spec	1	1	1	1
Director Aging Services	1	1	1	1
Full Charge Bookkeeper	1	1	1	1
Point of Entry Assistant	2	2	2	2
Point of Entry Coordinator	1	1	1	1
RSVP Specialist	.40	.40	.40	.40
AG – Main Unit Totals	12.40	13.40	12.40	12.40
	AG – I	Nutrition		
Aging Services Aide	1	1	1	1
Aging Services Assistant	1	1	1	1
Aging Services Specialist	1	1	1	1
Chauffeur RPT	5	5	5	5
Chauffeur/Floater RPT	1	1	1	1
Nutrition Site Operator PT	3	3	3	3
Nutrition Site Operator RPT	5	5	5	5
Nutrition Services Coordinator	1	1	1	1
AG – Nutrition Totals	18	18	18	18

AG – RSVP					
RSVP Prog Coord	1	1	1	1	
RSVP Specialist	0.60	0.60	0.60	0.60	
AG – RSVP Totals	1.60	1.60	1.60	1.60	
Grand Totals	33	34	33	33	

Revenue	FY2017 Actual	FY2018 Actual	FY2019 Amended	FY2020 Adopted
Departmental Income	133,695	74,474	126,100	102,100
State Aid	621,104	568,292	615,833	675,737
Federal Aid	556,481	649,728	707,699	711,476
Total Revenue	1,311,281	1,292,494	1,449,632	1,489,313
Expenditures	FY2017 Actual	FY2018 Actual	FY2019 Amended	FY2020 Adopted
Personal Services	883,223	890,056	955,108	1,086,771
Employment Benefits	510,647	536,721	592,533	650,343
Contract Services	1,065,485	1,021,214	1,015,074	959,255
Fixed Equipment	0	0	0	0
Total Expenditures	2,459,354	2,447,991	2,562,715	2,696,369



A5680 Transportation

Department Description

The mission of Sullivan County Transportation is to provide safe transport to residents of Sullivan County.

The Public Works Transportation Department provides daily transportation for Veterans to Castle Point and Albany VA hospitals. It also provides in-county medical transportation to seniors through an agreement with the Office for the Aging, and assists with the nutrition program including delivery of homebound meals. A shopping bus service with 2 bus routes daily throughout the County and 2 shopping bus routes are open to the general public.

Transportation receives funding through the State Transportation Operating Assistance (STOA) program administered by NYSDOT. It is a non-mandated department.

Position Summary

Position Name	Amended 2019	Requested 2020	Recom 2020	Adopted 2020
Bus Driver	4	4	4	4
Bus Driver RPT	3	3	3	3
Dir of Transportation	1	1	1	1
Transportation Specialist	1	1	0	0
Van Driver	1	1	1	1
Van Driver (CDL)	1	1	1	1
Van Driver (CDL) PD	1	1	1	1
Van Driver (Non CDL)	2	2	2	2
Van Driver RPT	2	2	2	2
Grand Total	16	16	15	15

Revenue	FY2017 Actual	FY2018 Actual	FY2019 Amended	FY2020 Adopted
Departmental Income	278,486	291,160	294,175	344,175
State Aid	(10,677)	9,043	5,000	155,000
Federal Aid	35,003	15,000	15,000	12,000
Total Revenue	302,812	315,203	314,175	511,175
Expenditures	FY2017 Actual	FY2018 Actual	FY2019 Amended	FY2020 Adopted
Personal Services	342,517	319,312	457,565	400,491
Employment Benefits	129,365	115,240	269,557	225,426
Contract Services	408,737	317,704	402,955	717,475
Fixed Equipment	0	0	64,332	300,000
Total Expenditures	880,619	752,256	1,194,409	1,643,392



A6510 Veterans Service Agency

Department Description

The mission of the Sullivan County Veterans Service Agency is to provide members of the Armed Forces, Veterans, and their dependents and survivors with professional, sympathetic, and courteous advocacy in matters relating to federal, state, and local benefits.

The Veterans Service Agency exists to provide assistance to veterans and their surviving dependents; to advise members of the Armed Forces, Veterans, their Dependents and Survivors of benefits available, changes to laws affecting benefits, and assist them with applying for benefits to which they may qualify; and to verify eligibility of veterans and dependents to be buried in Sullivan County Veterans Cemetery and assign plots.

The Veterans Service Agency receives some funding from the State for training and proficiency needs (\$8,654 in 2011). They also receive reimbursement from Medicaid for indigent burials at the Veterans Cemetery. The Veterans Service Agency is mandated to provide general assistance to local veterans as per New York State Executive Law - Article 17 Part 357.

Core Services

Functions of the Veterans Service Agency include:

- Explanation of Federal, State and County Veterans Programs
- Assistance with submission of benefit claims
- Represent claimants to VA
- Outreach and education programs
- Home and residential facility visits
- Coordinate with local Veterans organizations to deliver assistance to Veterans and families in need.
- Administrative functions of the Veterans Cemetery including assignment of burial plots, process requests
 for grave markers, process burial benefit requests to VA, coordinate ground maintenance with funeral
 directors and cemetery ground staff, attend to family concerns and requests.
- Administrative functions related to veteran transportation including establishing eligibility for transportation, recording reservations for transmittal to DPW, assisting Veterans with medical appointments at VA medical facilities, and acting as liaison between Veterans and DPW for physical transportation. Veteran's Service Agency has a contract with Public Works for transportation.

Position Summary

Position Name	Amended 2019	Requested 2020	Recom 2020	Adopted 2020
Dir Veterans Svs	1	1	1	1
Executive Sec	1	1	1	1
Veterans Svc Officer	3	3	3	3
Grand Total	5	5	5	5

Revenue	FY2017 Actual	FY2018 Actual	FY2019 Amended	FY2020 Adopted
Departmental Income	8,100	4,950	9,450	9,450
State Aid	8,529	10,529	8,529	52,000
Federal Aid	0	0	0	0
Total Revenue	16,629	15,479	17,979	61,450
Expenditures	FY2017 Actual	FY2018 Actual	FY2019 Amended	FY2020 Adopted
Personal Services	248,444	251,555	255,056	270,056
Employment Benefits	159,541	181,479	186,855	195,035
Contract Services	271,212	237,808	223,574	215,592
Fixed Equipment	0	0	0	0
Total Expenditures	679,197	670,842	665,485	680,683



A7310 Youth Programs

Department Description

The mission of the Youth Bureau is to promote the well-being of all youth ages 0–21 and to advance positive youth development.

The Youth Bureau's goals are to advance the physical, moral, mental, and social development of youth through positive youth activities; aid agencies in addressing the risk factors that lead to juvenile delinquency and youth crime; and encourage towns and villages to provide youth activities by giving them funds and technical assistance. The Youth Bureau functions and essential tasks are defined by NYS executive law and NYS Office of Children and Family Services (OCFS) policies and procedures.

The Youth Bureau receives funding from the State which is passed through to local youth programs, as well as some funding which is utilized by the County for administration of the department. The Youth Bureau is a non-mandated office.

Core Services

Functions of the Youth Bureau include:

- Program Funding and Oversight The Youth Bureau is the agency at the county level through which NYS OCFS directs funds to youth development and prevention. This function includes:
 - o Observation and evaluation
 - Technical assistance with grant proposals
 - Measurement and reporting
 - o Data entry into State computer system and reporting to State in accordance with State deadline
 - Fiscal monitoring
 - Assistance with and processing of fiscal claims, and oversight of programs granted special funds by Sullivan County Legislature
- Planning The Youth Bureau participates actively in cross-systems strategic planning groups, which include:
 - Conducting needs assessment and countywide strategic planning through the State-mandated Child and Family Services Plan (CFSP)
- Promoting Opportunities and Collaboration The Youth Bureau actively promotes positive youthdevelopment opportunities through sharing information and resources, and through outreach and advocacy to youth-serving programs.

Position Summary

Position Name	Amended 2019	Requested 2020	Recom 2020	Adopted 2020
Administrative Assistant	1	1	1	1
Dir Youth Services	1	1	1	1
Youth Totals	2	2	2	2

Revenue	FY2017 Actual	FY2018 Actual	FY2019 Amended	FY2020 Adopted
Departmental Income	0	0	0	0
State Aid	72,977	72,977	72,982	72,982
Federal Aid	0	0	0	0
Total Revenue	72,977	72,977	72,982	72,982
Expenditures	FY2017 Actual	FY2018 Actual	FY2019 Amended	FY2020 Adopted
Personal Services	95,771	101,537	105,894	110,186
Employment Benefits	54,261	66,002	66,499	68,461
Contract Services	148,554	146,696	155,567	153,267
Fixed Equipment	0	0	0	0
Total Expenditures	298,585	314,234	327,960	331,914



Division of Environmental Sustainability, Beautification and Recreation



A8090 Office of Sustainable Energy

Department Description

The mission of the Sullivan County Office of Sustainable Energy is to develop cost effective projects, policies and practices that make County operations and our surrounding community more sustainable, resilient, healthy, energy efficient and environmentally responsible.

The Office of Sustainable Energy (OSE) works to achieve its mission in County operations and throughout the community by providing research, analysis, strategies, informational outreach and project support on a range of issues relating to sustainability, and by working in close coordination with numerous County departments, local and state agencies and community organizations to maximize the resources available to the County and its residents.

The Office of Sustainable Energy receives no outside funding and is 100% County cost; however, the office strives to reduce the County's overall operational costs through aggressive pursuit of outside grant funding as well as reducing the County's overall energy consumption. It is a non-mandated function of the County.

Core Services

Functions of the Office of Sustainable Energy include:

- Implementation of sustainable energy policy and goals as set forth by the Sullivan County Legislature
- Working with our local community partners, OSE is committed to participating in joint sustainable initiatives with our towns, villages, school districts and not-for-profit entities that would reduce the carbon footprint of Sullivan County while also reducing and/or stabilizing costs to our residents and businesses

Position Summary

Position Name	Amended 2019	Requested 2020	Recom 2020	Adopted 2020
Sustainability Analyst PT	2	2	2	2
Sustainability Coord	1	1	1	1
Totals	3	3	3	3

Revenue	FY2017 Actual	FY2018 Actual	FY2019 Amended	FY2020 Adopted
Departmental Income	0	0	0	0
State Aid	0	0	10,000	0
Federal Aid	0	0	0	0
Total Revenue	0	0	10,000	0
Expenditures	FY2017 Actual	FY2018 Actual	FY2019 Amended	FY2020 Adopted
Personal Services	104,305	118,214	137,557	151,797
Employment Benefits	39,949	51,212	63,355	67,271
Contract Services	15,101	10,357	16,450	327,390
Fixed Equipment	0	0	0	0
Total Expenditures	159,355	179,783	217,362	546,458



A7110 Parks and Recreation/ A7450-7520 Museums

Department Description

The mission of Parks, Recreation and Beautification is to preserve and enhance the quality of life in Sullivan County by providing citizens and visitors with open space and leisure activities for a variety of ages.

This mission is to provide outdoor leisure areas, swimming (guarded beach), hiking, picnic grounds, boating, fishing, hunting, and roadside trash removal.

The Department of Parks, Recreation and Beautification receives little outside funding. Some revenue is generated from admissions, pavilion rentals, and boat rentals at Lake Superior State Park. It is a non-mandated department, however, the County is currently under a 25 year lease agreement with the Palisades Interstate Parks Commission for the operation of Lake Superior State Park.

Sullivan County Museums receive little outside revenue. Admissions, sales at the Fort Delaware Gift Shop, and donations provide some outside funding. The museums are not a mandated service.

Core Services

Functions of the Parks and Recreation department include:

- one state park operated under contract by the County, Lake Superior
- four historical parks, including Stone Arch Bridge, Livingston Manor Covered Bridge, Minisink Battlegrounds, and the D & H Canal Linear Park
- Beautification programs include Adopt an Exit, Litter Pluck and Clean Team.
- The Sullivan County Department of Parks, Recreation and Beautification is also responsible for the operation of three museums: the Sullivan County Museum in Fallsburg, the D&H Canal Museum at Lock 50 in Mamakating, and the Fort Delaware Museum of Colonial History in Tusten.
- The Sullivan County Museum provides space for the Sullivan County Historical Society and other community organizations. It features exhibits of Sullivan County history.
- The D&H Canal Museum at Lock 50 is a seasonally staffed museum and interpretive center.
- Fort Delaware Museum of Colonial History is a seasonally operated living history museum that provides visitors with real life demonstrations of colonial life.

Position Summary

Position Name	Amended 2019	Requested 2020	Recom 2020	Adopted 2020		
	P/R /	Admin				
Account Clerk/Database	0.5	0.5	0.5	0.5		
Dir Parks Rec & Beauti Progs	1	1	1	1		
Grounds Maint Worker I	1	1	1	1		
Grounds Maint Worker II	1	1	1	1		
Laborer I	1	2	1	1		
Student Worker Seas	4	4	4	4		
P/R Admin Totals	8.5	9.5	8.5	8.5		
P/R Lake Superior Park						
Asst Park & Recrtn Dir/Lifeguard	1	1	1	1		
Laborer I Seas	3	3	3	3		
Lifeguard	7	7	7	7		
Park Entry Attendant Seas	2	2	2	2		
Park Mgr Seas	1	1	1	1		
P/R Lake Superior Park Totals	14	14	14	14		
	SC M	useum				
Museum Attendant PD	2	2	2	2		
Museum Attendant PT	1	1	1	1		
SC Museum Totals	3	3	3	3		
D & H Canal Museum						
Sr Visitors Exp Associate	1	1	1	1		
Visitors Experience Associate	1	1	1	1		
D & H Canal Museum Totals	2	2	2	2		
Grand Totals	28	29	28	28		

Revenue	FY2017 Actual	FY2018 Actual	FY2019 Amended	FY2020 Adopted
Departmental Income	92,770	99,058	87,350	87,400
State Aid	0	0	0	0
Federal Aid	0	0	0	0
Total Revenue	92,770	99,058	87,350	87,400
Expenditures	FY2017 Actual	FY2018 Actual	FY2019 Amended	FY2020 Adopted
Personal Services	224,688	230,116	387,958	387,811
Employment Benefits	57,894	69,667	150,509	205,101
Contract Services	103,870	43,562	89,561	80,300
Fixed Equipment	0	30,067	0	10,000
Total Expenditures	386,451	373,412	702,028	683,212



Division of Information Technology Services



A1680 Information Technology Services

Department Description

The mission of the Information Technology Services (ITS) is to be a leader in providing government services through innovative, reliable, and responsive information technology solutions, as well as to affect fundamental rethinking and redesign of business processes and support functions to achieve dramatic improvements in critical modern measures of performance such as cost, quality, service and speed.

The Department of Information Technology Services (ITS) is a business process service bureau that provides IT services and information to all County Divisions, several local governmental units (assessors, law enforcement, etc.), internal customers (users), vendor and service accounts and computer and server accounts. ITS is responsible for over 370 applications, copy/print/scan services, all fax and VoIP/legacy phones, and provides systems support, maintenance, enhancements and new development for all major systems applications. ITS is under the administration of the Division of Management and Budget and the County Manager and is comprised of four organizational disciplines, including Administration – Internal Services, Application Services, Technical Systems and Networking. There are a little over 65 unique job classifications within the ITS Department performed and carried out.

ITS charges back approximately one third of its budget to departments that receive state and federal reimbursement for services in order to maximize revenue to the County. The remaining two thirds is county share. ITS is a non-mandated office, however, the department provides support and solutions to mandated programs and functions that exist in other departments.

Functions of the Department of Information Technology Services include: Computer support, Network support, Security (protection of the County's electronic infrastructure from attacks both foreign and domestic), Software solutions, Telephone services, Copy & print services, Administrative functions, and Employee training.

Position Summary

Position Name	Amended 2019	Requested 2020	Recom 2020	Adopted 2020
Chief Info Officer	1	1	1	1
Client Support Tech Asst I	1	1	1	1
Client Support Tech Asst II	0	0	1	1
Client Support Tech I	4	5	4	4
Deputy Chief Information Officer	0	1	0	0
Dir Apps Dev & Support	1	1	1	1
Dir Operations and Network Admin	1	1	1	1
Help Desk/Doc Specialist	1	1	1	1
Info/Network Security Officer	1	1	1	1
Information Tech Admin Coord Ass	0	1	0	0
IT Administrative Coord	1	1	1	1
Mgt Info Systems Coord	1	1	1	1
PC Specialist	2	2	2	2
Public Safety Tech Specialist	0	1	0	0
Sr Network Engineer	1	1	1	1
Sr PC Specialist	1	1	1	1
Grand Total	16	20	17	17

Revenue	FY2017 Actual	FY2018 Actual	FY2019 Amended	FY2020 Adopted
Departmental Income	737,017	766,205	1,114,849	1,311,298
State Aid	0	0	0	0
Federal Aid	0	0	0	0
Total Revenue	737,017	766,205	1,114,849	1,311,298
Expenditures	FY2017 Actual	FY2018 Actual	FY2019 Amended	FY2020 Adopted
Personal Services	836,718	904,892	944,324	1,033,647
Employment Benefits	447,426	504,972	567,153	566,356
Contract Services	2,838,594	3,298,540	3,786,164	3,508,749
Fixed Equipment	0	0	200,000	0
Total Expenditures	4,122,738	4,708,405	5,497,641	5,108,752



Miscellaneous



A1910 Unallocated Insurance

Department Description

The Unallocated Insurance organization is utilized to pay for the various insurance policies of the County and for our insurance broker. Policies include:

- Property
- Liability
- Inland marine
- Excess property
- Boiler and machinery systems breakdown
- Commercial excess liability policy

All of the bills for these services are expensed to this organization. This organization bills back various departments for their share of the coverage. Not all of the organizations expenses are charged back to the departments.

While various departments are billed back for their share of coverage, ultimately the cost of unallocated insurance is 100% County Share.

Revenue	FY2017 Actual	FY2018 Actual	FY2019 Amended	FY2020 Adopted
Departmental Income	445,776	435,329	436,739	492,281
State Aid	0	0	0	0
Federal Aid	0	0	0	0
Total Revenue	445,776	435,329	436,739	492,281
Expenditures	FY2017 Actual	FY2018 Actual	FY2019 Amended	FY2020 Adopted
Personal Services	0	0	0	0
Employment Benefits	0	0	0	0
Contract Services	877,667	885,378	971,900	1,001,284
Fixed Equipment	0	0	0	0
Total Expenditures	877,667	885,378	971,900	1,001,284



A1920 Municipal Association Dues

Department Description

The Municipal Association Dues organization provides funding for municipal dues to the New York State Association of Counties, National Association of Counties, Hudson Valley Regional Council, Coalition of Watershed Towns, and Pattern for Progress. All dues are 100% County share, and none of the agency payments are a mandated service.

- New York State Association of Counties:
 - o The mission of NYSAC is to represent, educate, advocate for, and serve Member Counties and the thousands of elected and appointed county officials who serve the public.
- National Association of Counties:
 - o NaCO is the only national organization that represents County governments before the Administration and Congress. NaCO provides essential services to the nation's 3,068 counties.
- Hudson Valley Regional Council:
 - Provides a comprehensive range of services associated with the growth and development of communities within the Hudson Valley. The Council acts as a link between local needs and federal/state funding programs. The Council creates a Comprehensive Economic Development Strategy (CEDS) for the region. The CEDS allows for Federal funding opportunities.
- Coalition of Watershed Towns:
 - The Coalition of Watershed Towns is an organization that represents and lobbies on behalf of towns in the NYC watershed.
- Pattern for Progress
 - o Pattern for Progress' mission is to promote regional, balanced and sustainable solutions that enhance the growth and vitality of the Hudson Valley.

Expenditures	FY2017 Actual	FY2018 Actual	FY2019 Amended	FY2020 Adopted
Personal Services	0	0	0	0
Employment Benefits	0	0	0	0
Contract Services	35,477	34,484	46,155	33,446
Fixed Equipment	0	0	0	0
Total Expenditures	35,477	34,484	46,155	33,446



A1930 Judgments and Claims

Department Description

The Judgments and Claims organization is used to record expenses for judgments and settlements against the County.

Expenses associated with Judgments and Claims are 100% County cost with no outside funding. County law section 355 (d) requires a statement of the amount recommended as necessary to be appropriated for the payment of judgments against the County payable during the ensuing fiscal year.

Expenditures	FY2017 Actual	FY2018 Actual	FY2019 Amended	FY2020 Adopted
Personal Services	0	0	0	0
Employment Benefits	0	0	0	0
Contract Services	431,608	80,456	150,000	200,000
Fixed Equipment	0	0	0	0
Total Expenditures	431,608	80,456	150,000	200,000



A1989-99 Other Government Support- Misc. Expense

Department Description

The Miscellaneous Expense organization contains line items for the Refund of Real Property Taxes, Bond and Note Expense, and Contingency Appropriations.

This Budgetary Organization receives its funding from the County's general fund and is 100% County cost.

Refund of Real Property Taxes:

o The Refund of Real Property Taxes expense appropriation is used to record expenses associated with the cancellation of unenforceable taxes, correct errors in essential fact on tax rolls, correct clerical errors on tax rolls, and for the reduction in taxes associated with challenges to tax assessments.

• Bond & Note Expense:

o The Bond & Note Expense appropriation is used to record expenses associated with the issuance of debt obligations. These expenses typically include payment for bond advisors, the publication expense associated with the posting of bond notices of estoppels, the advertisement of the pending bond sale, and the printing of the bonds.

Contingency Appropriations

O A contingency line item is included in the budget to provide funding for unexpected events. Statutory law provides specific limits on the amount that can be budgeted in this line item. County Law Section 365 (1) (3) authorizes contingency appropriations for Counties. Expenditures may not be charged directly to the contingency appropriation. The Legislature must first modify the budget by transferring from the contingency appropriation to the appropriation account needing funding. Using contingency appropriation does not increase the original budget, it reallocates funding.

Department Resources

Expenditures	FY2017 Actual	FY2018 Actual	FY2019 Amended	FY2020 Adopted
Personal Services	0	0	0	0
Employment Benefits	0	0	0	0
Contract Services	430,355	260,013	1,022,468	1,044,248
Fixed Equipment	0	0	0	0
Total Expenditures	430,355	260,013	1,022,468	1,044,248



A2490 Community College Tuition

Department Description

This account reflects tuition chargebacks made by the County to other in-state community colleges attended by Sullivan County residents. There are two components of the Chargebacks the County pays to community colleges:

- Operating Chargebacks: Community colleges charge to and collect from each county within the state, an allocable portion of the local sponsor's share of the operating costs of such community colleges attributable to such nonresident students, computed on a per student basis.
- Capital Chargebacks: Monies received from the counties shall be deposited in the community college fund in accordance with subdivision 5-b of section 6304 of the Education law and shall be separately accounted for within said fund, and be used:
 - 1. To meet the sponsor's share of the costs of acquisition of land and the acquisition, construction or rehabilitation of buildings;
 - 2. To reduce indebtedness of the sponsor incurred for capital costs of a community college;
 - 3. To pay the sponsor's costs of financing such indebtedness; and
 - 4. For the sponsor's share of such other purposes as are normally permitted within an approved capital construction budget

Sullivan County pays to each Community College \$300 per full-time student.

New York Education Law sections 6304 and 6305 govern community college chargebacks.

Revenue	FY2017 Actual	FY2018 Actual	FY2019 Amended	FY2020 Adopted
Departmental Income	0	0	0	0
State Aid	0	0	0	0
Federal Aid	0	0	0	0
Total Revenue	0	0	0	0
Expenditures	FY2017 Actual	FY2018 Actual	FY2019 Amended	FY2020 Adopted
Personal Services	0	0	0	0
Employment Benefits	0	0	0	0
Contract Services	1,304,562	1,394,596	1,375,000	1,375,000
Fixed Equipment	0	0	0	0
Total Expenditures	1,304,562	1,394,596	1,375,000	1,375,000



A2495 Community College Contribution

Department Description

The Contribution to College budget organization reflects the annual County subsidy paid to the Sullivan County Community College operating budget. Community Colleges were to be funded one-third from the Counties, one-third from tuition, and one-third from State Aid. This formula has changed over the years as the State reduced the amount of aid it sends to the Community College.

In addition to tuition chargebacks, and the contribution to the Sullivan County Community College, the County has annual debt services payments associated with debt issued for college construction projects.

The County contribution to the College is 100% County cost with no outside funding.

As a local sponsor, the County is required to provide funding to Sullivan County Community College, as mandated by State Education law section 6304(c).

Revenue	FY2017 Actual	FY2018 Actual	FY2019 Amended	FY2020 Adopted
Departmental Income	0	0	0	0
State Aid	0	0	0	0
Federal Aid	0	0	0	0
Total Revenue	0	0	0	0
Expenditures	FY2017 Actual	FY2018 Actual	FY2019 Amended	FY2020 Adopted
Personal Services	0	0	0	0
Employment Benefits	0	0	0	0
Contract Services	4,300,000	4,300,000	4,300,000	4,300,000
Fixed Equipment	0	0	0	0
Total Expenditures	4,300,000	4,300,000	4,300,000	4,300,000



A3620 Safety Inspection/ Electrical Licensing

Department Description

The purpose of the Sullivan County Electrical Licensing Board is to ensure that all electricians doing work in Sullivan County have the proper training to work safely and make proper installations, repairs and improvements to electrical systems

The Electrical Licensing Board generates revenue for the County through fees for testing and licenses. It is a non-mandated program.

Core Services

Functions of the Electrical Licensing Board include:

- Administration of background checks of training and experience
- Testing; issuance of a master electrical license to all persons who are qualified
- Collection of required annual fee for license

Revenue	FY2017 Actual	FY2018 Actual	FY2019 Amended	FY2020 Adopted
Departmental Income	57,440	64,660	50,000	50,000
State Aid	0	0	0	0
Federal Aid	0	0	0	0
Total Revenue	57,440	64,660	50,000	50,000
Expenditures	FY2017 Actual	FY2018 Actual	FY2019 Amended	FY2020 Adopted
Personal Services	2,019	5,000	5,000	5,000
Employment Benefits	57	190	0	0
Contract Services	1,121	1,085	8,304	3,000
Fixed Equipment	0	0	0	0
Total Expenditures	3,198	6,276	13,304	8,000



A6410 Public Information

Department Description

Appropriations from the "Public Information" budget organization include funding for a contract to a not-for-profit tourism agency, which receives 85% of the room tax receipts collected by the County. Additionally, funding in the amount of \$50,000 is budgeted for a "matching funds" program to assist local businesses with advertising.

New York State Tax Law section 1202-J*2 mandates that, "All revenues resulting from the imposition of the tax authorized by this section shall be paid into the treasury of the County of Sullivan and shall be credited to and deposited in the general fund of the county; thereafter to be allocated and paid to a not-for-profit corporation under contract with the county for the promotion of tourism in the county. Provided, however, that such local law shall provide that the county shall be authorized to retain up to a maximum of fifteen percent of such revenue to defer the necessary expenses of the county in administering such tax."

Revenue	FY2017 Actual	FY2018 Actual	FY2019 Amended	FY2020 Adopted
Departmental Income	0	0	0	0
State Aid	0	0	0	0
Federal Aid	0	0	0	0
Total Revenue	0	0	0	0
Expenditures	FY2017 Actual	FY2018 Actual	FY2019 Amended	FY2020 Adopted
Personal Services	0	0	0	0
Employment Benefits	0	0	0	0
Contract Services	736,577	1,190,914	1,676,061	1,595,000
Fixed Equipment	0	0	0	0
Total Expenditures	736,577	1,190,914	1,676,061	1,595,000



A6989 Economic and Community Development

Department Description

Appropriations from the Economic and Community Development budget organization include funding for the contract to the Partnership for Economic Development, as well as funding allocated for the economic development of new initiatives.

These appropriations are 100% County Cost and receive no outside funding. The organization does not include any mandated services.

Sullivan County Partnership for Economic Development:

The Sullivan County Partnership was established in 1994 via the private business sector as a vehicle to facilitate the economic development in Sullivan County, with the goal to positively impact its members and by extension the residents of Sullivan County. Throughout its existence, the Partnership has worked to solidify its organizational structure; it also helped develop and strengthen partnerships within the business community, government, and other service organizations, as well as conduct, the external marketing of Sullivan County for business investment.

The Partnership plays a pivotal role in providing programmatic services to both small and large businesses, adding value to the private sector. This balanced approach has led to the creation of stable, long-term revenue for the County of Sullivan over many years (as well as for local school districts and municipalities). Moreover, it has acted as a primary catalyst for private sector investment and job growth.

The Partnership's strategy has been implemented throughout its existence with periodic review and revisions as needed. Benefits to the County are not only realized in the short term when projects are initially approved, but also in the long term as those projects continue to pay taxes and maintain and/or increase jobs in perpetuity. It is important to understand that, but for this effort, those investments would not be realized. While the economic downturn of 2008 challenged us all, in particular our ability to provide services at the same level we once did, we have come back full circle and with the benefits we have fostered have been giving back directly to our member businesses, municipalities and residents, by fostering a positive business environment. Certainly, without these continuing efforts our current economic situation would not have been realized.

At the core of our efforts we must continue our work to develop suitable shovel-ready sites; ongoing business expansion; increased participation from the private sector; and, programs to provide technical services for the small business community. These are just a few of the many benefits that the Partnership provides.

Members of the Partnership Board hold an annual strategic retreat, intended to formulate and or tweak plans that guide the organizations program of work for the coming year. While some of these initiatives focus on the infrastructure of the organization, a set of core strategies have been maintained, with many of them having brought to fruition projects large and small that have

impacted most all of our municipalities in a positive way. In 2016 the Sullivan County Partnership charged its strategic planning committee to review the current strategic plan, make any adjustments necessary and to recommend any new initiatives moving forward. In 2020, the strategic Planning Committee will reconvene and review the plan and adjust as needed to better maximize new opportunities and anticipate challenges that have or will develop along the way.

Revenue	FY2017 Actual	FY2018 Actual	FY2019 Amended	FY2020 Adopted
Departmental Income	0	0	0	0
State Aid	0	0	0	0
Federal Aid	0	0	0	0
Total Revenue	0	0	0	0
Expenditures	FY2017 Actual	FY2018 Actual	FY2019 Amended	FY2020 Adopted
Personal Services	0	0	0	0
Employment Benefits	4,292	1,736	0	0
Contract Services	75,000	100,000	355,000	155,000
Fixed Equipment	0	0	0	0
Total Expenditures	79,292	101,736	355,000	155,000



A8989-99 Other Home & Community Services/ Misc. Expenses

Department Description

Appropriation code A8989-99 includes funding for the contract to Cornell Cooperative Extension of Sullivan County.

The contract is funded by the County's general fund and is 100% County cost. The contract does not represent a mandated service.

Cornell Cooperative Extension acts as a gateway to knowledge, life skills and experiences for better living. They bring together and partner with government, business and community based groups to serve all residents and visitors of Sullivan County. CCE meets the changing needs of the county and its diverse population by employing the latest technology, research based education and highly trained professional staff, and offers a variety of programs which cover agriculture and food systems, community and economic vitality, environment and natural resources, nutrition and healthy families, and youth development.

Revenue	FY2017 Actual	FY2018 Actual	FY2019 Amended	FY2020 Adopted
Departmental Income	0	0	0	0
State Aid	0	0	0	0
Federal Aid	0	0	0	0
Total Revenue	0	0	0	0
Expenditures	FY2017 Actual	FY2018 Actual	FY2019 Amended	FY2020 Adopted
Personal Services	0	0	0	0
Employment Benefits	0	0	0	0
Contract Services	496,767	557,973	540,000	540,000
Fixed Equipment	0	0	0	0
Total Expenditures	496,767	557,973	540,000	540,000



A9730 Bond Anticipation Notes

Department Description

This budget organization includes appropriations for principal and interest payments on short term borrowing or bonds.

Revenue	FY2017 Actual	FY2018 Actual	FY2019 Amended	FY2020 Adopted
Principal	200,000	0	0	0
Interest	4,000	0	0	69,859
Total Debt Service	204,000	0	0	69,859



A9760 Tax Anticipation Notes

Department Description

This line includes short term bonds issued to provide cash flow until such time as other anticipated revenue is realized.

Expenses	FY2017 Actual	FY2018 Actual	FY2019 Amended	FY2020 Adopted
Debt Service – Interest	126,000	0	0	0
Total Expenses	126,000	0	0	0



A9901 Interfund Transfers

Department Description

This budget organization provides subsidies from the County's General Fund to its other operating funds, such as the County Road Fund and Road Machinery Fund.

Expenditures	FY2017 Actual	FY2018 Actual	FY2019 Amended	FY2020 Adopted
Transfers	28,493,885	26,328,262	25,733,069	27,331,655
Total Expenditures	28,493,885	26,328,262	25,733,069	27,331,655



A9999 General Fund Revenues

Department Description

This budget organization accounts for revenue not directly associated with a specific department, such as sales tax.

Revenue	FY2017 Actual	FY2018 Actual	FY2019 Amended	FY2020 Adopted
Departmental Revenue	117,482,717	126,181,122	62,089,349	66,379,527
State Aid	0	0	0	0
Total Revenue	117,482,717	126,181,122	62,089,349	66,379,527



AXX89-98 Post Employment Benefits

Department Description

Post Employment Benefits are available to all retired County employees who are eligible based on age and on years of service. These budget organizations also account for expenses related to employees who are separated from employment and are eligible for unemployment benefits. There are seven (7) budget organizations in the General Fund that account for post-employment benefits, accounting for retirees based upon the governmental function of the department from which they retired:

- A-1989-98 General Governmental Support
- A-3989-98 Public Safety
- A-4989-98 Health
- A-5989-98 Transportation
- A-6990-98 Economic Assistance and Opportunity
- A-6991-98 -- Economic Assistance DFS
- A-7989-98 Culture and Recreation
- A-8989-98 Home and Community Services

Expenditures	FY2017 Actual	FY2018 Actual	FY2019 Amended	FY2020 Adopted
Personal Services	0	0	0	0
Employment Benefits	3,737,742	4,069,538	3,792,612	4,110,109
Contract Services	0	0	0	0
Fixed Equipment	0	0	0	0
Total Expenditures	3,737,742	4,069,538	3,792,612	4,110,109



V-Fund: Debt Service

Revenue	FY2017 Actual	FY2018 Actual	FY2019 Amended	FY2020 Adopted
Departmental Revenue	29,717	40,963	0	0
Interfund Transfers	12,800,359	14,341,778	14,237,039	13,342,353
Federal Aid	153,673	144,316	0	0
Total Revenue	12,983,749	14,527,057	14,237,039	13,342,353
Expenditures	FY2017 Actual	FY2018 Actual	FY2019 Amended	FY2020 Adopted
Misc Expenses	14,341	10,011	0	0
Debt Service – Principal	7,615,861	9,620,000	9,520,000	8,810,000
Debt Service – Interest	5,323,481	4,856,083	4,717,039	4,532,353
Interfund Transfers	30,065	40,963	0	0
Total Expenditures	12,983,748	14,527,057	14,237,039	13,342,353



Sullivan County Adopted Budget Executive Summary

2020

A list of terms in the subject of government, accounting, budget and management with accompanying definitions.

Glossary

Access Fee A fee charged to each improved parcel based upon the parcel's access to

certain infrastructure. In Sullivan County, an access fee is charged to each improved parcel based upon the parcel's access to the County solid waste

system.

Account Code An expenditure classification based upon types or categories of spending,

such as positions, office supplies, or various types of interdepartmental

expenses.

Accounting System The total set of records and procedures, which are used to record and

report information on the financial operations of an organization.

Accrual Basis of Accounting

Transactions are recorded to a fiscal year when the event takes place, regardless of when payment was actually received. The revenues are recorded during the period which the revenue-generating activities are being performed. The expenses are recorded when the services and goods

are received.

Administrative Cost The expense that an organization incurs not directly tied to a specific

function such as manifesting, production or sales.

Agritourism The practice of touring agricultural areas to see farms and often to

participate in farm activities.

Allocate To set apart for a particular purpose; assign or allot.

Anticipation The performance of an act or obligation before it is legally due.

Appropriation A government legislative body's authority that allows officials to incur

obligations and to make public fund expenditures. Usually made for fixed

amounts and are normally granted for a one-year period.

Assessed Valuation The estimated value for real estate or other property by a government as a

basis for levying taxes. The value may only be a fraction of its market value.

Asset Property that has a monetary value that must be accounted for, owned by

the County.

Assigned Fund Balance Amounts a government intends to use for a specific purpose; intent can be

expressed by the governing body or by an official or body to which the

governing body delegates the authority.

Attributable Revenue The revenue generated as a direct consequence of the provision of a

specific governmental activity, such as fees for service, state or federal aid

for programs, and income from sales.

Audit The collection and careful review of appropriate documents to assess the

accuracy of financial statements and the fairness and efficiency with which

management carries out its responsibilities.

Authorized Positions Positions that the legislative body has formally approved for a given period.

Balanced Budget A budget in which estimated revenues, including any appropriated fund

balance, is equal to estimated expenditures or appropriations.

Bond A written promise under which a person or government guarantees to pay a

stated sum of money (with a specified interest rate) on or before a specified day. Repayments of principle and interest payments are detailed in a debt

schedule and are budgeted as debt service.

Bond Rating A system of rating securities for the purpose of indicating the relative

creditworthiness, being performed by an independent rating service.

Budget A comprehensive financial plan of operation which allocates available

revenues among competing expenditure requirements for a given time

period.

Budget Amendment The legal process used to make changes to budget appropriation or

revenue. The modifications to the adopted budget are subject to the budget

amendment process as described on page 23 of this document.

Budget as ModifiedThe adopted financial plan after changes by the County Manager and/or the

County Legislature's budget amendments and budget transfers between

account codes during the year.

Budget Calendar The schedule of milestones and key dates that are used by the County to

prepare, adopt and administer the budget.

Budget Document The official document that presents the proposed line item budget to the

legislative body.

Budget Message Presented in narrative form, a proposed budget's introductory statement.

Included are the major issues of the budget, provides a summary of important components, changes from previous years and the views and

recommendations of the County Manager.

Budget Transfer Modifications to the operating budget, which involves the transfer of

appropriations or revenues within and between organizational units and

accounts.

Capital Expenditure Sullivan County defines a capital expenditure as any movable or fixed unit of

furniture or furnishings, an instrument, a machine, an apparatus, or a set of articles which meet all of the following conditions: It retains its original shape and appearance in use, It is non-expendable; that is, if the article is damaged or some of its parts are lost or worn out, it is usually more feasible

to repair it rather than replace it with an entirely new unit;

represents an investment of money over \$25,000.00 which makes it feasible and advisable to capitalize the item, and has a life expectancy of greater than one year, and; It does not lose its identity through incorporation into a different or more complex unit or substance. Capital expenditures also include any vehicle purchase, as well as any major improvements to County vehicles, regardless of price.

Capital Improvement Plan

A plan for capital expenditures to be incurred each year over a period of six future years. It describes and details each capital project, the expected beginning and ending date for each project, the amount to be expended in each year, and the method of financing those expenditures.

Capital Improvements

Land, building or other physical asset improvements. Roads, parks, equipment and vehicles are typically included.

Capital Outlay

Land, equipment, vehicles or machinery expenditures that result in the acquisition of or addition to, fixed assets.

Care Center at Sunset Lake (CCASL)

Our Adult Care Center facility located in our Liberty, NY campus. This same campus is also sometimes referred to as the ACC (Adult Care Center).

Cash Basis of Accounting

A basis of accounting that only when cash is received or disbursed are transactions recognized.

Climate Smart Communities (CSC)

A New York State program that helps local governments take action to reduce greenhouse gas emission and adapt to a changing climate.

Committed Fund Balance

Using a government's highest level decision-making authority to have amounts constrained to specific purposes. Unless the government takes the same highest level action, amounts cannot be used for any other purpose. The County's maximum legal amount of debt that can be incurred.

Constitutional Debt Limit

Constitutional Tax

The maximum legal property tax rate (or levy) at which a municipality may levy a tax.

Consumer Price Index (CPI)

A U.S. Bureau of Labor Statistic provided price level statistical description (used to measure the cost of living).

Contingency

Margin

A budgetary reserve set aside for unforeseen expenditures that occur during the fiscal year.

County Fleet

A group of motor vehicles operating under the ownership of the county.

County Share

The total cost of an item or service to the County after the total expense has been offset by available revenue.

D & H

Sometimes used as an abbreviation for D & H Canal, a historical area, originally used between 1828 and 1899, when barges carried anthracite coal from mines of Northeastern Pennsylvania to the Hudson River.

D.A.

An abbreviation used for District Attorney, an elected position within the County who acts as prosecutor in criminal cases.

Debt Service

The payment of principal and interest on borrowed funds, according to a predetermined payment schedule.

Deficit

The excess of liabilities over assets and/ or the excess of expenses over revenues, during a single accounting period or on an accumulated basis.

Delinquent Taxes

Penalty for nonpayment is attached to taxes remaining unpaid on and after a certain date.

Department

A unit within a division that focuses on a specific mission and carries out tasks associated with achieving that mission.

Department of Environmental Conservation (DEC) An environmental protection and regulatory agency whose mission is to conserve, improve and protect natural resources and the environment and to prevent, abate and control water, land and air pollution.

Depreciation

Expiration in the service life of capital assets attributable to wear and tear, deterioration, action of physical events, inadequacy or obsolescence. This represents the decrease in value of physical assets due to use and the passage of time. Each asset has a predetermined depreciable life.

Disbursement

Payments for goods and services.

Division

A specific governmental service or closely related services on the highest organizational level for provision and delivery.

Domestic Hot Water (DHW)

A system used to provide hot water for the kitchen and bathroom sinks, tubs and other appliances through a structure.

Employee Benefits

County appropriations that could be for retirement, worker's compensation, Social Security, health, dental and unemployment cost.

Encumbrance

The commitment of appropriated funds to purchase an item or service. Funding is set aside or committed for future expenditure.

Enterprise Resource Planning (ERP) Software A business process management software that allows an organization to use a system of integrated applications to manage operations and automate many back office functions. Currently Sullivan County uses New World.

Equalization An annual assessment of real estates to ensure that assessments accurately

reflect current market values.

Equipment One of the major expense codes used to categorizes appropriations. Motor

vehicles, tools, office equipment, construction equipment, laboratory equipment, grounds equipment, safety equipment and shop equipment are

included.

Estimated Revenue The amount of revenue projected or forecasted to be collected during the

current or future fiscal years. Estimated revenue becomes budgeted revenue when approved as part of the annual budget process by the County

legislature.

Executive Summary A short document or section of a document, produced for business purpose

that summarizes a larger report or proposal or a group of related reports in such a way that readers can become rapidly acquainted with a large body of

material.

Expenditure (Expense) Charges incurred by an organization for the rendering of services, or

delivery or production of goods.

Expense Code See "Account Code"

Feasibility The state or degree of being easily or conveniently done.

Fiscal Agent Fees These fee charged by institutions for record keeping of Registered (Serial)

Bondholders and for the semi-annual distribution of principal and interest payments to those bondholders. Fiscal agent fees on serial bonds, capital

notes and bond anticipation notes are paid by the purchaser.

Fiscal Restraint The practice of restraining growth in expenditures to remain within revenue

forecast.

Fiscal Year A twelve month period designated as the operations year for an

organization (also called a budget year). January 1 through December 31 is the fiscal year for the County while the fiscal year for the State is April 1

through March 31.

Fixed Asset A long- term property, examples including machinery, land, furniture and

buildings.

Forecast Revenue and expenditures projections re-evaluation for a given fiscal period

based on updated economic data and trends, providing actual expenditures,

revenue, and performance for the current fiscal year to date, plus a

projection for the remainder of the fiscal year.

Full Time Equivalent (FTE)

An FTE is the hours worked by one employee on a full-time basis. The concept is used to convert the hours worked by several part-time employees into the hours worked by full-time employees.

Full Value

As indicated on the assessment rolls the market value of all property in the county (after exemptions).

Fund

An independent fiscal and accounting entity with a self-balancing set of accounts recording cash and/or resources together with all related liabilities, obligations, equities and reserves which are segregated for the purpose of carrying on certain activities or to attain certain objectives.

Fund Balance

The difference between a fund's total liabilities and its total assets. When the assets exceed the liabilities it is called a surplus and when the liabilities exceed the assets it is called a fund deficit.

Generally Accepted Accounting Principles (GAAP) Governmental Accounting Standards Board established uniform minimum standards for financial recording and accounting.

General Obligation Bonds

Ensuring payment for a bond, backed by the full faith and credit of government. A two-thirds vote by the legislature must be done to approve the bonding of all capital projects.

Government Center (GC)

A common abbreviation used to reference the government center of our County is GC. This differentiates this location from some of our other facilities (ie. The jail, Care Center at Sunset Lake, the Department of Family Services, etc.)

Grant

Typically state and/or federal government contributions to a local government for a specific purpose. Grants may be awarded on either a competitive on non-competitive basis.

Green House Gases (GHG)

A gas that contributes to the greenhouse effect (global warming) by absorbing infrared radiation i.e. carbon dioxide

Health Insurance Buyout A financial incentive offered to an employee in exchange for an early retirement or voluntary resignation.

Indirect Costs

Cost associated with, but not directly attributed to, the operation of a department. These costs are usually incurred by departments in the support of other operating departments.

Interdepartmental Chargebacks

One County department billing another County department for the provision of measurable and direct services, such as facilities management, computer and tech support and printing.

Interest The price paid for the use of money, or the return on investment obtained

from investing cash.

within the same governmental institution.

Interfund Transfers A net operating support transfer from one fund to another.

Levy An amount of money that must be paid and that is collected by a

government or other authority.

Line Item An entry that appears on a separate line in a bookkeeping ledger or a fiscal

budget.

separately, along with the dollar amount budgeted for each specified

category.

Litigate To make subject of a lawsuit.

Mandate Any responsibility, action or procedure that is imposed by one sphere of

government on another through legislative, executive or judicial action as a

direct order.

Maturity Date The date at which full and/or final payment of principal and interest is due

on debt obligations.

Methodology A body of practices, procedures, and rules used by those who work in a

discipline or engage in an inquiry; a set of working methods.

Mission Statement A formal summary of the aims and values of a company or organization.

Mitigation Lessening the anticipated negative impacts of an action, event, or decision,

such as new development or natural disaster.

Modified Budget The adopted financial plan that results from changes by budget

amendments and budget transfers throughout the year.

Modified Accrual Basis

of Accounting

Under the modified accrual basis, revenues are recognized when

measurable and available to pay current obligations, and expenditures are

recognized when the related obligations incurred.

Municipal Relating to a county, town or village (local government).

Municipal Bond Bond issued by a state, local, or government authority in the United States.

Municipal Court A lower court which usually tries criminal misdemeanors and civil lawsuits

involving lesser amounts of money than superior, district or county courts.

NYSERDA The acronym for the New York State Energy Research and Development

Authority. This organization promotes energy efficiency and the use of renewable energy sources in order to develop a less polluting and more

reliable and affordable energy system for all New Yorkers.

O & W

Used as an abbreviation for the New York, Ontario and Western Railway.

This was a regional railroad which operated between 1868 and 1953. This is

current a historical site within Sullivan County.

Occupancy Tax A surcharge on hotel and motel services.

Operating Budget The portion of the budget that pertains to daily operations and provides

basic governmental services. The operating budget contains all appropriations and revenues necessary to operate the government.

Outcome Resulting qualitative consequences associated with a program service.

Period of Probable Usefulness (PPU)

The maximum period of time available, by law, to repay indebtedness,

range between 3 to 40 years.

PILOT A PILOT is a payment in lieu of taxes, made to compensate a local

government for some or all of the tax revenue that it loses because of the nature of the ownership or use of a particular piece of real property.

Post-Employment

Benefits

Benefits that extend past the period of employment and are provided as part of the total compensation offered to qualified employees, including

health benefits for retirees.

Principal The par value or face value of a bond, note or other fixed amount security

not including accrued interest.

Property Tax Countywide taxes levied on all real property according to the property's

valuation and tax rate.

Recreation Something people do to relax or have fun: activities done for enjoyment.

Reimbursement Repayments of amounts spent on behalf of another party.

Request for Proposals To requests offers for the provision of goods or services through the use of

a document prepared by the County.

Revenue Income that a government receives that can be used to fund expenditures.

Revenue Estimate A prediction of how much revenue will be earned from a specific revenue

source for a specified period of time.

Revenue Source A category of revenue, such as state aid, federal aid or local tax revenues.

Sales Tax A surcharge applied to retail sales of certain tangible personal property and

services.

Serial Bond A written promise to pay a specified sum of money (principal face value) at

specified future date, along with periodic interest paid at a specified

percentage of the principal.

Special Assessment To defray part or all of the cost of a specific improvement or service

deemed to primarily benefit those properties by having a compulsory levy

made against certain properties.

Statutory Authority A body set up by law which is authorized to enact legislation on behalf of

the relevant county or state.

Stipends A fixed regular sum paid as a salary or allowance.

Tax Base The aggregated value of taxed items. The base of the County's real property

tax is the market value of all real estate in the County.

Tax Cap This law, enacted on June 24, 2011, requires that municipalities raise taxes

no more than 2 percent or the rate of inflation, whichever is less. The County cannot legally adopt a budget that has a tax levy above the tax cap threshold unless a two thirds majority of the Legislature has enacted a local

law for such a purpose.

Tax Certioraris The legal process by which the courts review a real property assessment.

Tax Levy The total amount of money that the County will collect in property taxes.

Tax Rate The rate at which a property is taxed per \$1,000 of assessed value.

Tax Rate Limit The maximum legal property tax rate that a municipality may levy a tax.

Tax Roll The certification of assessed/taxable values prepared by the Assessor and

presented to the taxing authority each year.

Taxable Assessed

Value

The value used to compute your tax bill and applies to real property only.

Taxes Compulsory charges levied by a government for the purpose of financing

services performed for the common benefit of the people.

Useful Life The estimated period of probable usefulness of an asset, by which the

depreciation schedule can be determined.

User Fees The direct payment of a fee by a party benefiting from a public service, such

as the rental of a park pavilion.